# 2021

SPEEDLINES




**The Speed Of Service And Cold Inventory Solution** 









### **Speed Lines**

#### Overview

The **Speed Line** is the solution to create a high volume point of sale. Cold inventory, POS efficiency and experiential sales have all been addressed in our new designs. Features include integrated walk-in coolers, C-Store Alcoves and POS Stations. All components and structures mount onto a **portable leveling base** to allow installations in non-traditional locations or just replace underperforming, traditional food and beverage carts.

#### Transform Underutilized Retail Space Into A High Volume Point Of Sale



#### **Leveling Platform**

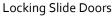
- -Install in any location indoor-outdoor
- -Portable Structure

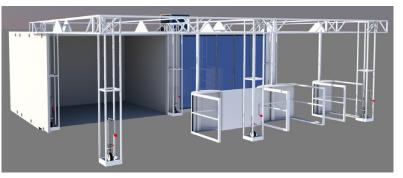
### **Weather Proof Roof-Walls**

- -Protect You Equipment
- -Serve In Any Weather

### Centralize points of sale. REDUCE LABOR COSTS-REDUCE PRODUCT WASTE








**Integrated ADA Compliant POS** 



#### **-Leveling Base**

#### -High Efficiency Cooling Designed For Extreme Outdoor Heat

- -300cs Capacity
- -Gravity Feed Product Racks
- **-Custom Branding**
- -Two Sided Models Available



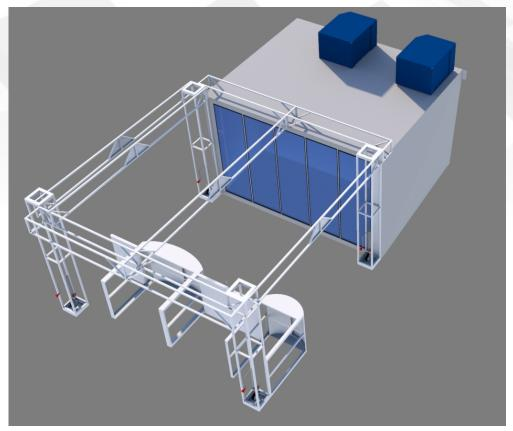
Integrated ADA Compliant POS

### **Speed Line POD**

- -Overall dimension 12'w x 18'd x 8'h
- -(5-6) Door 12'x8' Walk-In Cooler
- -Gravity Feed Beverage Racks
- -Integrated (3) Line POS Stations
- -Integrated Retractable Industrial Curtains
- -Custom Interchangeable Exterior Branding
- -Custom Interchangeable Interior Branding




Industrial Curtains Cover Front Perimeter -POD Model



High Volume Beverage Point Of Sale. Rear Load Gravity Feed Racks.

NEVER RUN OUT OF COLD PRODUCT


















### **Speed Line Grab-N-Go**

Overall dimension 24'w x 22'd x 10'h
12'x10' (5-6) Door Walk-In Cooler
Gravity Feed Beverage Racks
Cold Food Shelving
12'x10' Alcove
Integrated (4) Line POS Stations Integrated
Locking Doors
Custom Interchangeable Exterior Branding

Custom Interchangeable Exterior Branding Custom Interchangeable Interior Branding



Locking-Slide Doors



The portable C-STORE SOLUTION



#### **Increase Impulse Purchases**





**Standard Or Custom Models** 



#### Serve All Your Customers Needs From One Point Of Sale

-Draft Beer -Nitro Coffee -Packaged Beverages -Food -Snacks











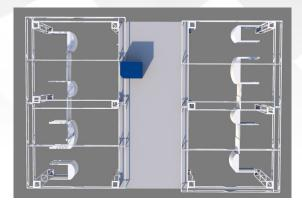


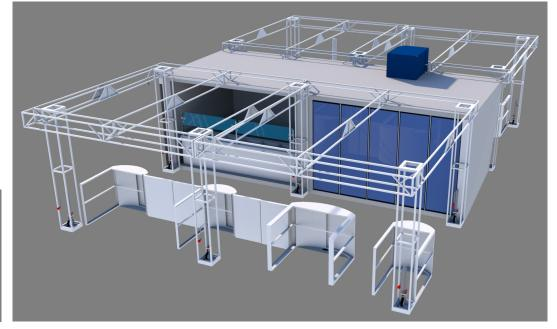
### **Speed Line Grab-N-Go MAXX**


- -Overall dimension 28'w x 38'd x 10'h
- -12'x10' (10-12) Door Walk-In Cooler
- -Gravity Feed Beverage Racks
- -Cold Food Shelving
- -Snack Shelving
- -12'x10' Alcove
- -Integrated (8-10) Line POS Stations
- -Integrated Retractable Industrial Curtains
- -Custom Interchangeable Exterior Branding
- -Custom Interchangeable Interior Branding



Industrial Curtains Cover Front Perimeter-MAXX Model







Integrated ADA Compliant POS

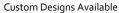




## **Custom Options**

Both the production models and the custom models offer a wide variety of options. The production models include branding and signage options while the custom models offer more particular choices such as size, material finishes and custom overall configurations. 3D renderings are provided to help you win new accounts and acquire the highest volume points of sale.



















**Experiential Sales** 





### **EXPERIENTIAL SALES**

Each **Speed Line** is designed to leave an impression on the customer. Magnify your brand and offer the consumer your products with the quickest transaction times.














**Experiential Sales** 







### **Equipment Options**

Equipment combinations are offered for specific applications. Traditional equipment such as food warmers, draft equipment, nitro-coffee, product shelving, digital menus, sound systems are some of the options available. Custom equipment can be produced to order.



Sound Systems





-Multiple equipment combinations available.
-Draft systems both beer and nitro coffee.

- -Support equipment and product transportation vehicles available.
  - -Custom digital menus-video walls.
    -Digital content design/management































**Speed Of Service** 

### **Installation Flexibility**

The Speed Line Grab-N-Go is installed **on a leveling platform** that allows installations in non-traditional areas such as asphalt and uneven surfaces. The entire structure can also be relocated. A generator powered option for the ultimate in placement flexibility.







Animated Speed Line Rooftop Icons Available

Custom Speed Line Rooftop Digital Marquees Available



Custom Area Enhancements Available



### **Installation Services**

We offer installation and relocation services throughout the US.





On Premise Products Inc. www.onpremiseproducts.com (619) 562-1486

