

PROSTHETIC SOLUTIONS





WELCOME TO THE ÖSSUR PROSTHETICS CATALOG

ÖSSUR PROSTHETIC SOLUTIONS

For years, Össur has been helping people to feel safe and confident, to rekindle ambitions and focus on new goals rather than limitations, and to feel happy and prepared for life with limb-loss.

When you look at why we have been so successful, you will find a whole series of small but significant steps to a better future – comprehensive solutions that are designed with user needs and aspirations always at the top of the agenda.

Össur is pleased to present its most inclusive range of prosthetics ever, with solutions that embrace diverse populations and provide an effective response, whatever the need.

Each prosthetic is developed with different activity levels in mind. Össur prosthetic solutions are our way to make the selection easier and helping you finding the best solution for your patient.

HIGH QUALITY, HIGH PERFORMANCE PRODUCTS... FOR A LIFE WITHOUT LIMITATIONS

Years of experience in materials technology and innovative design have made Össur a leading developer of prosthetic systems that provide extraordinary fit and function. Our current product offering is a reflection of this continuing commitment to amputees and to the prosthetic industry.

We are pleased to present a full spectrum of premium lower and upper limb prosthetic components, designed to reflect the individual nature of our customers. We remain focused on the best possible outcomes and a Life Without Limitations® for all the people who use our products. Our underlying goal is to transform the aspirations and experience of everyone we work with.

Össur is proud to work alongside healthcare professionals all over the world, developing the advanced concepts of tomorrow while delivering exceptional solutions today. The company funds one of the largest research and development units in the industry, pursuing the technological breakthroughs that continually set new standards of performance, quality, and comfort.

Össur is an international manufacturer of prosthetic devices and a leading innovator in the field. The company employs a staff of more than 3,000, serving the needs of amputees, prosthetists, and healthcare professionals worldwide. As part of this service, we provide expert advice, training, and technical assistance. Össur operates a quality management system that meets the requirements of ISO 13485 and 14001. Products are CE-marked and conform to standards and other normative documents outlined in the EC (CE) Declaration of Conformity.

IMPACT LEVELS

LOW

Daily activities involving gentle, steady walking with the use of a walking aid. Example: Moving around at home, modest walking in the community.



MODERATE

Daily activities involving average walking with the ability to vary speed or walking pattern. Example: Going to the shops, confident outdoor walking.



HIGH

Daily activities involving fast walking, jogging and climbing stairs. Example: Heavy-lifting, manual labor, recreational sports.



FXTRFMF

Activities involving running, track and field, sprinting, and long-distance running. Example: Track and field sports.





ÖSSUR BALANCE SOLUTIONS	6
ÖSSUR DYNAMIC SOLUTIONS	8
ÖSSUR JUNIOR SOLUTIONS	10
ÖSSUR SPORT SOLUTIONS	12
ÖSSUR POST-OP SOLUTIONS	
ÖSSUR TOUCH SOLUTIONS	
ÖSSUR LINERS ICEROSS® TRANSTIBIAL LINERS BY ÖSSUR	
ICEROSS® TRANSTIBIAL LINERS BY OSSUR	
ICEROSS SEAL-IN® X TRANSTIBIAL WITH WAVE	
ICEROSS SEAL-IN® X5 TRANSTIBIAL WITH WAVE	
ICEROSS SEAL-IN® X5 TRANSTIBIAL	
ICEROSS DERMO SEAL-IN®	
ICEROSS SEAL-IN® X LOCKING	
ICEROSS® SYNERGY™ LOCKING WITH WAVE	
ICEROSS® SYNERGY™ LOCKING	
ICEROSS DERMO® LOCKING WITH WAVE	
ICEROSS DERMO® LOCKING	
ICEROSS COMFORT® LOCKING WITH WAVE	
ICEROSS COMFORT® LOCKING	
ICEROSS® ORIGINAL LOCKING	
ICEROSS® SPORT LOCKING & CUSHION	
ICEROSS® SYNERGY™ CUSHION WITH WAVE	
ICEROSS® SYNERGY™ CUSHION	
ICEROSS DERMO® CUSHION WITH WAVE	
ICEROSS DERMO® CUSHION	
ICEROSS COMFORT® CUSHION	
ICEROSS® ACTIVA WITH TIBIAGUARD™ CUSHION	
ICEROSS® SLEEVE	
ICEFLEX® BALANCE SLEEVE	
GENU SLEEVE	
ICEROSS® TRANSFEMORAL LINERS BY ÖSSUR	
ICEROSS SEAL-IN® X TF	
ICEROSS SEAL-IN® X5 TRANSFEMORAL	
ICEROSS SEAL-IN® TRANSFEMORAL	
4SEAL CLASSIC™	
ICEROSS® TRANSFEMORAL LOCKING	
ICEROSS® UPPER-X LOCKING	
ACCESSORIES	
COMFORT SCS	
RELAX NIGHT CARE	64



EASY CUT VOLUME COMPENSATION SOCK	65
ICEROSS® DIRECT CASTING LINER	67
DIRECT SOCKET TOOL KIT	68
DIRECT SOCKET TOOL KIT - SPARE PARTS	69
DIRECT SOCKET TT KIT	70
DIRECT SOCKET MATERIALS	72
PRESSURE PADS	73
ÖSSUR KNEES AND LEGS	74
BALANCE™ KNEE OFM2 SE*	77
BALANCE™ KNEE OFM1 SE*	78
BALANCE™ KNEE OM8 SE*	80
OP2 SE KNEE™	8
LOCKING KNEE	82
POWER KNEE™	83
RHEO KNEE®	85
RHEO KNEE® XC	89
TOTAL KNEE® 1900	93
TOTAL KNEE® 2000	96
TOTAL KNEE® 2100	99
OH5 KNEE™	102
MAUCH® KNEE	104
MAUCH® KNEE PLUS	105
OHP3 KNEE™	107
OP4 KNEE™	109
OP5 KNEE™	110
PASO KNEE	112
ÖSSUR FEET	114
FOOT CHARACTERISTICS	115
UNITY® VACUUM SUSPENSION SYSTEM	116
BALANCE™ FOOT S	117
BALANCE™ FOOT S TORSION	121
FLEX-FOOT BALANCE® WITH D/P FLEXION™	125
FLEX-FOOT® BALANCE	129
BALANCE™ FOOT J	134
FLEX-FOOT ASSURE®	139
PROPRIO FOOT®	145
TALUX®	150
PRO-FLEX® PIVOT	157
PRO-FLEX® XC	162
PRO-FLEX® XC TORSION	167
PRO-FLEX® LP	172
PRO-FLEX® LP TORSION	177



PRO-FLEX® LP ALIGN	182
VARI-FLEX®	186
LP VARI-FLEX®	196
VARI-FLEX® MODULAR™	202
RE-FLEX ROTATE™	208
RE-FLEX SHOCK™	216
CHEETAH® XPLORE	225
FLEX-SYMES™	229
CHOPART	233
SKINERGY™ PLUS - SPLIT TOE FRONT	236
SKINERGY™ PLUS - CLOSED TOE FRONT	237
UNITY® SPARE PARTS	238
ÖSSUR SPORT SOLUTIONS	239
CHEETAH® KNEE	240
FLEX-RUN™ WITH NIKE SOLE	242
FLEX-FOOT CHEETAH®	245
FLEX-FOOT CHEETAH® XTREME WITH NIKE SPIKE PAD	248
FLEX-FOOT CHEETAH® XTEND WITH NIKE SPIKE PAD	251
ÖSSUR JUNIOR SOLUTIONS	254
ICEROSS STABILO® JUNIOR LOCKING LINER WITH WAVE	
ICEROSS DERMO® JUNIOR LOCKING LINER WITH WAVE	257
TOTAL KNEE® JUNIOR	258
VARI-FLEX® JUNIOR	261
FLEX-FOOT® JUNIOR	264
FLEX-RUN™ JUNIOR WITH NIKE SOLE	266
CHEETAH® JUNIOR WITH NIKE SOLE	268
CHEETAH® XPLORE JUNIOR	270
JUNIOR ADAPTERS	273
ÖSSUR POST-OP SOLUTIONS	274
ÖSSUR RIGID DRESSING (ORD)	277
ICEROSS® POST-OP TT LINER	278
ICEROSS® POST-OP TF LINER	279
ÖSSUR ICELOCK® SERIES	280
ICELOCK® 100 SERIES	282
ICELOCK® 200 SERIES	283
ICELOCK® 300 SERIES	287
ICELOCK® 400 SERIES	289
ICELOCK® 500 SERIES	291
ICELOCK® 544 SERIES	292
ICELOCK® 562 HYBRID	295
ICELOCK® 600 SERIES	296
ICELOCK® 700 SERIES	301



ÖSSUR ADAPTERS	303
WEIGHT LIMIT 100KG (220LBS)	303
WEIGHT LIMIT 125KG (275LBS)	305
WEIGHT LIMIT 136KG (300LBS)	306
WEIGHT LIMIT 166KG (365LBS)	306
ÖSSUR TOUCH SOLUTIONS	311
i-LIMB® FEATURE OVERVIEW	311
i-LIMB® QUANTUM	3 12
i-LIMB® WRIST	314
i-LIMB® ULTRA	3 15
i-LIMB® ACCESS	317
i-LIMB®	319
ELECTRODES	322
CHARGERS & BATTERIES	324
COVERINGS	326
i-DIGITS™ QUANTUM	331
i-DIGITS™ ACCESS	332
i-DIGITS™	333
VIRTU-LIMB™	335
DEMO-LIMB™	336
LIVINGSKIN TM	337
INVENTORS	338
GENERAL INFORMATION	339
TERMS OF SALE AND POLICIES	340
TORQUE VALUES FOR ÖSSUR PRODUCTS	341
WARRANTY PROCEDURE	344
RETURNS / COMPLAINTS FORM	346

ÖSSUR BALANCE SOLUTIONS

Getting the balance right

For many people with limb-loss, age and poor health can have a significant impact on mobility and confidence. The use of a prosthetic limb can be challenging in itself, so feeling secure and comfortable from the outset is vital if the user is to maintain a level of independence, however small.

ÖSSUR BALANCE SOLUTIONS

Designed to support less active people who may struggle to maintain the ideal balance of safety, comfort and mobility.

And getting that balance right can mean greater independence, with an increase in both the frequency and safety of transfers and ambulation.

Those with diabetes and vascular conditions are especially in need of an appropriate prosthetic solution to help them achieve the right balance. A liner, for example, needs to protect vulnerable skin, and the socket should be easy to use and provide secure suspension. A prosthetic knee, if required, should offer effective stability and support for confident single-speed ambulation, while a foot module should deliver a level of energy return that is in proportion to the activity and load.



WWW.OSSUR.COM



FEEL SAFE FEEL COMFORTABLE

LINERS



Iceross Seal-In® X



Iceross Seal-In® X TF

KNEES



Balance[™] Knee



Balance[™] Knee OFM1



Balance[™] Knee OFM2



Balance[™] Knee OM8

FEET

UNITY COMPATIBLE



Flex-Foot Balance® with D/P Flexion™



Balance[™] Foot S



Flex-Foot® Assure

ÖSSUR **DYNAMIC** SOLUTIONS

Taking a more dynamic role


The more experienced prosthetic user engages increasingly with the more dynamic challenges of everyday life – from shopping and gardening, to light work and longer walks. The choice of prosthetic solution is critical in supporting people to play an active role in society, to return to work where appropriate and enjoy life to the full.

ÖSSUR DYNAMIC SOLUTIONS

Designed to encourage increasingly active people who want to enhance their mobility and return to regular activities.

And by overcoming potential obstacles to a more dynamic lifestyle it is possible to reduce the impact of limb loss on the wider community, as well as the individual.

For people with a dynamic lifestyle, a good liner and a comfortable socket are the basis for effective, secure suspension. Comfort is also critical if you are on your feet for long periods, perhaps at work or caring for others. A prosthetic knee should offer fluid, natural movement with a suitable level of stability, while a foot module needs to incorporate great energy return and the range of motion with smooth roll-over resulting in less sound side loading.



WWW.OSSUR.COM 8



FEEL CONFIDENT FEEL FREE

LINERS



Iceross Seal-In® X



Iceross Seal-In® X TF

KNEES



OP4 Knee™



Rheo Knee® & Rheo Knee® XC



Paso Knee

FEET

UNITY. COMPATIBLE



Proprio Foot®



Re-Flex Rotate™



Re-Flex Shock™



Pro-Flex® Pivot



Pro-Flex® XC



Pro-Flex® XC Torsion



Pro-Flex® LP



Pro-Flex® LP Torsion



Pro-Flex® LP Align*

* Pro-Flex® LP Align: Not Unity compatible.

ÖSSUR JUNIOR SOLUTIONS

Keeping childhood fun

Even the youngest prosthetic user wants to get the most out of life – running around with friends and family, enjoying school and generally having fun. Prosthetic solutions for children need to enable them to do all that and more. Childhood should be a time of aspiration and adventures, when maximum mobility supports personal development.

ÖSSUR JUNIOR SOLUTIONS

Designed to champion children and their aspirations, from playing with friends, to competitive sport.

And children who are actively having fun, despite a potential disability, send out a great message to their peers and others.

Stability is naturally a fundamental aspect of prosthetic solutions for youngsters. That and a high level of flexibility and energy return. From sturdy knee joints, to dynamic foot modules and comfortable socket liners, Össur has it covered.





FEEL HAPPY FEEL ADVENTUROUS

LINERS



Iceross Stabilo® Junior Locking Liner with Wave



Iceross Dermo® Junior Locking Liner with Wave

KNEES



Total Knee® Junior

FEET



Flex-Foot® Junior



Vari-Flex® Junior



Flex-Run[™] Junior with Nike Sole



Cheetah® Junior with Nike Sole



Cheetah® Xplore Junior

ÖSSUR **SPORT** SOLUTIONS

Changing the world of sport

For those people returning to sport or discovering a new sporting passion, the goal is ultimately to fulfil their potential, whether the sport is competitive or not. Increased levels of performance and a challenging range of movement require more specialized prosthetics, designed specifically to cope with athletic demands.

ÖSSUR SPORT SOLUTIONS

Designed to empower athletes to fulfill their potential in sporting events and activities.

And elite sporting performances can help to raise the bar in terms of awareness and the perception of others in relation to limb loss.

Protection from high-impact forces is a must, when it comes to socket fit and effective liner suspension. The right foot module for the right sport is also critical in order to deliver appropriate energy return and shock absorption in the field, and the unique Nike Sole offers valuable traction out on the track. A prosthetic knee for sporting activities needs to cope with impact and deliver controlled, natural movement.



WWW.OSSUR.COM



FEEL FOCUSED FEEL EMPOWERED

LINERS



Iceross® Sport Locking



Iceross Seal-In® X



Iceross Seal-In® X TF

KNEES



Cheetah® Knee

FEET



 $\begin{array}{c} Flex\text{-}Run^{^{\text{\tiny TM}}}\\ \text{with Nike Sole} \end{array}$



Flex-Foot Cheetah® Xtreme with Nike Spike Pad



Flex-Foot Cheetah® Xtend with Nike Spike Pad



Flex-Foot Cheetah®

ÖSSUR **POST-OP** SOLUTIONS

Supporting effective rehabilitation

The goal for most people, following major surgery, is to get back on their feet as soon as possible. Effective rehabilitation focuses on that goal, helping patients to heal quickly and prepare for a prosthetic limb as soon as it is feasible. A key part of the healing process is successful compression of the residual limb.

ÖSSUR POST-OP SOLUTIONS

Designed to assist patients during post-operative healing, with a view to regaining mobility as soon as possible.

And people who are well prepared for prosthetic solutions – physically and emotionally – tend to return more quickly to their preferred everyday activities.

Specialized Iceross silicone liners have been used in hospitals for years, as part of successful compression therapy for residual limbs. The best results are often achieved when the liners are used in addition to a patented rigid dressing, with both helping to shape the limb and enabling it to develop more effectively.





FEEL PREPARED FEEL BETTER







Össur Rigid Dressing Iceross® Post-Op
TT Liner



Iceross® Post-Op TF Liner



Iceross® Direct Casting Liner



Direct Socket Tool Kit



Direct Socket TT Kit

ÖSSUR TOUCH SOLUTIONS

Technology that touches lives

Össur Touch Solutions provide world-leading prosthetic technologies and supporting services designed to ensure the best possible outcomes for people with upper limb deficiencies. Our advanced products include myoelectric prosthetic hands and partial hand solutions, as well as highly realistic passive silicon prostheses that match the natural appearance of the wearer.

We are committed to helping ensure that our users and customers have the best possible experience with our products by supporting them with training and a full range of clinical services.





FEEL INDEPENDENT FEEL COMPLETE

MYOELECTRIC FULL HANDS



i-Limb®

MYOELECTRIC PARTIAL HANDS



 $i\text{-}\mathsf{Digits}^{\mathsf{TM}}$

PASSIVE FUNCTIONAL HANDS



Livingskin™

TRANSTIBIAL SOLUTIONS




SEAL-IN LINERS



LOCKING LINERS



CUSHION LINERS



WWW.OSSUR.COM

TRANSFEMORAL SOLUTIONS



SEAL-IN LINERS



LOCKING LINERS



UPPER EXTREMITY SOLUTIONS



SUSPENSION METHODS

SEAL-IN X5

With a series of five seals the Iceross Seal-In X5 liner conforms to the shape of the residual limb and the internal socket wall, providing an airtight seal and improved comfort.



SEAL-IN X5

- Rotation control.
- · Minimizes pistoning.
- Suspension without a knee sleeve.

SEAL-IN V

The volume adaptive blades incorporated in the seal accommodate volume fluctuations and shape changes. The Seal-In V liner provides the ultimate in reliable and comfortable suspension.



SEAL-IN V

- Compensates for volume changes.
- · Cushion suspension without a knee sleeve.
- · Rotation control.

SEAL-IN

With the ingenious Hypobaric Sealing Membrane (HSM^{TM}) the Iceross Seal-In Liner optimizes suspension and comfort while offering ultimate user convenience for daily use.



SEAL-IN

- Transtibial hypobaric suspension without a knee sleeve.
- · Ease of donning and doffing.
- Improved rotation control.

SEAL-IN X

• The movable seal allows the user to position the seal on the perfect position and fully benefit from a secure and comfortable suspension. Donning a Seal-In liner has never been so easy.



- · Ease of donning and doffing.
- Exceptional rotation control.



SEAL-IN X

LOCKING

The locking feature offers users firm, secure and comfortable suspension. Can be used with either locking or lanyard systems.



LOCKING

CUSHION

A soft, extra thick distal cushion improves user comfort, protects sensitive distal ends, and conforms to irregular distal shapes.



CUSHION

4SEAL

With a series of 4 seals and a coated outer surface, the 4Seal Liner provides an airtight seal and improved handling.



4SEAL

- Suspension without a knee sleeve
- No donning aid necessary

CHARACTERISTICS

STABILIZING MATRIX

Unique integrated matrix allows radial stretch and limits vertical stretch for increased stability and skin comfort.



STABILIZING MATRIX

FABRIC COVER

The outer cover provides extreme wear and tear, strength, and durability while allowing radial stretch and comfortable elasticity.



FABRIC COVER

ACTIVE SKIN CARE

Vaseline® and Aloe Vera are incorporated in Dermasil® silicone to soothe and help maintain healthy skin.



ACTIVE SKIN CARE

DOUBLE DUROMETER

Two silicone durometers work together: Inner layer offers comfort and protection to the skin and outer layer offers shock absorption and stability.



DOUBLE DUROMETER

WAVE

Allows for comfortable stretching of liner across the patella and controls folding of the liner in the sensitive area behind the knee.



WAVE

MENTHOL

Menthol is one of our active skin care ingredients, offering the added benefit of a pleasant, fresh smell. The Japanese have been enjoying its properties for over 2000 years. Widely used to relieve minor irritations, menthol has a cooling and calming effect on the skin.



MENTHOL

SILKEN INNER SURFACE

Micro engineered surface for superior skin conformance.



SILKEN INNER SURFACE

TIBIAGUARD

A soft, silicone pad with integrated Wave feature provides cushioning for the anterior tibia, while a thinner posterior silicone layer enhances control and proprioception. The combination of the two silicone profiles and the Wave design results in optimal cushioning and freedom of movement.



TIBIAGUARD

CONICAL

This feature is designed to provide a much more comfortable and intimate liner fit for amputees with conical-shaped residual limbs. The conical shape incorporates a series of vertical waves intended to reduce pressure and help prevent the edges of the proximal end from rolling down.



CONICAL

CHARACTERISTICS

UMBRELLAN

Umbrellan is a shielding against electromagnetic influences.



UMBRELLAN

EASY GLIDE

With the Easy Glide coating technology the liner offers users a high handling comfort. No lubricants are needed for donning and it is easy to clean.



EASY GLIDE

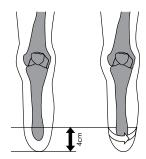
22

ICEROSS® TRANSTIBIAL LINERS BY ÖSSUR

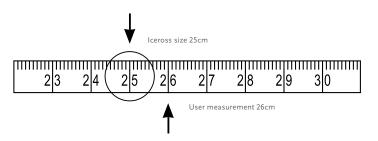
Careful selection of the Iceross liner is required to produce maximum benefit to the user. When selecting the appropriate Transtibial Iceross liner the following must be considered:

- 1. Size of the residual limb
- 2. Activity/Impact level of the user
- 3. Fitting aids
- 4. Profile

1. SIZE



With the tissue of the residual limb hanging down, measure 4cm proximal to the distal end of the limb and mark this point on the skin. Measure the circumference of the limb at this point with medium tension on the tape measure.



The measurement taken corresponds to the size of Iceross to be used. Select the liner size matching your measurement or, if between sizes, select the next size below. Do not select a size larger than your measurement or more than one size below the measurement. E.g. if the circumference of the limb measures 26cm, select Iceross size 25.

NOTE - ICEROSS LOCKING LINERS:

The incorporated size-specific umbrella works in conjunction with the matrix. Optimal function of both the umbrella and matrix is dependent on correct size selection of the Iceross liner. Incorrect sizing may cause discomfort to the user, perspiration and reduced control of the prosthesis.

NOTE - ICEROSS SEAL-IN LINERS:

For Iceross Seal-In liners, it is essential that the Hypobaric Sealing Membrane (HSMTM) sits correctly against the liner around its full circumference. Once you have selected the liner according to our instructions, assess the membrane according to the pictures below, visually and manually. Picture 3 is the optimal situation. In some cases, the next size down may need to be selected to achieve this fitting (this is unique to Iceross Seal-In liners and should not be applied to other Iceross models, including the Iceross Seal-In X, Seal-In X5 and Seal-In V liners).



1. LINER IS TOO SMALL



2. LINER IS TOO BIG



3. LINER FITS CORRECTLY

The sizing recommendations are intended as a guide. There may be occasions when alternative sizes need to be selected.

ICEROSS® TRANSTIBIAL LINERS BY ÖSSUR

2 IMPACT LEVELS

The impact levels are important considerations when selecting a liner. Impact levels relate to the amount of loading placed through the Iceross liner

3. FITTING AIDS

The profile of the Iceross is cylindrical with a rounded distal end. This design accommodates most residual limb shapes. There are occasions, however, when a patient will exhibit an unusual or irregular residual limb shape that does not enable a total contact fit between the skin and the Iceross. The fitting aids are designed to work in conjunction with the Iceross to change the profile of unusual or irregular residual limb shapes to match that of the Iceross. This process is known as profile matching.



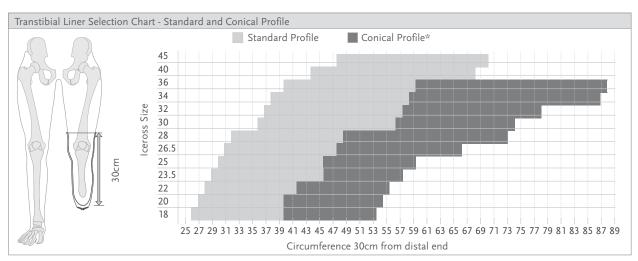


Assess the residual limb shape:

- If the shape is cylindrical, then no fitting aids are required.
- If the residual limb presents a square or flattened distal end, then an Iceross Pad should be installed distally to ensure profile matching between the end of the residual limb and the rounded end of the Iceross liner.
- If the residual limb is conical in shape, then a Distal Cup could be used in conjunction with the Iceross to help ensure correct profile matching. The Distal Cup will assist in providing a more cylindrical shape prior to fitting the Iceross liner.
- Iceross liner size is selected from a measurement taken over the Distal Cup on the residual limb.
- If the residual limb presents with a bulbous distal end (ankle disarticulation, Symes, Lisfranc, etc.), Iceross use is contraindicated and you should consult your local Össur representative to find an appropriate solution.

4. PROFILE

Measure the circumference of the residual limb approximately 30 cm above the distal end, refer to the horizontal axis of the selection chart. If the intersection from the horizontal and vertical axes lies in the light grey area of the chart then a standard profile is recommended, if it lies in the dark grey area then a conical profile is recommended.



*For Iceross Dermo Locking with Wave only

Note: This chart is only an indication of use and should only be used to support the CPO's own experience.

ICEROSS SEAL-IN® X







Providing advanced Seal-In technology for a wider range of users, Iceross Seal-In X is easier to invert and don, even for less active users who may have hand dexterity issues.

The sleeveless design features a separate seal ring, which can be flexibly positioned for optimum suction regardless of limb shape. It can also be moved as necessary throughout the day for added comfort. Special seamless fabric elongates appropriately over the patella for knee flexion, while the soft, yet durable silicone blend helps nurture potentially fragile skin.

The seal-ring offering provides three different options:

- X-Classic the classic day-to-day seal
- X-Grip for good rotational control
- X-Volume accommodates more volume reduction

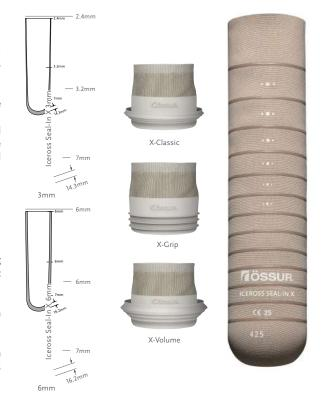
The modular nature of the product makes selection easier, enhancing inventory control. Seal rings can also be renewed as required, without the need for a new liner.

Seal-In \boldsymbol{X} technology is ideal for use with Össur's Unity vacuum system.

With the Easy Glide coating technology the liner offers users a high handling comfort. No lubricants are needed for donning and it is easy to clean. Easy-glide coating only applies to the seal-rings.

User Information	
Amputation Level:	Transtibial
Impact Level:	Low to High
Liner Information	
Liner Sizes:	16,18,20,22,23.5,25,26.5,28,30,32,34,36,40*
Liner Profiles:	3mm, 6mm
Seal Ring Sizes:	20,22,24,26,28,30,32,35,38,41,44,47,51,55,60,65

^{*}Size 40 is only available in 3mm.





SUSPENSION METHOD



SEAL-IN X

FEATURES







SILKEN INNER SURFACE

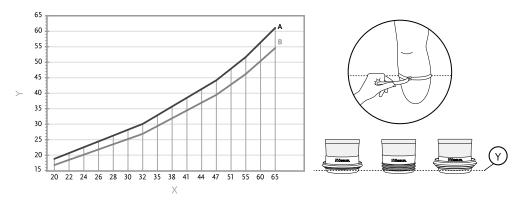


EASY GLIDE

ICEROSS SEAL-IN® X

SEAL RING SIZE SELECTION

- 1. Measure residual limb circumference (in cm) at the appropriate location, directly on the skin
- 2. Refer to the sizing chart to estimate correct device size
- 3. Sizing chart legend: X-Seal size, Y-Circumference (cm), A-Tight fit, B-Loose fit



MINIMUM RECOMMENDED LENGTH OF RESIDUAL LIMB

Measure from mid-patella tendon to distal end. Compare the measurement to the table below.

Liner Size	Minimum Length
16-23.5	11cm
25-30	12cm
32-36	13cm
40	14cm

PART NUMBER INFORMATION - ICEROSS SEAL-IN X

Part#	Description	Contains
I-4443XX	Iceross Seal-In X 3mm	Liner
I-4446XX	Iceross Seal-In X 6mm	Liner
I-SXC0XX	Iceross Seal-In X-Classic	Seal-In X-Classic Ring
I-SXG0XX	Iceross Seal-In X-Grip	Seal-In X-Grip Ring
I-SXV0XX	Iceross Seal-In X-Volume	Seal-In X-Volume Ring
I-RXC001	Seal-In X-Classic Kit 26-51	10 Seal-In X-Classic Rings
I-RXC004	Seal-In X-Classic Kit 20-65	16 Seal-In X-Classic Rings
I-RXG001	Seal-In X-Grip Kit 26-51	10 Seal-In X-Grip Rings
I-RXG004	Seal-In X-Grip Kit 20-65	16 Seal-In X-Grip Rings
I-RXV001	Seal-In X-Volume Kit 26-51	10 Seal-In X-Volume Rings
I-RXV004	Seal-In X-Volume Kit 20-65	16 Seal-In X-Volume Rings

26

ICEROSS SEAL-IN® V TRANSTIBIAL WITH WAVE










Iceross Seal-In V features the latest Seal-In membrane for the best in-socket seal technology available today.

Based on the Iceross Cushion profile, Iceross Seal-In V has a soft distal end for close fit and comfort.

Iceross Seal-In V is available with the seal in two different locations, Standard and High Profile. The High Profile variant should be used when residual limb length allows for it, especially in case of sensitive spots on the distal tibial crest.

Össur recommends Iceross Seal-In V for amputees already past the initial phase of volume and shape conditioning, during the first months post-amputation Iceross Dermo Cushion & Iceross Sleeve are recommended.

User Information	
Amputation Level:	Transtibial
Impact Level:	All
Liner Information	
Sizes:	18,20,22,23.5,25,26.5,28,30,32,34,36
Profile:	3mm wave



SUSPENSION METHOD



SEAL-IN V

FEATURES



FABRIC COVER



ACTIVE SKIN CARE



SILKEN INNER SURFACE



WAVI

MINIMUM RECOMMENDED LENGTH OF RESIDUAL LIMB

Measure from mid-patella tendon to distal end. Compare the measurement to the table below.

	Minimal Residual Length*	
Liner Size	Standard	High Profile
18-20	10cm	13cm
21-25	11cm	14cm
26-30	12cm	15cm
31-36	13cm	16cm

^{*}Residual limb shapes and trim line preference varies, minimum residual length values are approximates only.

Minimum residual length Standard High Profile

PART NUMBER INFORMATION - ICEROSS SEAL-IN V TRANSTIBIAL WITH WAVE

Part#	Profile	Description
I-4713XX	Wave 3mm	Seal-In V
I-4723XX	Wave 3mm	Seal-In V High Profile

ICEROSS SEAL-IN® X5 TRANSTIBIAL WITH WAVE







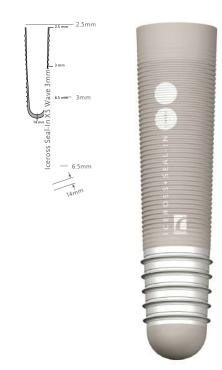


The Iceross Seal-In X5 with Wave incorporates a series of five integrated seals that conform to the shape of the residual limb and the internal socket wall, providing an airtight seal.

The Iceross Seal-In X5 with Wave offers uncompromised security and freedom of movement.

Össur recommends that Iceross Seal-In X5 Transtibial with Wave is used in conjunction with the Icelock® 500 Series Expulsion Valve.

User Information	
Amputation Level:	Transtibial
Impact Level:	All
Liner Information	
Size Standard:	18,20,22,23.5,25,26.5,28,30,32,34,36
Profile:	3mm
Matrix:	10-13cm



SUSPENSION METHOD



SEAL-IN X5

FEATURES













MATRIX

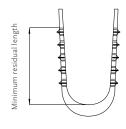
MENTHOL

SURFACE

MINIMUM RECOMMENDED LENGTH OF RESIDUAL LIMB

Measure from mid-patella tendon to distal end. Compare the measurement to the table below.

Liner Size	Matrix Length
18	10cm
20-25	11cm
26.5-30	12cm
32-36	13cm



Matrix size varies depending on the liner size, the smaller the liner the shorter the matrix.

PART NUMBER INFORMATION - ICEROSS SEAL-IN X5 TRANSTIBIAL LINER WITH WAVE

Part#	Profile	Suspension Method	Matrix
I-3664XX	Wave 3mm	Seal-In X5	10 -13cm

ICEROSS SEAL-IN® X5 TRANSTIBIAL









The Iceross Seal-In X5 incorporates a series of five integrated seals that conform to the shape of the residual limb and the internal socket wall, providing an airtight seal.

Össur recommends that Iceross Seal-In X5 Transtibial is used in conjunction with the Icelock® 500 Series Expulsion Valve.

User Information	
Amputation Level:	Transtibial
Impact Level:	All
Liner Information	
Size Standard:	18,20,22,23.5,25,26.5,28,30,32,34,36
Profile:	3mm
Matrix:	10-13cm



SUSPENSION METHOD



SEAL-IN X5

FEATURES







ACTIVE SKIN CARE





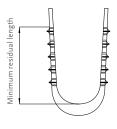


MENTHOL

MINIMUM RECOMMENDED LENGTH OF RESIDUAL LIMB

Measure from mid-patella tendon to distal end. Compare the measurement to the table below.

Liner Size	Matrix Length
18	10cm
20-25	11cm
26.5-30	12cm
32-36	13cm



Matrix size varies depending on the liner size, the smaller the liner the shorter the matrix.

PART NUMBER INFORMATION - ICEROSS SEAL-IN X5 TRANSTIBIAL

Part#	Profile	Suspension Method	Matrix
I-3663XX	3mm	Seal-In X5	10 -13cm

ICEROSS DERMO SEAL-IN®







Made with the softest silicone, Iceross Dermo cushions the limb while actively caring for the skin. Ideal for vascular patients and those with sensitive skin.

Iceross Dermo is a premium suspension liner that provides superb softness, gentle skin contact and unique Active Skin Care ingredients. The combination of DermoGel® silicone with an ultra-strong and elastic Supplex® fabric cover offers excellent durability and an intimate fit.

Össur recommends that Iceross Dermo Seal-In is used in conjunction with the Icelock® 500 Series Expulsion Valve.

User Information	r Information	
Amputation Level:	Transtibial	
Impact Level:	Low to High	
Liner Information		
Size Standard:	18,20,22,23.5,25,26.5,28,30,32,34,36	
Profile:	3mm	
Matrix:	10cm	



SUSPENSION METHOD



SEAL-IN

FEATURES



MATRIX





ACTIVE SKIN CARE



SILKEN INNER SURFACE

PART NUMBER INFORMATION - ICEROSS DERMO SEAL-IN

Part#	Profile	Suspension Method	Matrix
I-4613XX	3mm	Seal-In	10cm

ICEROSS SEAL-IN® X LOCKING







The Iceross Seal-In X Locking liner is a silicone liner for Transtibial amputees of all activity levels, providing superior function by combining the benefits of locking suspension with the benefits of Seal-In. The liner is available in both 3mm and 6mm profiles.

The liner features:

- Soft DermoGel® silicone
- · Seamless functional textile for easy knee bending
- Stabilizing matrix
- Compatible with all movable seal-ring options

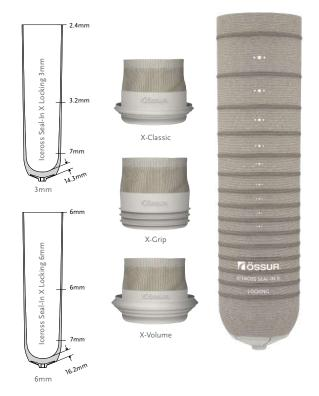
The seal-ring offering provides three different options:

- X-Classic the classic day-to-day seal
- X-Grip for good rotational control
- X-Volume accommodates more volume reduction

The liner should be used with the Icelock 562 Hybrid (L-562000) and an airtight socket.

Combine Seal-In Technology with Unity vacuum system for stabilization of volume fluctuations and comfortable socket fit throughout the day.

User Information	
Amputation Level:	Transtibial
Impact Level:	Low to High
Liner Information	
Liner Sizes:	16,18,20,22,23.5,25,26.5,28,30,32,34,36,40,45
Liner Profiles:	3mm and 6mm
Seal Ring Sizes:	20,22,24,26,28,30,32,35,38,41,44,47,51,55,60,65
Matrix	10 cm





SUSPENSION METHOD





SEAL-IN X

FEATURES











FABRIC COVER ACTIVE SKIN

CARE

SURFACE

SILKEN INNER EASY GLIDE*

STABILIZING MATRIX

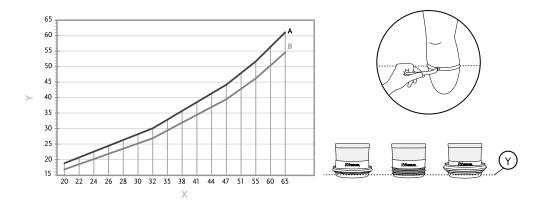
31

^{*} Easy Glide only applies to the Seal Rings

ICEROSS SEAL-IN® X LOCKING

SEAL RING SIZE SELECTION

- 1. Measure residual limb circumference (in cm) at the appropriate location, directly on the skin
- 2. Refer to the sizing chart to estimate correct device size
- 3. Sizing chart legend: X-Seal size, Y-Circumference (cm), A-Tight fit, B-Loose fit



PART NUMBER INFORMATION - ICEROSS SEAL-IN X LINER

Part#	Description	Contains
I-SXL3XX	Iceross Seal-In X Locking 3mm	Liner in size XX and 3mm profile
I-SXL6XX	Iceross Seal-In X Locking 6mm	Liner in size XX and 6mm profile
I-SXC0XX	Iceross Seal-In X-Classic	Seal-In X-Classic Ring
I-SXG0XX	Iceross Seal-In X-Grip	Seal-In X-Grip Ring
I-SXV0XX	Iceross Seal-In X-Volume	Seal-In X-Volume Ring
I-RXC001	Seal-In X-Classic Kit 26-51	10 Seal-In X-Classic Rings
I-RXC004	Seal-In X-Classic Kit 20-65	16 Seal-In X-Classic Rings
I-RXG001	Seal-In X-Grip Kit 26-51	10 Seal-In X-Grip Rings
I-RXG004	Seal-In X-Grip Kit 20-65	16 Seal-In X-Grip Rings
I-RXV001	Seal-In X-Volume Kit 26-51	10 Seal-In X-Volume Rings
I-RXV004	Seal-In X-Volume Kit 20-65	16 Seal-In X-Volume Rings

32

ICEROSS® SYNERGY™ LOCKING WITH WAVE







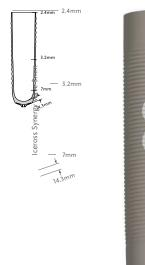
The Iceross Synergy liner with Wave incorporates a unique combination of two different silicone durometers to provide the perfect balance of comfort and stability.

A firm silicone outer layer provides outstanding stability for active use, while a softer shock-absorbing inner layer nurtures the skin, offering superb suspension and comfort.

Iceross Synergy with Wave makes the liner easier to flex at the knee, allowing it to adapt more to the user's movements. Less resistance means that less energy is required to flex the knee.

Össur recommends that Iceross Synergy with Wave is used in conjunction with the Icelock® 600 Series.

User Information	
Amputation Level:	Transtibial
Impact Level:	Moderate to Extreme
Liner Information	
Size Standard:	16,18,20,22,23.5,25,26.5,28,30,32,34,36, 40,45
Profile:	3mm
Matrix:	10cm or Custom 2-14cm*





SUSPENSION METHOD



LOCKING

FEATURES





FABRIC COVER







STABILIZING MATRIX

ACTIVE SKIN CARE

SILKEN INNER SURFACE

DOUBLE DUROMETER



MENTHOL

PART NUMBER INFORMATION - ICEROSS SYNERGY LOCKING WITH WAVE

Part#	Profile	Suspension Method	Matrix
I-6303XX	3mm Wave	Locking	10cm
I-6206XX	3mm Wave	Locking	Custom 2-14cm*

^{*}For a custom matrix, please specify the required matrix length on your order. Please note that deviation in the stabilizing matrix length can be +/- 1.5cm.

ICEROSS® SYNERGY™ LOCKING







The Iceross Synergy liner incorporates a unique combination of two different silicone durometers to provide the perfect balance of comfort and stability.

A firm silicone outer layer provides outstanding stability for active use, while a softer shock-absorbing inner layer nurtures the skin, offering superb suspension and comfort.

Össur recommends that Iceross Synergy is used in conjunction with the Icelock $^{\footnotesize \!\!\! 0}$ 600 Series.

User Information	User Information	
Amputation Level:	Transtibial	
Impact Level:	Moderate to Extreme	
Liner Information		
Size Standard:	16,18,20,22,23.5,25,26.5,28,30,32,34,36, 40,45	
Profile:	3mm	
Matrix:	10cm or Custom 2-14cm*	



SUSPENSION METHOD



LOCKING

FEATURES











MATRIX

STABILIZING

SURFACE

DOUBLE DUROMETER

4

MENTHOL

PART NUMBER INFORMATION - ICEROSS SYNERGY

Part#	Profile	Suspension Method	Matrix
I-6003XX	3mm	Locking	10cm
I-6203XX	3mm	Locking	Custom 2-14cm*

 $[\]star$ For a custom matrix, please specify the required matrix length on your order. Please note that deviation in the stabilizing matrix length can be +/- 1.5cm.



ICEROSS DERMO® LOCKING WITH WAVE





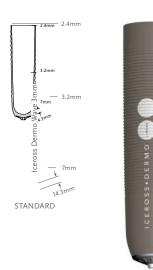
Made with the softest silicone, Iceross Dermo cushions the limb while actively caring for the skin. Ideal solution for people with vascular problems or sensitive skin.

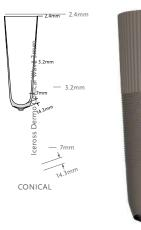
Iceross Dermo features horizontal waves designed for easier flexion at the knee, Iceross Dermo Conical also features vertical waves intended to reduce pressure at the wider, proximal end and help prevent the edges from rolling down.

A premium suspension liner that provides superb softness, gentle skin contact and unique Active Skin Care ingredients. The combination of DermoGel® silicone with an ultra-strong and elastic Supplex® fabric cover offers excellent durability and an intimate fit.

Össur recommends that Iceross Dermo Locking with Wave is used in conjunction with the Icelock® 600 series.

User Information			
Amputation Level:	Transtibial		
Impact Level:	Low to Moderate		
Liner Information			
Size Standard:	16,18,20,22,23.5,25,26.5,28,30,32,34,36, 40,45		
Size Conical:	18,20,22,23.5,25,26.5,28,30,32,34,36		
Profile:	3mm		
Matrix:	10cm or Custom 2-14cm*		





SUSPENSION METHOD



FEATURES



STABILIZING

MATRIX



FABRIC COVER



CARE



SURFACE



 \bigcup

CONICAL

PART NUMBER INFORMATION - ICEROSS DERMO LOCKING WITH WAVE

Part#	Profile	Suspension Method	Matrix
I-4313XX	3mm Wave	Locking	10cm
I-4223XX	3mm Wave	Locking	Custom (2-14cm)*
I-4913XX	Conical 3mm Wave	Locking	10cm

^{*}For a custom matrix, please specify the required matrix length on your order. Please note that deviation in the stabilizing matrix length can be +/- 1.5cm.

ICEROSS DERMO® LOCKING





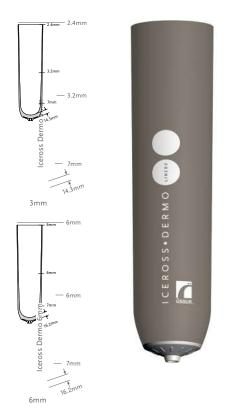
Made with the softest silicone, Iceross Dermo cushions the limb while actively caring for the skin. Ideal for vascular users and those with sensitive skin.

Iceross Dermo is a premium suspension liner that provides superb softness, gentle skin contact and unique Active Skin Care ingredients. The combination of DermoGel® silicone with an ultra-strong and elastic Supplex® outer cover offers excellent durability and an intimate fit.

Össur recommends that Iceross Dermo Locking is used in conjunction with the Icelock® 600 Series.

User Information		
Amputation Level: Transtibial		
Impact Level: Low to Moderate		
Liner Information		
Size Standard:	16,18,20,22,23.5,25,26.5,28,30,32,34,36, 40,45*	
Profile:	3mm or 6mm	
Matrix:	10cm or Custom 2-14cm*	

^{*} Iceross Dermo 6mm Custom Liner is not available in the following sizes: 16,18,34,36,40,45.



SUSPENSION METHOD





FEATURES



STABILIZING

MATRIX





CARE



SURFACE

PART NUMBER INFORMATION - ICEROSS DERMO LOCKING

Part#	Profile	Suspension Method	Matrix
I-4013XX	3mm	Locking	10cm
I-4213XX	3mm	Locking	Custom 2-14cm*
I-4016XX	6mm	Locking	10cm
I-4216XX	6mm	Locking	Custom 2-14cm*

^{*}For a custom matrix, please specify the required matrix length on your order. Please note that deviation in the stabilizing matrix length can be +/- 1.5cm.

ICEROSS COMFORT® LOCKING WITH WAVE





Iceross Comfort is designed with Össur's stabilizing matrix, a size-specific distal attachment and a nylon fabric cover. Iceross Comfort utilizes soft Sensil® silicone and is an ideal liner for residual limbs with bony prominences prone to pressure peaks.

Össur recommends that Iceross Comfort Locking with Wave is used in conjunction with the Icelock® 600 Series.

User Information		
Amputation Level:	Transtibial	
Impact Level: Low to Moderate		
Liner Information		
Size Standard:	16,18,20,22,23.5,25,26.5,28,30,32,34,36,40,45	
Profile:	3mm	
Matrix:	10cm	



SUSPENSION METHOD



LOCKING

FEATURES



MATRIX





SURFACE

PART NUMBER INFORMATION - ICEROSS COMFORT LOCKING

Part#	Profile	Suspension Method
I-5303XX	3mm Wave	Locking

ICEROSS COMFORT® LOCKING

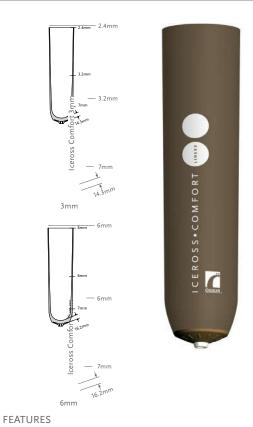




Iceross Comfort is designed with Össur's patented stabilizing matrix, a size-specific distal attachment and a nylon fabric cover. Iceross Comfort is an exceptional liner for residual limbs with bony prominences prone to pressure peaks.

Össur recommends that Iceross Comfort Locking is used in conjunction with the Icelock® 600 Series.

User Information		
Amputation Level: Transtibial		
Impact Level: Low to Moderate		
Liner Information		
Size Standard:	16,18,20,22,23.5,25,26.5,28,30,32,34,36,40,45	
Profile:	3mm or 6mm	
Matrix:	10cm or Custom 2-14cm*	



SUSPENSION METHOD

W

LOCKING





STABILIZING MATRIX

FABRIC COVER

PART NUMBER INFORMATION - ICEROSS COMFORT LOCKING

Part#	Profile	Suspension Method	Matrix
I-5406XX	3mm	Locking	10cm
I-5506XX	3mm	Locking	Custom 2-14cm*
I-5006XX	6mm	Locking	10cm
I-5106XX	6mm	Locking	Custom 2-14cm*

^{*}For a custom matrix, please specify the required matrix length on your order. Please note that deviation in the stabilizing matrix length can be +/- 1.5cm.

ICEROSS® ORIGINAL LOCKING








A straightforward product for stability and suspension, ideal for post-operative use.

The Iceross Original is easy to don and doff and is recommended for users from low to high activity levels who require good stability and suspension. The Stabilizing Matrix effectively minimizes pistoning.

Össur recommends that Iceross Original Locking is used in conjunction with the $Icelock^{\otimes}$ 600 Series.

User Information		
Amputation Level:	Transtibial	
Impact Level:	Low to High	
Liner Information		
Size with cover:	16,18,20,22,23.5,25,26.5,28,30,32,34,36,38,40, 42,45	
Size without cover:	12,14,16,18,20,22,23.5,25,26.5,28,30,32,34,36, 38,40,42,45	
Profile:	2mm	
Matrix:	10cm or Custom 2-14cm*	



SUSPENSION METHOD





FEATURES







FABRIC COVER

PART NUMBER INFORMATION - ICEROSS ORIGINAL LOCKING WITH AND WITHOUT COVER

Part#	Description	Profile	Suspension Method	Matrix
I-0124XX	Iceross Original with Cover	2mm	Locking	10cm
I-2024XX	Iceross Original with Cover	2mm	Locking	Custom 2-14cm*
I-0104XX	Iceross Original without Cover	2mm	Locking	10cm
I-2004XX	Iceross Original without Cover	2mm	Locking	Custom 2-14cm*

^{*}For a custom matrix, please specify the required matrix length on your order. Please note that deviation in the stabilizing matrix length can be +/- 1.5cm.

39

ICEROSS® SPORT LOCKING & CUSHION



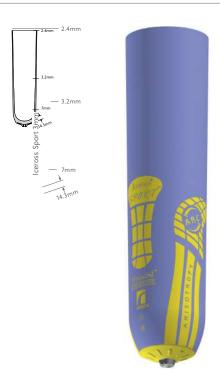


For active amputees that experience greater stress on the residual limb and require additional stability and intimacy of fit. Iceross Sport features a unique double-layer silicone design and an Advanced Rotation Control System that together provide effective shockabsorption and rotational stability.

Unlike other suspension liners that are designed mainly for lower activity levels, Iceross Sport is designed specifically to give active amputees the stability and support needed to lead an active lifestyle.

Össur recommends that Iceross Sport Locking is used in conjunction with the Icelock $^{\tiny{\circledR}}$ 600 Series.

User Information		
Amputation Level: Transtibial		
Impact Level: High to Extreme		
Liner Information		
Size Standard:	16,18,20,22,23.5,25,26.5,28,30,32,34	
Profile: 3mm		
Matrix:	10cm or Custom 2-14cm*	



SUSPENSION METHOD



LOCKING

FEATURES







FABRIC COVER

ACTIVE SKIN CARE



IN DOUBLE DUROMETER



MENTHOL

PART NUMBER INFORMATION - ICEROSS SPORT LOCKING

Part#	Profile	Suspension Method	Matrix	Items
I-1033XX	3mm	Locking	10cm	N/A
I-1233XX	3mm	Locking	Custom 2-14cm*	N/A

^{*}For a custom matrix, please specify the required matrix length on your order. Please note that deviation in the stabilizing matrix length can be +/- 1.5cm.

ICEROSS® SYNERGY™ CUSHION WITH WAVE







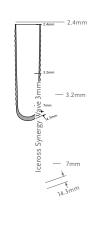
The Iceross Synergy Cushion liner with Wave incorporates a unique combination of two different silicone durometers to provide the perfect balance of comfort and stability.

A firm silicone outer layer provides outstanding stability for active use, while a softer shock-absorbing inner layer nurtures the skin, offering superb suspension and comfort.

The Wave feature makes the liner easier to flex at the knee, allowing it to adapt more to the user's movements. Less resistance means that less energy is required to flex the knee. It stretches easily over the patella and effectively controls folding of the liner behind the knee.

Össur recommends that Iceross Synergy Cushion with Wave is used in conjunction with the Iceross Sleeve and the Icelock® 500 Series.

User Information		
Amputation Level:	Transtibial	
Impact Level: Moderate to Extreme		
Liner Information		
Size Standard:	16,18,20,22,23.5,25,26.5,28,30,32,34,36,40	
Profile:	3mm	





SUSPENSION METHOD



CUSHION

FEATURES



FABRIC COVER



CARE



SILKEN INNER SURFACE



DOUBLE MENTHOL



*

PART NUMBER INFORMATION - ICEROSS SYNERGY CUSHION WITH WAVE

Part#	Profile	Suspension Method
I-CW63XX	3mm Wave	Cushion

ICEROSS® SYNERGY™ CUSHION







The Iceross Synergy Cushion liner incorporates a unique combination of two different silicone durometers to provide the perfect balance of comfort and stability.

A firm silicone outer layer provides outstanding stability for active use, while a softer shock-absorbing inner layer nurtures the skin, offering superb suspension and comfort.

Össur recommends that Iceross Synergy Cushion is used in conjunction with the Iceross Sleeve and the Icelock® 500 Series.

User Information			
Amputation Level: Transtibial			
Impact Level: Moderate to Extreme			
Liner Information			
Size Standard: 16,18,20,22,23.5,25,26.5,28,30,32,34,36,40			
Profile: 3mm			



SUSPENSION METHOD



CUSHION

FEATURES



FABRIC COVER

ACTIVE SKIN



SILKEN INNER SURFACE



DOUBLE DUROMETER



MENTHOL

PART NUMBER INFORMATION - ICEROSS SYNERGY CUSHION

Part#	Profile	Suspension Method
I-CL63XX	3mm	Cushion

ICEROSS DERMO® CUSHION WITH WAVE







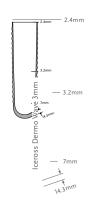
Iceross Dermo Cushion with Wave is made with the softest silicone that actively cares for the skin.

This liner provides superb softness, gentle skin contact and Össur's unique Active Skin Care ingredients. The combination of DermoGel® silicone with an ultra-strong and elastic Supplex® fabric cover offers excellent durability and an intimate fit.

The Wave feature makes the liner easier to flex at the knee, allowing it to adapt more to the user's movements. Less resistance means that less energy is required to flex the knee.

Össur recommends that Iceross Dermo Cushion with Wave is used in conjunction with Iceross Sleeve and Icelock® 500 Series.

User Information			
Amputation Level:	Transtibial		
Impact Level: Low to High			
Liner Information			
Size Standard: 16,18,20,22,23.5,25,26.5,28,30,32,34,36,40			
Profile:	3mm		





SUSPENSION METHOD



CUSHION

FEATURES



FABRIC COVER





SILKEN INNER



PART NUMBER INFORMATION - ICEROSS DERMO CUSHION WITH WAVE

Part#	Profile	Suspension Method
I-CW43XX	3mm	Cushion

ICEROSS DERMO® CUSHION







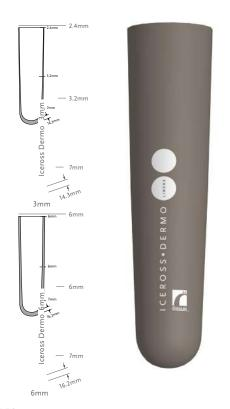
Iceross Dermo Cushion liner is made with the softest silicone that actively cares for the skin.

This liner provides superb softness, gentle skin contact and Össur's unique Active Skin Care ingredients. The combination of DermoGel® silicone with an ultra-strong and elastic Supplex® fabric cover offers excellent durability and an intimate fit.

Össur recommends that Iceross Dermo Cushion is used in conjunction with Iceross Sleeve and Icelock® 500 Series.

User Information			
Amputation Level: Transtibial			
Impact Level: Low to High			
Liner Information			
Size Standard: 16,18,20,22,23.5,25,26.5,28,30,32,34,36,40*			
Profile:	3mm or 6mm		

^{*}Size 40 is only available in 3mm.



SUSPENSION METHOD



CUSHION





FABRIC COVER

ACTIVE SKIN CARE



SILKEN INNER SURFACE

PART NUMBER INFORMATION - ICEROSS DERMO CUSHION

Part#	Profile	Suspension Method
I-CL43XX	3mm	Cushion
I-CL46XX	6mm	Cushion

ICEROSS COMFORT® CUSHION



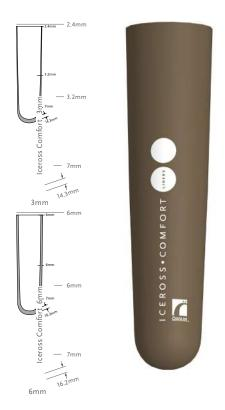


Iceross Comfort is designed with Össur's Sensil® silicone and a nylon fabric cover. Iceross Comfort is an exceptional liner for residual limbs with bony prominences prone to pressure peaks, and/or conical residual limbs.

Össur recommends that Iceross Comfort Cushion is used in conjunction with the Iceross Sleeve and Icelock® 500 Series.

User Information			
Amputation Level: Transtibial			
Impact Level: Low to Moderate			
Liner Information			
Size Standard: 16,18,20,22,23.5,25,26.5,28,30,32,34,36,40*			
Profile: 3mm or 6mm			

^{*}Size 40 is only available in 3mm.



SUSPENSION METHOD



CUSHION

FEATURES



FABRIC COVER

45

PART NUMBER INFORMATION - ICEROSS COMFORT CUSHION

Part#	Profile	Suspension Method
I-CL53XX	3mm	Cushion
I-CL56XX	6mm	Cushion

ICEROSS® ACTIVA WITH TIBIAGUARD™ CUSHION







The supreme cushion liner for active users with optimal cushioning, comfort and maximum stability.

The Iceross Activa with TibiaGuard is manufactured with revolutionary techniques that combine different types of silicone to meet the challenging requirements of highly active transtibial users.

The integrated TibiaGuard provides optimal cushioning while a thinner, stiffer posterior portion is designed to enhance maximum stability.

User Information			
Amputation Level:	Transtibial		
Impact Level: Moderate to Extreme			
Liner Information			
Size Standard: 18,20,22,23.5,25,26.5,28,30,32,34			
Profile: 2mm posterior, 6mm anterior			



SUSPENSION METHOD











SURFACE



DUROMETER



TIBIAGUARD

PART NUMBER INFORMATION - ICEROSS ACTIVA WITH TIBIAGUARD CUSHION

Part#	Profile	Suspension Method
I-CT62XX	2mm / 6mm	Cushion

ICEROSS® SLEEVE










The Iceross Sleeve generates good suction, more security and less resistance at the knee.

Össur took the Wave technology to the next level when developing the Iceross Sleeve. The Wave feature makes the liner easier to flex at the knee, allowing it to adapt more to the user's movements. Less resistance means that less energy is required to flex the knee. It stretches effectively at the front and folds in a controlled way behind

The profile of the sleeve is thicker around the socket brims, focusing on strength at selected areas to reduce wear and tear.

It is recommended to use the Iceross Sleeve in conjunction with the Iceross Cushion Liner Range.

User Information			
Amputation Level:	Transtibial		
Impact Level: All			
Sleeve Information			
Size: 35,41,49,55,62			



PART NUMBER INFORMATION - ICEROSS SLEEVE

Measure circumference 15cm (6") above mid-patella and choose the correct size.

Part#	Size	Measurements	
F-201135	35	35-41cm	13 3/4 - 16 1/7"
F-201141	41	41-49cm	16 1/7 - 19 1/3"
F-201149	49	49-55cm	19 1/3 - 21 6/9"
F-201155	55	55-62cm	21 6/9 - 24 2/5"
F-201162	62	62-76cm	24 2/5 - 30"

ICEFLEX® BALANCE SLEEVE





This economically priced sleeve features soft silicone and a nylon/Lycra® cover. The nylon ensures strength and Lycra provides elasticity, while our silicone offers optimal adhesion.

User Information	
Amputation Level:	Transtibial
Impact Level:	Low to Moderate



PART NUMBER INFORMATION - ICEFLEX BALANCE SLEEVE

Measure circumference 15cm (6") above mid-patella.

Part#	Size	Length		gth Measurements	
F-101035	35	36cm	14"	35-49cm	13 3/4" - 19 1/3"
F-101049	49	36cm	14"	49-62cm	19 1/3" - 24 2/5"
F-101062	62	36cm	14"	62-69cm	24 2/5" - 30"

GENU SLEEVE





The Genu Sleeve generates good suction, high secure a high wearing

The Genu Sleeve knee sleeve is a TPE sleeve for low and moderate active patients who likes a high wearing comfort while bending the

User Information	
Amputation Level:	Transtibial
Impact Level:	Low to Moderate



PART NUMBER INFORMATION - GENU SLEEVE

Measure circumference 15cm (6") above mid-patella.

Size Information				
Part#	Size	Circumference Thigh	Length	
MK00202	S	30-40cm	Approx. 35cm	
MK00203	М	38-50cm	Approx. 35cm	
MK00204	L	48-64cm	Approx. 35cm	

PROTECTOR

The Protector extends the life of a knee sleeve and is included in the package of a Genu Sleeve, but it can be ordered separately as well.

It can be pulled over the socket before using the Genu Sleeve or any other knee sleeve.

PART NUMBER INFORMATION - PROTECTOR

Measure circumference 15cm (6") above mid-patella.

Size Information				
Part#	Size	Circumference Thigh	Length	
M000202	S	30-40cm	Approx. 35cm	
M000203	М	38-50cm	Approx. 35cm	
M000204	L	48-64cm	Approx. 35cm	

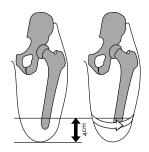


ICEROSS® TRANSFEMORAL LINERS BY ÖSSUR

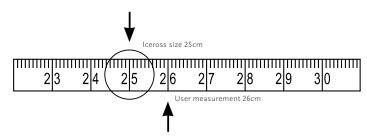
The transfemoral residual limb offers slightly different challenges to the prosthetist than the Transtibial residual limb in terms of achieving optimal results from a prosthetic fitting. In recognizing these challenges, Össur was the first to design and introduce a specific Iceross transfemoral liner to offer comfort, protection and optimal suspension of the transfemoral prosthesis.

- 1. Size
- 2. Residual Limb length
- 3. Profile
- 4. Fitting aids

1. SIZE



With the tissue of the residual limb hanging down, measure 4cm proximal to the distal end of the limb and mark this point on the skin. Measure the circumference of the limb at this point with medium tension on the tape measure.



The measurement taken corresponds to the size of Iceross to be used. Select the liner size matching your measurement or, if between sizes, select the next size below. Do not select a size larger than your measurement or more than one size below it. E.g. if the circumference of the limb measures 26cm, select Iceross size 25.

NOTE - ICEROSS LOCKING LINERS:

The incorporated size-specific umbrella works in conjunction with the matrix. Optimal function of both the umbrella and matrix is dependent on correct size selection of the Iceross liner. Incorrect sizing may cause discomfort to the user, perspiration and reduced control of the prosthesis.

NOTE - ICEROSS SEAL-IN LINERS:

For Iceross Seal-In liners, it is essential that the Hypobaric Sealing Membrane (HSM[™]) sits correctly against the liner around its full circumference. Once you have selected the liner according to our instructions, assess the membrane according to the pictures below, visually and manually. Picture 3 is the optimal situation. In some cases, the next size down may need to be selected to achieve this fitting. It is unique to the Iceross Seal-In liner and should not be applied to any other Iceross models including the Iceross Seal-In X and Seal-In X5.



1. LINER IS TOO SMALL



2. LINER IS TOO BIG



3. LINER FITS CORRECTLY

The sizing recommendations are intended as a guide. There may be occasions when alternative sizes need to be selected.

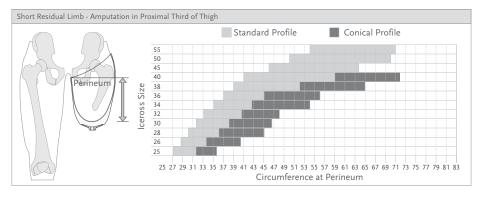
ICEROSS® TRANSFEMORAL LINERS BY ÖSSUR

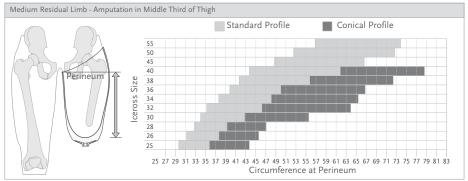
2. RESIDUAL LIMB LENGTH

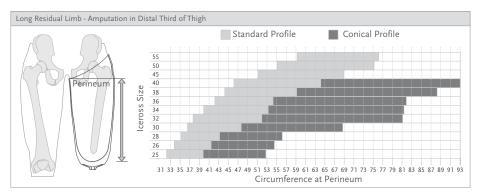
- The proximal third is considered SHORT length refer to selection chart part A.
- The middle third is considered MEDIUM length refer to selection chart part B.
- The distal third is considered LONG length refer to selection chart part C.

3. PROFILE

Measure and record the circumference of the limb at the level of the perineum, refer to the horizontal axis of the selection chart. If the intersection from the horizontal and vertical axes lies in the light grey area of the selection chart then a standard profile is recommended; if it lies in the dark grey area then a conical profile is recommended.







4. FITTING AIDS

Use the principles of profile matching as described in Transtibial section. If there are any deep scars or voids, fill with Iceross Pad or silicone putty.

ICEROSS SEAL-IN® X TF









Thinner, tougher, longer, with a moveable seal for personalized fit.

Össur's new Seal-in liner has been designed specifically to address the challenges faced by a large number of people with transfemoral amputations. For many, various pressure points and the shape of their residual limb cause problems with a suction suspension liner.

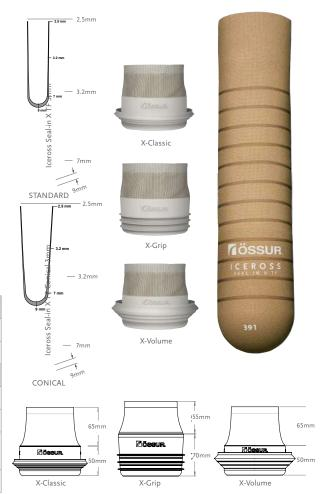
Iceross Seal-In® X TF features the latest advances in Seal-in technology, with a separate and moveable seal to suit individual TF needs.

The seal-ring offering provides three different options:

- X-Classic the classic day-to-day seal
- X-Grip for good rotational control
- X-Volume accommodates more volume reduction

With the Easy Glide coating technology the liner offers users a high handling comfort. No lubricants are needed for donning and it is easy to clean. Easy-glide coating only applies to the seal-rings.

User Information		
Amputation Level:	Transfemoral	
Impact Level:	All	
Liner Information		
Size Standard:	25,26.5,28,30,32,34,36,38,40,45,50,55	
Size Conical:	23.5,25,26.5,28,30,32,34,36,38,40	
Size Seal Rings:	20,22,24,26,28,30,32,35,38,41,44,47,51,55,60,65	
Profile:	3mm	



SUSPENSION METHOD



SEAL-IN X

FEATURES









SILKEN INNER SURFACE

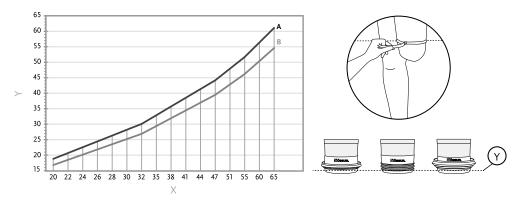




ICEROSS SEAL-IN® X TF

SEAL RING SIZE SELECTION

- 1. Measure residual limb circumference (in cm) at the appropriate location, directly on the skin
- 2. Refer to the sizing chart to estimate correct device size
- 3. Sizing chart legend: X-Seal size, Y-Circumference (cm), A-Tight fit, B-Loose fit



MINIMUM RECOMMENDED LENGTH OF RESIDUAL LIMB

Measure the residual limb length with the tissue hanging down, from the perineum to the distal end. Compare the measurement to the table below.

Liner Size	Minimum Length
23.5-28	16cm
30-34	17cm
36-40	18cm
45	19cm
50	20cm
55	21cm

PART NUMBER INFORMATION - ICEROSS SEAL-IN X TF

Part#	Description	Contains
I-8532XX	Iceross Seal-In X TF Standard	Liner
I-8632XX	Iceross Seal-In X TF Conical	Liner
I-SXC0XX	Iceross Seal-In X-Classic	Seal-In X-Classic Ring
I-SXG0XX	Iceross Seal-In X-Grip	Seal-In X-Grip Ring
I-SXV0XX	Iceross Seal-In X-Volume	Seal-In X-Volume Ring
I-RXC001	Seal-In X-Classic Kit 26-51	10 Seal-In X-Classic Rings
I-RXC004	Seal-In X-Classic Kit 20-65	16 Seal-In X-Classic Rings
I-RXG001	Seal-In X-Grip Kit 26-51	10 Seal-In X-Grip Rings
I-RXG004	Seal-In X-Grip Kit 20-65	16 Seal-In X-Grip Rings
I-RXV001	Seal-In X-Volume Kit 26-51	10 Seal-In X-Volume Rings
I-RXV004	Seal-In X-Volume Kit 20-65	16 Seal-In X-Volume Rings

ICEROSS SEAL-IN® X5 TRANSFEMORAL









The Iceross Seal-In X5 Transfemoral liner is the first liner of its kind with five integrated seals that deliver the most comfortable and secure suspension to date.

Its airtight fit is thanks to the flexible silicone suction suspension system, and its minimized pistoning and enhanced rotational control allow users to enjoy greater comfort and stability.

It is recommended that Iceross Seal-In X5 Transfemoral is used in conjunction with the Icelock® 500 Series Valve.

User Information			
Amputation Level:	Transfemoral		
Impact Level:	All		
Liner information			
Size Standard:	25,26.5,28,30,32,34,36,38,40,45,50,55		
Size Conical:	25,26.5,28,30,32,34,36,38		
Profile:	3mm		
Matrix:	Full Length		



SUSPENSION METHOD



SEAL-IN X5

FEATURES



STABILIZING



FABRIC COVER







MENTHOL

PART NUMBER INFORMATION - ICEROSS SEAL-IN X5 TRANSFEMORAL

Part#	Profile	Suspension Method	Matrix
I-TF673XX	Standard 3mm	Seal-In X5	Full Length
I-TF678XX	Conical 3mm	Seal-In X5	Full Length

ICEROSS SEAL-IN® TRANSFEMORAL





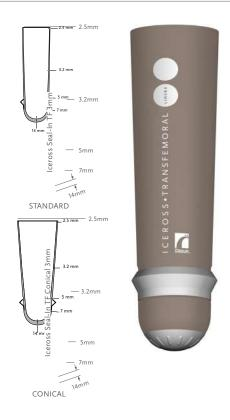




The Iceross Seal-In Transfemoral liner offers uncompromised security and freedom of movement for low to extremely active transfemoral amputees. With textile that has improved the adhesion by 25%, the fabric cover is extremely durable and allows radial stretch and comfortable elasticity.

Össur recommends that Iceross Seal-In Transfemoral is used in conjunction with the Icelock® 500 Series Expulsion Valve.

User Information		
Amputation Level:	Transfemoral	
Impact Level:	All	
Liner Information		
Size Standard:	25,26.5,28,30,32,34,36,38,40,45,50,55	
Size Conical:	25,26.5,28,30,32,34,36,38	
Profile:	3mm	
Matrix:	Full Length	



SUSPENSION METHOD



SEAL-IN

FEATURES



MATRIX





ACTIVE SKIN

CARE



SURFACE



PART NUMBER INFORMATION - ICEROSS SEAL-IN TRANSFEMORAL

Part#	Profile	Suspension Method	Matrix
I-7532XX	Standard 3mm	Seal-In	Full Length
I-7632XX	Conical 3mm	Seal-In	Full Length

4SEAL CLASSIC™







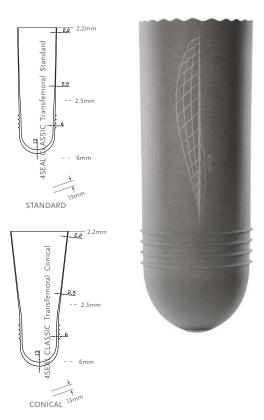


4Seal Classic transfemoral liner provides a secure suspension between the residual limb and the prosthesis. The silicone used is particularly skin-friendly and easy to clean while the Umbrellan fabric is designed to treat phantom pain. Four comfortable and flexible seals secure the liner without constricting tissue.

The liner can be turned inside-out and put on without using alcohol spray, providing more flexibility and independence.

- Four innovative sealing fins—outstanding fit and reliable adhesion without constriction
- Self-gliding Easy Glide coating and simple to clean
- Simple donning and doffing, the liner can be turned inside out or put on without any alcohol spray
- Orientation line on both the inner and outer surfaces simplifies donning
- Water-resistant. Suitable for taking a bath, swimming, showering.
- Possible relief or abolition of phantom pain for a better quality of life
- Tear resistance because of full length matrix
- Full length TF matrix prevents unrolling of the liner
- Direct casting is possible no isolation foil necessary
- Easy to clean for optimal hygiene

User Information		
Amputation Level: Transfemoral		
Impact Level: All		
Liner Information		
Size Standard: 26.5,28,30,32,34,36,38,40,45,50		
Size Conical: 25,26.5,28,30,32,34,36,38,40		
Profile:	3mm	
Matrix:	Full Length	



SUSPENSION METHOD



4SEAL

FEATURES



STABILIZING



CONICA



EASY GLID



UMBRELLA

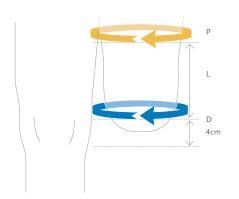
PART NUMBER INFORMATION - 4SEAL CLASSIC

Part#	Profile	Suspension Method	Matrix
M8917XX	Standard 3mm	4Seal	Full Length
M8918XX	Conical3mm	4Seal	Full Length

4SEAL CLASSIC™

DETERMINING THE SIZE

- Measure the circumferential dimension D (distal) of the residual limb 4cm above the distal end. The circumferential dimension minus 0-1 results in the medi liner size.
- 2. Measure the residual limb length L, 4cm above distal end to the level of perineum.
- 3. Measure the circumference of the limb at the level of the perineum (P).
- 4. Selection between Standard or Conical Profile If the proximal circumference (P) is lower than the standard value shown in the table, a Standard profile (S) is recommended. If the proximal circumference (P) is higher than the standard value, a Conical Profile is recommended.



1. Distal circumference D (height = 4cm)	1. Liner size	leng	tump gth L -15	leng	tump gth L -20	leng	tump th L -25	leng	tump gth L -30	leng	tump gth L -35
					3. F	roximal ci	rcumferen	ce P			
24 – 26.5	25	- 3	0 >	- 3	4 >	- 3	6 >	- 3	9 >	- 4	2 >
26.5 –28	26.5	< 3	1 >	< 3	5 >	< 3	8 >	< 4	1 >	< 4	4 >
28 – 30	28	< 3	3 >	< 3	7 >	< 4	0 >	< 4	3 >	< 4	6 >
30 – 32	30	< 3	5 >	< 3	9 >	< 4	2 >	< 4	6 >	< 4	9 >
32 – 34	32	< 3	6 >	< 4	1 >	< 4	5 >	< 4	8 >	< 5	2 >
34 – 36	34	< 38 >		38 > < 43 > < 47 >		< 51 >		< 5	4 >		
36 – 38	36	< 40 >		< 4	5 >	< 4	9 >	< 5	3 >	< 5	7 >
38 – 40	38	< 42 >		< 4	7 >	< 5	1 >	< 5	6 >	< 6	0 >
40 – 45	40	< 44 >		< 4	9 >	< 5	4 >	< 5	8 >	< 6	2 >
45 – 50	45	S			S		S		S		5
50 – 55	50	S			S		5		S		5
4. Standard/Conical profile		S	С	S	С	S	С	S	С	S	С

ICEROSS® TRANSFEMORAL LOCKING









Iceross Transfemoral Locking is the first suspension liner exclusively designed to provide maximum stability and control for transfemoral amputees.

With textile that has improved the adhesion by 25%, the fabric cover is extremely durable and allows radial stretch and comfortable elasticity.

Össur recommends that Iceross Transfemoral Locking is used in conjunction with the Icelock® 200 Series.

User Information		
Amputation Level: Transfemoral		
Impact Level: All		
Liner Information		
Size Standard: 25,26.5,28,30,32,34,36,38,40,45,50,55		
Size Conical: 25,26.5,28,30,32,34,36,38		
Profile: 2mm Std and 3mm Con		
Matrix:	Full Length	



SUSPENSION METHOD



LOCKING

FEATURES



MATRIX





CARE

ACTIVE SKIN SILKEN INNER

SURFACE



CONICAL

PART NUMBER INFORMATION - ICEROSS TRANSFEMORAL LOCKING

Part#	Profile	Suspension Method	Matrix
I-7032XX	Standard 2mm	Locking	Full Length
I-7132XX	Conical 3mm	Locking	Full Length

ICEROSS® UPPER-X LOCKING







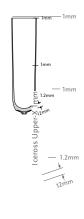


The Iceross Upper-X liner is a comfortable liner with an excellent suspension method for upper-extremity amputees.

Unlike other current methods of suspension, Iceross Upper-X eliminates the need for straps and belts and has an ultra-thin, pliable profile that provides more user comfort and increased limb sensation. Superb suspension is obtained by combining quality DermoSil™ silicone with a full-matrix outer cover that virtually eliminates pistoning while allowing radial stretch for volume accommodation. A unique rolling method makes donning and doffing hassle-free.

Össur recommends that Iceross Upper-X liner is used in conjunction with the Icelock® 700 Series.

User Information		
Amputation Level: Transradial and Transhumeral		
Impact Level: All		
Liner Information		
Size Standard: 12,14,16,18,20,22		
Profile:	lmm	
Matrix:	Full Length	





SUSPENSION METHOD



LOCKING

FEATURES











ACTIVE SKIN CARE



SILKEN INNER SURFACE

PART NUMBER INFORMATION - ICEROSS UPPER-X LOCKING

Part#	Profile	Suspension Method	Matrix
I-8131XX	1mm	Locking	Full Length

ICEROSS DISTAL CUP

Distal Cup is made from silicone and is designed for conical and/or sensitive residual limbs that require volume build-up.

Product Info	rmation
Size:	06,07,09,11,12,14,16,17,19,20,22,24,26

To select the correct Distal Cup size, the circumference is measured approximately 4cm above the distal end of the residual limb. Select the Distal Cup two or three sizes smaller than the measurement and roll on. To select the correct Iceross size to fit over the Distal Cup, the circumference is measured approximately 4cm above the end of the Distal Cup. Select Iceross size as measured or the next size down.

Part#	Description
I-3000XX	Distal Cup



ICEROSS PADS

Iceross Pads are ideal for pressure distribution in highly loaded areas, padding over bony prominences and as a filler for deep voids and scarred residual limbs.

Product Information			
Part#	Size	Thickness	Fits Iceross Size
I-610338	38mm (1 1/2")	10mm (3/8")	12-20
I-610348	48mm (1 7/8")	10mm (3/8")	21-23
I-610358	58mm (2 5/16")	10mm (3/8")	25-28
I-610368	68mm (2 11/16")	10mm (3/8")	30-32
I-610378	78mm (3 1/16")	10mm (3/8")	34-36
I-610388	88mm (3 1/2")	10mm (3/8")	38-42
I-610398	98mm (3 7/8")	10mm (3/8")	45



SILICONE ADHESIVE

Helpful to repair minor damage to the Iceross liners or sleeves and for stabilization of fabric cover on Iceross transfemoral liners after trimming.

Part#	Description
1-400310	Silicone Glue 10ml (0.34oz)



LUBRICANT SPRAY

Iceross Clean & Simple Lubricant Spray aids the donning and doffing of Iceross Seal-In Liners and Iceross Original Liner without fabric cover.

Part#	Description
S-610250	Iceross Clean & Simple Lubricant Spray 250ml (8.8 oz)

ICEROSS CURVEMASTER

Part#	Description
K-220000	Iceross Curvemaster
K-200150	Replacement Cutting Wheels Set

Includes:

- Upper cutting wheel (K-200126)
 Lower cutting wheel (K-200127)
 Friction ring (K-200118)



WAVE SCISSOR

- Trimming tool for liners.
- Stress relief on the residual limb due to reduced circular pressure.

Part#	Description
1950006	Wave Scissor



ICEROSS INTERFACE SHEATH

The Interface Sheath makes donning and doffing of the socket easier. Designed with a reinforced distal opening for durability.

Part#	Description	Length
K-190200	Interface Sheath	28cm (11")



ICEROSS SOCKS

The Iceross socks are thin distally to prevent the residual limb from being pushed out of the socket as more socks are added. This will ensure good function from the socket lock. Designed with a fully knitted hole for the distal connector and proper function of the lock.

Part#	Description	Length
K-520002	Iceross Sock 2-Ply – 2 Socks in a Pack	32cm (12 5/8")
K-520004	Iceross Sock 4-Ply – 2 Socks in a Pack	33cm (13")



ICEROSS SEAL-IN SOCKS

The Iceross Seal-In sock is designed to work in combination with the Iceross Seal-In liner to obtain an improved fit if volume reduction is experienced in the proximal area of the residiuum. The Iceross Seal-In sock is intended for use above the Hypobaric Sealing Membrane (HSM $^{\text{TM}}$) only and should never cross it.

Part#	Size	Iceross Size	Length	Ply
K-531110	10	16-25	35cm (13 3/4")	1
K-531113	13	26.5-34	35cm (13 3/4")	1
K-531116	16	36-45	35cm (13 3/4")	1
K-531120	20	50-55	35cm (13 3/4")	1
K-531310	10	16-25	35cm (13 3/4")	3
K-531313	13	26.5-34	35cm (13 3/4")	3
K-531316	16	36-45	35cm (13 3/4")	3
K-531320	20	50-55	35cm (13 3/4")	3









Note: Loss of suspension will occur if a sock is placed over the HSM Seal.

FLEX EVA

Especially suitable in combination with coated Seal liners.

Part#	Color	Size
1820610	White	400x400x10mm
1820612	White	400x400x12mm
1820615	White	400x400x15mm



PROPERTIES

• Can be used to create a semi flexible comfort zone or a inner socket.

COMFORT SCS

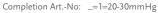
Compression material for the therapy for higher to strong oedema.

- Transfemoral, knee disarticulation and Transtibial amputation
- Antibacterial properties minimize odor
- Smooth distal seam
- Smooth transition
- \bullet Integrated silicone beaded top band prevents TT roll down
- Customized hip attachment positioning allows precise TF closure placement

User Information		
Amputation Level:	Transfemoral, Knee Disarticulation & Transtibial	



Size I	Size Information, Transfemoral					
	Circumference		Part#			
Size	cF ²	cG ¹	Short 18–22cm	Medium 23–27cm	Long 28–32cm	X-Long 33–37cm
1	30-32cm	42-45cm	AK_S0W1	AK_M0W1	AK_L0W1	AK_X0W1
2	32-34cm	45-49cm	AK_S0W2	AK_M0W2	AK_L0W2	AK_X0W2
3	35-38cm	49-53cm	AK_S0W3	AK_M0W3	AK_L0W3	AK_X0W3
4	38-41cm	53-57cm	AK_S0W4	AK_M0W4	AK_L0W4	AK_X0W4
5	41-44cm	57-61cm	AK_S0W5	AK_M0W5	AK_L0W5	AK_X0W5
6	44-47cm	61-65cm	AK_S0W6	AK_M0W6	AK_L0W6	AK_X0W6

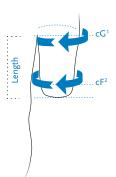


_=2=30-40mmHg

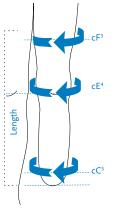
Size I	Size Information, Transtibal					
	Circumference			Part#		
Size	cC⁵	cE ⁴	cF ³	Short 28-34cm	Medium 35-41cm	Long 42-48cm
0	26-28cm	28-30cm	38-40cm	BK_S0N0	BK_M0N0	BK_LON0
1	28-30cm	30-32cm	40-42cm	BK_S0N1	BK_M0N1	BK_LON1
2	30-33cm	32-35cm	42-45cm	BK_S0N2	BK_M0N2	BK_L0N2
3	33-36cm	35-38cm	45-48cm	BK_S0N3	BK_M0N3	BK_L0N3
4	36-39cm	38-41cm	48-51cm	BK_S0N4	BK_M0N4	BK_L0N4
5	39-42cm	41-44cm	51-54cm	BK_S0N5	BK_M0N5	BK_LON5
6	42-45cm	44-47cm	54-57cm	BK_S0N6	BK_M0N6	BK_LON6

Completion Art.-No: _=1=20-30mmHg

_=2=30-40mmHg



- ¹ at the thickest point of the Transfemoral
- ² 5cm above the distal end of the residual limb



- ³ in the middle of the Transfemoral
- ⁴ at the level of the patella
- ⁵ 5cm above the distal end of the residual limb

RELAX NIGHT CARE

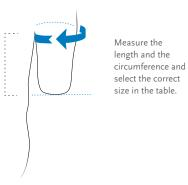
Relax Night Care sock is designed to treat phantom pain. The texile used is skin friendly and comfortable to wear.

Benefits:

- Transfemoral, knee disarticulation and Transtibial amputation
- Sensitive residual limb conditions with a special need for protection
- Problems sleeping through the night due to phantom pain
- Possible reduction or elimination of phantom pain
- Is particularly suitable for the night and whenever the prosthesis is not being worn
- Knit with thermoregulating yarn component
- Topband for secure hold

User Information			
Amputation Level:	Transfemoral, Knee Disarticulation & Transtibial		

Size Information			
Size	Circumference	Part#	
Size	А	Length 30cm	Length 40cm
S	20-26cm		1880322
М	26-33cm	1880328	1880323
L	33-42cm	1880329	1880324
XL	42-52cm	1880325	1880327
XXL	52-62cm	1880326	



KEY FEATURES



UMBRELLAN

EASY CUT VOLUME COMPENSATION SOCK

Volume compensation sock with integrated non-slip topband. Easy to cut due to the innovative EASY CUT technology.

Compensates for variations in volume and can easily be shortened to five different lengths without having to separate it. Therefore, no additional sewing is necessary. The integrated grip strip ensures a secure hold on the liner and prevents the stocking from slipping.

- This product can be used for all Seal liners from Össur.
- The grip strip on the inner side of the sock can be fixed proximal to the seals. No fixing under the seal necessary

Product Information				
Part#	Size	TFS size	TFC size	Length
1880009	XS	18–23.5		24cm
1880010	S	26.5–32	25–28	24cm
1880011	М	34–40	30–34	24cm
1880012	L	45–50	36–40	24cm



DIRECT SOCKETS

INTRODUCTION

While Iceross® liners can be used with conventional socket designs, the best outcomes are realized with a Total Surface Bearing (TSB) socket design.

The TSB design offers several advantages over traditional socket designs including:

- Force distribution over the entire surface of the residual limb, which reduces peak pressures in the socket.
- Enhanced blood circulation from the resulting total contact with the residual limb.
- · Improved sensory feedback (proprioception).

The procedure is described in detail in the Össur information material, which can be downloaded at www.ossur.com. To ensure optimal fit of a Direct Socket, made by direct lamination, Össur recommends the use of an Iceross Direct Socket Casting Liner.

ACCURATE, EFFICIENT SOCKET-MAKING

Össur works with prosthetists worldwide, developing socket-making techniques that deliver consistently good clinical outcomes. Icecast Anatomy provides additional control over soft tissue during pressure casting, reducing rectification time and ensuring repeatable, accurate results. The Direct Socket System offers a mobile socket-making system that requires only one appointment to produce the socket. Precasting adjustments for pressure points eliminate the need for rectification.

66

Key features of the Direct Socket System:

- · Clean fabrication through contained resin handling
- The socket has a 4-hole adapter that goes with all locking mechanisms. The adapter's build height is about 10 mm (3/8")
- The socket is tested according to ISO 10328 and CE marked Characteristics

CHARACTERISTICS

DIRECT SOCKET SYSTEM

Direct Socket System offers a mobile socket-making system which requires only one appointment to produce the socket. Pre-casting adjustments for pressure points eliminate the need for rectification.



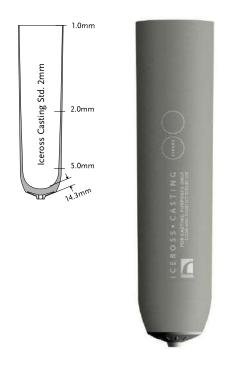
WWW.OSSUR.COM

ICEROSS® DIRECT CASTING LINER



The Iceross Direct Casting Liner has been developed specifically for direct lamination using the Direct Socket system. This series of casting liners produce a good final socket fit when a socket for a 3mm standard profile Iceross liner is being made.

User Information		
Amputation Level: Transtibial		
Liner information		
Size Standard: 18,20,22,23.5,25,26.5,28,30,32,34		
Profile:	2mm	



SUSPENSION METHOD



LOCKING

PART NUMBER INFORMATION

Part#	Profile	Suspension Method
I-09DCXX	2mm	Locking

DIRECT SOCKET TOOL KIT



Direct Socket Tool Kit provides the prosthetist with the tools to consistently make a reliable and well-fitting socket using the Direct Socket system. The toolkit includes the Icecast bladder and pump, a single chamber pressure-casting system designed to optimally distribute pressure to shape soft tissue during casting. The pressurecasting system loads the residual limb, eliminating the need for modification of the resultant socket shape. A reinforcing matrix makes the chamber durable, and controls elongation.

Part#	Description	
M-500300 Direct Socket Tool Kit		

Includes:

- Icecast Pump
- Icecast Bladder
- Resin Injection Tool
- Distal Attachment Tool

- Tape Ring KitLanyard CordRelief Pads EVA







DIRECT SOCKET TOOL KIT - SPARE PARTS

Picture#	Part#	Description
1.	D-040510	Icecast Pump
2.	D-040520	Icecast Bladder
3.	M-400201	Resin Injection Tool, 200ml
3.	1950504	Resin Injection Tool, 400ml
4.	D-040532	Distal Attachment Tool for Direct Socket
5.	D-040534	Distal Attachment Tool for Plaster Casting
6.	D-040552	Tape Ring Kit
7.	M-500330	Trolley for Icecast Case
8.	M-100001	Relief Pads EVA

















DIRECT SOCKET TT KIT



The Direct Socket TT kit contains the necessary materials to fabricate a single Direct Socket for use with a prosthetic device on the residual limb of a user, following Transtibial limb amputation.

Patient Profile:		
Amputation Level:	Transtibial	
Impact Level:	Low to High	
Maximum Patient Weight:	166kg (365lbs)	

Part#	Description
M-500105	Direct Socket TT, 5" Glass Fiber, Neutral Resin
M-500107	Direct Socket TT, 7" Glass Fiber, Neutral Resin
M-500115	Direct Socket TT, 5" Glass Fiber, Black Resin
M-500117	Direct Socket TT, 7" Glass Fiber, Black Resin
M-500205	Direct Socket TT, 5" Carbon Fiber, Black Resin
M-500207	Direct Socket TT, 7" Carbon Fiber, Black Resin
M-500315	Direct Socket TT, 5" Basalt Fiber, Black Resin



- Includes:
 Glass Fiber Braids (5" or 7"), Carbon Fiber Braids (5" or 7") or Basalt Fiber Braids (5")
 Resin Cartridge (Neutral or Black colored)
 Silicone Insulation Sheets 2x0.6m (2x2ft)
 Trim Line tape

DIRECT SOCKET MATERIALS

FIBER BRAIDS

Part#	Description		
M-100101	5" Glass Fibers w/Distal Attachment		
M-100110	5" Glass Fibers w/Distal Attachment (10pcs)		
M-100201	7" Glass Fibers w/Distal Attachment		
M-100210	7" Glass Fibers w/Distal Attachment (10pcs)		
M-100401	5" Carbon Fibers w/Distal Attachment		
M-100410	5" Carbon Fiber Braids w/ Distal Attachment (10pcs)		
M-100501	7" Carbon Fiber Braids w/ Distal Attachment		
M-100510	7" Carbon Fiber Braids w/ Distal Attachment (10pcs)		
M-100601	5" Basalt Fibers w/Distal Attachment		
M-100610	5" Basalt Fibers w/Distal Attachment (10pcs)		



Picture#	Part#	Description
1	M-300201	Resin Cartridge 200ml Neutral
1	M-300211	Resin Cartridge (10pcs) 200ml Neutral
1	M-300202	Resin Cartridge 200ml Black
1	M-300212	Resin Cartridge (10pcs) 200ml Black
1	M-300401	Resin Cartridge 400ml Neutral
1	M-300411	Resin Cartridge (10pcs) 400ml Neutral
1	M-300402	Resin Cartridge 400ml Black
1	M-300412	Resin Cartridge (10pcs) 400ml Black
2	M-400101	Silicone Insulation Sheets 30m
3	M-400206	Bottom Seal for Direct Socket
4	M-400301	Silicone Insulation Sheet, 2x60cm
5	M-200161	Silicone Insulation Cap
5	M-400102	Silicone Insulation Caps, 10 pcs











DIRECT SOCKET MATERIALS

COMPONENTS

Össur recommends that the following products are used in conjunction with the Direct Socket System.

Picture#	Part#	Description
1	L-661000	600 Modular Spacer for Icelock 600 Series*
2	L-621100	Icelock Ratchet 621 Adaptation Kit
3	L-631100	Icelock Lanyard 631 Adaptation Kit
4	L-651100	Icelock Smooth 651 Adaptation Kit

^{*}Must be used with Icelock® 600 series.

Picture#	Part#	Description
5	L-551002	Icelock Expulsion Valve 551*
6	L-544050	Icelock 544 Direct Socket Adapter Plate**
7	L-544521	Icelock 544 Plate Expulsion**
7	L-544511	Icelock 544 Plate Unity**

^{*} To be used with Cushion liners; ** To be used with Seal-In liners

Picture#	Part#	Description
8	A-242500	4-Hole Female Pyramid with 20/20 Offset

Picture#	Part#	Description
9	L-214100	Icelock Clutch 4H 214 for Direct Socket System





















WWW.OSSUR.COM

PRESSURE PADS

The Pressure Pads are designed to reduce peak pressures in sockets due to prominent bony areas. Made from a non-compressible silicone that optimizes pressure redistribution, pressure pads can improve the comfort of laminated, thermoformed or directly manufactured sockets such as the Modular Socket System. The pads feature a self-adhesive backing to enable easy application.

Picture#	Part#	Description
1	K-190100	Set No. 1, 5 pads (one small disc, one medium disc, one large disc, one spoon pad and one cylindrical pad)
2	K-190101	Discs, 6 pads in 3 sizes (2 small, 2 medium, 2 large)
3	K-190102	Spoon (2 large pads)
4	K-190104	Cylindrical (8 large pads)
5	K-190110	Set No. 2, 8 pads (one small spoon, 2 cylindrical, small and large; 2 oval, small and large; 2 drops and one horse shoe)
6	K-190115	Oval, 8 pads, (4 small, 4 large)
7	K-190150	Ergo pads















ÖSSUR KNEES AND LEGS

ÖSSUR BALANCE SOLUTIONS







ÖSSUR DYNAMIC SOLUTIONS











ÖSSUR KNEES AND LEGS

CHARACTERISTICS

INCREASED GROUND CLEARANCE

Increased ground clearance in swing phase due to polycentric design reducing the risk of stumbling and falls. by getting stuck to the ground.



INCREASED GROUND CLEARANCE

ADJUSTABLE AXIS GEOMETRY

Option to change the geometry to adjust the switching between stance and swing phase to the user's needs.



ADJUSTABLE AXIS GEOMETRY

FULL STANCE FLEXION

Allows the knee to bend under load against an adjustable resistance in an unlimited flexion angle range. Enables the user to walk downstairs alternating.



FULL STANCE FLEXION

ADJUSTABLE STANCE FLEXION

Allows the knee to fbend under load against a defined resistance in a limited flexion angle range (app 5-10 degrees). Shock absorbing.



ADJUSTABLE STANCE FLEXION

WEIGHT ACTIVATED LOCK

Knee locks under load by weight activated brake to provide safety to the user.



WEIGHT ACTIVATED LOCK

PNEUMATIC

Pneumatic swing phase control.



PNEUMATIC

HYDRAULIC

 $\label{prop:control} \mbox{Hydraulic swing and/or stance phase phase control.}$



HYDRAULIC

AUTOMATIC SPEED ADJUSTMENT

Knee adapts automatically to the users needs of swing phase resistance for a wide range of different walking speeds. No need for the CPO to adjust the swing phase.



AUTOMATIC SPEED ADJUSTMENT

MULTI AXIS

Knee joint has 4 or more axis.



MULTI AXIS

SINGLE AXIS

Knee joint has one axis.



SINGLE AXIS

EXTENSION ASSIST

Assists the knee to get extended and provide full extension in the end of swing phase.



EXTENSION ASSIST

ÖSSUR KNEES AND LEGS

CHARACTERISTICS

MICROPROCESSOR CONTROL

Swing and Stance phase resistance is controlled by a microprocessor.



MICROPROCESSOR CONTROL

MANUAL LOCK

Knee can be locked in fully extended position providing maximum stability. User has the option to release the lock if needed.



MANUAL LOCK

GEOMETRIC LOCK

Knee provides safety while heel strike due to geometric lock. Once knee is fully extended in end of swing phase geometric lock will prevent the knee of getting bent before heel strike and the end of stance phase.



GEOMETRIC LOCK

SOCKET CONNECTOR ADAPTIATION

Knee offers several proximal adaptions to be choosen by CPO.



SOCKET CONNECTOR ADAPTIATION

MECHANICAL CONTROL

Mechanical control of swing and/or stance phase.



MECHANICAL CONTROL

MULTI SPEED

The knee accomodates changes in walking speed.



MULTI SPEED

SINGLE SPEED

Offers the user to walk with constant speed.



SINGLE SPEED

BALANCE™ KNEE OFM2 SE*





Balance Knee OFM2 SE (Smart Edition) is a light monocentric knee joint with a brake function and a locking lever. The locking function supports the use in the rehabilitation phase, and as a locked knee joint, it is particularly suitable for first standing and walking exercises. As the user grows more mobile, the CPO can activate the flexion and extension functions. The brake unit guarantees a controlled flexion and extension profile.

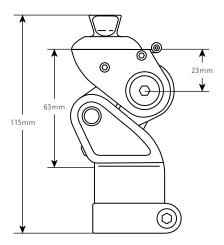
- Locking function for a high degree of safety during first standing and walking exercises
- Flexion and extension can be released depending on the patient's progress
- Adaptable levels of safety for use in therapy
- Rates of flexion and extension can be adapted to the user
- * SE Version is not available in all markets, please contact your local representatives for more information.



Patient Profile:		
Amputation Level:	Transfemoral	
Impact Level:	Low to Moderate	
Maximum Patient Weight:	125kg (275lbs)	

Product Information:	
Build Height:	115mm
Weight of Knee:	0.495kg
Flexion:	145°

CLEARANCE



Part#	Description
1710505	Balance Knee OFM2 SE

BALANCE™ KNEE OFM1 SE*





Balance Knee OFM1 SE (Smart Edition) is a mechanical polycentric knee joint that is suitable for users with high safety requirements. The knee can be locked (e.g. when standing) and is therefore particularly appropriate for new amputees and less mobile users.

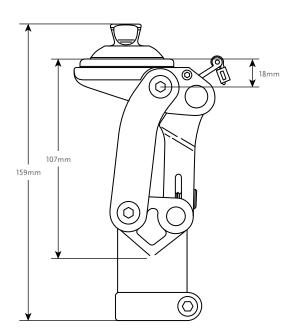
- Locking function for a high degree of safety; ideal for first standing and walking exercises
- Flexion and extension can be locked or released depending on the patient's progress
- More ground clearance for a safer and more confident gait
- Rates of flexion and extension can be adapted to the user. Flexion range up to 150 degrees.
- Integrated rotation and shift adjustment in the socket connector
- * SE Version is not available in all markets, please contact your local representatives for more information.



Patient Profile:	
Amputation Level:	Transfemoral
Impact Level:	Low to Moderate
Maximum Patient Weight:	136kg (300lbs)

Product Information:		
Build Height:	159mm	
Weight of Knee:	0.64kg	
Flexion:	150°	


CLEARANCE



WWW.OSSUR.COM

BALANCE™ KNEE OFM1 SE*

Part#	Description
1710506	Balance Knee OFM1 SE with Pyramid



BALANCE™ KNEE OM8 SE*





The Balance Knee OM8 SE (Smart Edition) is a polycentric knee joint with a stable aluminium frame construction. The joint is suitable for users with low functional levels, with a high to very high need for safety, and a maximum body weight of 136kg.

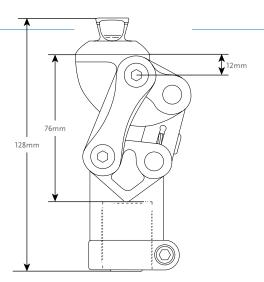
- Adjustable axle geometry
- Integrated extension spring
- Adjustable axle friction
- \bullet High knee flexion angle up to 160°
- * SE Version is not available in all markets, please contact your local representatives for more information.



Patient Profile:	
Amputation Level:	Transfemoral
Impact Level:	Low to Moderate
Maximum Patient Weight:	136kg (300lbs)

Product Information:	
Build Height:	128mm
Weight of Knee:	0.445kg
Flexion:	160°

CLEARANCE



80

KITS

Part#	Description
1710501	Balance Knee OM8 SE

WWW.OSSUR.COM

OP2 SE KNEE™





The OP2 SE (Smart Edition) Knee is a polycentric knee joint with a sturdy aluminium frame construction. The Knee is for users with normal demands on walking and an increased safety requirement.

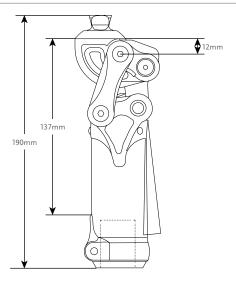
- Extension/Flexion can be set independently of each other
- Adjustable axle geometry
- \bullet High knee flexion angle up to 160°
- Slim design



Patient Profile:	
Amputation Level:	Transfemoral
Impact Level:	Moderate to High
Maximum Patient Weight:	100kg (220lbs)

Product Information:	
Build Height:	190mm
Weight of Knee:	0.65kg
Flexion:	160°

CLEARANCE



Part#	Description
1710503	OP2 SE Knee

LOCKING KNEE



Locking Knee from Össur is a simple, reliable and lightweight knee joint for the low active amputee.

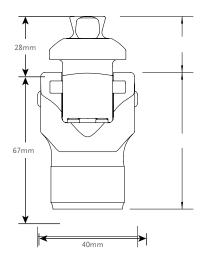
Locking Knee is intended to be used during rehabilitation and as a permanent solution with the low active amputee.

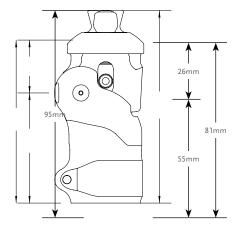
Patient Profile:	
Amputation Level:	Transfemoral
Impact Level:	Low
Maximum Patient Weight:	125kg (275lbs)

Product Information:	
Build Height:	95mm
Weight of Knee:	0.248kg(0.55lbs)
Flexion:	140°



CLEARANCE





KITS

Part#	Description
LKN 12500	Locking Knee

Includes:

• Lanyard Kit

Part#	Description
LKN 12590	Lanyard Release Kit

ND LEGS

POWER KNEE™

INTRODUCTION

Power Knee, the only motor powered knee joint, provides active motion and superior powered stance stability to replace lost muscle function, enabling users to go further.

KEY FEATURES

- Delivering powered extension when standing up, controlled resistance when descending, and active flexion and extension during walking, Power Knee facilitates symmetrical weight distribution and natural gait.
- High active users as well as users with higher functional loss testify that Power Knee restores their endurance, allowing them to go forther.
- Power Knee has been demonstrated to significantly reduce rehabilitation time for new transfemoral amputees.
- The PowerLogic Workbench software enables prosthetists and physical therapists to give users visual feedback during training as well as to log and report on user performance and prosthetic use for better reimbursement documentation.

RECOMMENDED WITH



Seal-In® X TF liner



Flex-Foot® Assure



Pro-Flex® Pivot



Pro-Flex® XC



Pro-Flex® XC Torsion





POWER KNEE™



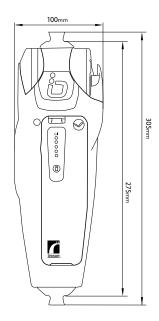


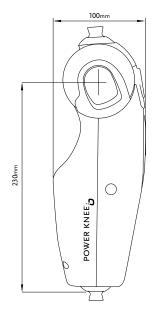
User Information		
	Power Knee	Transfemoral
Amputation Level:	Power Knee EUP	Bilateral Transfemoral Unilateral Hip Disarticulation Unilateral Hemipelvectomy
Impact Level:		Low to Moderate
Maximum Patient Weight:		165kg (363lbs)

Knee Information	
Net Weight:	2.7kg (6lbs) w/o battery
Battery Weight:	0.49kg (1.1lbs)
Build Height:	275mm (10 13/16")
Knee Flexion:	120°
Minimum Clearance:	380mm (14 15/16")
Aluminum Frame Construction	
Internal Extension Assist	



CLEARANCE







UNITY COMPATIBLE

INTRODUCTION

The Rheo Knee is a microprocessor-controlled knee with an optimal combination of stability and safety. It enables exceptionally natural and effortless gait – even on difficult terrain. The Rheo Knee is easy to fit, and delivers reliable user outcomes.

KEY FEATURES

- Auto adaptive real-time stance and swing control.
- Dependable and easy swing initiation on all surfaces.
- Automatic stumble recovery.
- Manual extension lock.
- Weatherproof design allows exposure to fresh water splashes.
- Accompanying Össur Logic app for iOS devices provides:
 - Simple practitioner setup and adjustment, and printable user activity reports.
 - Functional training exercises for improved user confidence.
 - Selection of user preferences and monitoring of step count and battery charge level.
- Smart Extension makes raising from a squatted position easier with less resistance.
- Facilitates stepping over obstacles and stepping backwards.





RECOMMENDED WITH



Seal-In® X TF liner



Pro-Flex® Pivot*



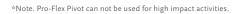
Pro-Flex® LP



Pro-Flex® XC



Pro-Flex® XC Torsion









User Information		
Amputation Level:	Transfemoral, Knee Disarticulation	
Impact Level:	Low to Moderate	
Maximum Patient Weight:	136kg (300lbs)	

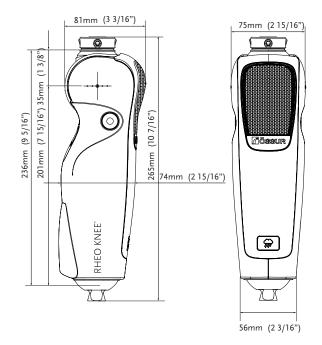
Knee Information	
Net weight:	Approx. 1.6kg (3.5lbs)
Build Height:	236mm (9 1/4")
Knee Flexion:	120°
Aluminum Frame Construction	
Weatherproof	

CLEARANCE

RHEO KNEE

81mm (3 3/16") 75mm (2 15/16") 201mm (7 15/16") 35mm (1 3/8") (5) (1/201) Emgs 74mm (2 15/16") 236mm (9 5/16") RHEO KNEE" 56mm (2 3/16")

RHEO KNEE WITH THREADED TOP ADAPTER (A - 145310)



WWW.OSSUR.COM

86



KITS

RHEO KNEE KIT

	Part#	Description	
	RKN 130002	2 Years Warranty (No Service Check)	
RKN130003 3 Years Warranty (No Service Check)		3 Years Warranty (No Service Check)	
RKN130005 5 Years Warranty (Incl. Service Check at 40		5 Years Warranty (Incl. Service Check at 40 Months)	

Includes:

- RHEO KNEE
- RHEO KNEE Power Supply w/Plug
- Terms of warranty
- Instructions for use



RHEO KNEE KIT WITH THREADED TOP ADAPTER:

RHEO KNEE with threaded top adapter is the solution for knee disarticulation amputees and those with long residual limbs.

To order RHEO KNEE with threaded top adapter, order the RHEO KNEE Kit and add Össur's Female Pyramid Insert to the order.

Part#	Description	Height		Weight	
A-145310	Female Pyramid Insert / Threaded Top Adapter	9mm	3/8"	33g	1.16oz

RHEO KNEE ACCESSORIES

Part#	Description
N/A	ÖSSUR LOGIC for iOS devices is available on the App Store



RHEO KNEE PROTECTOR

Part#	Description
BIC00110	Bionic Protector for RHEO KNEE



COMPONENTS

POWER SUPPLY

Part#	Description
PRX00421	Power Supply w/Plug



EXTENDED WARRANTY

RHEO KNEE KIT EXTENDED WARRANTY*

Part#	Description
RKN3GE2YR	Additional 2 Year Warranty

 $^{\,^*}$ Maximum total warranty period is 5 years, must be purchased within 20 months after original purchase date. If total warranty time acquired adds up to 5 years, then 40 month service check will be mandatory.

UNITY

UNITY KITS

Part#	Description	Applicable Foot Kits
UTF0001	Unity TF Valve Kit	All



WWW.OSSUR.COM

88

UNITY COMPATIBLE

INTRODUCTION

The Rheo Knee XC is a microprocessor-controlled knee designed to support patients from early rehabilitation to full recovery with its effortless, intuitive, and stable functionality. It builds on reliable and clinically proven technology, delivering outstanding user outcome.

KEY FEATURES

- Supports rehabilitation and increased mobility; including cycling, walk-to-run, and stair ascent.
- Auto adaptive real-time stance and swing control.
- Dependable and easy swing initiation on all surfaces.
- Automatic stumble recovery.
- Manual extension lock.
- Weatherproof design allows exposure to fresh water splashes.
- Accompanying Össur Logic app for iOS devices provides:
 - Simple practitioner setup and adjustment, and printable user activity reports.
 - Functional training exercises for improved user confidence.
 - Selection of user preferences and monitoring of step count and battery charge level.
- Smart Extension makes raising from a squatted position easier with less resistance.
- \bullet Facilitates stepping over obstacles and stepping backwards.





RECOMMENDED WITH



Seal-In® X TF liner



Pro-Flex® Pivot*



Re-Flex® Shock



Pro-Flex® XC



Pro-Flex® XC Torsion

*Note. Pro-Flex Pivot can not be used for high impact activities.









User Information			
Amputation Level:	on Level: Transfemoral, Knee Disarticulation		
Impact Level:	Low to moderate High		
Maximum Patient Weight:	136kg (300lbs)	110kg (243lbs)	

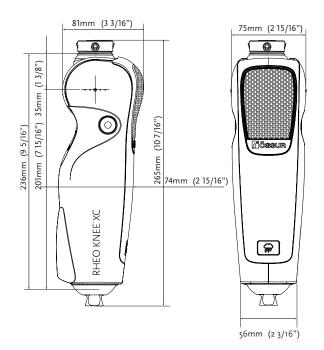
Knee Information		
Net weight:	1.6kg (3.5lbs)	
Build Height:	236mm (9 1/4")	
Knee Flexion:	120°	
Aluminum Frame Construction		
Weatherproof		

CLEARANCE

RHEO KNEE XC

81mm (3 3/16") 75mm (2 15/16") 35mm (13/8") (10 1/16") 27 1/16") 236mm (9 5/16") 201mm (7 15/16") 3 RHEO KNEE'XC 56mm (2 3/16")

RHEO KNEE XC WITH THREADED TOP ADAPTER (A - 145310)



WWW.OSSUR.COM

90



KITS

RHEO KNEE XC KIT

Part#	Description	
RKNXC0002	2 Years Warranty (No Service Check)	
RKNXC0003	3 Years Warranty (No Service Check)	
RKNXC0004	4 Years Warranty (Incl. Service Check at 40 Months)	
RKNXC0005 5 Years Warranty (Incl. Service Check at 40 Months)		

Includes:

- RHEO KNEE XC
- RHEO KNEE Power Supply w/Plug
- Terms of warranty
- Instructions for use



RHEO KNEE XC KIT WITH THREADED TOP ADAPTER:

RHEO KNEE XC with threaded top adapter is the solution for knee disarticulation amputees and those with long residual limbs.

To order RHEO KNEE XC with threaded top adapter, order the RHEO KNEE XC Kit and add Össur's Female Pyramid Insert to the order.

Part#	Description	Height		Weight	
A-145310	Female Pyramid Insert / Threaded Top Adapter	9mm	3/8"	33g	1.16oz



RHEO KNEE ACCESSORIES

Part#	Description	
N/A	ÖSSUR LOGIC for iOS devices is available on the App Store	

RHEO KNEE XC PROTECTOR

Part#	Description
BIC00110	Bionic Protector for RHEO KNEE



COMPONENTS

POWER SUPPLY

Part#	Description
PRX00421	Power Supply w/Plug



EXTENDED WARRANTY

RHEO KNEE XC KIT EXTENDED WARRANTY*

Part#		Description
	RKNXCGE2YR	Additional 2 Year Warranty (Incl. Service Check at 40 Months)

^{*} Maximum total warranty period is 5 years, must be purchased within 20 months after original purchase date. If total warranty time acquired adds up to 5 years, then 40 month service check will be mandatory.

UNITY

UNITY KITS

Part#	Description	Applicable Foot Kits
UTF0001	Unity TF Valve Kit	All



WWW.OSSUR.COM

92



The knee accommodates everyday walking requirements. Through use of friction within an elastic polymer medium, the swing phase is controlled and steady. That combined with the extension promoter which assists in limiting heel rise and moving the knee into a fully extended position, ensures every amputee has access to the superior attributes of a Total Knee.

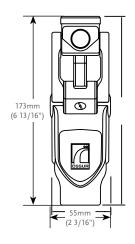
- Polycentric knee with geometric locking system.
- Unique swing phase control through use of friction within an elastic polymer medium.
- Adjustable stance flexion.
- Adjustable extension promoter.
- Low build height, useful for long transfemoral limbs or knee disarticulation.

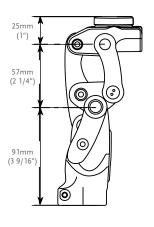
Patient Profile:			
Amputation Level:	Transfemoral, Knee Disarticulation		
Impact Level:	Low		
Maximum Patient Weight:	100kg (220lbs)		



Product Information:			
Build Height:	173mm (6 13/16")		
Weight of Knee:	0.675kg (1.49lbs)		
Flexion:	160°		

CLEARANCE





Part#	Description
1900	Total Knee 1900**

- * The knee comes with the red bumper fitted.
- **Total Knee 1900/2000 user video (TV0005) is included in the box. The video contains basic information for the user.

COSMETIC FINISHING

Picture	Part# Description	
1	2047	Shin Fairing, Black
2	2052	Knee Cap, Small, Black
3	2053	Knee Cap, Large, Beige







COMPONENTS

BUMPER SELECTION CHART

Part#	Description	Color	Durometer	Patient Weight
2000-204G	Bumper	Green	Soft	35kg (77lbs) to 50kg (110lbs)
2000-204B	Bumper	Black	Regular	50kg (110lbs) to 70kg (154lbs)
2000-204R	Bumper	Red	Firm	70kg (154lbs) to 90kg (198lbs)
2000-204Y	Bumper	Yellow	Extra firm	90kg (198lbs) to 100kg (220lbs)



BUMPER KIT

Part# Description		Description
	2000-Kit	A complete set of bumpers and shims

Includes:

- 1 Bumper of each durometer:1 Shim 0.38mm
- 1 Shim 0.76mm

BUMPER COVER

Part#	Description	
2059	Bumper cover for Total Knee 1900 and 2000	

SHIMS

Part#	Description
2000-205A	0.38mm Plastic Shim
2000-205B	0.76mm Plastic Shim

EXTENSION PROMOTER

Part#	Description	
1905	Assists in limiting heel rise and moving the knee into a fully extended position	

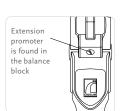
EXTENSION ASSIST

Part#	Description
2070S	Fully assembled extension assist with yellow (regular) spring inserted

- Includes:
 Blue spring (firm)
 Red spring (extra firm)







COMPONENTS

BACK LINK (POSTERIOR LINKAGE)

Part#	Description
1900SSB	Total Knee 1900 with high load back link



TOTAL KNEE ADAPTERS

Picture	Part#	Description	Material	Weight Limit		Weight	
1	A-114040	4- Prong Socket Adapter	Stainless Steel	166kg	365lbs	158g	5.6oz
2	A-122300	Euro 4-Hole Adapter	Aluminum	125kg	275lbs	70g	2.5oz
3	A-834300	Male Pyramid Adapter	Stainless Steel	100kg	220lbs	111g	3.9oz
3	A-835300	Male Pyramid Adapter	Titanium	166kg	365lbs	80g	2.8oz
4	A-845300	Female Pyramid Adapter	Titanium	166kg	365lbs	85g	3oz









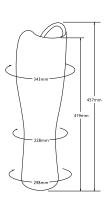
COSMETIC FINISHING FOR TOTAL KNEE

DISCONTINUOUS COSMETIC FOAM

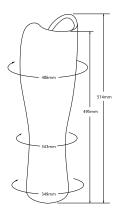
Part#	Description
2075R	Cosmetic Foam Cover, Regular - for use with Total Knee 1900 and 2000
2075L	Cosmetic Foam Cover, Large - for use with Total Knee 1900 and 2000

- Beige toned

- Designed to fit over Total Knee® Range
 Designed to fit left or right
 Internally shaped to accommodate knee cap, shin ferrule and 30mm tube
 Fire retardant







Part# 2075L Large





This is the go-to knee for superior shock absorption, increased comfort and a more natural gait. Mid-swing shortening offers increased toe clearance during swing to prevent hip-hiking and the 3-phase hydraulic swing control accommodates changes in walking speed. Plus, the adjustable stance flexion feature mimics the knee flexion that occurs during early stance, reducing shock and stress on the residual limb.

- Polycentric knee with geometric locking system.
- Swing control adjustments through 3-phase (3-valve) hydraulic system.
- · Adjustable stance flexion.
- Adjustable extension promoter.
- Low build height, useful for long transfemoral limbs or knee disarticulation.

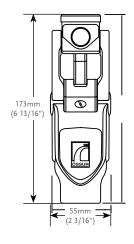
Patient Profile:		
Amputation Level:	Transfemoral, Knee Disarticulation	
Impact Level:	Moderate to High	
Maximum Patient Weight:	100kg (220lbs)	

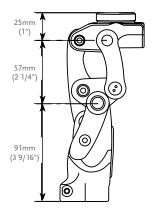




Product Information:		
Build Height:	173mm (6 13/16")	
Weight of Knee:	0.69kg (1.52lbs)	
Flexion:	160°	

CLEARANCE





Part#	Description
2000	Total Knee 2000**

^{*}The knee comes with the red bumper fitted.

^{**}Total Knee 1900/2000 user video (TV0005) is included in the box. The video contains basic information for the user.

COSMETIC FINISHING

Picture	Part#	Description
1	2047	Shin Fairing, Black
2	2052	Knee Cap, Small, Black
3	2053	Knee Cap, Large, Beige







COMPONENTS

BUMPER SELECTION CHART

Part#	Description	Color	Durometer	Patient Weight
2000-204G	Bumper	Green	Soft	35kg (77lbs) to 50kg (110lbs)
2000-204B	Bumper	Black	Regular	50kg (110lbs) to 70kg (154lbs)
2000-204R	Bumper	Red	Firm	70kg (154lbs) to 90kg (198lbs)
2000-204Y	Bumper	Yellow	Extra firm	90kg (198lbs) to 100kg (220lbs)



BUMPER KIT

Part#	Description	
2000-Kit	A complete set of bumpers and shims	

Includes:

- 1 Bumper of each durometer:
- 1 Shim 0.38mm
- 1 Shim 0.76mm

BUMPER COVER

Part#	Description
2059	Bumper cover for Total Knee 1900 and 2000

SHIMS

Part# Description 2000-205A 0.38mm Plastic Shim		Description
		0.38mm Plastic Shim
	2000-205B	0.76mm Plastic Shim

EXTENSION PROMOTER

Part#	Description
1905	Assists in limiting heel rise and moving the knee into a fully extended position

EXTENSION ASSIST

Part#	Description
2070S	Fully assembled extension assist with yellow (regular) spring inserted



- Blue spring (firm)
- Red spring (extra firm)







COMPONENTS

BACK LINK (POSTERIOR LINKAGE)

Part#	Description
2000SSB	Total Knee 2000 with high load back link

Note: There is an additional charge for these special back links.

TOTAL KNEE ADAPTERS

Picture	Part#	Description	Material	Weight Limit		Weight	
1	A-114040 4- Prong Socket Adapter Stainless Steel 16		166kg	365lbs	158g	5.6oz	
2	A-122300 Euro 4-Hole Adapter Aluminum		125kg	275lbs	70g	2.5oz	
3	A-834300 Male Pyramid Adapter Stainless Ste		Stainless Steel	100kg	220lbs	111g	3.9oz
3	A-835300	Male Pyramid Adapter	Titanium	166kg	365lbs	80g	2.8oz
4	A-845300	Female Pyramid Adapter	Titanium	166kg	365lbs	85g	3oz







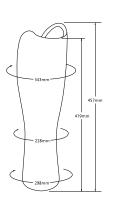


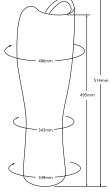
COSMETIC FINISHING FOR TOTAL KNEE

DISCONTINUOUS COSMETIC FOAM

	Part#	Description
2075R Cosmetic Foam Cover, Reg		Cosmetic Foam Cover, Regular - for use with Total Knee 1900 and 2000
	2075L	Cosmetic Foam Cover, Large - for use with Total Knee 1900 and 2000

- Beige toned
 Designed to fit over Total Knee® Range
 Designed to fit left or right
- Internally shaped to accommodate knee cap, shin ferrule and 30mm tube
- Fire retardant





Part# 2075R Regular

Part# 2075L Large







The Total Knee 2100 is a highly refined polycentric knee with 3-phase hydraulic swing control designed to withstand the rigors of more active amputees. 25% increased fluid capacity over Model 2000, the Total Knee 2100 offers the ultimate in stability, control, efficiency and durability.

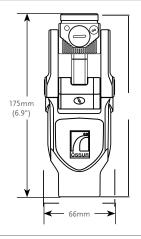
- Polycentric knee designed for multi-speed ambulation, higher impact levels and heavier loads.
- Geometric locking system.
- 30mm (13/16") pylon adaptability.
- Adjustable stance flexion.
- · Adjustable extension promoter.
- Low build height, useful for long transfemoral limbs or knee disarticulation.

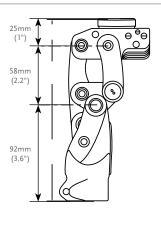
Patient Profile:			
Amputation Level:	Transfemoral, Knee Disarticulation		
Impact Level:	Moderate to Extreme		
Maximum Patient Weight:	125kg (275lbs)		



Product Information:			
Build Height:	175mm (6.9")		
Weight of Knee:	0.9kg (1.98lbs)		
Flexion:	160°		

CLEARANCE





Part#	Description
2100	Total Knee 2100*

^{*}The knee comes with the yellow bumper fitted.

COSMETIC FINISHING

Picture	Part#	Description
1	2145	Shin Fairing, Black
2	2150	Knee Cap, Small, Black
3	2151	Knee Cap, Large, Beige







COMPONENTS

BUMPER SELECTION CHART

Part#	Description	Color	Durometer	Patient Weight
2100-317B	Bumper	Black	Soft	50kg (110lbs) to 70kg (154lbs)
2100-317R	Bumper	Red	Regular	70kg (154) to 90kg (198lbs)
2100-317Y	Bumper	Yellow	Firm	90kg (198lbs) to 110kg (242lbs)
2100-3170	Bumper	Orange	Extra firm	110kg (242lbs) to 125kg (275lbs)



BUMPER KIT

Part#	Description
2100-Kit	A complete set of bumpers and shims

Includes:

- 1 Bumper of each durometer:
- 1 Shim 0.38mm
- 1 Shim 0.76mm

BUMPER COVER

Part#	Description
2100-717	Bumper cover for Total Knee 2100

SHIMS

Part# Description		Description
	2100-312A	0.38mm Plastic Shim
	2100-312B	0.76mm Plastic Shim

EXTENSION PROMOTER

Part#	Description	
1905	Assists in limiting heel rise and moving the knee into a fully extended position	

EXTENSION ASSIST

Part#	Description
2070S	Fully assembled extension assist with yellow (regular) spring inserted

Extension promoter is found in the balance block

- Includes:
 Blue spring (firm)
- Red spring (extra firm)

COMPONENTS

GREASE GUN

Part#	Description
2105	Grease for Total Knee 2100

TOTAL KNEE ADAPTERS

Picture Part# Description		Material	Weight Limit		Weight		
1	A-114040 4- Prong Socket Adapter S		Stainless Steel	166kg	365lbs	158g	5.6oz
2	A-122300	Euro 4-Hole Adapter	Aluminum	125kg	275lbs	70g	2.5oz
3	A-834300	Male Pyramid Adapter	Stainless Steel	100kg	220lbs	111g	3.9oz
3	A-835300	Male Pyramid Adapter	Titanium	166kg	365lbs	80g	2.8oz
4	A-845300	Female Pyramid Adapter	Titanium	166kg	365lbs	85g	3oz







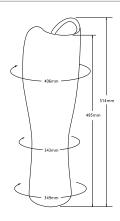


COSMETIC FINISHING FOR TOTAL KNEE®

DISCONTINUOUS COSMETIC FOAM

Part#	Description
2175L	Cosmetic Foam Cover, High activity, Large - for use with Total Knee 2100

- Beige toned
 Designed to fit over Total Knee® Range
 Designed to fit left or right
 Internally shaped to accommodate knee cap, shin ferrule and 30mm tube
 Fire retardant



OH5 KNEE™





OH5 Knee is a hydraulic, polycentric knee joint. The OH5 can be adapted for different walking speeds using the innovative hydraulic system. Four different socket connection options support use for different amputation levels.

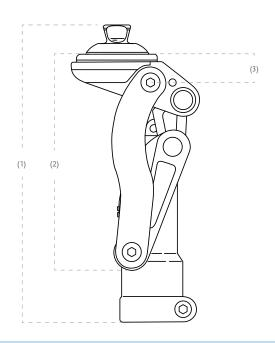
- Individually adjustable swing phase for a harmonious gait
- Enables safe and confident heel strike
- Simple modification of the socket connector
- Higher ground clearance for a safer and more confident gait
- Highly acute flexion angle for more freedom of movement

Patient Profile:		
Amputation Level:	Transfemoral, Knee Disarticulation	
Impact Level:	High to Extreme	
Maximum Patient Weight:	100kg (220lbs)	



Product Information:					
	OH5 Knee with pyramid	OH5 Knee with IKF adapter	KH5 Knee with Loop adapter	KH5 Knee with 3-arm adapter	
Build Height (1):	184mm	199mm	176mm	180mm	
Build Height (2):	132mm	147mm	141mm	145mm	
Build Height (3):	17mm	32mm	26mm	26mm	
Weight of Knee:	830g	965g	850g	930g	
Flexion:	Stop at 150°	Stop at 150°	Stop at 150°	Stop at 150°	

CLEARANCE



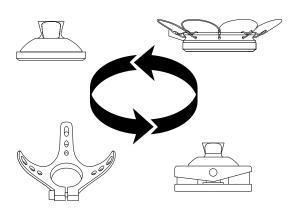
102


WWW.OSSUR.COM



OH5 KNEE™

Part#	Description
1722176	OH5 Knee with pyramid
1725176	OH5 Knee with IKF adapter
1722175	KH5 Knee with Loop adapter
1722177	KH5 Knee with 3-arm adapter





MAUCH® KNEE







Don't be fooled by the sophisticated profile, with the extension stop, lightweight Aluminum construction and enhanced spherical bearings, the Mauch Knee is capable of withstanding the most unpredictable conditions.

- Single axis hydraulic knee system with swing and stance control (SNS®). Designed for multi-speed ambulation.
- Durable and secure motion.
- Ultra-durable Aluminum frame.
- Roller bearings at knee axis and cylinder attachment points for smooth action.
- Yielding stance control.
- · Mode selector switch allows manual locking and free swing
- Smooth profile assists with cosmetic finishing.
- Low Swing Resistance kits and High Stance Resistance kits are also

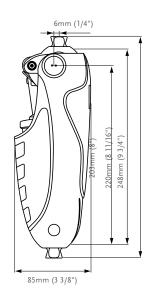
Patient Profile:		
Amputation Level:	Transfemoral	
Impact Level:	Moderate to Extreme	
Maximum Patient Weight:	136kg (300lbs)	



Product Information:		
Build Height:	248mm (9 3/4")	
Weight of Knee:	1.14kg (2.5lbs)	
Flexion:	115°	

CLEARANCE





KITS

Part#	Description
MKN01360	Mauch Knee Kit SNS
MKN01361*	Mauch Knee Kit SNS - Low Swing Resistance
MKN01362*	Mauch Knee Kit Swing Only
MKN01363	Mauch Knee Kit SNS - High Stance

^{*}Special Order

SPARE PARTS

Part#	Description		
MKA01361	Knee Ball, Screw, Btn Head		
MKA01362	Cover, Front		
MKA01363	Cover, Rear, Sub Assembly		
MKA01364	Plug, Side		

^{*}Special Order

WWW.OSSUR.COM

SSUR KNEES ND LEGS

MAUCH® KNEE PLUS







The Mauch Knee Plus is a heavy duty version of the Mauch Knee. Built on the same advanced technology, it was developed in order to accommodate the needs of users requiring a higher weight limit. A slightly different and more robust frame means that the Mauch Knee Plus offers all of the benefits of the standard Mauch Knee to users up to 166kg (365lbs).

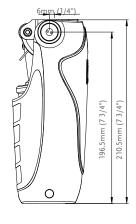
- \bullet Single axis hydraulic knee system with swing and stance control (SNS $^{\! \rm 8}).$
- Designed for multi-speed ambulation.
- Ultra durable Aluminum frame.
- · Durability and more secure motion.
- Roller bearings at knee axis and cylinder attachment points for smooth action.
- · Yielding stance control.
- Mode selector switch allows manual locking and free swing functions.
- Universal 4-hole mounting patterns for versatile adapter options.
- Option for through hole or threaded hole top bracket.
- Low Swing Resistance kits and High Stance Resistance kits are also available.



Product Information:		
Build Height:	210.5mm (8 5/16")	
Weight of Knee: 1.21kg (2.7lbs)		
Flexion:	125°	

CLEARANCE









MAUCH® KNEE PLUS

KITS

Part#	Description
MKN01660	Mauch Knee Kit SNS
MKN01661*	Mauch Knee Kit SNS - Low Swing Resistance
MKN01662*	Mauch Knee Kit Swing Only
MKN01663*	Mauch Knee Plus Kit SNS - Through Hole
MKN01664*	Mauch Knee Plus Kit SNS - Low Swing Resistance - Through Hole
MKN01665*	Mauch Knee Plus Kit Swing Only - Through Hole
MKN01666*	Mauch Knee Plus Kit SNS - High Stance
MKN01667*	Mauch Knee Plus Kit SNS - Through Hole - High Stance

^{*}Special Order

SOCKET ADAPTER OPTIONS

Recommended to allow full knee flexion with direct socket attachment.

Part#	Description		Build height		weight	
A-125100	4-Hole Socket Adapter / Titanium	18.5mm	3/4"	12g	4oz	



COMPONENTS

Part#	Description	
MKA01661	Knee Ball, Screw, Btn Head	
MKA01662	Cover, Front	
MKA01663	Cover, Rear, Sub Assembly	
MKA01664	Plug, Side	

^{*}Special Order

OHP3 KNEE™



ÖSSUR.



OHP3 Knee is a polycentric, pneumatic knee joint. Multiple socket connection options support use for different amputation levels.

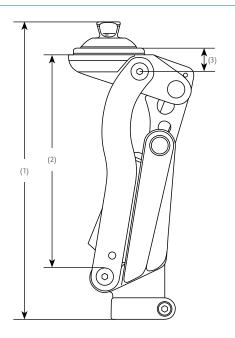
- Individually adjustable swing phase for a harmonious gait
- Simple modification of the socket connector
- Can be adapted to the user's safety requirements
- More freedom of movement and high comfort in wear
- Kneecap provides additional protection for both the knee and clothing

Patient Profile:		
Amputation Level:	Transfemoral, Knee Disarticulation	
Impact Level:	Moderate to High	
Maximum Patient Weight:	125kg (275lbs)	



Product Information:				
	OHP3 Knee with pyramid	OHP3 Knee with IKF adapter	KHP3 Knee with Loop adapter	KHP3 Knee with 3-arm adapter
Build Height (1):	215mm	230mm	207mm	205mm
Build Height (2):	158mm	174mm	168mm	166mm
Build Height (3):	18mm	33mm	27mm	27mm
Weight of Knee:	1.025kg	1.155kg	1.04kg	1.12kg
Flexion:	150°	150°	150°	150°

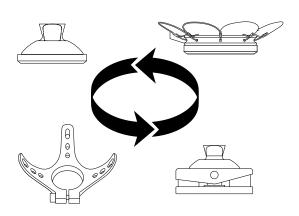
CLEARANCE



OHP3 KNEE™

KITS

Part#	Description	
1728160	OHP3 Knee with pyramid	
1728161	OHP3 Knee with IKF adapter	
1728162	KHP3 Knee with Loop adapter	
1728163	KHP3 Knee with 3-arm adapter	





WWW.OSSUR.COM

108



OP4 KNEE™





The OP4 Knee is a pneumatic, monocentric knee joint with brake function. Due to the finely adjustable brake, the joint can be adapted to the individual's safety requirements.

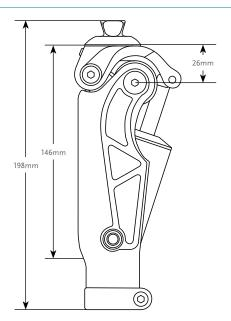
- Braking behavior can be adjusted to suit the user
- Individually adjustable swing phase for a harmonious gait
- Highly acute flexion angle for more freedom of movement
- Kneecap provides additional protection for both the knee and clothing



Patient Profile:		
Amputation Level:	Transfemoral	
Impact Level:	Moderate to High	
Maximum Patient Weight:	100kg (220lbs)	

Product Information:		
Build Height:	198mm	
Weight of Knee:	0.68kg	
Flexion:	145°	

CLEARANCE



109

KITS

Part#	Description
1720185	OP4 Knee

OP5 KNEE™





OP5 Knee is a pneumatic polycentric knee joint, whose swing phase profile can be adjusted to the user's needs. Multiple socket connection options support use for different amputation levels.

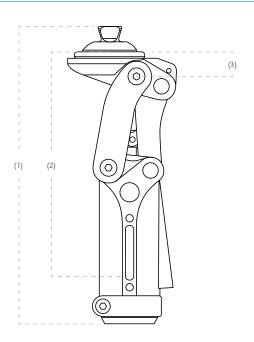
- Individually adjustable swing phase for a harmonious gait
- Simple modification of the socket connector
- Higher ground clearance for a safer and more confident gait
- Highly acute flexion angle for more freedom of movement

Patient Profile:		
Amputation Level: Transfemoral, Knee Disarticulation		
Impact Level:	Moderate to High	
Maximum Patient Weight:	125kg (275lbs)	



Product Information:				
	OP5 Knee with pyramid	OP5 Knee with IKF adapter	KP5 Knee with Loop adapter	KP5 Knee with 3-arm adapter
Build Height (1):	195mm	210mm	200mm	205mm
Build Height (2):	160mm	175mm	165mm	170mm
Build Height (3):	18mm	33mm	23mm	26mm
Weight of Knee:	770g	900g	785g	870g
Flexion:	approx. 145°	approx. 145°	approx. 145°	approx. 145°

CLEARANCE



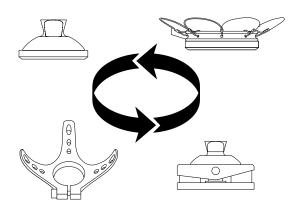
110

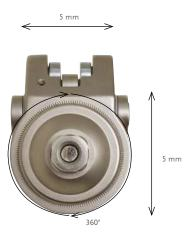
WWW.OSSUR.COM

OP5 KNEE™

KITS

Part#	Description
1720180	OP5 Knee with pyramid
1720182	OP5 Knee with IKF adapter
1720181	KP5 Knee with Loop adapter
1720183	KP5 Knee with 3-arm adapter





PASO KNEE







Paso Knee is a pneumatic, polycentric knee joint. The intelligent swing phase control adapts automatically to the user's walking speed. The four different socket connection options enable use by different amputation levels.

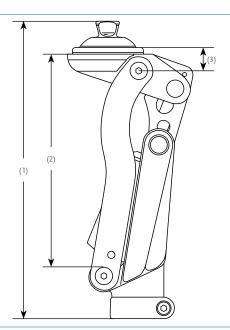
- Swing phase control with auto-adaptive pneumatic system
- Works straight "out of the box" ready for use without long adjustment time
- Highly solid construction
- Different walking speed is supported up to 7 km/h.
- Powerful and smooth-running
- High knee flexion angle up to 150°

Patient Profile:		
Amputation Level:	Transfemoral, Knee Disarticulation	
Impact Level:	Low to High	
Maximum Patient Weight:	136kg (300lbs)	



Product Information:				
	Paso Knee with pyramid	Paso Knee with IKF adapter	Paso Knee with loop adapter	Paso Knee with 3 arm adapter
Build Height (1):	215mm	230mm	207mm	205mm
Build Height (2):	158mm	174mm	168mm	166mm
Build Height (3):	18mm	33mm	27mm	27mm
Weight of Knee:	1.05kg	1.18kg	1.065kg	1.145kg
Flexion:	150°	150°	150°	150°

CLEARANCE

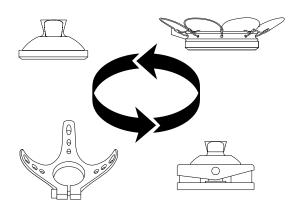


WWW.OSSUR.COM 112

PASO KNEE

KITS

Part#	Description
1728180	Paso Knee with pyramid
1728181	Paso Knee with IKF adapter
1728182	Paso Knee with loop adapter
1728183	Paso Knee with 3 arm adapter





ÖSSUR FEET

ÖSSUR BALANCE SOLUTIONS











ÖSSUR DYNAMIC SOLUTIONS





















FOOT CHARACTERISTICS

FULL LENGTH TOE LEVER

ÖSSUR

The full-length keel/toe lever matches the length of the sound foot, giving a smoother, symmetrical gait.



FULL LENGTH TOE LEVER

Benefits: Improved walking symmetry and diminished impact to the sound limb.

ACTIVE TIBIAL PROGRESSION

Vertical forces generated at heel contact are initially absorbed and translated into forward motion described as Active Tibial progression.



ACTIVE TIBIAL PROGRESSION

Benefits: More natural gait and reduced walking effort.

VERTICAL SHOCK PYLON

The vertical shock pylon reduces trauma to the residual limb, joints and lower back during daily activities. Benefits: Protection of joints, the spine and residual limb by reduction of the shock loading.



VERTICAL SHOCK
PYLON

ROTATION

The ability of the foot to absorb rotational forces allows the user to walk with a more natural gait without increasing the shear forces on the residual limb.



Benefits: Supports normal gait dynamics, reduces risk of joint damage and improves residual limb comfort within the socket interface

ROTATION

HEEL HEIGHT ADJUSTABILITY

Heel height can be adjusted to various types of shoes.



Benefits: Adjustable heel height minimizes misalignment of the prosthesis thus reducing walking fatigue and discomfort experienced with poor alignment.

HEEL HEIGHT ADJUSTABILITY

MULTI-AXIAL GROUND COMPLIANCE

Multi-axial compliance of the foot provides improved ground contact during ambulation on uneven surfaces.



 $Benefits: Maintain\ balance,\ stability\ and\ comfort\ when\ walking\ on\ uneven\ surfaces.$

MULTI-AXIAL GROUND COMPLIANCE

ANKLE POWER

In mid stance the stiffness is low to reduce moment and pressure on the residual limb, in late stance the stiffness is high generating ankle power similar to a biological ankle.



ANKLE POWER

PIVOT TECHNOLOGY

The pivot technology mimics the human ankle joint through connection of the blades around the psychological center of rotation.



PIVOT TECHNOLOGY

ANATOMICAL FOOT

The full effective foot length, in combination with the big toe and sandal toe matches the length and shape of the sound foot. The lightweight anatomical foot cover features a steadygrip sole for barefoot stability on wet or slick surfaces, and a sandalclamping toe for a range of footwear including flip flops.



ANATOMICAL FOOT

SPLIT TOE

A split toe feature allows the foot to adjust to the surface below, allowing amputees to walk naturally on uneven ground.



SPLIT TOF

Benefits: Helps to maintain balance, stability and reduces peak impact during loading.

SANDAL TOE

Narrow, anatomically correct foot cover for use with a sandal toe shoe.

Benefits: More anatomical look for increased visual appeal and more functional compatibility with sandal shoes.



SANDAL TOE

FOOT CHARACTERISTICS

WATERPROOF

The use of first-rate material such as carbon fiber, titanium and high-grade aluminum provides permanent protection against harmful ingress of water. Even after submersion in water, the foot's structural parts maintain their integrity and continue to provide full support, function and durability.



WATERPROOF

When the foot is directly laminated onto the socket the device is waterproof. The components used with the foot need to be waterproof as well.

WEATHERPROOF

A weatherproof device allows use in a wet and/or humid environment but does not allow submersion. Fresh water splashing against teh enclosure from any direction shall have no harmful effect. Dry thoroughly after contact with fresh water. Fresh water: Includes tap water. Excludes salt and chlorinated water.



WEATHERPROOF

When used with pyramid or T attachment the device is weatherproof. For a weatherproof system, only weatherproof components must be selected.

HYDRAULIC DORSIFLEXION

The hydraulic dorsiflexion and plantarflexion provides the user with toe clearance in swing phase.



HYDRAULIC FLEXION

Benefits: Decreases the risk of trips and falls.

UNITY® VACUUM SUSPENSION SYSTEM

INTRODUCTION

Building on renowned Iceross Seal-In technology, Össur designers and engineers have developed a form of advanced vacuum suspension that is also compatible with Flex-Foot technology.

The design challenge was to apply elevated vacuum with a Seal-In liner, using a simple pump mechanism which had minimal impact on the function of the foot. By applying vacuum where it is needed – around the distal part of the limb – Unity helps to stabilize volume while creating highly effective and sleeveless vacuum suspension.

Without a sleeve, range-of-motion is not restricted and vacuum can be released quickly and easily at the touch of a button. The design also minimizes the risk of proximal vacuum leakage and the puncture issues associated with more traditional 'above-knee' vacuum methods.

KEY ADVANTAGES

Unity offers the security and freedom of vacuum suspension, but without the sensation and restrictions of a sleeve. This advanced system from Össur effectively addresses volume fluctuation and is totally compatible with Flex-Foot technology.

- No sleeve required: Greater mobility and user acceptance
- Distal vacuum: Effective volume stabilization
- Simple design: Quick and easy to achieve/release vacuum
- Independent pump: Shock function uncompromised

MAIN APPLICATIONS

Unity is available for a host of feet, which together suit a wide spectrum of users. Transfemoral users can enjoy Unity as well as Transtibial, since tube finishing options for Össur knees are available. Iceross Seal-In® X TF was designed to allow for optional seal placement and hold up to the strong vacuum created by Unity.

BALANCE[™] FOOT S





Balance Foot S is a lightweight, waterproof foot specifically designed to meet the needs of low active walkers. For these users, the cushioning heel foam with gradual stiffening and wide sole blade provides enhanced stability perception and the perception of a smooth rollover.

The anatomical foot cover features a steady-grip sole and a sandal clamping toe, for the opportunity to wear different types of footwear.

Össur recommends using Balance Foot S in conjunction with the sleeveless elevated vacuum suspension system Unity(®), which adds minimal weight and no build height, and does not interfere with Balance Foot S dynamics. Unity is designed to provide secure suspension in combination with Iceross Seal-In(®) technology, while stabilizing volume fluctuations and maintaining comfortable socket fit throughout the day.





User information		
Amputation Level:	Trans-femoral and Trans-tibial	
Impact Level:	Low	
Maximum Patient Weight:	147kg (324 lbs)	

Unity System Information		
Maximum Vacuum:	-24inHg (-609mmHg)	
Normal Operating Pressure:	-15-23 inHg	
Added System Weight:	130g (0.29lbs) w/ Pump, Socket Valve and Tube	

Foot information	
Categories:	1-8
Size:	22-30
Weight of Foot: (Size 27, cat5)	622 g (1,37 lbs) w/ Foot Cover and Sock
Build Height: (Size 27)	126mm (5") w/ Male Pyramid and Foot Cover
Heel Height:	10mm (3/8")
Adapter Options:	Male Pyramid







FULL LENGTH TOE LEVER

MULTI-AXIAL GROUND COMPLIANCE

SPLIT TO

SANDAL TOE





WATERPROOF

WEATHERPROOF*

ORDERING INFORMATION

FOR COMPLETE FOOT

^{*}weatherproof when paired with Unity

ORDERING INFORMATION

Please select the appropriate Unity Pump Module kit according to foot module size when placing an order and Unity will come preassembled on the foot.

For extra convenience and system compatibility, Unity Valve Kits are highly recommended as a means of connecting to the socket. For liner selection charts and item numbers please refer to the appropriate Iceross Seal-In page.

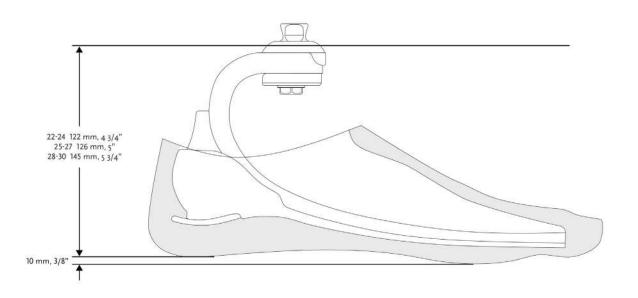
FOR COMPLETE FOOT WITH UNITY



CATEGORY SELECTION CHART

Weight kg	45-52	53-59	60-68	69-77	78-88	89-100	101-116	117-130	131-147
Weight lbs	99-115	116-130	131-150	151-170	171-194	195-220	222-256	257-287	288-324
Low Impact Category									
Size 22-24	1	1	2	3	4	5	N/A	N/A	N/A
Size 25-27	1	1	2	3	4	5	6	7	8
Size 28-30	3	3	3	3	4	5	6	7	8

CLEARANCE

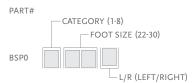


118

WWW.OSSUR.COM

KITS

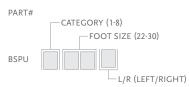
BALANCE FOOT S WITH MALE PYRAMID



Includes:

- Foot Module
- Removable Foot Cover* with a black Spectra Sock
- *When ordering brown covers, add "BR" to the end of the part number.





Includes:

- Foot Module
- Removable Foot Cover* with a black Spectra Sock
- Unity Pump



^{*}Note: Unity pump will come preassembled on the foot. Valve kit needs to be ordered separately.

UNITY

Picture	Part#	Description	Applicable Foot Kits
1	UBS0024	Unity Pump S22-24	Balance Foot S & Balance Foot S Torsion Size 22-24
1	UBS0027	Unity Pump S25-27	Balance Foot S & Balance Foot S Torsion Size 25-27
1	UBS0030	Unity Pump S28-30	Balance Foot S & Balance Foot S Torsion Size 28-30
2	UTT0001	Unity TT Valve Kit	AII
3	UTF0001	Unity TF Valve Kit	AII
4	UTF0006	Unity TF Tube Kit	All
5	L-544611	Icelock 544 Unity Kit	All











BALANCE[™] FOOT S

UNITY SPARE COMPONENTS

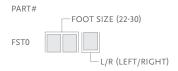
P	art#	Description
U	IBS0021	Unity BS Components 22-30

Includes:

- Outlet Port
- Inlet Port
- Duckbill Valves
- Tube
- Tube Clamp
- Loctite

COSMETIC FINISHING

FOOT COVER KIT, BEIGE AND BROWN*





Includes:

- Foot Cover*
- Foot Cover Attachment
- Black Spectra Sock

FLEX-FOOT SOCKS

Used to cover the composite foot module to protect the foot and eliminate noise between foot module and foot shell.

Part#	Description	Size	Color
FCX63022	FF Sock Small 1 pc	22-25	Black
FCX63025	FF Sock Large 1 pc	26-30	Black
FCX63022-15	FF Sock Small 15 pcs	22-25	Black
FCX63026-15	FF Sock Large 15 pcs	26-30	Black



^{*}For brown foot cover please add a "BR" suffix to the part number.





Balance Foot S Torsion is a lightweight, waterproof foot specifically designed to meet the needs of low active walkers. For these users, the cushioning heel foam with gradual stiffening and wide sole $\ensuremath{\mathsf{S}}$ blade provides enhanced stability perception and the perception of a smooth rollover. The torsion shock unit offers valuable shock absorption and helps to restore lost rotational capabilities.

The anatomical foot cover features a steady-grip sole and a sandal clamping toe, for the opportunity to wear different types of footwear.

Össur recommends using Balance Foot S Torsion in conjunction with the sleeveless elevated vacuum suspension system Unity®, which adds minimal weight and no build height, and does not interfere with Balance Foot S dynamics. Unity is designed to provide secure suspension in combination with Iceross Seal-In® technology, while stabilizing volume fluctuations and maintaining comfortable socket fit throughout the day.



Foot information Categories:

Weight of Foot: (Size 27,

Build Height: (Size 27)

Size:

cat5)

Heel Height:

Adapter Options:



1-8 22-30

Foot Cover

10mm (3/8")

Male Pyramid

996 g (2,19 lbs) w/ Foot Cover and

204 mm (8") w/ Male Pyramid and

User information	
Amputation Level:	Trans-femoral and Trans-tibial
Impact Level:	Low
Maximum Patient Weight:	147kg (324lbs)

Unity System Information	
Maximum Vacuum:	-24inHg (-609mmHg)
Normal Operating Pressure:	-15-23 inHg
Added System Weight:	130g (0.29lbs) w/ Pump, Socket Valve and Tube

|--|

TOF LEVER





GROUND

COMPLIANCE





SPLIT TOE

VERTICAL SHOCK PYLON







WATERPROOF





ORDERING INFORMATION

FOR COMPLETE FOOT



121

^{*}weatherproof when paired with Unity

ORDERING INFORMATION

Please select the appropriate Unity Pump Module kit according to foot module size when placing an order and Unity will come preassembled on the foot.

For extra convenience and system compatibility, Unity Valve Kits are highly recommended as a means of connecting to the socket. For liner selection charts and item numbers please refer to the appropriate Iceross Seal-In page.

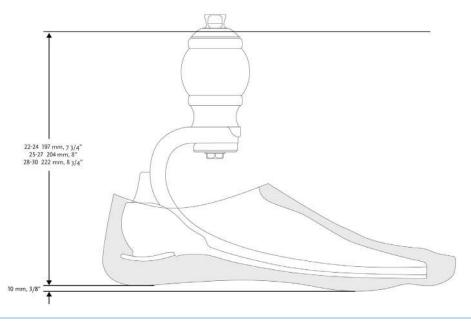
FOR COMPLETE FOOT WITH UNITY



CATEGORY SELECTION CHART

Weight kg	45-52	53-59	60-68	69-77	78-88	89-100	101-116	117-130	131-147
Weight lbs	99-115	116-130	131-150	151-170	171-194	195-220	222-256	257-287	288-324
Low Impact Category									
Size 22-24	1	1	2	3	4	5	N/A	N/A	N/A
Size 25-27	1	1	2	3	4	5	6	7	8
Size 28-30	3	3	3	3	4	5	6	7	8

CLEARANCE

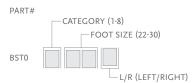


122

WWW.OSSUR.COM

KITS

BALANCE FOOT S TORSION WITH MALE PYRAMID

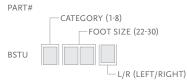


Includes:

- Foot Module
- Removable Foot Cover* with a black Spectra Sock



BALANCE FOOT AND UNITY PUMP



Includes:

- Foot Module
 Removable Foot Cover* with a black Spectra Sock
- Unity Pump

^{*}Note: Unity pump will come preassembled on the foot. Valve kit needs to be ordered separately.



UNITY

Picture	Part#	Description	Applicable Foot Kits
1	UBS0024	Unity Pump S22-24	Balance Foot S & Balance Foot S Torsion Size 22-24
1	UBS0027	Unity Pump S25-27	Balance Foot S & Balance Foot S Torsion Size 25-27
1	UBS0030	Unity Pump S28-30	Balance Foot S & Balance Foot S Torsion Size 28-30
2	UTT0001	Unity TT Valve Kit	All
3	UTF0001	Unity TF Valve Kit	All
4	UTF0006	Unity TF Tube Kit	All
5	L-544611	Icelock 544 Unity Kit	All











 $[\]ensuremath{\mbox{$^{\circ}$}}\xspace$ When ordering brown covers, add "BR" to the end of the part number.

UNITY SPARE COMPONENTS

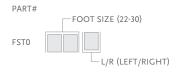
Part#	Description
UBS0021	Unity BFS Components 22-30

Includes:

- Outlet Port
- Inlet Port
- Duckbill Valves
- Tube
- Tube Clamp
- Loctite

COSMETIC FINISHING

FOOT COVER KIT, BEIGE AND BROWN*





Includes:

- Foot Cover*
- Foot Cover Attachment
- Black Spectra Sock

FLEX-FOOT SOCKS

Used to cover the composite foot module to protect the foot and eliminate noise between foot module and foot shell.

Part#	Description	Size	Color
FCX63022	FF Sock Small 1 pc	22-25	Black
FCX63025	FF Sock Large 1 pc	26-30	Black
FCX63022-15	FF Sock Small 15 pcs	22-25	Black
FCX63026-15	FF Sock Large 15 pcs	26-30	Black



^{*}For brown foot cover please add a "BR" suffix to the part number.



T



The Flex-Foot Balance is a comfortable multi-axial foot that combines proven durability and stability with comfort; leading to optimum patient compliance.

Flex-Foot Balance is also available with the D/P Flexion™ hydraulic ankle module. Flex-Foot Balance with D/P Flexion offers 9 degrees of dorsi and plantarflexion during stance phase to help improve stability on ramps and when transitioning from sitting to standing. Swing phase dorsiflexion is designed to reduce the risk of trips and fallsone of the main concerns of low active amputees. Plus, independent stiffness adjustment of dorsi- and plantarflexion enables you to customize performance for each amputee user. Please note that D/P Flexion is intended for low active amputees only.

Add our zero-build-height Unity pump module to create the only sleeveless elevated vacuum solution for less active users.

User Information		
Amputation Level:	Transfemoral and Transtibial	
Impact Level:	Low	
Maximum Patient Weight:	136kg (300lbs)	









FULL LENGTH TOE LEVER

MULTI-AXIAL GROUND COMPLIANCE

SANDAL TOE

HYDRAULIC FLEXION

Foot Information			
Categories:	0-5		
Sizes:	21-28		
Weight of Foot: (Size 27)	0.91kg (32oz) w/ Pyramid and Foot Cover		
Build Height: (Size 27)	138mm (5 7/16") w/ Pyramid and Foot Cover		
Heel Height:	10mm (3/8")		
Adapter Options:	Male Pyramid		

Unity System Information			
Unity Sizes:	23-28		
Maximum Vacuum:	-23inHg (-600mmHg)		
Normal Operating Pressure:	-16-20inHg		
Added System Weight:	100g w/ Pump, Socket Valve and Tube		

ORDERING INFORMATION

FOR COMPLETE FOOT



ORDERING INFORMATION

Please select the appropriate Unity Pump Module kit according to foot module size when placing an order and Unity will come preassembled on the foot. For extra convenience and system compatibility, Unity Valve Kits are highly recommended as a means of connecting to the socket.

For liner selection charts and item numbers please refer to the appropriate Iceross Seal-In page.

FOR COMPLETE FOOT WITH UNITY

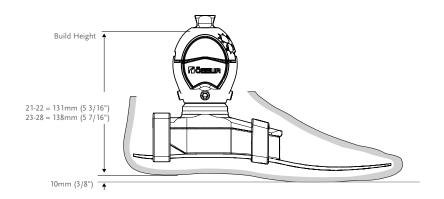


CATEGORY SELECTION CHART

Weight kg	36-44	45-61	62-80	81-97	98-114	115-136
Weight lbs	79-98	99-135	136-176	177-214	215-251	252-300
21	0	1	N/A	N/A	N/A	N/A
22	0	1	N/A	N/A	N/A	N/A
23	0	1	2	N/A	N/A	N/A
24	0	1	2	N/A	N/A	N/A
25	N/A	1	2	3	4	5
26	N/A	1	2	3	4	5
27	N/A	N/A	2	3	4	5
28	N/A	N/A	2	3	4	5

NOTE: The above categories apply only to Flex-Foot Balance with or without D/P Flexion

CLEARANCE

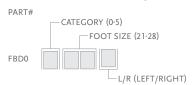


*Note. Flex-Foot Balance with D/P Flexion with Unity has the same build height as Flex-Foot Balance with D/P Flexion.

WWW.OSSUR.COM 126

KITS

FLEX-FOOT BALANCE WITH D/P FLEXION



Includes:

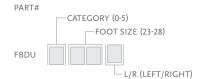
- Foot Module with D/P Flexion
- Removable Foot Cover* with a Flex-Foot Sock

 \star For Flex-Foot Balance with D/P flexion with brown foot cover add a "BR" suffix to the part#



FOOT KITS WITH UNITY

UNITY FOR FLEX-FOOT BALANCE WITH D/P FLEXION AND UNITY PUMP



Includes:

- Foot Module with D/P Flexion
- Removable Foot Cover* with a Flex-Foot Sock
- Unity Pump

 ${\rm *For}\ {\sf Flex}\text{-}{\sf Foot}\ {\sf Balance}\ {\sf with}\ {\sf D/P}\ {\sf flexion}\ {\sf with}\ {\sf brown}\ {\sf foot}\ {\sf cover}\ {\sf add}\ {\sf a}\ {\rm ``BR''}\ {\sf suffix}\ {\sf to}\ {\sf the}\ {\sf part\#}$

Note: Unity pump will come preassembled on the foot. Valve kit needs to be ordered separately.



UNITY

UNITY KITS

Picture	Part#	Description	Applicable Foot Kits
1	UKB0026	Unity Pump Module K2P-FBP 23-26	Flex-Foot Balance Size 23-26
1	UKB0028	Unity Pump Module K2P-FBP 27-28	Flex-Foot Balance Size 27-28
2	UTT0001	Unity TT Valve Kit	All
3	UTF0001	Unity TF Valve Kit	All
4	UTF0006	Unity TF Tube Kit	All
5	L-544611	Icelock 544 Kit Unity	All











UNITY SPARE COMPONENTS

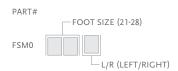
Part#	Description
UKB00021	Unity Components, 23-28

Includes:

- Membrane
- Tube
- Check valves Tube fastener
- Barb fittings

COSMETIC FINISHING

FOOT COVER KIT, BEIGE AND BROWN*



*For Flex-Foot Balance with brown foot cover add a "BR" suffix to the part#

Includes:

- Foot Cover
- Spectra Sock
- Foot Cover Attachment

SPECTRA SOCKS

Used to cover the composite foot module to foot cover the foot and eliminate noise between foot module and foot shell.

Part#	Description	Size	Color
FCX63022	FF Sock Small 1 pc	22-25	Black
FCX63025	FF Sock Large 1 pc	26-30	Black
FCX63022-15	FF Sock Small 15 pcs	22-25	Black
FCX63026-15	FF Sock Large 15 pcs	26-30	Black







The Flex-Foot Balance is a comfortable multi-axial foot that combines proven durability and stability with comfort; leading to optimum patient compliance.

Its full length toe lever and multi-axial design offer a smooth transition from heel strike to toe off that is absent in most competitively priced feet.

Unity for Flex-Foot Balance is available either pre-fit with a new foot or as a retrofit option. Used in combination with Iceross® Seal-In® liners, Unity provides advanced vacuum suspension for the socket during ambulation, without the constraints of an external sleeve. It adds minimal weight to the existing prosthesis and its simple mechanical design means there are no batteries to worry about. Reliable, effective and easy to use, it is designed to enhance user acceptance and mobility.



User Information		
Amputation Level:	Transfemoral and Transtibial	
Impact Level:	Low	
Maximum Patient Weight:	136kg (300lbs)	







FULL LENGTH TOE LEVER

MULTI-AXIAL GROUND COMPLIANCE

SANDAL TOE

Foot Information	
Categories:	0-5
Sizes:	21-28
Weight of Foot: (Size 27)	0.594kg (21oz) w/ Pyramid and Foot Cover
Build Height: (Size 27)	62mm (2 7/16") w/ Pyramid and Foot Cover
Heel Height:	10mm (3/8")
Adapter Options:	Male Pyramid

Unity System Information		
Unity Sizes:	23-28	
Maximum Vacuum:	-23inHg (-600mmHg)	
Normal Operating Pressure:	-16-20inHg	
Added System Weight:	100g w/ Pump, Socket Valve and Tube	

ORDERING INFORMATION

FOR COMPLETE FOOT



Please select the appropriate Unity Pump Module kit according to foot module size when placing an order and Unity will come preassembled on the foot. For extra convenience and system compatibility, Unity Valve Kits are highly recommended as a means of connecting to the socket.

For liner selection charts and item numbers please refer to the appropriate Iceross Seal-In page.

FOR COMPLETE FOOT WITH UNITY



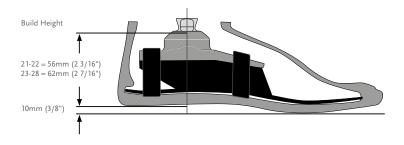
CATEGORY SELECTION CHART

Weight kg	36-44	45-61	62-80	81-97	98-114	115-136
Weight lbs	79-97	98-134	135-176	177-214	215-251	252-300
21	0	1	N/A	N/A	N/A	N/A
22	0	1	N/A	N/A	N/A	N/A
23	0	1	2	N/A	N/A	N/A
24	0	1	2	N/A	N/A	N/A
25	N/A	1	2	3	4	5
26	N/A	1	2	3	4	5
27	N/A	N/A	2	3	4	5
28	N/A	N/A	2	3	4	5

130

NOTE: The above categories apply only to Flex-Foot Balance

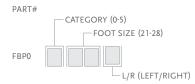
CLEARANCE



Note. Flex-Foot Balance with Unity has the same build height as Flex-Foot Balance.

KITS

FLEX-FOOT BALANCE MALE PYRAMID

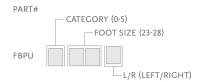




- Foot Module with a Male Pyramid Adapter
- Removable Foot Cover* with a Spectra Sock
 *For Flex-Foot Balance with brown foot cover add a "BR" suffix to the part#

FOOT KITS WITH UNITY

FLEX-FOOT BALANCE MALE PYRAMID AN UNITY PUMP



- Foot Module with a Male Pyramid Adapter
- Removable Foot Cover* with a Spectra Sock
- Unity Pump

*For Flex-Foot Balance with brown foot cover add a "BR" suffix to the part#
Note: Unity pump will come preassembled on the foot. Valve kit needs to be ordered separately.



UNITY

UNITY KITS

Picture	Part#	Description	Applicable Foot Kits
1	UKB0026	Unity Pump Module K2P-FBP 23-26	Flex-Foot Balance Size 23-26
1	UKB0028	Unity Pump Module K2P-FBP 27-28	Flex-Foot Balance Size 27-28
2	UTT0001	Unity TT Valve Kit	All
3	UTF0001	Unity TF Valve Kit	All
4	UTF0006	Unity TF Tube Kit	All
5	L-544611	Icelock 544 Kit Unity	All











SPARE COMPONENTS

Part#	Description
UKB00021	Unity Components, 23-28

Includes:

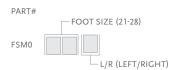
- Membrane Tube
- Check valves Tube fastener
- Barb fittings

UNITY CATEGORY SELECTION CHART

Weight kg	36-44	45-61	62-80	81-97	98-114	115-136
Weight lbs	79-97	98-134	135-176	177-214	215-251	252-300
23	0	1	2	N/A	N/A	N/A
24	0	1	2	N/A	N/A	N/A
25	N/A	1	2	3	4	5
26	N/A	1	2	3	4	5
27	N/A	N/A	2	3	4	5
28	N/A	N/A	2	3	4	5

NOTE: The above categories apply only to Flex-Foot Balance

FOOT COVER KIT, BEIGE AND BROWN*





- Foot Cover
- Spectra Sock
- Foot Cover Attachment

SPECTRA SOCKS

Used to cover the composite foot module to foot cover the foot and eliminate noise between foot module and foot shell.

Part#	Description	Size	Color
FCX63022	FF Sock Small 1 pc	22-25	Black
FCX63025	FF Sock Large 1 pc	26-30	Black
FCX63022-15	FF Sock Small 15 pcs	22-25	Black
FCX63026-15	FF Sock Large 15 pcs	26-30	Black





COMPATIBLE

BALANCE™ FOOT J





Balance Foot J is designed to meet the needs of slower speed walkers. It is lightweight with a heel that provides stability and cushioning at heel strike. Together with the full-length keel the Balance J provides excellent stability and support.

Unity for Balance Foot J is a sleeveless vacuum suspension system designed to stabilize volume fluctuations and maintain comfortable socket fit throughout the day. It is specifically designed for the low active user and in combination with Seal-In technology, it provides secure suspension and volume management. The lightweight foot provides stability and cushioning at heel strike and the full-length keel excellent stability and support dynamics without the restricting effect of an external suspension sleeve. Unity adds minimal weight, no extra build height to the prosthesis and does not interfere with the foot module dynamics.



User Information			
Amputation Level:	Transfemoral and Transtibial		
Impact Level:	Low		
Maximum Patient Weight:	136kg (300lbs)		







ACTIVE TIBIAL PROGRESSION



WEATHERPROOF

Foot Information			
Categories:	1-5		
Sizes:	22-30		
Weight of Foot: (Size 27, Cat. 2)	0.502kg (17.7oz) w/ Pyramid and Foot Cover		
Build Height: (Size 27)	125mm (4 15/16") w/ Male Pyramid and Foot Cover		
Adapter Options:	Male Pyramid		

Unity System Information				
Maximum Vacuum:	-23inHg (-600mmHg)			
Normal Operating Pressure:	-15-18inHg			
Added System Weight:	104g w/ Pump, Socket Valve and Tube			



ORDERING INFORMATION

FOR COMPLETE FOOT



Please select the appropriate Unity Pump Module kit according to foot module size when placing an order and Unity will come preassembled on the foot. For extra convenience and system compatibility, Unity Valve Kits are highly recommended as a means of connecting to the socket.

For liner selection charts and item numbers please refer to the appropriate Iceross Seal-In page.

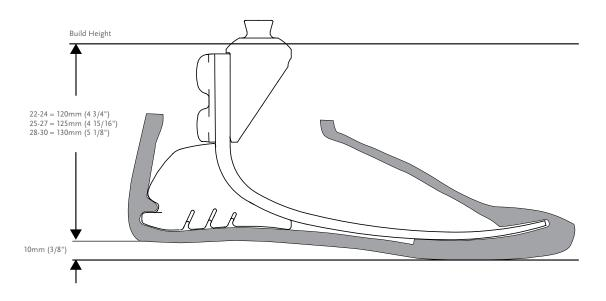
FOR COMPLETE FOOT WITH UNITY



CATEGORY SELECTION CHART

Weight kg	45-61	62-80	81-97	98-114	115-136
Weight lbs	99-135	136-176	177-214	215-251	252-300
22	1	2	N/A	N/A	N/A
23	1	2	3	4	N/A
24	1	2	3	4	N/A
25	1	2	3	4	5
26	1	2	3	4	5
27	1	2	3	4	5
28	N/A	2	3	4	5
29	N/A	N/A	3	4	5
30	N/A	N/A	N/A	4	5

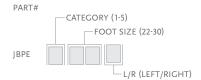
CLEARANCE



^{*}Note: Balance Foot J with Unity has the same build height as Balance Foot J.

KITS

BALANCE FOOT J WITH MALE PYRAMID



Includes:

- Foot Module with Male Pyramid Foot Cover Kit*

COMPONENTS

MALE PYRAMID ADAPTER WITH BOLTS

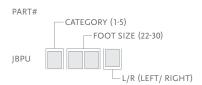
Part#	Cat.	Weight	
SFX00165	1-5	158g	5.6oz



^{*}For Balance Foot J with brown foot cover, add "BR" to the part#.

FOOT KITS WITH UNITY

BALANCE FOOT J WITH MALE PYRAMID AND UNITY PUMP



Includes:

- Foot Module with Male Pyramid
- Foot Cover Kit*
- Unity Pump

*For Balance Foot J with brown foot cover, add "BR" to the part#. Note: Unity pump will come preassembled on the foot. Valve kit needs to be ordered separately.



UNITY

UNITY KITS

Picture	Part#	Description	Applicable Foot Kits
1	UFA0024	FAP-JBP Unity Pump S22-24	Balance Foot J Size 22-24
1	UFA0027	FAP-JBP Unity Pump S25-27	Balance Foot J Size 25-27
1	UFA0030	FAP-JBP Unity Pump S28-30	Balance Foot J Size 28-30
2	UTT0001	Unity TT Valve Kit	All
3	UTF0001	Unity TF Valve Kit	All
4	UTF0006	Unity TF Tube Kit	All
5	L-544611	Icelock 544 Kit Unity	All











UNITY SPARE COMPONENTS

Part#	Description
UFA00021	Unity FAP-JBP Components 22-24
UFA00022	Unity FAP-JBP Components 25-27
UFA00023	Unity FAP-JBP Components 28-30

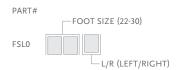


- Pump Blade Mounting Screw
- Membrane Tube
- Barb FittingsCheck valvesTube clamp



COSMETIC FINISHING

FOOT COVER KIT, BEIGE AND BROWN*



Includes:

- Foot Cover Kit
- Foot Cover Attachment
- Flex-Foot Sock

*Please specify when ordering brown covers, add "BR" to the end of the part number.

FLEX-FOOT SOCKS

Used to cover the composite foot module to protect the foot and eliminate noise between foot module and foot shell.

Part#	Description	Size	Color
FCX63022	FF Sock Small 1 pc	22-25	Black
FCX63025	FF Sock Large 1 pc	26-30	Black
FCX63022-15	FF Sock Small 15 pcs	22-25	Black
FCX63026-15	FF Sock Large 15 pcs	26-30	Black









The Flex-Foot Assure is ideal as a first prosthesis or a more permanent option for the less active, particularly those experiencing poor vascular health and/or diabetes.

Designed specifically for slower speed walkers, Flex-Foot Assure incorporates an active heel combined with the full-length keel that work together to protect the vulnerable sound limb. The proven design and simple fit of Assure allows basic ambulators to take advantage of premium technology just right for them.

Unity for Flex-Foot Assure is a sleeveless vacuum suspension system designed to stabilize volume fluctuations and maintain comfortable socket fit throughout the day. It is specifically designed for the low to moderate active user and in combination with Seal-In technology, it provides secure suspension and volume management. The lightweight foot incorporates an active heel combined with the full-length keel that work together to protect the vulnerable sound limb. The proven design and simple fit of Assure allows basic ambulators to take advantage of premium technology just right for them without the restricting effect of an external suspension sleeve. Unity adds minimal weight, no extra build height to the prosthesis and does not interfere with the foot module dynamics.





User Information				
Amputation Level:	Transfemoral and Transtibial			
Impact Level:	Low			
Maximum Patient Weight:	136kg (300lbs)			









FULL LENGTH TOE LEVER

ACTIVE TIBIAL PROGRESSION

WATERPROOF* WEATHERPROOF*

Foot Information	
Categories:	1-5
Sizes:	19-30
Weight of Foot: (Size 27)	0.544kg (19.2oz) w/ Pyramid and Foot Cover
Build Height: (Size 27)	125mm (4 15/16") w/ Pyramid and Foot Cover
Heel Height:	10mm (3/8")
Adapter Options:	Male Pyramid or Fiberglass Tube

Unity System Information	nity System Information				
Foot Sizes:	22-30				
Maximum Vacuum:	-23inHg (-600mmHg)				
Normal Operating Pressure:	-15-18inHg				
Added System Weight:	104g w/ Pump, Socket Valve and Tube				

^{*} Flex-Foot Assure with glass tube

^{**} Flex-Foot Assure with pyramid

ORDERING INFORMATION

FOR COMPLETE FOOT







Please select the appropriate Unity Pump Module kit according to foot module size when placing an order and Unity will come preassembled on the foot. For extra convenience and system compatibility, Unity Valve Kits are highly recommended as a means of connecting to the socket.

For liner selection charts and item numbers please refer to the appropriate Iceross Seal-In page.

FOR COMPLETE FOOT



140

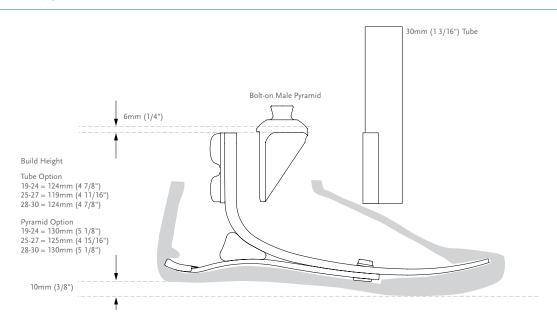
CATEGORY SELECTION CHART

Weight kg	45-61	62-80	81-97	98-114	115-136
Weight lbs	99-135	136-176	177-214	215-251	252-300
19-20**	1	2	N/A	N/A	N/A
21-22**	1	2	N/A	N/A	N/A
23-24	1	2	3	4	N/A
25-26	1	2	3	4	5
27-28	1	2	3	4	5
29-30	N/A	2	3	4	5

NOTE: The above categories apply only to Flex-Foot Assure
*All sizes not available for each category
**Unity for Flex-Foot Assure is available from sizes 22 and in all categories.

WWW.OSSUR.COM

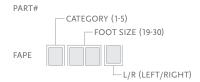
CLEARANCE



^{*}Note: Flex-Foot Assure with Unity has the same build height as Flex Foot Assure with a Pyramid Option.

KITS

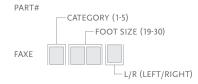
FLEX-FOOT ASSURE KIT WITH MALE PYRAMID



Includes:

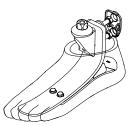
- Foot Module with Male Pyramid
- Foot Cover Kit*

FLEX-FOOT ASSURE KIT WITHOUT ADAPTER



Includes:

- Foot Module
- Foot Cover Kit*





 $[\]star \mathsf{For}\; \mathsf{Flex}\text{-}\mathsf{Foot}\; \mathsf{Assure}\; \mathsf{with}\; \mathsf{brown}\; \mathsf{foot}\; \mathsf{cover}, \, \mathsf{add} \quad \text{``BR''}\; \mathsf{to}\; \mathsf{the}\; \mathsf{part}\#.$

 $[\]star \mathsf{For}\, \mathsf{Flex}\text{-}\mathsf{Foot}\, \mathsf{Assure}\, \mathsf{with}\, \mathsf{brown}\, \mathsf{foot}\, \mathsf{cover}, \, \mathsf{add}\,\,\, `\mathsf{BR}" \, \mathsf{to}\, \mathsf{the}\, \mathsf{part}\#.$

COMPONENTS

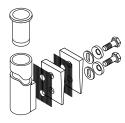
MALE PYRAMID ADAPTER WITH BOLTS

Part#	Cat.	Weight	
SFX00165	ALL	158g	5.6oz

30MM FIBERGLASS TUBE KIT

Part#	Cat.	Wall	Thickness	;	Length		Weight	
SFX00001	Red	1-3	3mm	1/8"	279mm	11"	292g	10.3oz
SFX00002	Red	1-3	3mm	1/8"	381mm	15"	333g	11.7oz
SFX00003	Green	4-5	4mm	3/16"	279mm	11"	331g	11.7oz
SFX00004	Green	4-5	4mm	3/16"	381mm	15"	401g	14oz





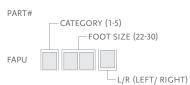
Includes:

- Tube Insert (cat. 4-5)Bolts (5/16" UNF)Spherical Washers

- Friction Pads
- Loctite 410
- Alignment Wedges

FOOT KITS WITH UNITY

FLEX-FOOT ASSURE WITH MALE PYRAMID AND UNITY PUMP



Includes:

- Foot Module with Male Pyramid
- Foot Cover Kit*
- Unity Pump

*For Flex-Foot Assure with brown foot cover, add "BR" to the part#.

Note: Unity pump will come preassembled on the foot. Valve kit needs to be ordered separately.

UNITY

UNITY KITS

Picture	Part#	Description	Applicable Foot Kits
1	UFA0024	FAP-JBP Unity Pump S22-24	Flex-Foot Assure Size 22-24
1	UFA0027	FAP-JBP Unity Pump S25-27	Flex-Foot Assure Size 25-27
1	UFA0030	FAP-JBP Unity Pump S28-30	Flex-Foot Assure Size 28-30
2	UTT0001	Unity TT Valve Kit	All
3	UTF0001	Unity TF Valve Kit	All
4	UTF0006	Unity TF Tube Kit	All
5	L-544611	Icelock 544 Kit Unity	All











SPARE COMPONENTS

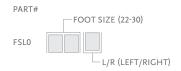
Part#	Description
UFA00021	Unity FAP-JBP Components 22-24
UFA00022	Unity FAP-JBP Components 25-27
UFA00023	Unity FAP-JBP Components 28-30

Includes:

- Pump Blade Mounting Screw
- Membrane Tube
- Barb Fittings Loctite • Check valves • Tube clamp

COSMETIC FINISHING

FOOT COVER KIT, BEIGE AND BROWN*



Includes:

- Foot Cover Kit
- Foot Cover Attachment

NOTE: For sizes 19-21, use FCX0* instead of FSL0*

 $\star \mathsf{For}\; \mathsf{Flex}\text{-}\mathsf{Foot}\; \mathsf{Assure}\; \mathsf{with}\; \mathsf{brown}\; \mathsf{foot}\; \mathsf{cover}, \, \mathsf{add}\; \mathsf{``BR''}\; \mathsf{to}\; \mathsf{the}\; \mathsf{part}\#.$





FLEX-FOOT ASSURE®

COSMETIC FINISHING

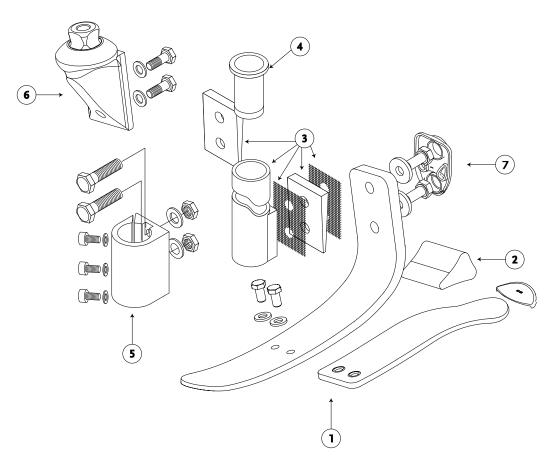
FLEX-FOOT SOCKS

Used to cover the composite foot module to protect the foot and eliminate noise between foot module and foot shell.

Part#	Description	Size	Color
FCX63022	FF Sock Small 1 pc	22-25	Black
FCX63025	FF Sock Large 1 pc	26-30	Black
FCX63022-15	FF Sock Small 15 pcs	22-25	Black
FCX63026-15	FF Sock Large 15 pcs	26-30	Black



DIAGRAM



	Description	
1.	Foot Module	
2.	Foam Wedge	
3.	30mm (1 3/16") Fiberglass Tube Kit	
4.	Tube Insert for SF5-SF6	
5.	30mm (1 3/16") Alignment Fitting Tool	
6.	Male Pyramid	
7.	Attachment Bolts	







PROPRIO FOOT is an adaptive microprocessor controlled ankle for low to moderately active amputees. Motor-powered ankle motion increases toe clearance in swing phase by raising the forefoot, reducing the risk of trips and falls. It also adjusts the ankle angle to changing terrain, providing stable foot placement on stairs and inclined surfaces.

KEY FEATURES

- Increased toe clearance in swing
- Automatic terrain adaptation on level-ground, ramps and stairs
- Dynamic carbon foot blade with exceptional roll-over characteristics
- · Relax-mode for comfortable sitting and chair-exit-mode for easier sit transfers
- Integrated battery
- Weatherproof
- Accompanying Össur Logic app for iOS devices provides:
- Simple practitioner setup and adjustments, and printable user activity reports
- User adjustable ankle alignment for changing footwear
- Selection of user preferences and monitoring of step count and battery charge level



User Information			
Amputation Level:	Transtibial and Transfemoral		
Impact Level:	Low to Moderate		
Maximum Patient Weight:	125kg (275lbs)		







SPLIT TOE

SANDAL TOE





ANATOMICAL FOOT

WEATHERPROOF

Foot Information	
Categories:	1-8
Size:	22-30
Weight of Foot (Size 27, Cat. 5):	1.5kg (3.3lbs) incl. Foot Cover
Heel Height Adjustability:	Up to 50mm (2")
Build Height (Size 27, Cat. 5):	180mm (7 1/16")

Unity System Information	
Unity Size:	25-30
Maximum Vacuum:	-23inHg (-600mmHg)
Normal Operating Pressure:	-16-20inHg
Added System Weight:	Approximately 130g w/ Pump, Socket Valve and Tube

ORDERING INFORMATION

CATEGORY SELECTION GUIDE

Weight kg	45-52	53-59	60-68	69-77	78-88	89-100	101-116	117-125
Weight lbs	99-115	116-130	131-150	151-170	171-194	195-220	221-256	257-275
Low Impact Level	1	1	2	3	4	5	6	7
Moderate Impact Level	1	2	3	4	5	6	7	8

SELECTION CHART FOR PRODUCT VARIANTS

Category	1	2	3	4	5	6	7	8
Size 22								
Size 23	FSF Foot Cover No Unity available					N/A		
Size 24	. Two only available							
Size 25								
Size 26								
Size 27	FST Foot Cover Unity available							
Size 28								
Size 29	N	/A						
Size 30								

FOR COMPLETE FOOT



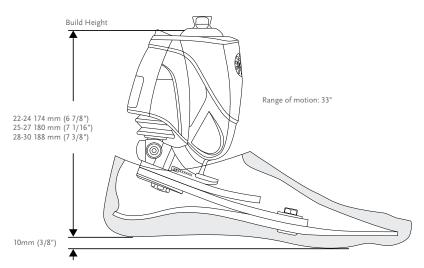
Unity can be ordered with PROPRIO FOOT in sizes 25 and above. Please select the appropriate Unity Pump Module kit according to foot module size when placing an order and Unity will come preassembled on the foot. For extra convenience and system compatibility, Unity Valve Kits are highly recommended as a means of connecting to the socket.

FOR COMPLETE FOOT WITH UNITY



146

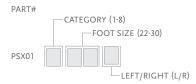
CLEARANCE



Range of Heel height 0-50mm (0-2")

KITS

PROPRIO FOOT



Includes:

• Removable Foot Cover with Black Spectra Sock

*For PROPRIO FOOT with brown foot cover add a "BR" suffix to the part number.

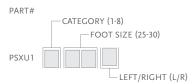
COMPONENTS

Part#	Description
PRX00421	Power Supply Kit



FOOT KITS WITH UNITY

PROPRIO FOOT WITH UNITY



Includes:

- Removable Foot Cover with Black Spectra Sock
- Unity Pump

*For PROPRIO FOOT with brown foot cover add a "BR" suffix to the part number.

Note: Unity pump will come preassembled on the foot. Valve kit needs to be ordered separately.



UNITY

UNITY KITS

Picture	Part#	Description	Applicable Foot Kits
1	UPS0530	Unity for PROPRIO FOOT Small	Size 25-27 / Cat. 1-5
1	UPS0630	Unity for PROPRIO FOOT Large	Size 25-27 / Cat. 6-8 & Size 28-30 / Cat. 1-8
2	UTT0001	Unity TT Valve Kit	All
3	UTF0001	Unity TF Valve Kit	All
4	L-544611	Icelock 544 Kit	All









UNITY SPARE COMPONENTS

Part#	Description	Applicable Foot Kits
UPS00024	Replacement Kit for Unity S	Size 25-27 / Cat. 1-5
UPS00025	Replacement Kit for Unity L	Size 25-27 / Cat. 6-8 & Size 28-30 / Cat. 1-8

148

Includes:

MembraneCheck valvesBarb fittingsHeel pad



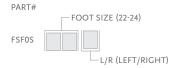




REPLACEMENT PARTS

Please refer to "Selection Chart for Product Variants" table for selection of foot covers

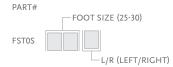
FSF - FOOT COVER KIT, BEIGE AND BROWN*



Includes:

- Foot Cover
- Black Spectra Sock

FST - FOOT COVER KIT, BEIGE AND BROWN*



Includes:

- Foot Cover
- Foot Cover Attachment
- Black Spectra Sock

SPECTRA SOCKS

Used to cover the composite foot module to protect the foot and eliminate noise between foot module and foot shell.

Part#	Description	Size	Color
FCX64022	Spectra Sock Small 1 pc	22-25	Black
FCZ64026	Spectra Sock Large 1 pc	26-30	Black







EXTENDED WARRANTY

PROPRIO FOOT KIT EXTENDED WARRANTY*

Part#	Description
PSXGE1Y	1 Year Extended Warranty
PSXGE2Y	2 Year Extended Warranty
PSXGE3Y	3 Year Extended Warranty
PSXSCAW	Voluntary after Warranty Service Check
PSX1SC20M	20 Months Voluntary Service Check
PSX1SC40M	40 Months Service Check

^{*} Initial PROPRIO FOOT limited warranty period: 24 months. Extended warranty is available for purchase, contact Össur Customer Service for options and prices. Maximum total warranty period is 5 years, must be purchased within one year of original purchase date.

^{*}For brown foot cover please add a "BR" suffix to the part number.

^{*}For brown foot cover please add a "BR" suffix to the part number.





The tarsal core and Achilles Strap provide multi-axial function, while the Dual J-Springs enhances forward motion, giving users ideal proportions of balance and agility.

Emulating many of the anatomical features of the human foot, the Talux has been specially designed to provide fluid, natural walking motion in a variety of terrains, for users of low to moderate activity. Talux now comes with a sandal toe for ease of footwear selection.



User Information		
Amputation Level:	Transfemoral and Transtibial	
Impact Level:	Low to Moderate	
Maximum Patient Weight:	147kg (324lbs)	
Maximum Patient Weight:	14/kg (324lbs)	









FULL LENGTH TOE LEVER

ACTIVE TIBIAL PROGRESSION

MULTI-AXIAL GROUND COMPLIANCE

SANDAL TOE

Foot Information	
Categories:	1-8
Sizes:	23-30
Weight of Foot: (Size 27)	0.86kg (30.3oz) w/ Pyramid and Foot Cover
Build Height: (Size 27)	182mm (7 3/16") w/ Pyramid and Foot Cover
Heel Height:	10mm (3/8")
Adapter Options:	Male Pyramid, Tube Kit, or Quick- Align™

ORDERING INFORMATION

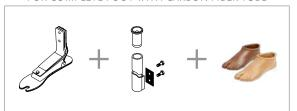
FOR COMPLETE FOOT WITH MALE PYRAMID



FOR COMPLETE FOOT WITHOUT ADAPTER



FOR COMPLETE FOOT WITH CARBON FIBER TUBE



CATEGORY SELECTION CHART

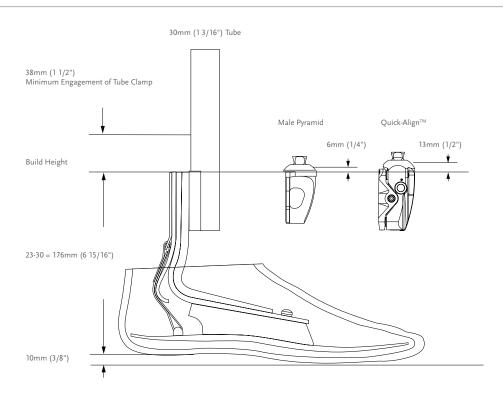
LOW IMPACT

Weight kg	45-52	53-59	60-68	69-77	78-88	89-100	101-116	117-130	131-147
Weight lbs	97-115	116-130	131-150	151-170	171-194	195-220	221-256	257-287	288-324
23-24	1	1	2	3	4	5	N/A	N/A	N/A
25-26	N/A	N/A	2	3	4	5	6	7	N/A
27-28	N/A	N/A	N/A	3	4	5	6	7	8
29-30	N/A	N/A	N/A	N/A	4	5	6	7	8

MODERATE IMPACT

Weight kg	45-52	53-59	60-68	69-77	78-88	89-100	101-116	117-130	131-147
Weight lbs	97-115	116-130	131-150	151-170	171-194	195-220	221-256	257-287	288-324
23-24	1	2	3	4	5	N/A	N/A	N/A	N/A
25-26	N/A	2	3	4	5	6	7	N/A	N/A
27-28	N/A	N/A	3	4	5	6	7	8	N/A
29-30	N/A	N/A	N/A	4	5	6	7	8	N/A

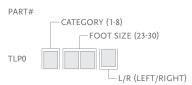
CLEARANCE



$TALUX^{\mathbin{\circledR}}$

KITS

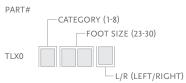
TALUX MALE PYRAMID OPTION



Includes:

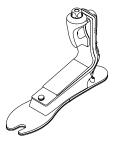
- Foot Module
- Achilles Strap
- Tarsal CoreAttachment HardwareMale Pyramid

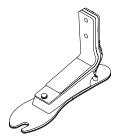
TALUX WITHOUT ADAPTER



Includes:

- Foot ModuleAchilles Strap
- Tarsal Core
- Attachment Hardware





KITS

MALE PYRAMID ADAPTER KITS

Part#	Weig	Weight		Cat.
FFC22100	003 180g	5	6.3oz	1-6
FFC22100	004 220g	5	7.8oz	7-8

Includes:

- Pyramid
- Bolt CapsHardware (M8 or M10 bolts)Loctite 410

QUICK-ALIGN $^{\text{TM}}$ ADAPTER FOR TALUX

Manually adjustable heel height adapter that provides 8° of flexion, which translates to 30mm heel height range with a size 25 foot.

Heel height changes are easily made by the user, with an unlock button to enable adjustments and a lock button to fix the position again.

Retrofit Kit for Existing Foot Module, Part#		Weight	
QAP12504	1-4	384g	13.5oz
QAP12505	5-6	384g	13.5oz
QAP12506	7	384g	13.5oz

Includes:

- Hardware (M8 and M10 bolts)
- Plastic bolt cap

Note. Quick-Align maximum patient weight: 125kg (275lbs)





KITS

30MM (1 3/16") CARBON FIBER TUBE KIT

Part#	Weight		Length	Cat.	
TLX01011	216g	7.6oz	229mm	9"	1-6
TLX01012	275g	9.7oz	229mm	9"	7-8
TLX01013	293g	10.3oz	381mm	15"	1-6
TLX01014	369g	13oz	381mm	15"	7-8

- Includes:
 Carbon Fiber Tube
 Attachment Hardware (5/16" UNF bolts)
 Friction Pads
 Loctite

- Tube Insert (cat. 7-8)

ACHILLES STRAP KITS

Part#	Cat.	Foot Size
TLX01002	1-6	23-26
TLX01003	1-6	27-28
TLX01004	7-8	23-26
TLX01005	7-8	27-30

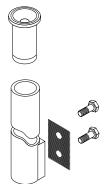
Includes:

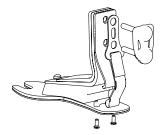
- StrapHangerPinBolts

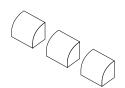
HEEL WEDGE KIT

Part#	Description
TLX01001	Heel Wedge Kit

- Includes:
 3 Wedges
 Adhesive







COMPONENTS

TUBE INSERT

Part#	Weight		Diameter	Cat.	
A-718009	18g	0.6oz	30mm	1 3/16"	7-8

Part#	Description
CM160016	Loctite 410 black

ATTACHMENT BOLTS FOR 30MM (1 3/16") TUBE

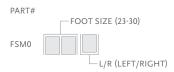
Part#	Cat.	Size	Length
CM130219	1-6	24 x 5/16"	1 3/4"
CM 130213	7-9	24 x 3/8"	1 3/4"

ATTACHMENT BOLTS FOR PYRAMID

Part#	Cat.	Size	Length	
CM130234	1-6	M8	35mm	1 3/8"
CM130223	7-8	M10	35mm	1 3/8"

COSMETIC FINISHING

FOOT COVER KIT, BEIGE AND BROWN*



Includes:

- Foot Cover
- Attachment Plate
- Spectra Sock

SPECTRA SOCKS

Used to cover the composite foot module to foot cover the foot and eliminate noise between foot module and foot shell.

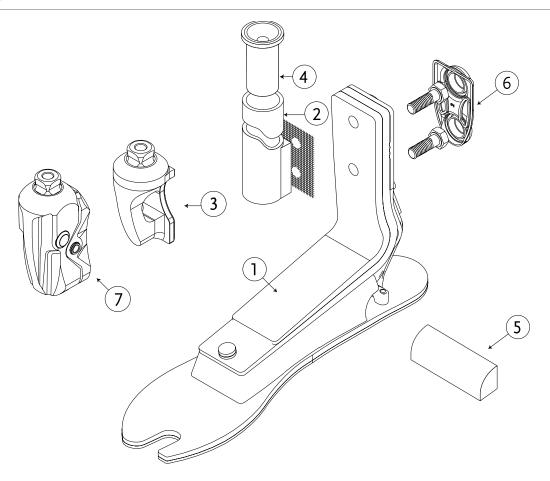
Part#	Description	Size	Color
FCX63022	FF Sock Small 1 pc	22-25	Black
FCX63025	FF Sock Large 1 pc	26-30	Black
FCX63022-15	FF Sock Small 15 pcs	22-25	Black
FCX63026-15	FF Sock Large 15 pcs	26-30	Black





^{*}Please specify when ordering brown covers add "BR" to the part#.

DIAGRAM



	Description
1	Foot Module
2	30mm Carbon Fiber Tube Kits
3	Bolt-On Male Pyramid
4	Tube Insert
5	Talux Wedge Kit
6	Plastic Cap
7	Quick-Align™ Adapter





Combining an incredible 27° ankle motion and significantly greater ankle power than a conventional carbon fiber foot, Pro-Flex Pivot has been developed specifically to enhance protection of the sound side. It closely mimics regular biomechanics, delivering a proven 11% reduction in load on the contralateral limb.

- 27° ankle motion
- Helps reduce load on contralateral limb by 11%
- Exceptional energy return
- Innovative pivot mechanism
- · Aesthetically pleasing, anatomical footcover

Össur recommends using Pro-Flex Pivot in conjunction with the sleeveless vacuum suspension system Unity®, which adds minimal weight and no extra build height, and does not interfere with Pro-Flex Pivot dynamics. Unity is designed to provide secure suspension in combination with Iceross Seal-In® tecnology, while stabilizing volume fluctuations and maintaining comfortable socket fit throughout the day.



User Information				
Amputation Level:	Transfemoral and Transtibial			
Impact Level:	Low to Moderate			
Maximum Patient Weight:	125kg (275lbs)			









WEATHERPROOF

ANATOMICA FOOT

SANDAL TOE

PIVOT TECHNOLOGY

1	
\perp / \perp	

SPLIT TOE

Foot Information		
Categories:	1-7	
Sizes:	22-30	
Weight of Foot: (Size 27, Cat. 5)	0.92kg (2.02lbs) w/ Foot Cover	
Build Height: (Size 27)	155mm (6 1/8")	
Heel Height:	10mm (3/8")	
Adapter Options:	Male Pyramid	

Unity System Information	Unity System Information				
Maximum Vacuum:	-23inHg (-600mmHg)				
Normal Operating Pressure:	-16-20inHg				
Added System Weight:	75g (0.17lbs) w/ Pump, Socket Valve and Tube				



ORDERING INFORMATION

FOR COMPLETE FOOT



Please select the appropriate Unity Pump Module kit according to foot module size when placing an order and Unity will come preassembled on the foot. For extra convenience and system compatibility, Unity Valve Kits are highly recommended as a means of connecting to the socket.

For liner selection charts and item numbers please refer to the appropriate Iceross Seal-In page.

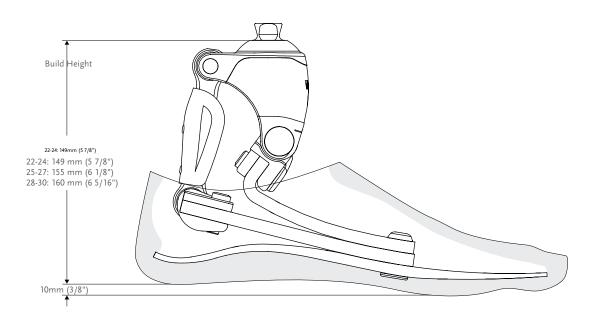
FOR COMPLETE FOOT WITH UNITY



CATEGORY SELECTION CHART

Weight kg	45-52	53-59	60-68	69-77	78-88	89-100	101-116	117-125
Weight lbs	99-115	116-130	131-150	151-170	171-194	195-220	221-256	257-275
Low Impact Ca	ategory							
Sizes 22	1	1	2	3	4	N/A	N/A	N/A
Sizes 23-24	1	1	2	3	4	5	N/A	N/A
Sizes 25-26	2	2	2	3	4	5	6	7
Sizes 27-28	N/A	N/A	N/A	3	4	5	6	7
Sizes 29-30	N/A	N/A	N/A	N/A	4	5	6	7
Moderate Imp	act Category							
Sizes 22	1	2	3	4	N/A	N/A	N/A	N/A
Sizes 23-24	1	2	3	4	5	N/A	N/A	N/A
Sizes 25-26	2	2	3	4	5	6	7	N/A
Sizes 27-28	N/A	N/A	3	4	5	6	7	N/A
Sizes 29-30	N/A	N/A	N/A	4	5	6	7	N/A

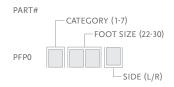
CLEARANCE



*Note: Pro-Flex Pivot with Unity has the same build height as Pro-Flex Pivot.

KITS

PRO-FLEX PIVOT



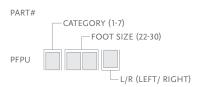


- Includes:
 Foot Module
 Removable Foot Cover* with a black Spectra Sock

 $\star \mathsf{For}\,\mathsf{Pro}\text{-}\mathsf{Flex}\,\mathsf{Pivot}\,\mathsf{with}\,\mathsf{brown}\,\mathsf{foot}\,\mathsf{cover}\,\mathsf{add}\,\mathsf{a}\,\mathsf{``BR''}\,\mathsf{suffix}\,\mathsf{to}\,\mathsf{the}\,\mathsf{part}\#.$

FOOT KITS WITH UNITY

PRO-FLEX PIVOT AND UNITY PUMP





Includes:

- Foot Module
- Removable Foot Cover* with a black Spectra Sock
- Unity Pump

*For Pro-Flex Pivot with brown foot cover add a "BR" suffix to the part#

Note: Unity pump will come preassembled on the foot. Valve kit needs to be ordered separately.

UNITY

UNITY KITS

Picture	Part#	Description	Applicable Foot Kits
1	UPF0001	PFP Unity Pump S22-30	Pro-Flex Pivot Size 22-30
2	UTT0001	Unity TT Valve Kit	All
3	UTF0001	Unity TF Valve Kit	All
4	UTF0006	Unity TF Tube Kit	All
5	L-544611	Icelock 544 Kit Unity	All











UNITY SPARE COMPONENTS

Part#	Description	
UPF00011	Unity PFP Components 22-30	

Includes:

- Bumper
- Membrane
- Mounting Screws
- Loctite





COSMETIC FINISHING

FOOT COVER KIT, BEIGE AND BROWN*

PART#





Includes:

- Footcover
 Footcover Attachment
- Black Spectra Sock

FLEX-FOOT SOCKS

Used to cover the composite foot module to protect the foot and eliminate noise between foot module and foot shell.

Part#	Description	Size	Color
FCX63022	FF Sock Small 1 pc	22-25	Black
FCX63025	FF Sock Large 1 pc	26-30	Black
FCX63022-15	FF Sock Small 15 pcs	22-25	Black
FCX63026-15	FF Sock Large 15 pcs	26-30	Black



^{*}Note: Please specify when ordering brown covers, add "BR" to the part#.







Pro-Flex XC has been developed to comfortably accommodate the relatively active user, who enjoys hiking and jogging, as well as levelground walking. Comes with an aesthetically pleasing, anatomical footcover and integrated male pyramid.

Unity for Pro-Flex XC is available either pre-fit with a new foot or as a retrofit option. Used in combination with Iceross® Seal-In® liners, Unity provides advanced vacuum suspension for the socket during ambulation, without the constraints of an external sleeve. It adds minimal weight to the existing prosthesis and its simple mechanical design means there are no batteries to worry about. Reliable, effective and easy to use, it is designed to improve balance and prevent skin problems.





User Information				
Amputation Level:	Transfemoral and Transtibial			
Impact Level:	Low to High			
Maximum Patient Weight:	166kg (365lbs)			









ACTIVE TIBIAL

PROGRESSION

SPLIT TOE

SANDAL TOE

ANATOMICAL FOOT

WEATHERPROOF

Foot Information				
Categories:	1-9			
Size:	22-30			
Weight of Foot: (Size 27)	0.67kg (1.47lbs) w/ Foot Cover and Sock			
Build Height: (Size 27)	155mm (6 1/8") w/ Male Pyramid and Foot Cover			
Heel Height:	10mm (3/8")			
Adapter Options:	Male Pyramid			

Unity System Information	
Maximum Vacuum:	-23inHg (-600mmHg)
Normal Operating Pressure:	-16-20inHg
Added System Weight:	91g (0.20 lbs) w/ Pump, Socket Valve and Tube

ORDERING INFORMATION

FOR COMPLETE FOOT



Please select the appropriate Unity Pump Module kit according to foot module size when placing an order and Unity will come preassembled on the foot. For extra convenience and system compatibility, Unity Valve Kits are highly recommended as a means of connecting to the socket.

For liner selection charts and item numbers please refer to the appropriate Iceross Seal-In page.

FOR COMPLETE FOOT WITH UNITY

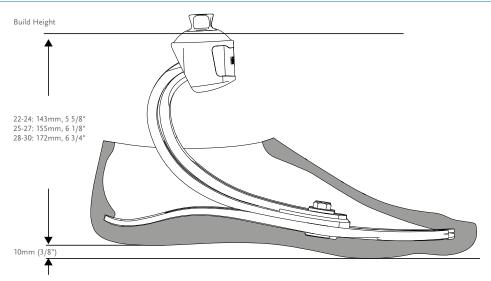


CATEGORY SELECTION CHART

Weight kg	45-52	53-59	60-68	69-77	78-88	89-100	101-116	117-130	131-147	148-166
Weight lbs	99-115	116-130	131-150	151-170	171-194	195-220	221-256	257-287	288-324	325-365
Low Impact Cate	egory	·	·	·		<u>'</u>	·			
Sizes 22-24	1	1	2	3	4	5	6	N/A	N/A	N/A
Sizes 25-27	1	1	2	3	4	5	6	7	8	9
Sizes 28-30	3	3	3	3	4	5	6	7	8	9
Moderate Impac	t Category									
Sizes 22-24	1	2	3	4	5	6	N/A	N/A	N/A	N/A
Sizes 25-27	1	2	3	4	5	6	7	8	9	N/A
Sizes 28-30	3	3	3	4	5	6	7	8	9	N/A
High Impact Cat	egory									
Sizes 22-24	2	3	4	5	6	N/A	N/A	N/A	N/A	N/A
Sizes 25-27	2	3	4	5	6	7	8	9	N/A	N/A
Sizes 28-30	3	3	4	5	6	7	8	9	N/A	N/A

163

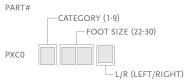
CLEARANCE



^{*}Note: Pro-Flex XC with Unity has the same build height as Pro-Flex XC.

KITS

PRO-FLEX XC WITH MALE PYRAMID



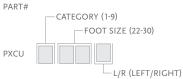
Includes:

- Foot Module
- Removable Foot Cover* with a black Spectra Sock



FOOT KITS WITH UNITY

PRO-FLEX XC WITH MALE PYRAMID AND UNITY PUMP



Includes:

- Foot Module
- Removable Foot Cover* with a black Spectra Sock
- Unity Pump

 $\star \mathsf{For}\,\mathsf{Pro}\text{-}\mathsf{Flex}\,\mathsf{XC}$ with brown foot cover add a "BR" suffix to the part#.

Note: Unity pump will come preassembled on the foot. Valve kit needs to be ordered separately.



^{*}For Pro-Flex XC with brown foot cover add a "BR" suffix to the part#.



UNITY

UNITY KITS

Picture	Part#	Description	Applicable Foot Kits
1	UPC0024	PXC Unity pump S22-24	Pro-Flex XC Size 22-24
1	UPC0027	PXC Unity pump S25-27	Pro-Flex XC Size 25-27
1	UPC0030	PXC Unity pump S28-30	Pro-Flex XC Size 28-30
2	UTT0001	Unity TT Valve Kit	All
3	UTF0001	Unity TF Valve Kit	All
4	UTF0006	Unity TF Tube Kit	All
5	L-544611	Icelock 544 Kit Unity	All











UNITY SPARE COMPONENTS

Part#	Description
UPC00021	PXC Unity Components S22-24
UPC00022	PXC Unity Components S25-27
UPC00023	PXC Unity Components S28-30

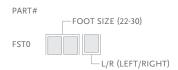


Includes:

Pump Blade
Membrane
Barb Fittings
Check valves
Mounting Screw
Tube
Loctite
Hex key

COSMETIC FINISHING

FOOT COVER KIT, BEIGE AND BROWN*





Includes:

- Foot Cover*
- Foot Cover Attachment
- Black Spectra Sock

FLEX-FOOT SOCKS

Used to cover the composite foot module to protect the foot and eliminate noise between foot module and foot shell.

Part#	Description	Size	Color
FCX63022	FF Sock Small 1 pc	22-25	Black
FCX63025	FF Sock Large 1 pc	26-30	Black
FCX63022-15	FF Sock Small 15 pcs	22-25	Black
FCX63026-15	FF Sock Large 15 pcs	26-30	Black



WWW.OSSUR.COM

166

 $[\]star Note:$ Please specify when ordering brown covers, add "BR" to the part#.









Pro-Flex XC has been developed to comfortably support the active user who enjoys hiking and jogging, as well as level-ground walking.

Pro-Flex XC Torsion combines the Pro-Flex XC features of energy return and smooth roll-over, with valuable shock absorption and rotational capabilities. The sole blade offers a effective full-length toe, and a wider foot blade than traditional feet.

The foot is ideal for active users who want to use a single, lightweight foot for their normal daily life, as well as a range of higher impact activities.

Less load and more dynamics means that amputees can enjoy greater comfort in a wide range of activities. The well-designed and lightweight anatomical foot cover features a steady-grip sole for barefoot stability on wet or slick surfaces, and a sandal-clamping toe for a range of footwear including flip flops.

Össur recommends using Pro-Flex XC Torsion together with the Unity sleeveless vacuum suspension system. This adds minimal weight, no extra build height, and does not interfere with the Pro-Flex XC Torsion dynamics. Unity is designed to provide secure suspension in combination with Iceross Seal-In® technology, while stabilizing volume fluctuations and maintaining comfortable socket fit throughout the day.

User Information	
Amputation Level:	Transfemoral and Transtibial
Impact Level:	Low to High
Maximum Patient Weight:	147kg (324 lbs)





VERTICAL SHOCK



ROTATION



SPLIT TOE

ACTIVE TIBIAL







SANDAL TOE

WEATHERPROOF

ANATOMICAL FOOT

UNITY.
COMPATIBLE



Foot Information	
Categories:	1-8
Size:	22-30
Weight of Foot: (Size 27, cat5)	1.035kg (2.28lbs) w/ Foot Cover and Sock
Build Height: (Size 27)	222mm (8 3/4") w/ Male Pyramid and Foot Cover
Heel Height:	10mm (3/8")
Adapter Options:	Male Pyramid

Unity System Information			
Maximum Vacuum:	-23inHg (-600mmHg)		
Normal Operating Pressure:	-16-20inHg		
Added System Weight:	91g (0.20 lbs) w/ Pump, Socket Valve and Tube		

ORDERING INFORMATION

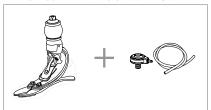
FOR COMPLETE FOOT



Please select the appropriate Unity Pump Module kit according to foot module size when placing an order and Unity will come preassembled on the foot. For extra convenience and system compatibility, Unity Valve Kits are highly recommended as a means of connecting to the socket.

For liner selection charts and item numbers please refer to the appropriate Iceross Seal-In page.

FOR COMPLETE FOOT WITH UNITY



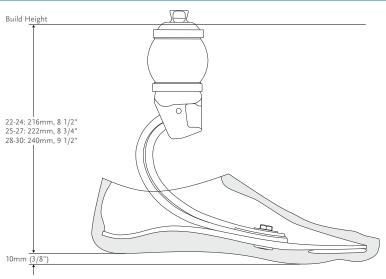
CATEGORY SELECTION CHART

Weight kg	45-52	53-59	60-68	69-77	78-88	89-100	101-116	117-130	131-147
Weight lbs	99-115	116-130	131-150	151-170	171-194	195-220	222-256	257-287	288-324
Low Impact	Category								
Size 22-24	1	1	2	3	4	5	6	N/A	N/A
Size 25-27	1	1	2	3	4	5	6	7	8
Size 28-30	3	3	3	3	4	5	6	7	8
Moderate In	pact Category								
Size 22-24	1	2	3	4	5	6	N/A	N/A	N/A
Size 25-27	1	2	3	4	5	6	7	8	N/A
Size 28-30	3	3	3	4	5	6	7	8	N/A
High Impact	Category								
Size 22-24	2	3	4	5	6	N/A	N/A	N/A	N/A
Size 25-27	2	3	4	5	6	7	8	N/A	N/A
Size 28-30	3	3	4	5	6	7	8	N/A	N/A

168



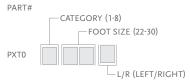
CLEARANCE



 $^{{\}rm *Note:}\ {\rm Pro-Flex}\ {\rm XC}\ {\rm Torsion}\ {\rm with}\ {\rm Unity}\ {\rm has}\ {\rm the}\ {\rm same}\ {\rm build}\ {\rm height}\ {\rm as}\ {\rm Pro-Flex}\ {\rm XC}\ {\rm Torsion}.$

KITS

PRO-FLEX XC TORSION WITH MALE PYRAMID



Includes:

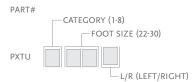
- Foot Module
- Removable Foot Cover* with a black Spectra Sock

*When ordering brown covers, add "BR" to the end of the part number.



FOOT KITS WITH UNITY

PRO-FLEX XC TORSION WITH MALE PYRAMID AND UNITY PUMP



Includes:

- Foot Module
- Unity PumpRemovable Foot Cover* with a black Spectra Sock

*For Pro-Flex XC with brown foot cover add a "BR" suffix to the part#.

Note: Unity pump will come preassembled on the foot. Valve kit needs to be ordered separately.



UNITY KITS

Picture	Part#	Description	Applicable Foot Kits
1	UPC0024	PXC Unity pump S22-24	Pro-flex XC/ XC Torsion 22-24
1	UPC0027	PXC Unity pump S25-27	Pro-flex XC/ XC Torsion 25-27
1	UPC0030	PXC Unity pump S28-30	Pro-flex XC/ XC Torsion 28-30
2	UTT0001	Unity TT Valve Kit	All
3	UTF0001	Unity TF Valve Kit	All
4	UTF0006	Unity TF Tube Kit	All
5	L-544611	Icelock 544 Kit Unity	All











UNITY SPARE COMPONENTS

Part#	Description
UPC00021	PXC Unity Components S22-24
UPC00022	PXC Unity Components S25-27
UPC00023	PXC Unity Components S28-30

Includes:

- Pump Blade Mounting Screw
- Membrane Tube
- Barb Fittings Loctite
- Check valves Hex key

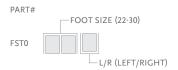






COSMETIC FINISHING

FOOT COVER KIT, BEIGE AND BROWN*





Includes:

- Foot Cover*
- Foot Cover Attachment
- Black Spectra Sock

FLEX-FOOT SOCKS

Used to cover the composite foot module to protect the foot and eliminate noise between foot module and foot shell.

Part#	Description	Size	Color
FCX63022	FF Sock Small 1 pc	22-25	Black
FCX63025	FF Sock Large 1 pc	26-30	Black
FCX63022-15	FF Sock Small 15 pcs	22-25	Black
FCX63026-15	FF Sock Large 15 pcs	26-30	Black



 $[\]ensuremath{^{\star}}\mbox{Note:}$ Please specify when ordering brown covers, add "BR" to the part#.







A good level of ankle power, energy return and overall dynamics has often eluded people with longer residual limbs. Pro-Flex LP has been specially designed to counter those issues and to provide exceptionally smooth rollover.

Pro-Flex LP offers a high degree of ankle motion and a significant improvement on conventional low profile carbon fiber feet. It also incorporates a full-effective toe length and new 'reverse tapered' technology, allowing for greater dorsi-flexion.

Less load and more dynamics means that amputees with a longer limb can enjoy greater comfort for a wide range of activities. The welldesigned and lightweight anatomical foot cover features a steadygrip sole for barefoot stability on wet or slick surfaces and a sandalclamping toe for a range of footwear including flipflops.

Össur recommends using Pro-Flex LP in conjunction with the sleeveless vacuum suspension system Unity, which adds minimal weight and no extra build height, and does not interfere with Pro-Flex LP dynamics. Unity is designed to provide secure suspension in combination with Iceross Seal-In® technology, while stabilizing volume fluctuations and maintaining comfortable socket fit throughout the day.





User Information					
Amputation Level:	Transfemoral and Transtibial				
Impact Level:	Low to High				
Maximum Patient Weight:	166kg (365lbs)				









SPLIT TOF

SANDAL TOF

WEATHERPROOF

Foot Information					
Categories:	1-9				
Size:	22-30				
Weight of Foot: (Size 27)	0.646kg (1.42lbs) w/ Foot Cover and Sock				
Build Height: (Size 27)	73mm (2 7/8") w/ Male Pyramid and Foot Cover				
Heel Height:	10mm (3/8")				
Adapter Options:	Male Pyramid				

Unity System Information					
Maximum Vacuum:	-23inHg (-600mmHg)				
Normal Operating Pressure:	-16-20inHg				
Added System Weight:	75g (0.17lbs) w/ Pump, Socket Valve and Tube				

WWW.OSSUR.COM

172

ORDERING INFORMATION

FOR COMPLETE FOOT



Please select the appropriate Unity Pump Module kit according to foot module size when placing an order and Unity will come preassembled on the foot. For extra convenience and system compatibility, Unity Valve Kits are highly recommended as a means of connecting to the socket.

For liner selection charts and item numbers please refer to the appropriate Iceross Seal-In page.

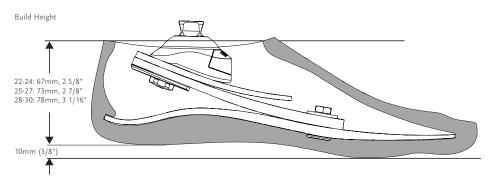
FOR COMPLETE FOOT WITH UNITY



CATEGORY SELECTION CHART

Weight kg	45-52	53-59	60-68	69-77	78-88	89-100	101-116	117-130	131-147	148-166
Weight lbs	99-115	116-130	131-150	151-170	171-194	195-220	221-256	257-287	288-324	325-365
Low Impact Cate	egory									
Sizes 22-24	1	1	2	3	4	5	N/A	N/A	N/A	N/A
Sizes 25-27	1	1	2	3	4	5	6	7	8	9
Sizes 28-30	3	3	3	3	4	5	6	7	8	9
Moderate Impact Category										
Sizes 22-24	1	2	3	4	5	N/A	N/A	N/A	N/A	N/A
Sizes 25-27	1	2	3	4	5	6	7	8	9	N/A
Sizes 28-30	3	3	3	4	5	6	7	8	9	N/A
High Impact Cat	tegory									
Sizes 22-24	2	3	4	5	N/A	N/A	N/A	N/A	N/A	N/A
Sizes 25-27	2	3	4	5	6	7	8	9	N/A	N/A
Sizes 28-30	3	3	4	5	6	7	8	9	N/A	N/A

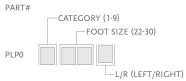
CLEARANCE



^{*}Note: Pro-Flex LP with Unity has the same build height as Pro-Flex LP.

KITS

PRO-FLEX LP WITH MALE PYRAMID



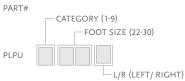


- Foot Module
- Removable Foot Cover* with a black Spectra Sock



FOOT KITS WITH UNITY

PRO-FLEX LP WITH MALE PYRAMID AND UNITY PUMP



Includes:

- Foot Module
- Removable Foot Cover* with a black Spectra Sock
- Unity Pump

*For Pro-Flex LP with brown foot cover add a "BR" suffix to the part#
Note: Unity pump will come preassembled on the foot. Valve kit needs to be ordered separately.



^{*}For Pro-Flex LP with brown foot cover add a "BR" suffix to the part#.

UNITY

UNITY KITS

Picture	Part#	Description	Applicable Foot Kits		
1	UPL0024	PLP Unity Pump S22-24	Pro-Flex LP Size 22-24		
1	UPL0030	PLP Unity Pump S25-27/Cat 1-5	Pro-Flex LP Size 25-27, Cat 1-5		
1	UPL0930	PLP Unity Pump S25-27/Cat 6-9 & S28-30 /all categories	Pro-Flex LP Size 25-27, Cat 6-9 & Size 28-30 all categories		
2	UTT0001	Unity TT Valve Kit	All		
3	UTF0001	Unity TF Valve Kit	All		
4	UTF0006	Unity TF Tube Kit	All		
5	L-5446XX	Icelock 544 Kit Unity	All		











UNITY SPARE COMPONENTS

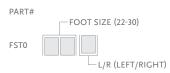
Part#	Description
UPL00021	Unity PLP Components 22-24
UPL00022	Unity PLP Components 25-27 cat. 1-5
UPL00023	Unity PLP Components 25-27 cat.6-9 & 28-30

Includes:

- Bumper
- Tube
- Spring Blade
- Clamp
- Membrane • Mounting Piece • Unity Outlet Port
- Check Valves
- Screws
- Unity Inlet Port

COSMETIC FINISHING

FOOT COVER KIT, BEIGE AND BROWN*



Includes:

- Foot Cover*
- Foot Cover Attachment
- Black Spectra Sock

*For brown foot cover please add a "BR" suffix to the part number.





COSMETIC FINISHING

FLEX-FOOT SOCKS

Used to cover the composite foot module to protect the foot and eliminate noise between foot module and foot shell.

Part#	Description	Size	Color
FCX63022 FF Sock Small 1 pc 22-		22-25	Black
FCX63025	FF Sock Large 1 pc	26-30	Black
FCX63022-15	FF Sock Small 15 pcs	22-25	Black
FCX63026-15	FF Sock Large 15 pcs	26-30	Black



COMPATIBLE

PRO-FLEX® LP TORSION







This compact energy-storing foot offers rotational shock absorption designed to reduce shear forces on the residual limb. The torsion module is combined with the Pro-Flex LP foot module, delivering a level of ankle power, energy return, and overall dynamics, which have often eluded people with longer residual limbs. Pro-Flex LP Torsion has been specially designed to deliver these benefits, in addition to providing exceptionally smooth rollover. The torsion-shock unit compensates for physiological rotation and vertical shock absorption of lost joints, delivering more comfort for the end user, and less stress on the residual limb.

The Pro-Flex LP Torsion offers a high degree of ankle motion; a significant improvement in relation to conventional low-profile carbon fiber feet. It incorporates a effective full-length toe, and new 'reverse tapered' technology, allowing for greater dorsi-flexion.

Less load and more dynamics means that amputees with a longer limb can enjoy greater comfort in a wide range of activities. The welldesigned and lightweight anatomical foot cover features a steadygrip sole for barefoot stability on wet or slick surfaces, and a sandalclamping toe for a range of footwear including flip flops.

Össur recommends using the Pro-Flex LP Torsion together with the Unity sleeveless vacuum suspension system. This adds minimal weight, no extra build height, and does not interfere with the Pro-Flex LP Torsion dynamics. Unity is designed to provide secure suspension in combination with Iceross Seal-In® technology, while stabilizing volume fluctuations and maintaining comfortable socket fit throughout the day.



User Information					
	Amputation Level:	Transfemoral and Transtibial			
	Impact Level:	Low to High			
	Maximum Patient Weight:	147kg (324lbs)			









ROTATION



ACTIVE TIBIAL PROGRESSION





VERTICAL SHOCK

SANDAL TOE

WEATHERPROOF

Foot Information					
Categories:	1-8				
Size:	22-30				
Weight of Foot: (Size 27)	0.96kg / 2.11lbs w/ Foot Cover and Sock				
Build Height: (Size 27)	147mm / 5 25/32" / Male Pyramid and Foot Cover				
Heel Height:	10mm (3/8")				
Adapter Options:	Male Pyramid				

Unity System Information					
Maximum Vacuum:	-23inHg (-600mmHg)				
Normal Operating Pressure:	-16-20inHg				
Added System Weight:	75g (0.17lbs) w/ Pump, Socket Valve and Tube				

PRO-FLEX® LP TORSION

ORDERING INFORMATION

FOR COMPLETE FOOT



Please select the appropriate Unity Pump Module kit according to foot module size when placing an order and Unity will come preassembled on the foot. For extra convenience and system compatibility, Unity Valve Kits are highly recommended as a means of connecting to the socket.

For liner selection charts and item numbers please refer to the appropriate Iceross Seal-In page.

FOR COMPLETE FOOT WITH UNITY



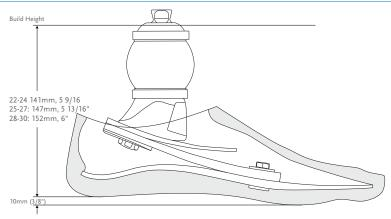
CATEGORY SELECTION CHART

Weight kg	45-52	53-59	60-68	69-77	78-88	89-100	101-116	117-130	131-147	
weight kg	43-32	33-33	00-08	05-77	70-00	03-100	101-110	117-130	131-147	
Weight lbs	99-115	116-130	131-150	151-170	171-194	195-220	221-256	257-287	288-324	
Low Impact	Low Impact Category									
Size 22-24	1	1	2	3	4	5	N/A	N/A	N/A	
Size 25-27	1	1	2	3	4	5	6	7	8	
Size 28-30	3	3	3	3	4	5	6	7	8	
Moderate In	npact Category									
Size 22-24	1	2	3	4	5	N/A	N/A	N/A	N/A	
Size 25-27	1	2	3	4	5	6	7	8	N/A	
Size 28-30	3	3	3	4	5	6	7	8	N/A	
High Impact	t Category									
Size 22-24	2	3	4	5	N/A	N/A	N/A	N/A	N/A	
Size 25-27	2	3	4	5	6	7	8	N/A	N/A	
Size 28-30	3	3	4	5	6	7	8	N/A	N/A	



PRO-FLEX® LP TORSION

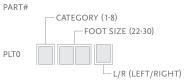
CLEARANCE



*Note: Pro-Flex LP Torsion with Unity has the same build height as Pro-Flex LP Torsion.

KITS

PRO-FLEX LP TORSION WITH MALE PYRAMID



Includes:

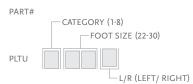
- Foot Module
- Removable Foot Cover* with a black Spectra Sock

*For Pro-Flex LP Torsion with brown foot cover add a "BR" suffix to the part#.



FOOT KITS WITH UNITY

PRO-FLEX LP TORSION WITH MALE PYRAMID AND UNITY PUMP



Includes:

- Foot Module
- Removable Foot Cover* with a black Spectra Sock
- Unity Pump





PRO-FLEX® LP TORSION

UNITY

UNITY KITS

Picture	Part#	Description	Applicable Foot Kits
1	UPL0024	PLP Unity Pump S22-24	Pro-Flex LP Torsion 22-24
1	UPL0030	PLP Unity Pump S25-27 cat. 1-5	Pro-Flex LP Torsion 25-27 cat.1-5
1	UPL0930	PLP Unity Pump S25-27 Cat 6-9 & S28-30 (All categories)	Pro-Flex LP Torsion 25-27 Cat 6-9 & 28-30 (All categories)
2	UTT0001	Unity TT Valve Kit	All
3	UTF0001	Unity TF Valve Kit	All
4	UTF0006	Unity TF Tube Kit	All
5	L-5446XX	Icelock 544 Kit	All







180





UNITY SPARE COMPONENTS

Part#	Description
UPL00021	Unity PLP Components 22-24
UPL00022	Unity PLP Components 25-27 cat. 1-5
UPL00023	Unity PLP Components 25-27 cat.6-9 & 28-30

- Bumper
- Tube
- Spring Blade
- Clamp
- Membrane
- Check Valves
- Mounting Piece Unity Outlet Port Screws
 - Unity Inlet Port

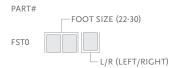




PRO-FLEX® LP TORSION

COSMETIC FINISHING

FOOT COVER KIT, BEIGE AND BROWN*



Includes:

- Foot Cover*
- Foot Cover Attachment
- Black Spectra Sock



FLEX-FOOT SOCKS

Used to cover the composite foot module to protect the foot and eliminate noise between foot module and foot shell.

Part#	Description	Size	Color
FCX63022	FF Sock Small 1 pc	22-25	Black
FCX63025	FF Sock Large 1 pc	26-30	Black
FCX63022-15	FF Sock Small 15 pcs	22-25	Black
FCX63026-15	FF Sock Large 15 pcs	26-30	Black



^{*}For brown foot cover please add a "BR" suffix to the part number.





Pro-Flex LP Align combines functionality, comfort and aesthetic design. It allows users the freedom to choose footwear that best suits their activities, without having to compromise alignment, posture, dynamics or functionality. The heel height adjustment feature is quick and easy to use.

The lightweight anatomical foot cover features a steady-grip sole for barefoot stability on wet or slick surfaces and a sandal toe to accommodate a range of footwear. The spaced sandal toe easily clamps onto sandals and flip-flops held by the toe.



User information				
Amputation Level:	Transfemoral and Transtibial			
Impact Level:	Low to Moderate			
Maximum Patient Weight:	116kg / 256lbs (Low Impact) 100kg / 220lbs (Moderate Impact)			







SANDAL TOE

HEEL HEIGHT ADJUSTABILITY

ANATOMICAL FOOT



SPLIT TOE

WEATHERPROOF

1-6
22-28
0.703kg/0.866kg (1.55lbs/1.91lbs) w/ Foot Cover and Sock
116mm/121mm (4 9/16"/4 49/64") w/ Foot Cover and Sock
Up to 7cm (2.76")
Male Pyramid

Foot information

ORDERING INFORMATION FOR COMPLETE FOOT

SELECTION CHART FOR PRODUCT VARIANTS

Category	1	2	3	4	5	6
Size 22						N/A
Size 23	FSF Foot Cover Calf Cosmesis				N/A	
Size 24					N/A	
Size 25	- Can Cosmesis					
Size 26						
Size 27	FST Foot Cover				over	
Size 28	N/A N/A No Calf Cosme			nesis		

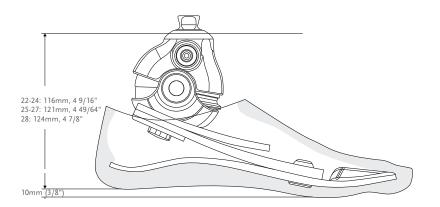
WWW.OSSUR.COM



CATEGORY SELECTION CHART

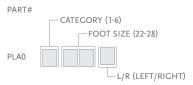
Weight kg	45-52	53-59	60-68	69-77	78-88	89-100	101-116
Weight lbs	99-115	116-130	131-150	151-170	171-194	195-220	221-256
Low Impact Category							
Size 22-24	1	1	2	3	4	5	N/A
Size 25-27	1	1	2	3	4	5	6
Size 28	3	3	3	3	4	5	6
Moderate Impact Category							
Size 22-24	1	2	3	4	5	N/A	N/A
Size 25-27	1	2	3	4	5	6	N/A
Size 28	3	3	3	4	5	6	N/A

CLEARANCE



KITS

PRO-FLEX LP ALIGN WITH MALE PYRAMID



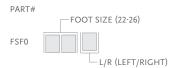
- Foot Module
- Removable Foot Cover* with a black Spectra Sock
- *For Pro-Flex LP Align with brown foot cover add a "BR" suffix to the part number.



REPLACEMENT PARTS

Please refer to "Selection Chart for Product Variants" table for selection of foot covers

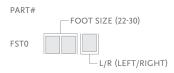
FSF - FOOT COVER KIT, BEIGE AND BROWN



Includes:

- Foot Cover
- Black Spectra Sock

FST - FOOT COVER KIT, BEIGE AND BROWN



Includes:

- Foot Cover
- Foot Cover Attachment
- Black Spectra Sock

Note: For brown foot cover, please add a "BR" suffix to the part number.

SPECTRA SOCKS

Used to cover the composite foot module to foot cover the foot and eliminate noise between foot module and foot shell.

Part#	Description	Size	Color
FCX63022	FF Sock Small 1 pc	22-25	Black
FCX63025	FF Sock Large 1 pc	26-30	Black
FCX63022-15	FF Sock Small 15 pcs	22-25	Black
FCX63026-15	FF Sock Large 15 pcs	26-30	Black

SPACER KIT

Part#	Size	Category
PLA50005	22-24	1-5
DI 450007	25-27	1-6
PLA50007	28	3-6

- Anterior Spacer
- Anterior Spacer Wedge
- Posterior Spacer
- Wedge tool to assist replacing Spacer







CALF COSMESIS SELECTION CHART

Category	1	2	3	4	5	6
Size 22						N/A
Size 23						N/A
Size 24	Calf Cosmesis N/A					N/A
Size 25						
Size 26						
Size 27	N/A	N/A	N/A	N/A	N/A	N/A
Size 28	N/A	N/A	N/A	N/A	N/A	N/A



Part#	Size
LSF024Nz	22-24 z=L/R
LSF026Nz	25-26 z=L/R

Note: For brown calf cosmesis, please add a "BR" suffix to the part number. $\label{eq:BR}$









The Vari-Flex provides an exclusive combination of comfort and dynamics.

The Vari-Flex is light-weight, easy to assemble and has a slender profile which makes it easy to cosmetically cover.

For users it ensures the highest levels of confidence and security. Offering natural gait with less fatigue and ultimately less strain on the lower back and sound side, it is the ideal foot for any activity.

Unity for Vari-Flex is an ultra lightweight foot and elevated vacuum suspension system designed to stabilize volume fluctuations and improve socket fit. For the moderately to high active user who prefers a simple, robust and lightweight prosthesis, Unity for Vari-Flex and Seal-In technology combined provide secure suspension, volume management and great foot dynamics without the restricting effect of an external suspension sleeve.





User Information				
Amputation Level:	Transfemoral and Transtibial			
Impact Level:	Low to High			
Maximum Patient Weight:	166kg (365lbs)			







SPLIT TOE



FULL LENGTH PROGRESSION

WEATHERPROOF*



WATERPROOF*

Foot Information				
Categories:	1-9			
Sizes:	22-30			
Weight of Foot: (Size 27)	0.594kg (21oz) w/ Pyramid and Foot Cover			
Build Height: (Size 27)	170mm (6 3/4") w/ Pyramid and Foot Cover			
Heel Height:	10mm and 19mm (3/8" and 3/4")			
Adapter Options:	Fixed Male Pyramid, Quick-Align™ Male Pyramid or Carbon Tube			

Unity System Information			
Maximum Vacuum:	-23inHg (-600mmHg)		
Normal Operating Pressure:	-16-20inHg		
Added System Weight:	130g w/ Pump, Socket Valve and Tube		

^{*} Waterproof when used with carbon tube

ORDERING INFORMATION

FOR COMPLETE FOOT WITH MALE PYRAMID



FOR COMPLETE FOOT WITH CARBON FIBER TUBE



Unity can be ordered with Vari-Flex. Please select the appropriate Unity Pump Module kit according to foot module size when placing an order and Unity will come preassembled on the foot. For extra convenience and system compatibility, Unity Valve Kits are highly recommended as a means of connecting to the socket.

For liner selection and item numbers please refer to Iceross Seal-In V and Seal-In® X TF pages.

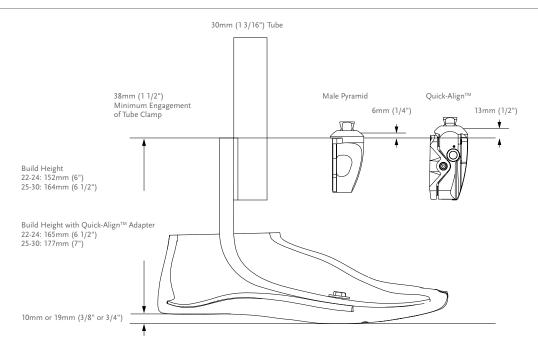
FOR COMPLETE FOOT WITH UNITY



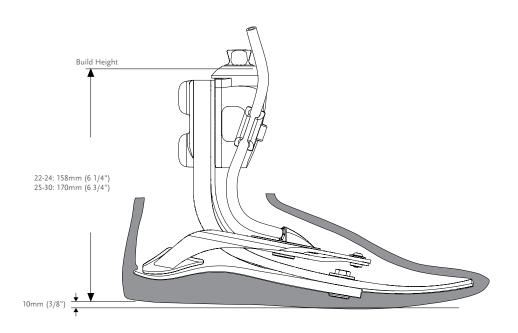
CATEGORY SELECTION CHART

Weight kg	45-52	53-59	60-68	69-77	78-88	89-100	101-116	117-130	131-147	148-166
Weight lbs	99-115	116-130	131-150	151-170	171-194	195-221	222-256	257-287	288-324	325-365
Low Impact Level	1	1	2	3	4	5	6	7	8	9
Moderate Impact Level	1	2	3	4	5	6	7	8	9	N/A
High Impact Level	2	3	4	5	6	7	8	9	N/A	N/A

CLEARANCE

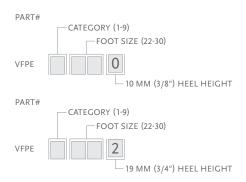


CLEARANCE WITH UNITY



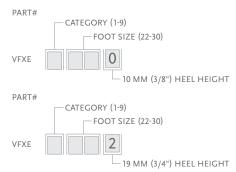
KITS

VARI-FLEX MALE PYRAMID OPTION



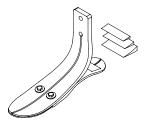
Note: Solid toe, low and high heel are special orders.

VARI-FLEX WITHOUT ADAPTER



Note: Solid toe, low and high heel are special orders.





MALE ADAPTERS

BOLT-ON MALE PYRAMID ADAPTER

Select according to category of foot module being utilized.

Part#	Cat.	Weight	
FFC2210001	1-6	175g	6.2oz
FFC2210002	7-9	205g	7.2oz

Includes:

- PyramidHardware (M8 or M10 bolts)
- Plastic Bolt Cap
- Loctite

ATTACHMENT BOLTS FOR PYRAMID

Part#	Cat.	Size	Length	
CM130234	1-6	M8	35mm	1 3/8"
CM130223	7-8	M10	35mm	1 3/8"

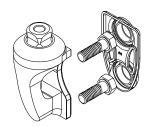
QUICK-ALIGN™ ADAPTER FOR VARI-FLEX

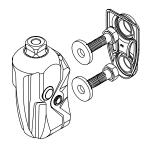
Manually adjustable heel height adapter that provides 8° of flexion, which translates to 30mm heel height range with a size 25 foot.

Heel height changes are easily made by the user, with an unlock button to enable adjustments and a lock button to fix the position again.

Retrofit Kit for Existing Foot Module, Part#	Cat.	Weigh	t
QAP12501	1-4	384g	13.5oz
QAP12502	5-6	384g	13.5oz
QAP12503	7	384g	13.5oz

- Hardware (M8 and M10 bolts)
- Washers
- Plastic bolt cap





TUBE KITS

30MM (13/16") CARBON FIBER TUBE KIT

Choose according to size and category of the foot module utilized.

Part#	Cat.	Size	Length		Hole Sp	acing	Weight	
VFX00003	1-6	22-30	229mm	9"	38mm	1 1/2"	216g	7.3oz
VFX00004	7-9	22-30	229mm	9"	38mm	1 1/2"	275g	9.7oz
VFX00006	1-6	22-30	381mm	15"	38mm	1 1/2"	293g	10.3oz
VFX00007	7-9	22-30	381mm	15"	38mm	1 1/2"	369g	13oz



- Alignment Wedges
- Tube
- Spherical Washers
- Attachment Bolts and Hardware (5/16" UNF)
- Friction Pads
- Tube Insert (Cat.7-9)

TUBE INSERT FOR CATEGORY 7-9; 30MM (1 3/16")

Tube inserts provide the structural integrity necessary for higher category tubes.

Part#	Diameter		Weight		
A-718009	30mm	1 3/16"	18g	0.63oz	

ALIGNMENT WEDGES FOR TUBE KIT (2 DEGREES AND 4 DEGREES)

Placed between the pylon and foot module, alignment wedges allow for plantarflexion and dorsiflexion of the foot without the use of modular components.

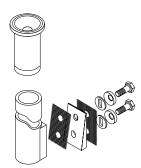
Part#	Cat.
CM 150041	1-6
CM 150042	7-9

Includes:

- Wedges
- Friction Pad
- Loctite

ATTACHMENT BOLTS FOR 30MM (1 3/16") TUBE

Part#	Cat.	Size	Length
CM 130219	1-6	5/16" x 24	1 3/4"
CM 130213	7-9	3/8" x 24	1 3/4"







COMPONENTS

HEEL WEDGE KIT

For adjustment of heel stiffness and roll-over characteristics.

Part#	Foot Size
CM150006	22-27
CM150009	28-30

Includes:

- 3 Wedges
- Adhesive

HEEL DIVIDER

Heel dividers act to separate the edges of a split heel to reduce wear and noise between the composite elements.

Part#	Description
CM140003	Heel Divider

LOCTITE 410 BLACK

Part#	Description
CM160016	Loctite 410 black

TOOLS

KIT TEMPORARY SLOTTED WEDGE, CAT 1-9

Use for initial dynamic alignment of the prosthesis. These wedges are removed and replaced with definitive alignment wedges.

Part#	Cat.
CM100204	ALL

30MM (13/16") ALIGNMENT FITTING TOOL KIT

Used in conjunction with pre-cut carbon or Aluminum pylons to establish height of the prosthesis and alignment. Once height and alignment are established, the fixture can be replaced with a standard Flex-Foot® carbon fiber tube.

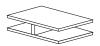
Part#	Cat.
VFX00008	ALL

Includes:

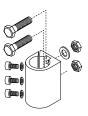
- Attachment Hardware
- Alignment Tool

Note: Alignment tool is solely meant for alignment purposes not definitive use.



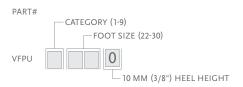






FOOT KITS WITH UNITY

VARI-FLEX WITH MALE PYRAMID AND UNITY PUMP



Includes:

- Foot Module
- Unity Pump

Note: Unity pump will come preassembled on the foot. Valve kit needs to be ordered separately.



UNITY

UNITY KITS

Picture	Part#	Description	Applicable Foot Kits
1	UVF0024	Unity Pump Module VFX 22-24	Vari-Flex Std Size 22-24
1	UVF0027	Unity Pump Module VFX 25-27	Vari-Flex Std Size 25-27
1	UVF0030	Unity Pump Module VFX 28-30	Vari-Flex Std Size 28-30
2	UTT0001	Unity TT Valve Kit	All
3	UTF0001	Unity TF Valve Kit	All
4	UTF0006	Unity TF Tube Kit	All
5	L-544611	Icelock 544 Kit Unity	All











UNITY SPARE COMPONENTS

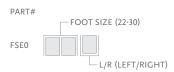
Part#	Description
UVF00021	Unity VF Components, 22-24
UVF00022	Unity VF Components, 25-30

- MembraneTubeTube fastener
- Barb fittings Heel pad



COSMETIC FINISHING

FOOT COVER KIT, BEIGE AND BROWN*



Includes:

- Foot Cover
- Flex-Foot Sock
- Foot Cover Attachment

 $\ensuremath{\mbox{\scriptsize *Please}}$ specify when ordering brown covers, add "BR" to the end of the part number.

FLEX-FOOT SOCKS

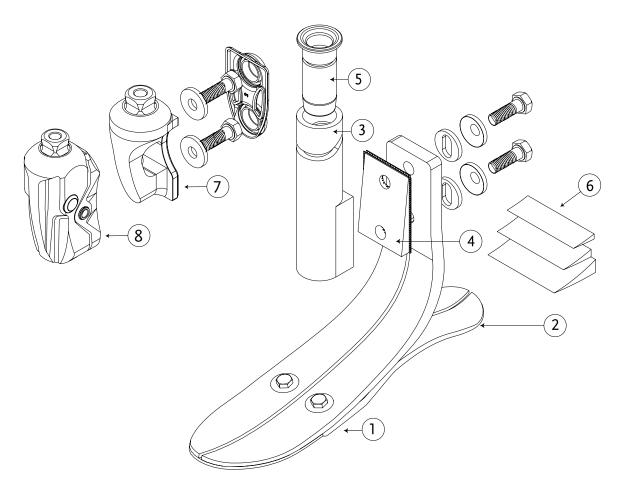
Used to cover the composite foot module to protect the foot and eliminate noise between foot module and foot shell.

Part#	Description	Size	Color
FSEL60001	Black Sock Small 1 pc	22-25	Black
FSEL60002	Black Sock Large 1 pc	26-30	Black
FSEL60001-15	Black Sock Small 15 pc	22-25	Black
FSEL60002-15	Black Sock Large 15 pc	26-30	Black





DIAGRAM



	Description
1	Foot Module
2	Heel
3	30mm Carbon Fiber Tube Kit
4	Alignment Wedges For Tube Kit
5	Tube Insert
6	Heel Wedge
7	Bolt-On Male Pyramid Adapter
8	Quick-Align™ Adapter







The LP Vari-Flex is designed for users with long residual limbs that do not have enough clearance for the Vari-Flex.

Unity for LP Vari-Flex is a sleeveless vacuum suspension system designed to stabilize volume fluctuations and maintain comfortable socket fit throughout the day. For the moderately to high active user with limited build height clearance, Unity for LP Vari-Flex and Seal-In technology combined provide secure suspension, volume management and great foot dynamics without the restricting effect of an external suspension sleeve. Unity adds minimal weight to the prosthesis and does not interfere with the foot module dynamics.





User Information				
Amputation Level:	Transfemoral and Transtibial			
Impact Level:	Low to High			
Maximum Patient Weight:	166kg (365lbs)			







SPLIT TOE



WEATHERPROOF

Foot Information				
Categories:	Size 22-24; Cat. 1-5 / Size 25-30; Cat. 1-9			
Size:	22-30			
Weight of Foot: (Size 27)	0.574kg (20.3oz) w/ Pyramid and Foot Cover			
Build Height: (Size 27)	68mm (2 11/16") w/ Pyramid and Foot Cover			
Heel Height:	10mm (3/8")			
Adapter Options:	Male Pyramid or Lamination Adapter			

Unity System Information				
Maximum Vacuum:	-23inHg (-600mmHg)			
Normal Operating Pressure:	-16-20inHg			
Added System Weight:	130g w/ Pump, Socket Valve and Tube			

ORDERING INFORMATION

FOR COMPLETE FOOT WITH MALE PYRAMID







Unity can be ordered with LP Vari-Flex in the male pyramid, standard heel height configuration. Please select the appropriate Unity Pump Module kit according to foot module size when placing an order and Unity will come preassembled on the foot. For extra convenience and system compatibility, Unity Valve Kits are highly recommended as a means of connecting to the socket.

For liner selection charts and item numbers please refer to the appropriate Iceross Seal-In page.

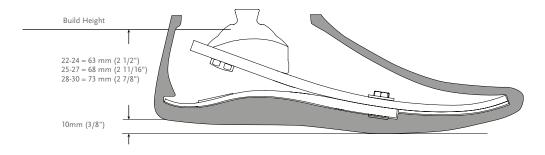
FOR COMPLETE FOOT WITH UNITY



CATEGORY SELECTION CHART

Weight kg	45-52	53-59	60-68	69-77	78-88	89-100	101-116	117-130	131-147	148-166
Weight lbs	99-115	116-130	131-150	151-170	171-194	195-221	222-256	257-287	288-324	325-365
Low Impact Level	1	1	2	3	4	5	6	7	8	9
Moderate Impact Level	1	2	3	4	5	6	7	8	9	N/A
High Impact Level	2	3	4	5	6	7	8	9	N/A	N/A

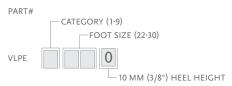
CLEARANCE



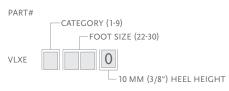
imesNote: LP Vari-Flex with Unity has the same build height as LP Vari-Flex.

KITS

LP VARI-FLEX MALE PYRAMID OPTION



LP VARI-FLEX WITHOUT ADAPTER





Part#	Cat.	Size
VLX00001	1-5	22-24
VLX00002	1-6	25-30
VLX00003	7-9	25-30

Includes:

- Lamination adapter
- Bolts
- Tape sealant
- Loctite

COMPONENTS

HEEL WEDGE KIT

For adjustment of heel stiffness and roll-over characteristics.

Part#	Foot Size
CM150011	22-30

Includes:

- 3 Wedges Adhesive

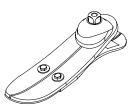
HEEL DIVIDER

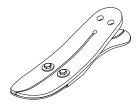
Heel dividers act to separate the edges of a split heel to reduce wear and noise between the composite elements.

Part#	Description
CM140003	Heel Divider

LOCTITE 410 BLACK

Part#	Description
CM160016	Loctite 410 black









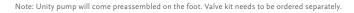
FOOT KITS WITH UNITY

LP VARI-FLEX WITH MALE PYRAMID AND UNITY PUMP



Includes:

- Foot Module
- Unity Pump





UNITY

UNITY KITS

Picture	Part#	Description	Applicable Foot Kits
1	UVL0024	Unity Pump Module VLX 22-24	LP Vari-Flex Std Size 22-24
1	UVL0027	Unity Pump Module VLX 25-27	LP Vari-Flex Std Size 25-27
1	UVL0030	Unity Pump Module VLX 28-30	LP Vari-Flex Std Size 28-30
2	UTT0001	Unity TT Valve Kit	All
3	UTF0001	Unity TF Valve Kit	All
4 UTF0006		Unity TF Tube Kit	All
5 L-544611		Icelock 544 Kit Unity	All











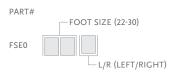
UNITY SPARE COMPONENTS

Part#	Description
UVL00021	Unity VL Components, 22-24
UVL00022	Unity VL Components, 25-30

- Membrane Tube
- Check valves Tube fastener
- Barb fittings Heel pad

COSMETIC FINISHING

FOOT COVER KIT, BEIGE AND BROWN*



Includes:

- Foot Cover
- Flex-Foot Sock
- Foot Cover Attachment

*Please specify when ordering brown covers, add "BR" to the end of the part number.

FLEX-FOOT SOCKS

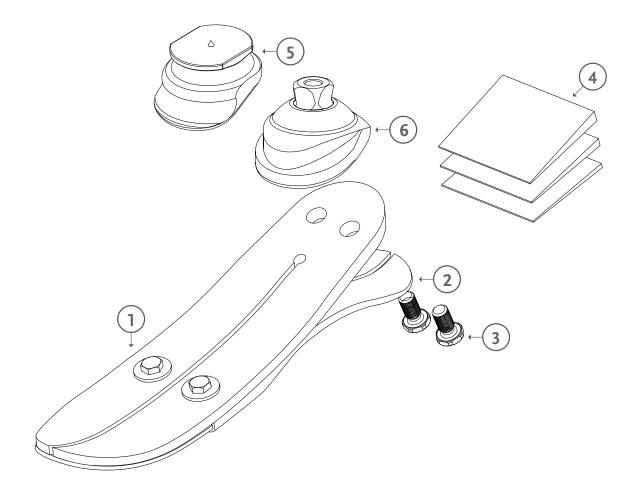
Used to cover the composite foot module to protect the foot and eliminate noise between foot module and foot shell.

Part#	Description	Size	Color
FSEL60001	Black Sock Small 1 pc	22-25	Black
FSEL60002	Black Sock Large 1 pc	26-30	Black
FSEL60001-15	Black Sock Small 15 pc	22-25	Black
FSEL60002-15	Black Sock Large 15 pc	26-30	Black





DIAGRAM



	Description
1	Foot Module
2	Heel
3	Bolts
4	Heel Wedge
5	Lamination Adapter
6	Male Pyramid Adapter

VARI-FLEX® MODULAR™







An extremely light-weight and durable, high energy storage and release foot. The 100% carbon fiber provides the amputees with smooth, continuous motion from heel strike to toe off.

All ages and impact levels will benefit from the unmatched 95% energy storage and return. Durable for active individuals and extremely lightweight for those less active, there is no limit to who this foot can benefit. This foot can be custom ordered for virtually any weight limit.



User Information			
Amputation Level:	Transfemoral and Transtibial		
Impact Level:	Low to High		
Maximum Patient Weight:	166kg (365lbs)*		

^{*166}kg (365lbs) version available for direct lamination as a custom order.



FULL LENGTH

TOE LEVER





SPLIT TOE



ACTIVE TIBIAL PROGRESSION

WATERPROOF

Foot Information			
Categories:	Size 22-24; Cat. 1-6 / Size 25-27; Cat. 1-9 / Size 28-30; Cat. 4-9		
Size:	22-30		
Weight of Foot: (Size 27)	0.779kg (27.5oz) w/ Pyramid and Foot Cover		
Build Height: (Size 27)	188mm (7 3/8") to 383mm (15 1/16") w/ Pyramid and Foot Cover		
Heel Height:	10mm (3/8")*		
Adapter Options:	Male Pyramid or T Connector		

^{*19}mm is a special order

ORDERING INFORMATION

FOR COMPLETE FOOT WITH MALE PYRAMID



FOR COMPLETE FOOT WITH T CONNECTOR

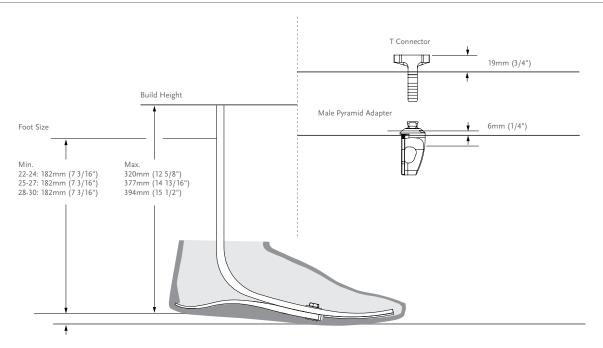


$VARI\text{-}FLEX^{\circledR}\ MODULAR^{\intercal M}$

CATEGORY SELECTION CHART

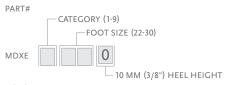
Weight kg	45-52	53-59	60-68	69-77	78-88	89-100	101-116	117-130	131-147	148-166
Weight lbs	99-115	116-130	131-150	151-170	171-194	195-220	221-256	257-287	288-324	325-365
Low Impact Level	1	1	2	3	4	5	6	7	8	9
Moderate Impact Level	1	2	3	4	5	6	7	8	9	Special Order
High Impact Level	2	3	4	5	6	7	8	9	Special Order	Special Order

CLEARANCE

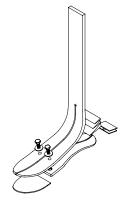


KITS

VARI-FLEX MODULAR KIT



- Foot Module
- Heel Module
- Heel Attachment HardwareHeel Wedges



VARI-FLEX® MODULAR™

STANDARD ADAPTERS

BOLT-ON MALE PYRAMID ADAPTER

Select according to category of foot module being utilized.

Part#	Weight	Cat.	
FFC2210001	175g	6.2oz	1-6
FFC2210002	205g	7.2oz	7-9

Includes:

- Pyramid
- Hardware (M8 or M10 bolts)
- Plastic Bolt Cap
- Loctite

ALUMINUM T KITS

Part#	Weight		Cat.
MDX00020	360g	12.7oz	1-6
MDX00021	360g	12.7oz	7-9

Includes:

- Aluminum T Connector
- Alignment Wedges
- Attachment Bolts
- M6 Bolts, Washers and NutsSpherical and Round Washers
- Abrasive Pads Hex Nuts

ALUMINUM T CONNECTORS

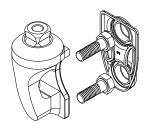
Part#	Weight		Cat.
CM140326	360g	12.7oz	1-6
CM140327	360g	12.7oz	7-9

MODULAR ALIGNMENT ADAPTER

Makes fitting and aligning Vari-Flex Modular quick and easy. After cutting keel to final length, place adapter on keel. Adjust the alignment adapter to the correct height by sliding it on the blade and clamp the adapter to the foot module by tightening the screws. Adjust height as necessary for final alignment. Disconnect the foot module from the prosthesis with the adapter still clamped on to keel. Drill appropriate holes through the drill bushings.

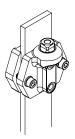
Part#	Weight	
MDE80001	408g	14.4oz

- Aluminum Alignment Adapter
- M8 Bolts Grit









VARI-FLEX® MODULAR™

COMPONENTS

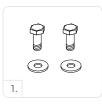
DIRECT LAMINATION KIT

Part#	Description	Cat.
MDX50007	Direct Lamination Kit	10+

- Includes:
 Fiberglass Cloth
 Epoxy

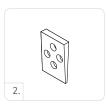
BOLTS

Picture	Part#	Description	Size	Length	Cat.
1	CM150004	Heel Fastener Hardware Kit (Bolts, Washer)	6mm (1/4")	18mm	1-6
1	CM150005	Heel Fastener Hardware Kit (Bolts, Washer)	8mm (5/16")	18mm	7-9



Picture	Part#	Description	Cat.
1	CM 100203	Kit Temporary Slotted Wedge	ALL
2	CM150051	Alignment Wedges/Spacer Block Kit	1-6
2	CM150052	Alignment Wedges/Spacer Block Kit	7-9





$VARI\text{-}FLEX^{\circledR}\ MODULAR^{\intercal M}$

COMPONENTS

HEEL WEDGE KITS

Part#	Foot Size	Cat.
CM150006	22-27	ALL
CM150009	28-30	ALL



Includes:

- 3 Wedges Adhesive

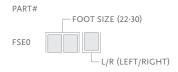
MISCELLANEOUS

Picture	Part#	Description
1	CM140003	Heel Divider
	CM160016	Loctite 410 black
	CM150012	Kit 3oz Potting Epoxy



COSMETIC FINISHING

FOOT COVER KIT, BEIGE AND BROWN*



Includes:

- Foot Cover
- Flex-Foot Sock
- Foot Cover Attachment

*Please specify when ordering brown covers, add "BR" to the end of the part number.

FLEX-FOOT SOCKS

Used to cover the composite foot module to protect the foot and eliminate noise between foot module and foot shell.

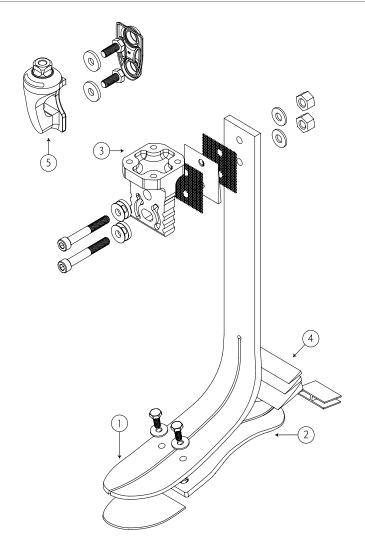
Part#		Description	Size	Color
	FSEL60001	Black Sock Small 1 pc	22-25	Black
	FSEL60002	Black Sock Large 1 pc	26-30	Black
	FSEL60001-15	Black Sock Small 15 pc	22-25	Black
	FSEL60002-15	Black Sock Large 15 pc	26-30	Black





VARI-FLEX® MODULAR™

DIAGRAM



	Description
1	Foot Module
2	Heel
3	T Adapter
4	Wedge Kit
5	Bolt-On Male Pyramid







Re-Flex Rotate is a robust, high performance foot allowing users to enjoy daily living, work and leisure with the comfort and confidence to reach their full potential.

Meeting challenging requirements of the active user by combining optimal shock absorption, dynamic energy return and comfort, the Re-Flex Rotate is one of a kind. Featuring a sleek profile and maintenance free design it is the first choice for active users requiring high performance, comfortable everyday foot.

The torsion cell reduces both rotary forces on the knee joint and shear forces on the residual limb. An integrated torsion cell allows rotational yield designed to protect the residual limb and knee joint. Shock absorption via titanium coil spring reduces impact subjected to the body while enhancing both control and comfort during walking and other activities.

The Unity vacuum suspension system is available as an addition to the Re-Flex Rotate™ foot module. Unity in combination with Iceross Seal-In technology provides elevated vacuum in the socket during ambulation, without the restricting effect of an external sealing sleeve. Unity adds minimal weight to the existing prosthesis and does not interfere with the superior function of Re-Flex foot and shock modules.



User Information	
Amputation Level:	Transfemoral and Transtibial
Impact Level:	Low to High
Maximum Patient Weight:	147kg (324lbs)









ACTIVE TIBIAL VERTICAL:
PROGRESSION PYLO

VERTICAL SHOCK PYLON

ROTATION

WEATHERPROOF



FULL LENGTH



SPLIT TOE

Foot Information	
Categories:	1-8
Sizes:	22-30
Weight of Foot: (Size 27)	1.105kg (39oz) w/ Pyramid and Foot Cover
Build Height Standard: (Size 27)	216-265mm (8 4/8" - 10 7/16") w/ Male Pyramid and Foot Cover
Build Height Tall: (Size 27)	267-319mm (10 4/8" - 12 9/16") w/ Male Pyramid and Foot Cover
Heel Height:	10mm (3/8"), 19mm (3/4") available on special order
Adapter Options:	Male or Female Pyramid

Unity System Information	
Maximum Vacuum:	-23inHg (-600mmHg)
Normal Operating Pressure:	-16-20inHg
Added System Weight:	130g w/ Pump, Socket Valve and Tube

WWW.OSSUR.COM



ORDERING INFORMATION

FOR COMPLETE FOOT WITH MALE PYRAMID*



FOR COMPLETE FOOT WITH FEMALE PYRAMID*



Unity can be ordered with Re-Flex Rotate in the standard foot module height. Please select the appropriate Unity Pump Module kit according to foot module size when placing an order and Unity will come preassembled on the foot. For extra convenience and system compatibility, Unity Valve Kits are highly recommended as a means of connecting to the socket.

For liner selection and item numbers please refer to Iceross Seal-In V and Seal-In® X TF pages.

FOR COMPLETE FOOT WITH UNITY



^{*}Foot module also available in tall profile

CATEGORY SELECTION CHART

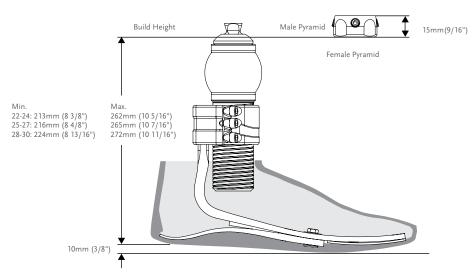
Weight kg	45-52	53-59	60-68	69-77	78-88	89-100	101-116	117-130	131-147
Weight lbs	99-115	116-130	131-150	151-170	171-194	195-220	221-256	257-287	288-324
Low Impact	Category								
Size 22-24	1	1	2	3	4	5	N/A	N/A	N/A
Size 25-27	1	1	2	3	4	5	6	7	8
Size 28-30	3	3	3	3	4	5	6	7	8
Moderate In	npact Category								
Size 22-24	1	2	3	4	5	N/A	N/A	N/A	N/A
Size 25-27	1	2	3	4	5	6	7	8	N/A
Size 28-30	3	3	3	4	5	6	7	8	N/A
High Impact Category									
Size 22-24	2	3	4	5	N/A	N/A	N/A	N/A	N/A
Size 25-27	2	3	4	5	6	7	8	N/A	N/A
Size 28-30	3	3	4	5	6	7	8	N/A	N/A

209

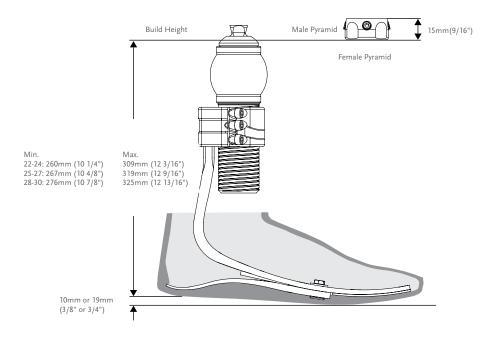
WWWWWO9SSURFCOOM

CLEARANCE

RE-FLEX ROTATE STANDARD FOOT MODULE



RE-FLEX ROTATE TALL FOOT MODULE



210

WWW.OSSUR.COM

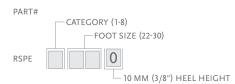
^{*}Note: Re-Flex Rotate with Unity has the same build height as Re-Flex Rotate.



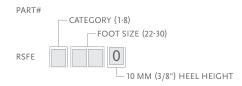
KITS

STANDARD PROFILE WITH SHOCK

MALE PYRAMID ATTACHMENT

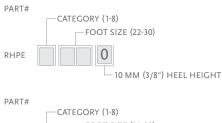


FEMALE PYRAMID ATTACHMENT



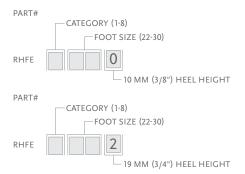
TALL PROFILE WITH SHOCK

MALE PYRAMID ATTACHMENT





FEMALE PYRAMID ATTACHMENT

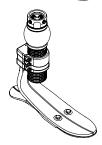


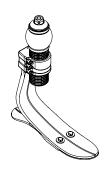
Includes: Shock Kit Includes:

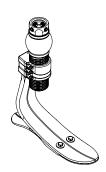
- Foot Kit Male/Female Pyramid Shock Module
- Shock Kit
 Loctite (Female)
- Heel Wedges

Note: Solid toe is a special order.



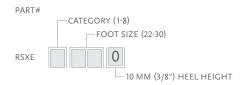


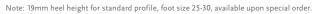




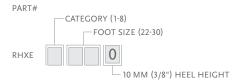
KITS


STANDARD PROFILE WITHOUT SHOCK





TALL PROFILE WITHOUT SHOCK





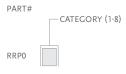
Includes:

• Foot Kit

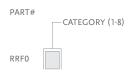
Note: Solid toe is a special order.

SHOCK KITS

ROTATE MALE SHOCK KIT



ROTATE FEMALE SHOCK KIT







WWW.OSSUR.COM

212



COMPONENTS

HEEL WEDGE KITS

Tall and Standard	Profile Foot Module	Foot Size	Cat.
CM150011		22-30	ALL

Includes:

- 3 Wedges
- Adhesive

Part#	Description
CM 160025	Loctite 243

ATTACHMENT CLAMP SCREW

Part#	Description
CM 130140	M6 16MM Attachment Clamp Screw

TOOLS

TORQUE WRENCH

Part#	Description
FFC7980001	Torque Wrench 3Nm Preset



FOOT KITS WITH UNITY

RE-FLEX ROTATE™ STANDARD PROFILE

MALE PYRAMID ATTACHMENT WITH UNITY PUMP



RE-FLEX ROTATE™ STANDARD PROFILE

FEMALE PYRAMID ATTACHMENT WITH UNITY PUMP





Note: Unity pump will come preassembled on the foot. Valve kit needs to be ordered separately.





UNITY

UNITY KITS

Picture	Part#	Description	Applicable Foot Kits
1	URS0024	Unity Pump Module RSX 22-24	Re-Flex Std Size 22-24
1	URS0027	Unity Pump Module RSX 25-27	Re-Flex Std Size 25-27
1	URS0030	Unity Pump Module RSX 28-30	Re-Flex Std Size 28-30
2	UTT0001	Unity TT Valve Kit	All
3	UTF0001	Unity TF Valve Kit	All
4	UTF0006	Unity TF Tube Kit	All
5	L-544611	Icelock 544 Kit Unity	All











UNITY SPARE COMPONENTS

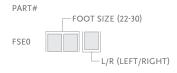
Part#	Description
URS00021	Unity RS Components, 22-24
URS00022	Unity RS Components, 25-30

Includes:

- MembraneTubeCheck valvesTube fastener
- Barb fittings Heel pad

COSMETIC FINISHING

FOOT COVER KIT, BEIGE AND BROWN*



Includes:

- Foot Cover
- Flex-Foot Sock
- Foot Cover Attachment

*Please specify when ordering brown covers, add "BR" to the end of the part number.



COSMETIC FINISHING

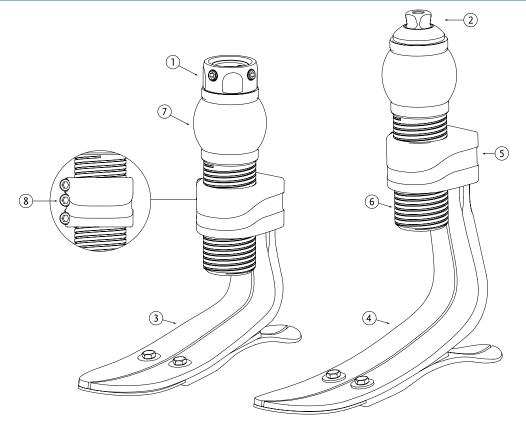
SPECTRA SOCKS

Used to cover the composite foot module to protect the foot and eliminate noise between foot module and foot shell.

Part#	Description	Size	Color
FSEL60001	Black Sock Small 1 pc	22-25	Black
FSEL60002	Black Sock Large 1 pc	26-30	Black
FSEL60001-15	Black Sock Small 15 pc	22-25	Black
FSEL60002-15	Black Sock Large 15 pc	26-30	Black



DIAGRAM



	Description
1	Female Pyramid
2	Male Pyramid
3	Standard Foot Kit
4	Tall Foot Kit
5	Fixed Attachment
6	Threaded Outer Tube
7	Polyurethane Torsion Cell
8	Attachment Clamp Screws







Re-Flex Shock offers the best vertical shock absorption of all the Össur mechanical feet. With dynamic energy return and all around responsiveness the foot is a great choice for active users.

The composite spring in front provides optimal shock absorption that reduces impact subjected to the body. Enhancing both control and comfort during walking and other activities.

The Unity vacuum suspension system is available as an addition to the Re-Flex Shock™ foot module. Unity in combination with Iceross Seal-In technology provides elevated vacuum in the socket during ambulation, without the restricting effect of an external sealing sleeve. Unity adds minimal weight to the existing prosthesis and does not interfere with the superior function of Re-Flex foot and shock modules.



User Information	
Amputation Level:	Transfemoral and Transtibial
Impact Level:	Low to High
Maximum Patient Weight:	166kg (365lbs)



WEATHERPROOF





PROGRESSION





VERTICAL SHO PYLON



SPLIT TOE

Foot Information	
Categories:	1-9
Sizes:	22-30
Weight of Foot: (Size 27)	1.076kg (38oz) w/ foot cover and sock
Build Height Standard: (Size 27)	210-238mm (8 1/4" - 9 3/8") w/ Foot Cover and Male Pyramid
Build Height Tall: (Size 27)	255-288mm (10 1/4" - 11 1/2") w/ Foot Cover and Male Pyramid
Heel Height:	10mm (3/8"), 19mm (3/4") available on special order
Adapter:	Male Pyramid

Unity System Information		
Maximum Vacuum:	-23inHg (-600mmHg)	
Normal Operating Pressure:	-16-20inHg	
Added System Weight:	130g w/ Pump, Socket Valve and Tube	

WWW.OSSUR.COM

ORDERING INFORMATION

FOR COMPLETE FOOT*



Unity can be ordered with Re-Flex Shock in the standard foot module height. Please select the appropriate Unity Pump Module kit according to foot module size when placing an order and Unity will come preassembled on the foot. For extra convenience and system compatibility, Unity Valve Kits are highly recommended as a means of connecting to the socket.

For liner selection and item numbers please refer to Iceross Seal-In V and Seal-In $^{\rm @}$ X TF pages.

FOR COMPLETE FOOT WITH UNITY



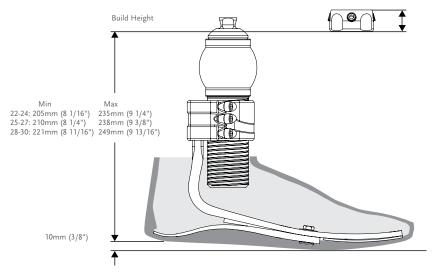
^{*}Foot module also available in tall profile

CATEGORY SELECTION CHART

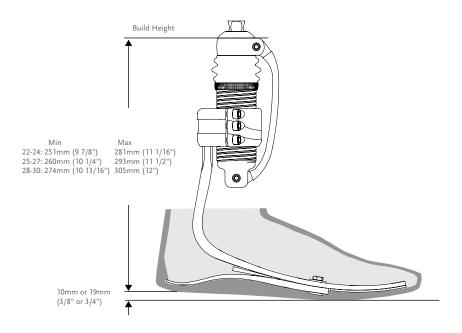
Weight kg	45-52	53-59	60-68	69-77	78-88	89-100	101-116	117-130	131-147	148-166
Weight lbs	99-115	116-130	131-150	151-170	171-194	195-220	221-256	257-287	288-324	325-366
Low Impact	Category									
Size 22-24	1	1	2	3	4	5	6	N/A	N/A	N/A
Size 25-27	1	1	2	3	4	5	6	7	8	9
Size 28-30	3	3	3	3	4	5	6	7	8	9
Moderate Impact Category										
Size 22-24	1	2	3	4	5	6	N/A	N/A	N/A	N/A
Size 25-27	1	2	3	4	5	6	7	8	9	N/A
Size 28-30	3	3	3	4	5	6	7	8	9	N/A
High Impact Category										
Size 22-24	2	3	4	5	6	N/A	N/A	N/A	N/A	N/A
Size 25-27	2	3	4	5	6	7	8	9	N/A	N/A
Size 28-30	3	3	4	5	6	7	8	9	N/A	N/A

CLEARANCE

RE-FLEX SHOCK STANDARD FOOT MODULE



RE-FLEX SHOCK TALL FOOT MODULE



218

WWW.OSSUR.COM

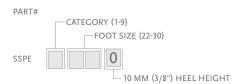
 $^{{\}bf *Note: Re-Flex \ Shock \ with \ Unity \ has \ the \ same \ build \ height \ as \ Re-Flex \ Shock.}$



KITS

STANDARD PROFILE WITH SHOCK

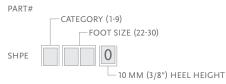
MALE PYRAMID ATTACHMENT





TALL PROFILE WITH SHOCK

MALE PYRAMID ATTACHMENT







• Foot Module

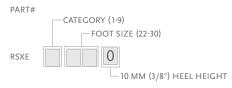
Includes:

- Male Pyramid Shock Module
- Shock Module with Carbon Front Spring Loctite

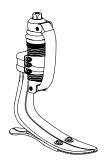
· Heel Wedges

Note: Solid toe is a special order.

STANDARD PROFILE WITHOUT SHOCK



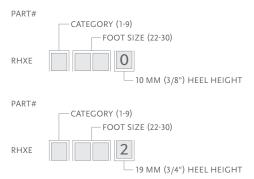
Note: 19mm heel height for standard profile, foot size 25-30, available upon special order.





KITS

TALL PROFILE WITHOUT SHOCK





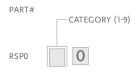
Includes:

• Foot Kit

Note: Solid toe is a special order.

SHOCK KITS







COMPONENTS

HEEL WEDGE KITS

Tall and Standard Profile Foot Module	Foot Size	Cat.
CM150011	22-30	ALL

Includes:

- 3 Wedges Adhesive

Part#	Description
CM 160025	Loctite 243





COMPONENTS

FRONT SPRINGS

Part#	Cat.
RSS44001	1
RSS44002	2
RSS44003	3
RSS44004	4
RSS44005	5
RSS44006	6
RSS44007	7
RSS44008	8



- Includes:
 Front Spring
 2 Pins

BUSHING KIT

Part#	Description
RSS00001	Bushing Kit

Includes:

- 4 Bushings2 Pins

LOWER RING

Part#	Description
RSS40011	Re-Flex Shock Bellow
RSS40012	Re-Flex Shock Collar

TOOLS

TORQUE WRENCH

Part#	Description
FFC7980001	Torque Wrench 3Nm Preset



FOOT KITS WITH UNITY

RE-FLEX SHOCK™ STANDARD PROFILE WITH UNITY PUMP

MALE PYRAMID ATTACHMENT





Caution: Due to restricted space with the Re-Flex Shock shock module and Unity, SSPE* kits allow for only 2 full turns of downwards adjustment from the tallest setting. Re-Flex Rotate modules can be set to any height within their designed limits.

Note: Unity pump will come preassembled on the foot. Valve kit needs to be ordered separately.

UNITY

UNITY KITS

Picture	Part#	Description	Applicable Foot Kits
1	URS0024	Unity Pump Module RSX 22-24	Re-Flex Std Size 22-24
1	URS0027	Unity Pump Module RSX 25-27	Re-Flex Std Size 25-27
1	URS0030	Unity Pump Module RSX 28-30	Re-Flex Std Size 28-30
2	UTT0001	Unity TT Valve Kit	All
3	UTF0001	Unity TF Valve Kit	All
4	UTF0006	Unity TF Tube Kit	All
5	L-544611	Icelock 544 Kit Unity	All











SPARE COMPONENTS

Part#	Description
URS00021	Unity RS Components, 22-24
URS00022	Unity RS Components, 25-30

Includes:

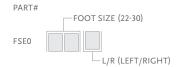
MembraneCheck valvesBarb fittingsHeel pad





COSMETIC FINISHING

FOOT COVER KIT, BEIGE AND BROWN*





Includes:

- Foot Cover
- Flex-Foot Sock
- Foot Cover Attachment

*Please specify when ordering brown covers, add "BR" to the end of the part number.

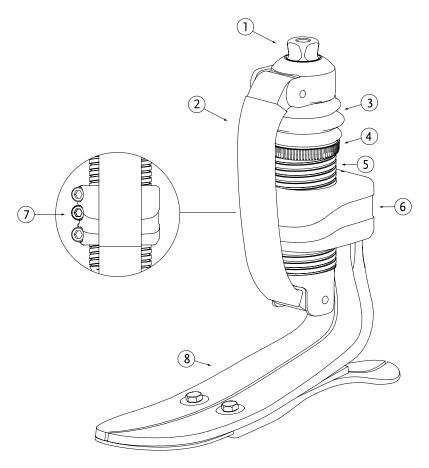
FLEX-FOOT SOCKS

Used to cover the composite foot module to protect the foot and eliminate noise between foot module and foot shell.

Part#	Description	Size	Color
FSEL60001	Black Sock Small 1 pc	22-25	Black
FSEL60002	Black Sock Large 1 pc	26-30	Black
FSEL60001-15	Black Sock Small 15 pc	22-25	Black
FSEL60002-15	Black Sock Large 15 pc	26-30	Black



DIAGRAM



	Description
1	Male Pyramid
2	Front Spring
3	Bellow
4	Collar
5	Threaded Outer Tube
6 Fixed Attachment Clamp	
7	Attachment Clamp Screws
8	Foot Module

224

WWW.OSSUR.COM





Cheetah Xplore is a unique crossover foot prosthesis inspired by the original Cheetah design. Although primarily designed for everyday use, Cheetah Xplore allows the user to engage in various sports and activities. The foot combines high energy return and dynamic pushoff with increased balance and stability, supporting amputees with an active lifestyle.



User Information				
Amputation Level:	Transfemoral and Transtibial			
Impact Level:	Moderate to Extreme			
Maximum Patient Weight:	147kg (324lbs)			









FULL LENGTH TOE LEVER

ACTIVE TIBIAL PROGRESSION

WATERPROOF

SPLIT TOF

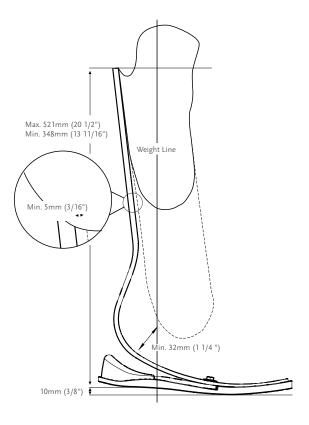
Foot Information	Foot Information				
Categories:	1-9				
Sizes:	One Size Per Category				
Weight of Foot (Cat. 5):	0.646kg (22.8oz)				
Build Height:	Max. height of the posterior brim: 521mm (20 1/2") Min. height of the posterior brim: 348mm (13 11/16") Min. clearance from the socket to the foot: 32mm (1 1/4")				
Adapter Options:	Lamination Connector				

Note: When the foot is directly laminated onto the socket the device is waterproof: A waterproof device allows use in a wet and/or humid environment and temporary (<30 mins.) submersion of up to 1m in fresh water. Exposure to fresh water under these circumstances shall have no harmful effect. Dry thoroughly after contact with fresh water. Fresh water: Includes tap water. Excludes salt and chlorinated water. The components used with the foot need to be waterproof as well.

CATEGORY SELECTION CHART

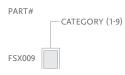
Weight kg	45-52	53-59	60-68	69-77	78-88	89-100	101-116	117-130	131-147
Weight lbs	97-115	116-130	131-150	151-170	171-194	195-221	222-256	257-287	288-324
Moderate Impact Level	1	2	3	4	5	6	7	8	9
High Impact Level	2	3	4	5	6	7	8	9	N/A

CLEARANCE WITH DIRECT LAMINATION



KITS

CHEETAH XPLORE KIT*



Includes:

- Foot Module
- Foam Heel Counter
- Foam Sole
- +Pluseries Adhesives 220 ml Composite 1 Minute

*Cheetah Xplore comes with +Pluseries composite 1 minute adhesive. The +Pluseries adhesive dispenser needs to be ordered separately. The Lamination connector may also be ordered separately with Cheetah Xplore.



KITS

ATTACHMENT BOLT FOR LAMINATION CONNECTOR

Part#	Description	Size	Cat.
CM 130218	Attachment Bolt for Lamination Connector	5/16"-24 x 1 1/2"	1-6
CM 130213	Attachment Bolt for Lamination Connector	3/8"-24 x 1 3/4"	7-9



HARDWARE KIT FOR T CONNECTORS

Part#	Length		Weight		Size	Cat.
CM 100054	8mm	5/16"	108g	3.8oz	x 2-1/2"	1-6
CM 100055	10mm	3/8"	144g	5oz	x 2-1/2"	7-9



Includes:

- Bolts
- Nuts
- Spherical WasherFlat Washer

ALIGNMENT WEDGES

Part#	Description	Cat.
CM 140502	Alignment Wedges 2°	ALL
CM140505	Alignment Wedges 4°	ALL
CM140508	Alignment Wedges 6°	ALL
CM140511	Alignment Wedges 8°	ALL



HEEL WEDGE KIT

For adjustment of heel stiffness and roll-over characteristics.

Part#	Foot Size	
CM 150011	22-30	



Includes:

- 3 Wedges
- Adhesive

LAMINATION CONNECTOR KIT

Part#	Description	Cat.
FSX50009	Lamination Connector	1-9

Includes:

- Connector
- Connector
 Alignment Wedges (2°, 4°, 6°, 8°)
 Attachment Hardware
 Lamination Kit

TOOLS

+PLUSERIES DISPENSER

Part#	Description
FSX80016	+Pluseries 220 ml Dispenser

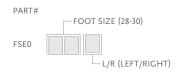
+PLUSERIES ADHESIVE

Part#	Description
FSX80015	+Pluseries Adhesive 220 ml - Composite 1 Minute
FSX80017	+Pluseries Mixing Nozzle Includes: 6 Mixing Nozzles



COSMETIC FINISHING

FOOT COVER KIT, BEIGE AND BROWN*





Includes:

- Foot Cover
- Flex-Foot Sock
- Foot Cover Attachment

FLEX-FOOT SOCKS

Used to cover the composite foot module to protect the foot and eliminate noise between foot module and foot shell.

Part#	Description	Size	Color
FSEL60002	Black Sock Large 1 pc	26-30	Black
FSEL60002-15	Black Sock Large 15 pc	26-30	Black

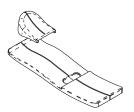


FOAM HEEL COUNTER AND SOLE

Part#
FSX60001

Includes:

- Foam Heel CounterFoam Sole



^{*}Please specify when ordering brown covers, add "BR" to the end of the part number.







Extremely low build height with a Carbon- $X^{\scriptsize{\circledR}}$ Active Heel and alignment options.

The Flex-Symes foot design is a carbon foot module connected to an actively deflecting carbon heel. The improved alignment adapter now offers angulation and adjustments in ML / AP planes.

Flex-Symes is specifically designed for people with symes and pyrogoff amputations or transtibial users with long residual limbs.

User Information	
Amputation Level:	Ankle Disarticulation
Impact Level:	Low to High
Maximum Patient Weight:	166kg (365lbs)







FULL LENGTH TOE LEVER

SPLIT TOE

WATERPROOF



Foot Information			
Categories:	Size 22-24; Cat. 1-6 / Size 27-30; Cat. 1-9		
Sizes:	22-30		
Weight of Foot: (Size 27)	0.528kg (18.6oz) w/ Foot Cover		
Build Height: (Size 27)	60mm (2 3/8") w/ Foot Cover		
Heel Height:	10mm (3/8")		
Adapter Options:	Direct Lamination Adapter		

ORDERING INFORMATION

FOR COMPLETE FOOT WITH SOCKET ADAPTER



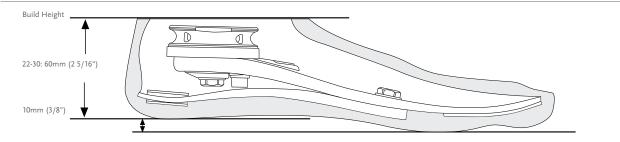
FOR COMPLETE FOOT WITHOUT ADAPTER



CATEGORY SELECTION CHART


Weight kg	45-52	53-59	60-68	69-77	78-88	89-100	101-116	117-130	131-147	148-166
Weight lbs	97-115	116-130	131-150	151-170	171-194	195-220	221-256	257-287	288-324	325-356
Low Impact Level	1	1	2	3	4	5	6	7	8	9
Moderate Impact Level	1	2	3	4	5	6	7	8	9	N/A
High Impact Level	2	3	4	5	6	7	8	9	N/A	N/A

CLEARANCE



KITS

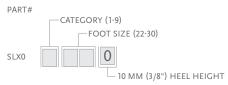
FLEX-SYMES WITH SOCKET ADAPTER



Includes:

- Carbon foot module with heel
- 2 Circular alignment wedges
- 2 Alignment pins
- 1 Anti-rotation bolt
- Washer
- Loctite 410
- Epoxy potting
- Socket adapter

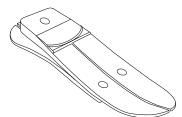
FLEX-SYMES WITHOUT ADAPTER



Includes:


- Carbon foot module with heel
- 2 Circular alignment wedges
- 2 Alignment pins 1 Anti-rotation bolt
- Washer
- Loctite 410
- Epoxy potting

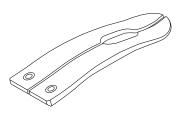
Note: Solid toe is a special order.



COMPONENTS

HEEL MODULE





COMPONENTS

ALIGNMENT DISC KIT

Part#	Foot Size	Cat.
SLP30001	22-24	1-6
SLP30002	25-27	1-6
SLP30003	28-30	1-6
SLP30004	25-27	7-9
SLP30005	28-30	7-9



LAMINATION KIT

Part#	Foot Size	Cat.
SLP30011	22-24	1-6
SLP30012	25-27	1-6
SLP30013	28-30	1-6
SLP30014	25-27	7-9
SLP30015	28-30	7-9

Includes:

- 2 Circular alignment wedges2 Alignment pins1 Anti rotation bolt

- Washer
- Loctite 410

- Includes:
 Socket adapter with insert
 Epoxy potting

SOCKET ADAPTER WITH INSERT

Part#	Cat.	Foot Size
SLX50001	1-6	22-24
SLX50002	1-6	25-27
SLX50003	1-6	28-30
SLX50004	7-9	25-27
SLX50005	7-9	28-30



HEEL FASTENER HARDWARE KIT

Part#	Length		Size		Cat.
CM150004	18mm	11/16"	6mm	1/4"	1-6
CM 150005	18mm	11/16"	8mm	5/16"	7-9



- Includes:
 Bolt
 Washer

CENTRAL BOLTS

Part#	Foot Size	Bolt Size	Cat.
SLX30021	22-27	M12	1-6
SLX30022	25-27	M14	7-9
SLX30022	28-30	M14	1-6
SLX30023	28-30	M16	7-9



ANTI-ROTATION BOLT KIT

Part#	Foot Size	Bolt Size
SLX30005	22-27	M6
SLX30007	28-30	M8



Includes:

- Bolt
- Washer

HEEL WEDGE KIT

Includes:
• 3 Wedges
• Adhesive

Part#	Foot Size	Cat.
CM150011	22-30	1-9

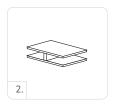




231

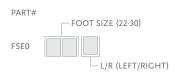
Picture	Part#	Description
1	SLX30006	Alignment Pin
2	CM 140003	Heel Divider
	CM 160009	Potting Epoxy





COSMETIC FINISHING

FOOT COVER KIT, BEIGE AND BROWN*



Includes:

- Foot Cover*
- Attachment Plate
- Flex Foot Sock

FLEX-FOOT SOCKS

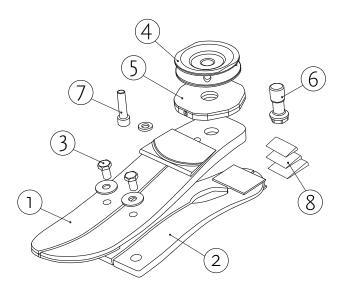
Used to cover the composite foot module to protect the foot and eliminate noise between foot module and foot shell.

Part#	Description	Size	Color
FSEL60001	Black Sock Small 1 pc	22-25	Black
FSEL60002	Black Sock Large 1 pc 26-30		Black
FSEL60001-15	Black Sock Small 15 pc 22-25 Blac		Black
FSEL60002-15	Black Sock Large 15 pc 26-30		Black





DIAGRAM



	Description		Description
1	Foot Module	5	Alignment Disc Kit
2	Heel	6	Central Bolt
3	3 Heel Fastener Hardware Kit		Anti-Rotation Bolt Kit
4	Socket Adapter	8	Heel Wedge Kit

^{*}Please specify when ordering brown covers add "BR" to the part#.

CHOPART







This 100% carbon keel is designed to be a flexible and durable solution for the longest amputation levels and partial foot prostheses.

Includes a 10mm heel height for compatibility with standard Flex-Foot shells and low-heel shoes.

Chopart is specifically designed for people with chopart amputations as well as lisfranc, pirogoff, boyd and partial foot prostheses.

User Information					
Amputation Level:	Transtibial Amputees Lisfranc, Pirogoff, Boyd and Partial Foot Amputees				
Impact Level:	Low to High				
Maximum Patient Weight:	147kg (324lbs)				



Foot Information	
Categories:	1-8
Sizes:	22-30
Weight of Foot: (Size 27)	94g (3.3oz)
Build Height: (Size 27)	6mm (1/4")





FULL LENGTH TOE LEVER

WATERPROOF

ORDERING INFORMATION

FOR COMPLETE FOOT



CATEGORY SELECTION CHART

Weight kg	45-52	53-59	60-68	69-77	78-88	89-100	101-116	117-130	131-147
Weight lbs	97-115	116-130	131-150	151-170	171-194	195-220	221-256	257-287	288-324
Low Impact Level	1	1	2	3	4	5	6	7	8
Moderate Impact Level	1	2	3	4	5	6	7	8	Special Order
High Impact Level	2	3	4	5	6	7	8	Special Order	Special Order

Chopart foot plates are a standard order in the following sizes and categories:

Sizes 22-24 in categories 1-5

Sizes 25-26 in categories 2-6

Sizes 27-28 in categories 3-7

Sizes 29-30 in categories 4-8

For information on special or custom orders, please contact your local Össur representative.

CHOPART

CLEARANCE



COMPONENTS

COMPLETE FABRICATION KIT



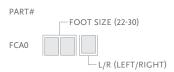


- Carbon Fiber Foot Plate
- Carbon Fiber cloth
 Epoxy
- Crepe soling material



COSMETIC FINISHING

FOOT COVER KIT, BEIGE AND BROWN*



Includes:

- Foot Cover*
- Attachment Plate
- Flex Foot Sock

 $\ensuremath{^{\star}\text{Please}}$ specify when ordering brown covers add "BR" to the part#.

Part#	Description	Size
FCX63006	Flex-Foot Sock	23-25
FCX63007	Flex-Foot Sock	26-30





CHOPART ACCESSORIES

SHOE HORN

Especially designed for Flex-Foot feet, this shoe horn makes donning and doffing foot shells fast and easy.

Part#	Description
CM 100068	Shoe Horn

DUAL DENSITY SHIN FAIRING

The Dual Density Shin Fairing allows the range of motion in the ankle section to be maximized without compromising the integrity of the foam where it is attached to the foot cover.

Part#	Size	
FCX0002	One Size	

Includes:

- Flexible section at ankle
- Fire retardant





SKINERGY™ PLUS - SPLIT TOE FRONT

Protective silicone cover with split toe front for a sophisticated below knee prosthesis. The silicone protective cover Skinergy PLUS is for use with below-knee prostheses. The wash-and-wear cover protects the cosmesis of the below-knee prosthesis and is available in 19 different shades, two different below-knee prosthesis circumference sizes, and in foot sizes 22 to 30 cm. Skinergy PLUS is characterised by its extra textile backing for additional durability and flexibility in fabrication. This backing functions particularly reliably at exposed areas (e.g. at the heel).

Size In	Size Information							
Side	Foot size	Calf Circumference	Colour E2	Coloure E4	Other Colours			
	22–23	28–35cm	M845002	M845004	Special order			
	22–23	32–40cm	M845012	M845014	Special order			
	24–25	31–39cm	M845202	M845204	Special order			
Left	24–25	35–44cm	M845212	M845214	Special order			
Lett	26–27	32–40cm	M845402	M845404	Special order			
	26–27	37–46cm	M845412	M845414	Special order			
	28–30	34–42,5cm	M845602	M845604	Special order			
	28–30	39–49cm	M845612	M845614	Special order			
	22–23	28–35cm	M845102	M845104	Special order			
	22–23	32–40cm	M845112	M845114	Special order			
	24–25	31–39cm	M845302	M845304	Special order			
Right	24–25	35–44cm	M845312	M845314	Special order			
	26–27	37–46cm	M845512	M845514	Special order			
	28–30	34–42,5cm	M845702	M845704	Special order			
	28–30	39–49cm	M845712	M845714	Special order			

SELECTING THE PRODUCT

Select the silicone protective cover as follows:

- Choose: split or solid toe
- Determine foot size and side
- Measure the C circumference of the calf (at the widest point) or at the appropriate position on the below-knee socket
- Decide on the colour using the Skinergy PLUS colour fan Art. No. 70.209.

SKINERGY PLUS IS ONLY AVAILABLE IN THE FOLLOWING COUNTRIES: Austria, Germany, Belgium, Italy, Switzerland, Slovakia, Luxembourg, Spain, Moldavia, Georgia Morocco, Ceuta & Melilla, Panama, Costa Rica, Honduras, Chile, Argentina,



SPECIAL ORDERS

If you are choosing a colour which is not standard (colour 2 or 4 are standard) please be informed that we need 3-4 weeks for delivery. This special orders are manufactured on order and not for stock!

SKINERGY™ PLUS - CLOSED TOE FRONT

Protective silicone cover with solid toe front for a sophisticated below knee prosthesis. The silicone protective cover Skinergy PLUS is for use with below-knee prostheses. The wash-and-wear cover protects the cosmesis of the below-knee prosthesis and is available in 19 different shades, two different below-knee prosthesis circumference sizes, and in foot sizes 22 to 30 cm. Skinergy PLUS is characterised by its extra textile backing for additional durability and flexibility in fabrication. This backing functions particularly reliably at exposed areas (e.g. at the heel).

Size Information							
Side	Foot size	Calf Circumference	Colour E2	Coloure E4	Other Colours		
	22–23	28–35cm	M846002	M846004	Special order		
	22–23	32–40cm	M846012	M846014	Special order		
	24–25	31–39cm	M846202	M846204	Special order		
Left	24–25	35–44cm	M846212	M846214	Special order		
Lеπ	26–27	32–40cm	M846402	M846404	Special order		
	26–27	37–46cm	M846412	M846414	Special order		
	28–30	34–42,5cm	M846602	M846604	Special order		
	28–30	39–49cm	M846612	M846614	Special order		
	22–23	28–35cm	M846102	M846104	Special order		
	22–23	32–40cm	M846112	M846114	Special order		
	24–25	31–39cm	M846302	M846304	Special order		
Right	24–25	35–44cm	M846312	M846314	Special order		
	26–27	37–46cm	M846512	M846514	Special order		
	28–30	34–42,5cm	M846702	M846704	Special order		
	28–30	39–49cm	M846712	M846714	Special order		

SELECTING THE PRODUCT

Select the silicone protective cover as follows:

- Choose: split or solid toe
- Determine foot size and side
- Measure the C circumference of the calf (at the widest point) or at the appropriate position on the below-knee socket
- Decide on the colour using the Skinergy PLUS colour fan Art. No. 70.209.

Ceuta & Melilla, Panama, Costa Rica, Honduras, Chile, Argentina,





SPECIAL ORDERS

If you are choosing a colour which is not standard (colour 2 or 4 are standard) please be informed that we need 3-4 weeks for delivery. This special orders are manufactured on order and not for stock!

UNITY® SPARE PARTS

VALVE CORE

Picture	Part#	Description
1	UTT0005	Unity TT Valve Core
2	UTF0006	Unity Tube Kit for TF





PUMPS

PROPRIO FOOT PUMPS

Part#	Description
UPR00012	Unity PR Spare Pump 25-27
UPR00013	Unity PR Spare Pump 28-30

Includes:

- Frame
- Tube
- Membrane
- Tube fastener
- Check valvesHeel padBarb fittings



RE-FLEX PUMPS

Part#	Description
URS00011	Unity RS Spare Pump 22-24
URS00012	Unity RS Spare Pump 25-27
URS00013	Unity RS Spare Pump 28-30

Includes:

- Frame
- Tube
- Membrane
- Tube fastener
- Check valves Heel pad
- Barb fittings



VARI-FLEX PUMPS

Part#	Description
UVF00011	Unity VF Spare Pump 22-24
UVF00012	Unity VF Spare Pump 25-27
UVF00013	Unity VF Spare Pump 28-30

Includes:

- Frame
- Tube
- Membrane Tube fastener
- Check valves Heel pad
- Barb fittings
- Barb fittings



LP VARI-FLEX PUMPS

Part#	Description
UVL00011	Unity VL Spare Pump 22-24
UVL00012	Unity VL Spare Pump 25-27
UVL00013	Unity VL Spare Pump 28-30

Includes:

- Frame
- Tube
- Membrane
- Tube fastener
- Check valvesBarb fittings
- Check valves Heel pad



ÖSSUR SPORT SOLUTIONS











CHEETAH® KNEE







The Cheetah Knee is a lightweight polycentric knee with 3-phase hydraulic swing control, specifically designed for rapid flexion and extension for running and sprinting. The polycentric design offers good stability in stance, allowing for controlled deceleration enabling users to participate in a wide range of sports activities. Although not specifically designed for walking, Cheetah Knee's 4-bar geometry makes it possible to walk and easily transition from walking to jogging and/or running.

- Polycentric knee, designed for high activity such as jogging, running and sprinting
- 4-bar geometry for increased stability in stance
- Hydraulic swing control to support rapid flexion and extension
- Soft extension bumper
- Short knee center to top distance, useful for long transfemoral limbs or knee disarticulation
- · Male pyramid distal connection for easy alignment

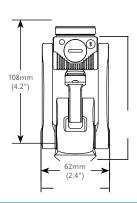


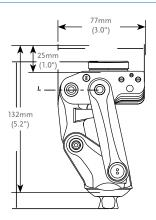




Product Information:			
Build Height:	108mm (4.3")		
Weight of Knee:	0.62kg (1.37lbs)		
Flexion:	110°		

CLEARANCE





KITS

Part# Description	
CKN 10000	Cheetah Knee

WWW.OSSUR.COM

CHEETAH® KNEE

COMPONENTS

TOTAL KNEE ADAPTERS

Picture	Part#	Description	Material	Weight Limit		Weight		
1	A-114040	4- Prong Socket Adapter	Stainless Steel	166kg	66kg 365lbs		5.6oz	
2	A-122300	Euro 4-Hole Adapter	Aluminum	125kg	275lbs	70g	2.5oz	
3	A-834300	Male Pyramid Adapter	1ale Pyramid Adapter Stainless Steel 100kg 220lbs		220lbs	111g	3.9oz	
3	A-835300	-835300 Male Pyramid Adapter Titanium 166kg 365lbs		80g	2.8oz			
4	4 A-845300 Female Pyramid Adapter Titani		Titanium	166kg	365lbs	85g	3oz	









FLEX-RUN™ WITH NIKE SOLE





The Flex-Run with Nike Sole offers unmatched performance and efficiency for amputees and prosthetists. Össur and Nike have partnered to design the ideal running foot from the ground up, leveraging Össur's unmatched expertise in running prosthetics with Nike's world renowned traction and sole technologies.

The improved Flex-Run features a longer toe lever and efficient energy return. The Nike Sole offers great traction to help improve performance for the runner while improving efficiency and results for the prosthetist.

Flex-Run with Nike Sole is appropriate for Transfemoral and Transtibial users participating in high impact activities such as recreational jogging, trail running, distance running and triathlons. It is available in both Standard and Junior (LP) models.

User Information			
Amputation Level:	Transfemoral and Transtibial		
Impact Level:	High to Extreme		
Maximum Patient Weight:	130kg (287lbs)		



Foot Information				
Categories:	1-9			
Sizes:	One Size Per Category			
Weight of Foot (Cat. 5):	400g (14.1oz) 694g (24.4oz) with Sole and Male Pyramid			
Build Height:	261mm (10 1/4") 277mm (10 7/8") with Sole and Male Pyramid			
Adapter Options:	Male or Female Bolt on Pyramid			

ORDERING INFORMATION

FOR COMPLETE FLEX-RUN KIT WITH MALE PYRAMID



FOR COMPLETE FLEX-RUN KIT WITH FEMALE PYRAMID



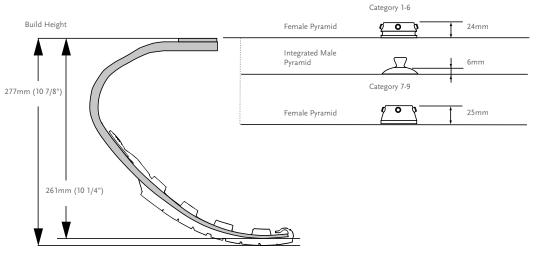


FLEX-RUN™ WITH NIKE SOLE

CATEGORY SELECTION CHART

Weight kg	37-44	45-52	53-59	60-68	69-77	78-88	89-100	101-116	117-130
Weight lbs	81-96	97-115	116-130	131-150	151-170	171-194	195-220	221-256	257-287
High to Extreme Impact Level	1	2	3	4	5	6	7	8	9

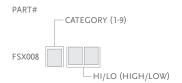
CLEARANCE



Note: Sole adds 10mm (3/8") to build height.

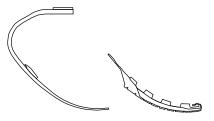
KITS

FLEX-RUN KIT



Includes:

- Foot Module
- Attachment Plate (can be supplied bonded on the foot upon request)
- Nike SoleBag for Nike Sole



FLEX-RUN™ WITH NIKE SOLE

KITS

NIKE SOLE KIT

Part#	Size	Cat.
CM150163	One Size	1-9

Includes:

- Nike Sole
- MedallionLoctite
- Bag for Nike Sole



FOOT ADAPTER SETS

Picture	Part#	Description	Weight	Bolt Size	Cat.
1	FWX00030	Male Pyramid Foot Adapter Set	75g	M10 x 40mm	1-6
2	CM150161	Female Pyramid Foot Adapter Set	100g	M10 x 35mm	1-6
2	CM150162	Female Pyramid Foot Adapter Set	186g	M12 x 50mm	7-9





REPLACEMENT BOLT

Part#	Size	Cat.
CM130221	M10 x 40	1-6

COMPONENTS

Part# Description		Cat.
FWX40001 Attachment Plate		1-6
FWX40002	Attachment Plate	7-9

WWW.OSSUR.COM

244

FLEX-FOOT CHEETAH®



A true champion – The only prosthetic foot that has ever run the Olympics.

The Cheetah was the first sport foot of it's kind when first launched in 1996. Ever since the Cheetah has been the foot of choice for athletes around the globe.

Cheetah is recommended for longer distance running for TT users that do not have clearance for Flex-Run with Nike Sole. For sprinting the new Team Össur favorites, Cheetah Xtreme and Cheetah Xtend are recommended.

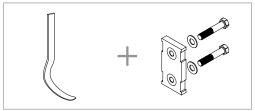


User Information	User Information			
Amputation Level:	Transfemoral and Transtibial			
Impact Level:	Extreme			
Maximum Patient Weight:	147kg (325lbs)			

Foot Information				
Categories:	1-9			
Sizes:	One Size Per Category			
Weight of Foot:	512g (18.1oz)			
Build Height:	411mm (16 3/8")			
Adapter Options:	Lamination Connector or Pylon Connector			

ORDERING INFORMATION

FOR COMPLETE CHEETAH KIT



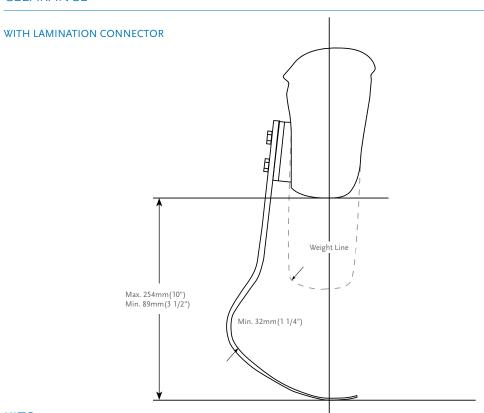
CATEGORY SELECTION CHART

Weight kg	45-52	53-59	60-68	69-77	78-88	89-100	101-116	117-130	131-147
Weight lbs	97-115	116-130	131-150	151-170	171-194	195-220	221-256	257-287	288-325
Extreme Impact Level	1	2	3	4	5	6	7	8	9

245 WWW.OSSUR.COM

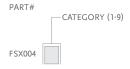
FLEX-FOOT CHEETAH®

CLEARANCE



KITS

CHEETAH KIT





LAMINATION CONNECTOR KIT

Part#	Description	Cat.
FSX50009	Lamination Connector	1-9

Includes:

- Connector Alignment Wedges (2°, 4°, 6°, 8°) Attachment Hardware
- Lamination Kit

Part#	Part# Description	
FSX50003	Pylon Connector	1-6
FSX50004	Pylon Connector	7-9



Includes:

- Connector Alignment Wedges (2°, 4°, 6°, 8°) Attachment Hardware
- Lamination Kit

FLEX-FOOT CHEETAH®

KITS

Picture	Part#	Description	Size	Cat.
1	CM130218	Attachment Bolt for Lamination Connector	5/16"-24 x 1 1/2"	1-6
	CM130213	Attachment Bolt for Lamination Connector	3/8"-24 x 1 3/4"	7-9
2	CM130305	Attachment Bolt for Pylon Connector	5/16"-24 x 1 1/2"	1-6
	CM130304	Attachment Bolt for Pylon Connector	3/8"-24 x 1 3/4"	7-9





L-BRACKET WITHOUT INSERTS

Picture	Part#	Description	Cat.
1	FSX40003	5° L-Bracket Without Inserts	1-6
2	FSX40001	20° L-Bracket Without Inserts	1-6





L-BRACKET KITS

Picture	Part#	Description	Cat.
1	FSX50005	5° L-Bracket Kits	1-6
2	FSX50006	20° L-Bracket Kits	1-6

Includes:

- L-Bracket without inserts
- Pyramid Attachment Hardware
 Alignment Wedges
 Alignment Hardware

HARDWARE KIT FOR T CONNECTORS

Part#	Length		Weight		Size	Cat.
CM 100054	8mm	5/16"	108g	3.8oz	x 2-1/2"	1-6
CM 100055	10mm	3/8"	144g	5oz	x 2-1/2"	7-9



- Bolts
- Nuts
- Spherical WasherFlat Washer

ALIGNMENT WEDGES

Part#	Description	Cat.
CM 140502	Alignment Wedges 2°	ALL
CM 140505	Alignment Wedges 4°	ALL
CM 140508	Alignment Wedges 6°	ALL
CM 140511	Alignment Wedges 8°	ALL





FLEX-FOOT CHEETAH® XTREME WITH NIKE SPIKE PAD



The blade of champions – inspired by the world's fastest. Cheetah Xtreme is the optimal short-distance sprinting foot, a holder of multiple world records.

Designed specifically for the fast, short-distance sprints, the carbon blade features a more extreme curve than the other Cheetahs. This dynamic shape allows the foot to flex more offering a powerful energy kick. A longer, flatter toe enhances push off, while the plantar-flexed pylon supports better forward progression.

The Nike Spike Pad has been designed exclusively for the Cheetah. It provides specialized traction that has been optimized for the blade.

A new alignment adapter for the Cheetah is now available for quicker set up and easier alignment of the blade.



User Information			
Amputation Level:	Transfemoral and Transtibial		
Impact Level:	Extreme		
Maximum Patient Weight:	147kg (325lbs)		



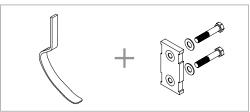
WATERPROOF

Foot Information		
Categories:	1-9	
Sizes:	One Size Per Category	
Weight of Foot:	918g (32.4oz)	
Max Build Height:	530mm (20 14/16")	
Min Build Height:	375mm (14 3/4")	
Adapter Options:	Lamination Connector	

Note: Build height is from bottom of foot to center of lower bolt hole of lamination plate.

ORDERING INFORMATION

FOR COMPLETE CHEETAH XTREME KIT



CATEGORY SELECTION CHART

Weight kg	45-52	53-59	60-68	69-77	78-88	89-100	101-116	117-130	131-147
Weight lbS	97-115	116-130	131-150	151-170	171-194	195-220	221-256	257-287	288-325
Extreme Impact Level	1	2	3	4	5	6	7	8	9

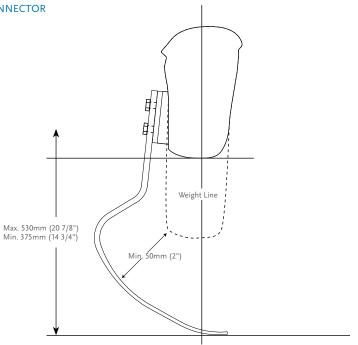
248

WWW.OSSUR.COM

FLEX-FOOT CHEETAH® XTREME WITH NIKE SPIKE PAD

CLEARANCE

WITH LAMINATION CONNECTOR



KITS

CHEETAH XTREME KIT



Includes:

- Cheetah Xtreme Blade
- Nike Spike Pad Kit



NIKE SPIKE PAD KIT

Part#	Description	Cat.
FSX50008	Nike Spike Pad	1-9

Includes:

- Nike Spike Pad
- 7mm (9/32") Pyramid Spikes
- Wrench

Note: Nike Spike Pad has same spikes as Nike track and field shoes, additional spikes can be purchased at Nike.



FLEX-FOOT CHEETAH® XTREME WITH NIKE SPIKE PAD

KITS

LAMINATION CONNECTOR KIT

Part#	Description	Cat.
FSX50009	Lamination Connector	1-9

Includes:

- Connector
- Alignment Wedges (2°, 4°, 6°, 8°)
 Attachment Hardware
- Lamination Kit

L-BRACKET WITHOUT INSERTS

Picture	Part#	Description	Cat.
1	FSX40003	5° L-Bracket Without Inserts	1-6
2	FSX40001	20° L-Bracket Without Inserts	1-6

L-BRACKET KITS

Picture	Part#	Description	Cat.
1	FSX50005	5° L-Bracket Kits	1-6
2	FSX50006	20° L-Bracket Kits	1-6

Includes:

- L-Bracket without inserts
- Pyramid Attachment Hardware
- Alignment WedgesAlignment Hardware

HARDWARE KIT FOR T CONNECTORS

Part#	Length		Weight		Size	Cat.
CM100055	10mm	3/8"	144g	5oz	x 2-1/2"	1-9

Includes:

- Bolts
- Nuts
- Spherical Washer
- Flat Washer



ALIGNMENT ADAPTER KIT

Part#	Description	Cat.
FSX50007	Alignment Adapter	ALL



ALIGNMENT WEDGES

Part#	Description	Cat.
CM140515	Alignment Wedges 2°	ALL
CM140516	Alignment Wedges 4° ALL	
CM140517	Alignment Wedges 6°	ALL
CM140518	Alignment Wedges 8°	ALL



250

TTACHMENT BOLT FOR LAMINATION CONNECTOR

Part#	Description	Size	Cat.
CM130211	Attachment Bolt for Lamination Connector	3/8"-24 x 1 1/2"	1-9
CM 130213	Attachment Bolt for Lamination Connector	3/8"-24 x 1 3/4"	1-9
CM130214	Attachment Bolt for Lamination Connector	3/8"-24 x 1 3/8"	1-9





FLEX-FOOT CHEETAH® XTEND WITH NIKE SPIKE PAD



Kick into high gear with a responsive and comfortable ride from start to finish.

The Cheetah Xtend is the perfect companion for longer sprints and short-distance running (400-5000m). This highly effective carbon fiber blade has a continuous curve toward the toe offering a smooth rollover. The longer, flatter toe enhances push off, while the plantar flexed pylon supports better forward progression.

The Nike Spike Pad has been designed exclusively for the Cheetah. It provides specialized traction that has been optimized for the blade.

A new alignment adapter for the Cheetah is now available for quicker set up and easier alignment off the blade.



User Information		
	Amputation Level:	Transfemoral and Transtibial
	Impact Level:	Extreme
	Maximum Patient Weight:	147kg (325lbs)

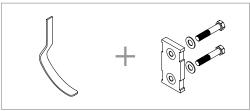


Foot Information					
Categories:	1-9				
Sizes:	One Size Per Category				
Weight of Foot:	750g (26.4oz)				
Max Build Height:	451mm (17 3/4")				
Min Build Height:	330mm (13")				
Adapter Options:	Lamination Connector				

Note: Build height is from bottom of foot to center of lower bolt hole of lamination plate.

ORDERING INFORMATION

FOR COMPLETE CHEETAH XTEND KIT



CATEGORY SELECTION CHART

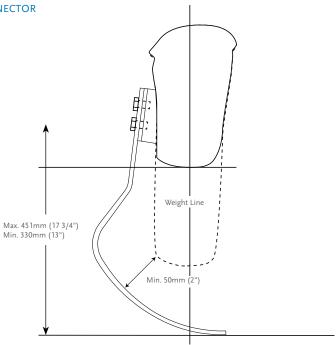
Weight kg	45-52	53-59	60-68	69-77	78-88	89-100	101-116	117-130	131-147
Weight lbs	97-115	116-130	131-150	151-170	171-194	195-220	221-256	257-287	288-325
Extreme Impact Level	1	2	3	4	5	6	7	8	9

251 WWW.OSSUR.COM

FLEX-FOOT CHEETAH® XTEND WITH NIKE SPIKE PAD

CLEARANCE

WITH LAMINATION CONNECTOR



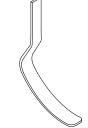
KITS

CHEETAH XTEND KIT



Includes:

- Cheetah Xtend Blade
- Nike Spike Pad Kit



NIKE SPIKE PAD KIT

ı	Part#	Description	Cat.
ı	FSX50008	Nike Spike Pad	1-9

Includes:

- Nike Spike Pad
- 7mm (9/32") Pyramid Spikes Wrench

Note: Nike Spike Pad has same spikes as Nike track and field shoes, additional spikes can be purchased at Nike.



FLEX-FOOT CHEETAH® XTEND WITH NIKE SPIKE PAD

KITS

LAMINATION CONNECTOR KIT

Part#	rt# Description	
FSX50009	Lamination Connector	1-9

Includes:

- Connector
- Alignment Wedges (2°, 4°, 6°, 8°)
 Attachment Hardware
- Lamination Kit

L-BRACKET WITHOUT INSERTS

Picture	Part#	Description	Cat.
1	FSX40003	5° L-Bracket Without Inserts	1-6
2	FSX40001	20° L-Bracket Without Inserts	1-6

L-BRACKET KITS

Picture	Part#	Description	Cat.
1	FSX50005	5° L-Bracket Kits	1-6
2	FSX50006	20° L-Bracket Kits	1-6

Includes:

- L-Bracket without inserts
- Pyramid Attachment Hardware
- Alignment Wedges
- Alignment Hardware

HARDWARE KIT FOR T CONNECTORS

Part#		Length		Weight		Size	Cat.
CM10	0055	10mm	3/8"	144g	5oz	x 2-1/2"	1-9

Includes:

- Bolts
- Nuts
- Spherical Washer
- Flat Washer



ALIGNMENT ADAPTER KIT

ı	Part# Description		Cat.	
I	FSX50007	Alignment Adapter	ALL	



ALIGNMENT WEDGES

Part#	Description	Cat.
CM 140515	Alignment Wedges 2°	ALL
CM 140516	Alignment Wedges 4°	ALL
CM 140517	Alignment Wedges 6°	ALL
CM 1405 18	Alignment Wedges 8°	ALL



TTACHMENT BOLT FOR LAMINATION CONNECTOR

Part#	Description	Size	Cat.
CM130211	Attachment Bolt for Lamination Connector	3/8"-24 x 1 1/2"	1-9
CM130213	Attachment Bolt for Lamination Connector	3/8"-24 x 1 3/4"	1-9
CM130214	Attachment Bolt for Lamination Connector	3/8"-24 x 1 3/8"	1-9





ÖSSUR JUNIOR SOLUTIONS

















ÖSSUR JUNIOR SOLUTIONS

INTRODUCTION

The security and well-being of children are top priorities. All products in the Junior Solution range have been designed to facilitate movements distinct to children and to suit their specific anatomy.

Össur Junior Solution offers the most advanced and complete lower limb system for active youngsters.

The first product line specifically designed for children aged 5-12 years, incorporates proven silicone and carbon fiber technology for outstanding performance.

ICEROSS STABILO® JUNIOR LOCKING LINER WITH WAVE









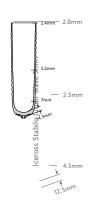
Iceross Stabilo Junior Locking Liner with Wave is especially designed for children providing them great comfort and stability.

The liner provides stability and comfort for children engaging in high impact daily activities. Active Skin Care ingredients provide soothing effects, and greater comfort and stability for a day filled with games and activities. Ideal for children that require soft tissue stabilization.

Children can decorate their liners and personalize them. There are 4 different colored permanent markers included with the liner.

Össur recommends that Iceross Stabilo Junior Locking Liner with Wave is used in conjunction with the Icelock® 700 Series.

User Information		
Amputation Level:	Transtibial application for children	
Impact Level:	Low to Extreme	
Liner information		
Size Standard:	12,14,16,18	
Profile:	3mm	
Matrix:	10cm	





SUSPENSION METHOD



LOCKING

FEATURES







FABRIC COVER

ACTIVE SKIN



SILKEN INNER



PART NUMBER INFORMATION - ICEROSS STABILO JUNIOR WAVE LINER

Part#	Profile	Suspension Method	Matrix
I-8301XX	3mm	Locking	10cm



ICEROSS DERMO® JUNIOR LOCKING LINER WITH WAVE





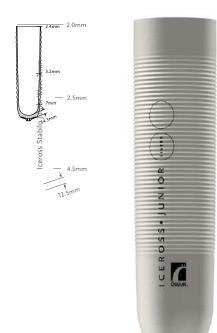


Iceross Dermo Junior Locking Liner with Wave offers superb comfort and impact protection for children with sensitive skin engaging in medium impact daily activities. Active Skin Care ingredients are built into the silicone material.

Children can decorate their liners and personalize them. There are 4 different colored permanent markers included with the liner.

Össur recommends that Iceross Dermo Junior Locking Liner with Wave is used in conjunction with the Icelock® 700 Series.

User Information		
Amputation Level:	Transtibial application for children	
Impact Level:	Low to High	
Liner Information		
Size Standard:	12,14,16,18	
Profile:	3mm	
Matrix:	10mm	



SUSPENSION METHOD



LOCKING

FEATURES







FABRIC COVER ACTIVE SKIN CARE



SILKEN INNER SURFACE



WAVE

PART NUMBER INFORMATION - ICEROSS DERMO JUNIOR WAVE LINER

Part#	Profile	Suspension Method	Matrix
I-8302XX	3mm	Locking	10cm



TOTAL KNEE® JUNIOR









The Total Knee Junior is a small version of the adult models which offers security, natural motion, walking ease, and easy to cosmetically cover. Offerering up to 160 degrees of knee flexion makes the Total Knee Junior extremely versatile and natural for children who have a broad range of very high level activities: walking, running, sitting, squatting, and kneeling activities.

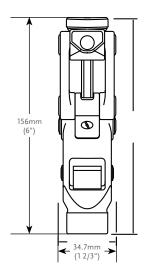
- Polycentric knee with geometric locking system
- Adjustable stance flexion
- Adjustable extension promoter
- Low build height and slender profile

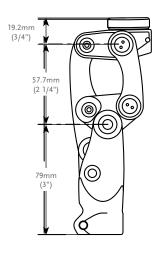


Patient Profile:					
Amputation Level:	Transfemoral and Knee Disarticulation				
Impact Level:	All				
Maximum Patient Weight:	45kg (100lbs)				

Product Information:			
Build Height:	156mm (6")		
Weight of Knee:	395g (0.87lbs)		
Flexion:	Stop at 160°		

CLEARANCE





258

TOTAL KNEE® JUNIOR

KITS

Part#	Description
1100	Total Knee Junior

COMPONENTS

PEDIATRIC 4-HOLE ADAPTER

An additional option for knee disarticulation

	· ·				
Part#	Description	Build Heig	ght	Weight	
AJ-122300	Aluminum	8.5mm	5/16"	36g	1.3oz





PEDIATRIC PYRAMID ADAPTER (RATED TO 45KG)

Best indicated for users requiring further alignment adjustments.

Part#	Description	Build Height		Weight	
AJ-831300	Aluminum / Titanium Pyramid Insert	17.5mm	11/16"	41g	1.4oz





BUMPER SELECTION CHART

Part#	Description	Color	Durometer	Patient Weight Kg
1100-119G	Bumper	Green	Soft	Approx. 14-20kg (30-44lbs)
1100-119B	Bumper	Black	Regular	Approx. 20-29kg (44-64lbs)
1100-119R	Bumper	Red	Firm	Approx. 29-36kg (64-79lbs)
1100-119Y	Bumper	Yellow	Extra Firm	Approx. 36-45kg (79-99lbs)

PEDIATRIC BUMPER AND SHIM KIT

Part#	Description
1100-Kit	A complete set of Bumpers and Shims

Includes:

- One Bumper of each durometer
- One 0.38mm Shim
- One 0.76mm Shim

SHIMS

Part#	Description
1100-121A	0.38mm Plastic Shim
1100-121B	0.76mm Plastic Shim

TOTAL KNEE® JUNIOR

COMPONENTS

EXTENSION PROMOTER

The extension promoter assists in reducing excessive heel rise during periods of faster walking or increased activity.

Part#	Description
1105-A	Assists in limiting heel rise, and moving the knee into a fully extended position.

Extension promoter is found in the balance block

EXTENSION ASSIST

Part#	Description	Color	Stiffness
1170	Fully assembled extension with yellow spring inserted.	Yellow	Regular
1170	Also includes blue spring.	Blue	Firm

JUNIOR COSMETIC FINISHING

Picture	Part#	Description
1	1145	Junior Shin Ferrule, black. Protects the knee unit and increases ease of foam cover application.
2	1150	Junior Knee Cap, small, black
3	1151	Junior Knee Cap, large, beige

260







VARI-FLEX® JUNIOR







Vari-Flex Junior provides an exclusive combination of comfort and dynamics. It is specially made for those children who require the additional energy response.

Vari-Flex Junior is lightweight, easy to assemble and has a slender profile which makes it easy to cosmetically cover. It ensures the highest levels of user confidence and security. Promoting a natural gait with less fatigue and strain on the lower back and sound side, it is the ideal foot for any activity.



User Information				
Amputation Level:	Transfemoral and Transtibial			
Impact Level:	Low to High			
Maximum Patient Weight:	55kg (121lbs)			









FULL LENGTH TOE LEVER

ACTIVE TIBIAL

SANDAL TOE

WEATHERPROOF

Foot Information			
Categories:	1-4		
Sizes:	16-24		
Weight of Foot: (Size 18)	0.314kg (11oz)		
Build Height: (Size 18)	120mm (4 3/4")		
Heel Height:	10mm (3/8")		
Adapter Options:	Integrated male pyramid. Cat. 1-3 use Junior Pyramids; Cat. 4 uses Adult Pyramids.		

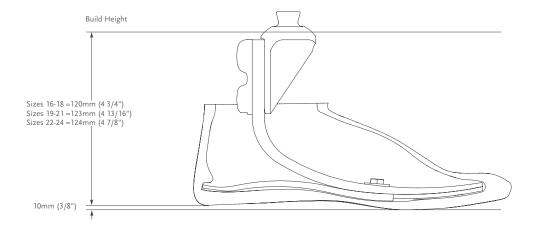
CATEGORY SELECTION CHART

Weight kg	15-24	25-34	35-45	46-55	
Weight lbs	33-53	54-75	76-99	100-121	
16	1	N/A	N/A	N/A	
17	1	N/A	N/A	N/A	
18	1	2	N/A	N/A	
19	1	2	N/A	N/A	
20	N/A	2	3	N/A	
21	N/A	2	3	N/A	
22	N/A	2	3	4	
23	N/A	2	3	4	
24	N/A	N/A	N/A	4	

NOTE: The above categories apply only to Vari-Flex Junior

VARI-FLEX® JUNIOR

CLERANCE



KITS

VARI-FLEX JUNIOR KIT WITH MALE PYRAMID



Includes:

- Foot ModuleHeel WedgeMale Pyramid

COMPONENTS

JUNIOR HEEL WEDGE KIT

Part#	Foot Size	Cat.
CM150017	16-24	All



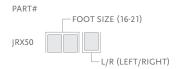
Includes:

- 1 WedgeAdhesive

VARI-FLEX® JUNIOR

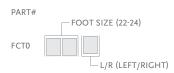
COSMETIC FINISHING

SIZES 16-21





SIZES 22-24



Includes:

- Foot Cover*
- Flex-Foot Sock

 $[\]ensuremath{^{\star}\text{Please}}$ specify when ordering brown covers add "BR" to the part#.

Part#	Description	Size
FCX63008	Flex-Foot Sock	16-24



FLEX-FOOT® JUNIOR







Flex-Foot Junior provides that important energy return that children require. The Carbon X^{\circledR} Active Heel stores energy and absorbs shock loads while the full-length toe lever contributes to stability and even stride length.

The low profile, energy storing foot module features a sandal toe shape and an integrated male pyramid. The shape of the pyramid adapter contributes to progressive stiffening of the foot, and the carbon fiber layering technique is specifically designed to offer the support and flexibility needed for the varied movements of children.



User Information			
Amputation Level:	Transfemoral and Transtibial		
Impact Level:	Low to High		
Maximum Patient Weight:	45kg (100lbs)		







FULL LENGTH TOE LEVER

SANDAL TOE

WEATHERPROOF

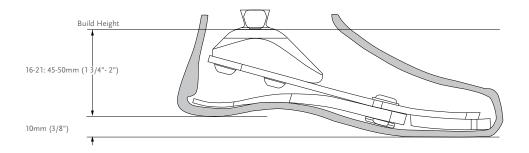
Foot Information			
Categories:	1-3		
Sizes:	16-21		
Weight of Foot: (Size 19)	0.288kg (10.2oz)		
Build Height: (Size 19)	46mm (1 13/16")		
Heel Height:	10mm (3/8")		
Adapter Options:	Integrated male pyramid.		

CATEGORY SELECTION CHART

Weight kg	15-24	25-34	35-45
Weight lbs	33-53	54-75	76-99
CATEGORY	1	2	3

NOTE: The above categories apply only to Flex-Foot Junior

CLERANCE

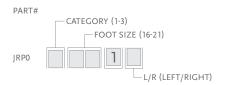


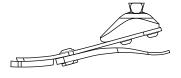
^{*}All sizes not available for each category

FLEX-FOOT® JUNIOR

KITS

FLEX-FOOT JUNIOR





Includes:

- Toe Cushion
- Foot Module
- Heel Module
- Heel Fasteners
- Heel WedgesMale Pyramid

COMPONENTS

JUNIOR HEEL WEDGE KIT

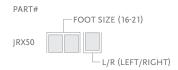
Part#	Foot Size	Cat.
CM150017	16-21	All



Includes:

- 1 Wedge
- Adhesive

COSMETIC FINISHING





Includes:

- Foot Cover*
- Flex-Foot Sock

*Please specify when ordering brown covers add "BR" to the part#.

Part#	Description	Size	
FCX63008	Flex-Foot Sock	16-21	



FLEX-RUN™ JUNIOR WITH NIKE SOLE





The Flex-Run Junior is a custom designed solution for children. Its vertical compliance and efficient energy return are musthaves for high active children.

Designed to be the most flexible of the running feet, the Flex-Run Junior offers increased cushioning and lower-frequency dynamic makes this foot ideal for Transfemoral and Transtibial users.

The Nike Sole is designed to offer increased stability and smooth natural rollover.



User Information			
Amputation Level: Transfemoral and Transtibial			
Impact Level:	High to Extreme		
Maximum Patient Weight:	84kg (185lbs)		



WATERPROOF

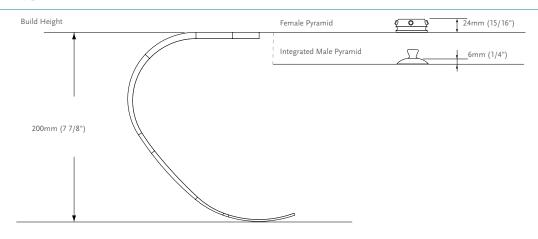
Foot Information	
Categories:	1-6
Sizes:	One Size
Weight of Foot:	0.336kg (11.9oz)
Build Height:	Min: 200mm (7 7/ 8")
Adapter Options:	Male or Female Bolt on Pyramid

CATEGORY SELECTION CHART

Weight kg	15-24	25-34	35-45	46-55	57-67	68-84
Weight lbs	33-53	54-75	76-99	100-123	124-147	148-185
High to Extreme Impact Level	1	2	3	4	5	6

FLEX-RUN™ JUNIOR WITH NIKE SOLE

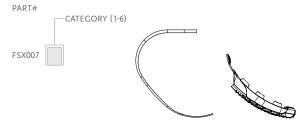
CLEARANCE



^{*}Note: Sole adds 10mm (3/8") to build height.

KITS

FLEX-RUN KIT



NIKE SOLE JUNIOR VERSION KIT

Part#	Size	Cat.
CM150164	One Size	1-6

Includes:

- Nike Sole
- Medallion
- Loctite
- Inside Sole
- Bag for Nike Sole



COMPONENTS

Part#	Description	Cat.
FWX40001	Attachment Plate	1-6



FOOT ADAPTER SETS

Picture	Part#	Description	Weight	Bolt Size	Cat.
1	FWX00031	Junior Male Pyramid Foot Adapter Set	30g	M8 x 30mm	1-3
2	FWX00030	Adult Male Pyramid Foot Adapter Set*	80g	M10 x 40mm	1-6
3	CM150161	Adult Female Pyramid Foot Adapter Set*	100g	M10 x 35mm	1-6

^{*}Adult componentry is used for Flex-Run Junior

REPLACEMENT BOLT

Part#	Size	Cat.
CM130221	M 10 x 40 mm	1-6
CM130103	M10 x 35 mm	1-6
CM130237	M8 x 30 mm	1-3







CHEETAH® JUNIOR WITH NIKE SOLE





Custom-built, high-performance carbon fiber foot designed primarily for sporting activities.

This is the optimal run and play foot for both transtibial and transfemoral users. It attaches posterior to the socket, making it agile, strong and a proven performer for those children who want to practice sports.

The Nike Sole is designed to offer increased stability and smooth natural rollover.



User Information			
Amputation Level:	Transfemoral and Transtibial		
Impact Level:	High to Extreme		
Maximum Patient Weight:	55kg (121lbs)		



WATERPROOF

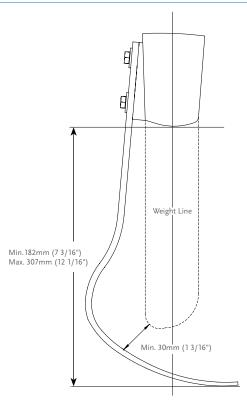
Foot Information				
Categories:	1-4			
Sizes:	One Size			
Weight of Foot:	0.232kg (8.2oz)			
Weight of Sole:	114g (4.0oz)			
Build Height:	Min:182mm (7 3/ 16) Max:307mm (12 1/16)			
Adapter Options:	Lamination Connector			

CATEGORY SELECTION CHART

Weight kg	15-24	25-34	35-45	46-55
Weight lbs	33-53	54-75	76-99	100-121
High to Extreme Impact Level	1	2	3	4

CHEETAH® JUNIOR WITH NIKE SOLE

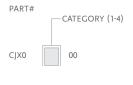
CLEARANCE

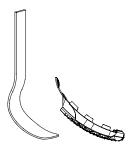


*Note: Sole adds 10mm (3/8") to build height.

KITS







NIKE SOLE JUNIOR VERSION KIT

Part#	Size	Cat.
CM150164	One Size	1-4

Includes:

- Nike Sole
- Medallion
- Loctite
- Inside SoleBag for Nike Sole



COMPONENTS

Part#	Description
CHX50001	Connector Kit



CHEETAH® XPLORE JUNIOR







A custom-built, hybrid carbon fiber foot designed to function as both an everyday and sports foot.

For kids that require the flexibility of an everyday walking foot and a running foot in a single prosthesis, Cheetah Xplore Junior is the ${\sf Single}$ answer. Cheetah Xplore couples the proven performance of our Cheetah sprinting foot with a heel for everyday walking/standing.



User Information			
Amputation Level:	Transfemoral and Transtibial		
Impact Level:	Moderate to Extreme		
Maximum Patient Weight:	55kg (121lbs)		







TOE LEVER PROGRESSION

Foot Information				
Categories:	1-4			
Sizes:	One Size			
Weight of Foot:	0.312kg (11 oz)			
Build Height:	Min:185mm (7 5/16) Max: 311mm (12 1/4)			
Adapter Options:	Lamination Connector			

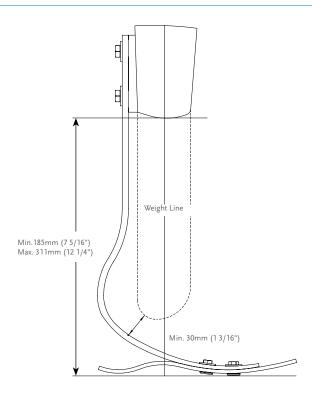
CATEGORY SELECTION CHART

Weight kg	15-24	25-34	35-45	46-55
Weight lbs	33-53	54-75	76-99	100-121
Moderate to Extreme Impact Level	1	2	3	4



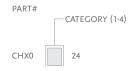
CHEETAH® XPLORE JUNIOR

CLEARANCE



KITS

CHEETAH XPLORE KIT





COMPONENTS

Part#	Description
CHX50001	Connector Kit

Part#	Description
CHX50002	Sole Plate For Cat. 1 & 2
CHX50003	Sole Plate For Cat. 3 & 4

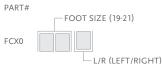




CHEETAH® XPLORE JUNIOR

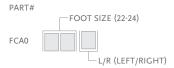
COSMETIC FINISHING

SIZES 19-21



L/R (LEFT/RIGHT)

SIZES 22-24



Includes:

- Foot Cover*
- Flex-Foot Sock

*Please specify when ordering brown covers add "BR" to the part#.

Part#	Description	Size
FCX63008	Flex-Foot Sock	19-24



JUNIOR ADAPTERS

SOCKET ADAPTERS (45KG (100LBS) WEIGHT LIMIT ON ALL JUNIOR ADAPTERS)

4-PRONG SOCKET ADAPTER

Part#	Material	Build Height		Weight	
AJ-114040	Stainless Steel	9.5mm	3/8"	79g	2.8oz





FEMALE PYRAMID INSERT FOR PRONG

Part#	Material	Build Height		Weight		
AJ-142300	Aluminum	12mm	1/2"	36g	1.3oz	





Note: Can be used in conjunction with Models AJ-831300, AJ-122300, or AJ-114040.

MALE PYRAMID INSERT FOR PRONG

Part#	Material		Build Height		Weight	
AJ-133300	Aluminum / Stainless Steel Pyramid Insert	5.5mm	1/4"	36g	1.3oz	





Note: Can be used in conjunction with Models AJ-831300, AJ-122300, or AJ-114040.

4-HOLE SOCKET ADAPTER

Part#	Material	Build Height		Weight		
AJ-122100	Aluminum	14mm	9/16"	46g	1.6oz	





4-HOLE ADAPTERS

4-HOLE MALE PYRAMID

Part#	Material		Build Height		Weight	
AJ-233100	Aluminum / Stainless Steel	6mm	1/4"	39g	1.4oz	





4-HOLE FEMALE PYRAMID

Part#	Material	Build Height		Weight	
AJ-242100	Aluminum	14mm	9/16"	34g	1.2oz





FEMALE TUBE CLAMP

Part#	Material	Build Height		Weight	
AJ-342100	Aluminum	14mm	9/16"	48g	1.7oz





TUBE JUNIOR, 22MM (7/8")

Part#	Material	Length		Weight	
AJ-712010	Aluminum	250mm	9 3/4"	104g	3.7oz





HEIGHT ADJUSTABLE PYLON - JUNIOr

Part#	Material	Min. Hei	Height Min. Build Height Range of Adjustment		e of Adjustment Weight				
AJ-542350	Aluminum	76mm	3"	76mm	3"	76-102mm	3-4"	145g	5.1oz





SACH FOOT ADAPTER

8MM (5/16") SACH FOOT ADAPTER

Part#	Material	Build Height		Weight	
AJ-833100	Stainless Steel Aluminum	6mm	1/4"	54g	1.9oz





ÖSSUR POST-OP SOLUTIONS







POST-OP THERAPY BY ÖSSUR

INTRODUCTION

For the last decade, Iceross silicone liners have been used in hospitals for compression therapy following transtibial amputation with good results. It is important for health care specialists who are planning to use this method to adapt the protocol to their own environment.

Optimal results from the use of an Iceross Post-Op liner will be obtained if an Össur Rigid Dressing (ORD) has been applied to the residual limb immediately following amputation surgery and used for 5-7 days.

Compression therapy with the Iceross Post-Op liner should start 5-7 days following amputation surgery. Use of the silicone liner at this early stage is essential, as the largest change in residual limb volume occurs during the first weeks after amputation. Compression therapy is most effective during this period. The liner is introduced gradually ensuring the amputee and their residual limb become accustomed to the compression and new environment.

Post-Op therapy with the ORD and Iceross Post-Op liner ensures a high quality compression treatment. It shapes the residual limb and enables it to mature more effectively.

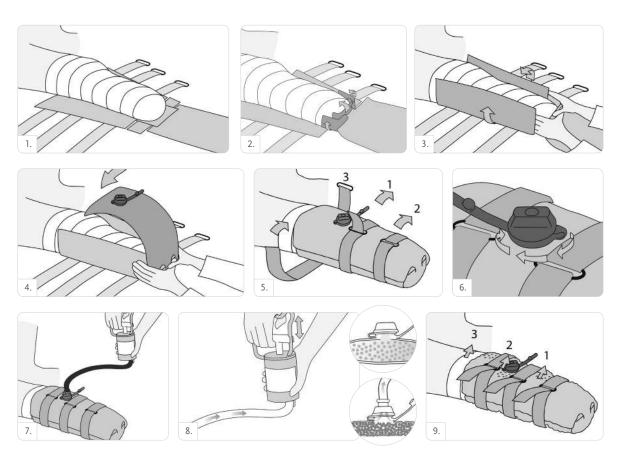
CHARACTERISTICS

POST-OP THERAPY BY ÖSSUR





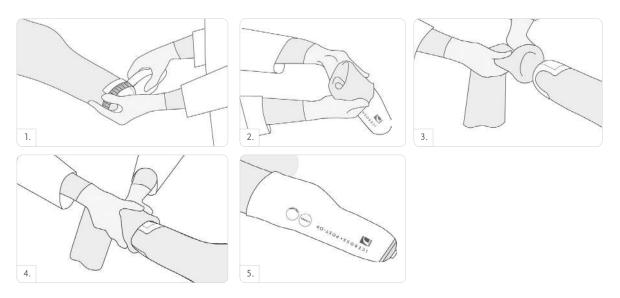
ÖSSUR RIGID DRESSING (ORD)



POST-OP THERAPY BY ÖSSUR

INTRODUCTION

ICEROSS POST-OP THERAPY



ÖSSUR RIGID DRESSING (ORD)



The Össur Rigid Dressing immobilizes, protects and controls post-operative oedema in the residual limb immediately following transtibial amputation surgery.

Immobilization and oedema control are achieved by providing a firm dressing formed to match the volume and shape of the residual limb.

Immobilization assists in the prevention of contractures by restricting knee flexion. Effectively constraining and matching the volume of the residual limb will prevent an increase in oedema following surgery. Containing the residual limb prevents discomfort, caused by bed trauma and possible falls during early rehabilitation.

The ORD is made out of soft and pliable material and can thus be formed to the residual limb. The dressing is then made rigid by creating a vacuum in the internal chambers of the product.



SIZE SELECTION

Size Circumference 4cm from Distal End of Residual Limb		Circumference 50cm from Distal End of Residual Limb
Small	Up to 42cm	Up to 58cm
Large	42-65cm	58-70cm

Note: All circumference measurements are taken over dressings and padding material.

PART NUMBER INFORMATION - ÖSSUR RIGID DRESSING (ORD)

Part#	Description	Size
K-239100	Össur Rigid Dressing	Small
K-239101	Össur Rigid Dressing	Large
K-239105	Vacuum Pump for Rigid Dressing	



ICEROSS® POST-OP TT LINER



The Iceross POST-OP liner is used for compression therapy. Best results are obtained with an Iceross POST-OP liner if an Össur Rigid Dressing (ORD) has been applied to the residual limb immediately following amputation surgery and used for 5–7 days. The Iceross POST-OP liner features a Easy Glide coating that makes donning and doffing easier.

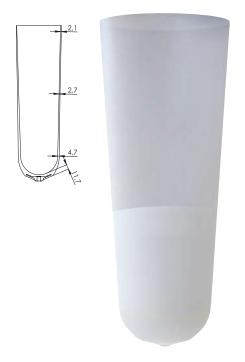
Early treatment with an Iceross POST-OP liner has been shown to assist early mobilization and speed up the wound healing process of the residual limb. This makes it possible to provide the amputee with a prosthesis at an earlier stage, leading to less dependence on medical staff.

Compression therapy with the Iceross POST-OP liner gives the residual limb an optimal shape for prosthetic socket fitting, thereby reducing the risk of prosthetic complications. The liner is autoclavable and can be used with an interim socket.

The main objectives of Iceross POST-OP liner use are to:

- Reduce the wound healing time
- · Assists in Edema reduction
- · Support the reduction of the stump volume
- · Accelerate the time to prosthetic fitting

User Information						
Amputation Level:	Transtibial					
User:	New amputee					
Liner Information						
Sizes:	22,23.5,25,26.5,28,30,32,34,36,38,40,42,45.					
Profile:	2mm					
Matrix:	10cm					



FEATURES





STABILIZING

EASY GLIDE

PART NUMBER INFORMATION - ICEROSS POST-OP

Part#	Profile	Suspension Method	Matrix
I-PO12XX	2mm	Locking	10cm

WWW.OSSUR.COM

278

ICEROSS® POST-OP TF LINER



The Iceross POST-OP liner is used for compression therapy. The Iceross POST-OP liner features a Easy Glide coating that makes donning and doffing easier.

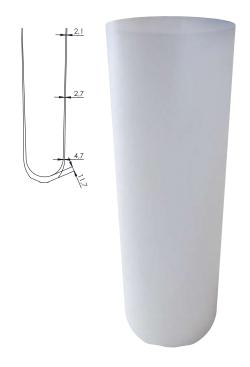
Early treatment with an Iceross POST-OP liner has been shown to assist early mobilization and speed up the wound healing process of the residual limb. This makes it possible to provide the amputee with a prosthesis at an earlier stage, leading to less dependence on medical staff.

Compression therapy with the Iceross POST-OP liner gives the residual limb an optimal shape for prosthetic socket fitting, thereby reducing the risk of prosthetic complications. The liner is autoclavable.

The main objectives of Iceross POST-OP liner use are to:

- Reduce the wound healing time
- Assists in Edema reduction
- Support the reduction of the stump volume
- · Accelerate the time to prosthetic fitting

User Information	
Amputation Level:	Transfemoral
User:	New amputee
Liner Information	
Sizes:	30, 32, 34, 36, 38, 40, 42, 45, 50, 55
Profile:	2mm



FEATURES



EASY GLIDE

PART NUMBER INFORMATION - ICEROSS POST-OP

Part#	Profile	Suspension Method
I-PO22XX	2mm	N/A

ÖSSUR ICELOCK® SERIES

















ÖSSUR ICELOCK® SERIES

ICELOCK CHARACTERISTICS

RATCHET PIN

Used with Iceross® locking liners for moderate and highly active amputees with bony residual limbs who prefer the security of stepping into the prosthesis to don the socket. The ratchet pin makes an audible clicking sound when it engages, which many amputees find reassuring.



CLUTCH PIN

Used with Iceross locking liners for amputees of all activity levels who have fleshy residual limbs. The patient dons the prosthesis by winding into the socket rather than pushing or stepping into it.



SMOOTH PIN

Used with Iceross locking liners for moderate and highly active amputees with bony residual limbs who prefer the security of stepping into the prosthesis to don the socket. The lock is silent when it engages, but provides a secure suspension along the entire length of the pin.



LANYARD

Used with Iceross locking liners for new amputees or low to moderately active amputees with fleshy residual limbs who prefer to be pulled into the socket to don the prosthesis. This suspension system allows the user to apply their prosthesis while sitting down.



DISTAL VALVE

Designed for use with Iceross cushion liners for amputees of all activity levels that cannot tolerate a distal attachment or prefer suction suspension to a mechanical method. Used in conjunction with an Iceross or Iceflex® suspension sleeve, this suspension system allows the user to apply their prosthesis while sitting down.



EXPULSION VALVE

Designed for use with all Iceross Seal-In® liners. Can also be used with Iceross Cushion liners and the Iceross Sleeve.



ICELOCK® 100 SERIES









RATCHET LOCK WITH INTEGRATED PYRAMID

- Interchangeable
- Easy to use single lamination
- Can change to lanyard or valve
- Rated up to 120kg (265lbs) (titanium)
- All impact levels



Part#	Description	Ratings	Ratings		Build Height		
L-125000	Icelock 125 Ratchet Stainless Steel Pyramid	265lbs	120kg	22mm	7/8"	115g	4.5oz
Part#	Description	Ratings		Build He	eight	Weight	
L-180001	Icelock 100 Fabrication Kit without Braid	N/A	N/A		7/8"	99g	3.5oz
Part#	Description	Ratings		Build He	eight	Weight	
L-180002	Icelock 100 Fabrication Kit with Braid	N/A		22mm	7/8"	285g	10oz

ACCESSORIES

Part#	Description
L-192000	Attachment Pin Ratchet, standard w/cap, length 52mm, 13 notches
L-192003	Attachment Pin Ratchet, short w/cap, length 34mm, 7 notches
L-192005	Attachment Pin Ratchet, long w/cap, length 65mm, 17 notches
L-192015	Expulsion Valve

ÖSSUR ICELOC SFRIFS

ICELOCK® 200 SERIES









The Icelock 200 series offers strong and durable locks with removable clutch mechanisms. The locks provide easy and secure wind-down donning as well as an easy release unlocking mechanism.

Icelock 200 series is a great product for transfemoral amputees and is therefore ideal to use in conjunction with the Iceross® Transfemoral liner.

CLUTCH LOCKS

- Easy release unlocking mechanism
- · Low build height and light-weight
- Wear-resistant stainless steel pin guide
- Secure clutch mechanism tested to tolerate at least 300kg (660lbs) pull
- Ability to change from Lanyard to Clutch
- All impact levels

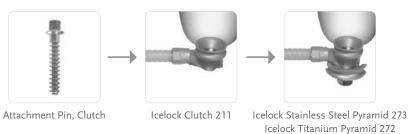


DIAGRAM

ICELOCK CLUTCH 211 ICELOCK CLUTCH 214 ICELOCK LAYNARD 234 With With With With With Pyramid* Adapter With AK Offset Adapter AK Offset Adapter 4-Hole Adapter

283

ICELOCK 211 OVERVIEW



^{*} Note: pyramid must be purchased separately

ICELOCK® 200 SERIES

DIAGRAM

ICELOCK 214 OVERVIEW



PART NUMBER INFORMATION - LOCKS

Part#	Description	Ratings		Build Height		Weight		
L-211000	Icelock Clutch 211 (No Adapter)	N/A		21mm	13/16"	78g	2.8oz	
Part#	Description	Ratings		Build Height		Weight		
L-214000	Icelock Clutch 214 (Aluminum 4-Hole Adapter)	120kg	265lbs	25mm	1"	186g	6.6oz	

284

Part#	Description	Ratings		Build Height		Weight	
L-234000	Icelock Lanyard 234	120kg	265lbs	25mm	1"	168g	5.9oz



ICELOCK CLUTCH 214 AK OFFSET*

Ratings		Build Heig	ht	Weight		
	136kg	300lbs	18mm	3/4"	314g	11oz

Picture	Part#	Description
1	L-214311	For left leg with release button on medial side
2	L-214312	For left leg with release button on lateral side
3	L-214322	For right leg with release button on medial side
4	L-214321	For right leg with release button on lateral side





ICELOCK® 200 SERIES

PYRAMIDS FOR ICELOCK CLUTCH 211

Part#	Description	Ratings		Build Height		Weight	
L-272000 Icelock Titanium Pyramid 272		166kg	365lbs	9mm	6/16"	76g	2.7oz
Part#	Description	Ratings		Build H	eight	Weight	
L-273000	Icelock Stainless Steel Pyramid 273	100kg	220lbs	8mm	5/16"	64g	2.3oz









ADAPTERS

Part#	# Description		Weight Limit		
A-233100	4-Hole Male Pyramid, Aluminum	100kg	220lbs		
A-242100	4-Hole Female Pyramid, Aluminum	100kg 220lbs			
A-235100	4-Hole Male Pyramid, Titanium	166kg	365lbs		
A-245100	4-Hole Female Pyramid, Titanium	166kg	365lbs		

Socket adapters see table of contents for page.

COMPONENTS FOR ICELOCK 211

Part#	Description
L-292015	Lock Body with guide (without Dummy Screw)
L-292122	Dummy Screw
L-292126	Delrin Guide
L-293045	Silicone Seal
L-292121	Pin Tunnel
L-293046	O-ring 10 x 1.5 for Pin Tunnel
L-693127	O-ring 8 x 2 for Pyramid Bolt
L-292032	Pyramid Bolt, long with o-ring

COMPONENTS FOR ICELOCK 211 AND 214

Part#	Description
L-292000	Attachment Pin Clutch, standard w/cap, length 40 mm, 12 notches
L-292003	Attachment Pin Clutch, short w/cap, length 22 mm, 7 notches
L-292005	Attachment Pin Clutch, long w/cap, length 52 mm, 17 notches
L-292020	Clutch Mechanism and T-wrench
L-293060	T-wrench
L-292131	Release Button, Delrin

ICELOCK® 200 SERIES

COMPONENTS FOR ICELOCK PYRAMIDS 272 AND 273

Part#	Description
L-293046	O-ring 10 x 1.5 for Pin Tunnel
L-692142	Pyramid Cap
L-292032	Pyramid Bolt, long with o-ring (for 272 Pyramid)
L-692032	Pyramid Bolt with o-ring (for 273 Pyramid)
L-293048	Silicone Fill for 272 Pyramid
L-293049	Silicone Fill for 273 Pyramid
L-693127	O-ring 8 x 2 for Pyramid Bolts

COMPONENTS FOR ICELOCK 214

Part#	Description
L-292011	Lock Body 4-Hole with Guide (without Clutch Mechanism)
L-292040	Fabrication Kit (includes the five parts listed below)
L-292125	Lam/Therm Ring
L-292118	Delrin Tooling Body
L-292129	Delrin Tooling Screw
L-293041	Screw M6 x 20
L-293042	Screw M6 x 35

COMPONENTS FOR ICELOCK 234

Part#	Description
L-292127	Pivot, Lanyard
L-292130	Bushing, Lanyard
L-392117	Elbow, Lanyard
L-392016	Pull Handle Lanyard
L-392018	Lanyard Cord with Connecting Screw
L-393012	Cord Cover 40cm/16", Lanyard
L-292050	Lanyard Adaptation Kit for Changing Icelock Clutch 214 to Icelock Lanyard 234

ICELOCK® 300 SERIES









- Low build height
- Very light-weight
- Wear-resistant stainless steel pin guide
- Ideal for shower and water prostheses
- Low and moderate impact levels



DIAGRAM

ICELOCK LAYNARD 331-L



For laminated sockets

ICELOCK LAYNARD 331-T



For thermoplastic sockets

Part#	Description		Build Height		Weight	
L-331001	Lanyard 331-L (No Adapter)	12mm	1/2"	22g	0.77oz	



	, , , ,		,		
Part#	† Description		Build Height		
L-331002	002 Lanyard 331-T (No Adapter)		9/16"	42g	1.5oz









COMPONENTS FOR L-331001

Part#	Description
L-392016	Pull Handle, lanyard
L-392018	Lanyard Cord with connecting screw



COMPONENTS FOR L-331002

Part#	Description
L-393012	Cord Cover 40cm, lanyard
L-392016	Pull Handle, lanyard
L-392112	Bottom Attachment, thermoplastic
L-393018	Screw 3.5 x 30mm











SMOOTH PIN SYSTEM

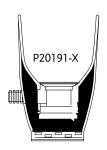
- No movement, therefore no noise and less wear
- Removable from inside of socket
- Very lightweight
- All impact levels



DIAGRAM



Lamination Attached from outside



Single / Double Lamination Adapter not included Attached from inside



Lamination using BOA-system



Single Lamination 4-hole adapter included

Part#	Description	Ratings		Build Height		Weight				
P20191*	The Pin Standard Lamination	N/A	N/A		N/A 35mm 13/8"		1 3/8"	97g	3.4oz	
Part# Description		Ratings Build Height		Weight						
P20191-X*	The Pin, Single/Double Lamination	N/A	N/A		1 7/16"	95g	3.4oz			
Part#	Description	Ratings	Ratings		Build Height					
P20192*	The Pin for BOA-System, Lamination	N/A	N/A		47mm 1 14/16"		3.9oz			
Part#	Description	Ratings		Build He	eight	Weight				
		120kg 220lbs						11111		

^{*} Note: Reusable fixtures and lamination dummies not included in lock kits. Must be ordered seperately.



FIXTURES (REUSABLE)

Part#	Description
P20109	Fixture for all lock kits

DUMMIES (REUSABLE)

Part#	Description
P20151	Dummy for P20191 & P20191-X
P20152	Dummy for P20190 & P20192
P20154	Dummy for P20194

SPARE PARTS AND DRAPE FORMERS (REUSABLE)

Part#	Description
P20141	Coupling Plate for P20191
P20141-X	Coupling Plate for P20191-X
P20142	Coupling Plate for P20192
P20144	4-hole Adapter for P20194
P20151	Dummy for 191/191-X
P20161	Funnel for P20191 & P20191-X
P20162	Funnel for P20192
L-693506	Attachment Pin Smooth, Standard 43mm
L-693507	Attachment Pin Smooth, 53mm
L-693508	Attachment Pin Smooth, 63mm
L-693509	Attachment Pin Smooth, 75mm
P20177	The Pin, Replacement Lock
L-693504	Metal Sleeve for Push Button
L-693502	Push Button, Adjustable
P20251	Insert Part for P20151











Both Icelock Expulsion Valve 551 and 552 are designed to be used with all suction suspension systems. The valves are positioned in a housing that seals securely against the inner surface of the hard socket near the distal end. The valves expell air under positive pressure when entering a socket. During removal of the prosthesis the push button needs to be compressed to allow air back into the hard socket. The Icelock 500 Series can be used for all impact levels.

Part#	Description	
L-551002	Icelock Expulsion Valve 551	





The Icelock 551 Valve is an auto-expulsion and push button suction release in the same compact, easy to install package. (M 10). The valve is recommended for both Transtibial and Transfemoral users. The kit includes a flexible socket housing.

Part#	Description
L-552000	Icelock Expulsion Valve 552



Icelock 552 Valve is an auto-expulsion valve with push button for suction release. The core of the valve can be unscrewed to facilitate rapid donning and it makes it possible to pull donning socks through the valve. The valve can be used with a flexible interface and is recommended for transfemoral users.



COMPONENTS FOR ICELOCK 500 SERIES

Part#	Description
L-551206	Icelock 551 Replacement Membrane
L-552206	Icelock 552 Replacement Membrane

ICELOCK® 544 SERIES









The Icelock 544 Series consists of a variety of component configurations to support the use of elevated vacuum and expulsion. The series only uses one fabrication method that is compatible with all the component configurations so only a single fabrication enables access to all the different configurations.

Icelock 544 series is suitable for both transtibial and transfemoral amputees and fully compatible with Unity vacuum system as well as Iceross Seal-In.

FEATURES

- Fabricate once, use the same socket for many different component configurations.
- Compatible with many different systems including: vacuum, expulsion, and Seal-In.

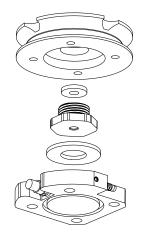


ICELOCK 544 SERIES KITS

With these kits, all componentry is included to build the Icelock 544 Series configurations. To the right is an exploded view of the components used in the final configuration and how they fit into the L-544400 Adapter.

EXAMPLE OF PARTS INCLUDED IN ICELOCK 544 KIT

- L-544400 Adapter
- Plate Lamination Dummy
- Small Seal
- Large Seal
- Housing
- Housing Lamination Dummy
- L-544XXX Plate
- Wrench
- M6x25mm Screws
- Vacuum Tube



L-544400 Adapter

Small Seal Housing

Large Seal

L-5445xx (L-544511 Shown)

ICELOCK 544 SERIES KIT AMERICAS

Part#	Description	Release button	Barb connector	Vacuum reservoir	Recommended Use	Color	Ratings	i	Weight	Build height
L-544611	Icelock 544 Unity Plate Kit (incl. Socket Adapter)*	Yes	Yes		Unity vacuum system with Iceross Seal-In	Grey, Black	136kg	300lbs	216g	25.5mm
L-544621	Icelock 544 Expulsion Plate Kit (incl. Socket Adapter)	Yes			Iceross Seal-In Expulsion	Orange, Black	136kg	300lbs	216g	25.5mm
L-544612	Icelock 544 Kit EP		Yes	Yes	Electric Pump and Sleeve System	Black, Black	136kg	300lbs	206g	25.5mm
L-544613	Icelock 544 Kit Reservoir	Yes	Yes	Yes	Electric Pump and Iceross Seal-In	Blue, Black	136kg	300lbs	212g	25.5mm
L-544641	Icelock 544 Kit LL	Yes			LimbLogic Pump and Iceross Seal-In	Red, Black	136kg	300lbs	216g	25.5mm
L-544620	Icelock 544 Expulsion Valve Kit (incl. Socket Adapter)				Sleeve Expulsion	Black, Black	136kg	300lbs	104g	16mm
L-544640	Icelock 544 Kit E2 Connector				E2 Electric Pump	Black, Black	136kg	300lbs	103g	16mm





ICELOCK® 544 SERIES

ICELOCK 544 SERIES KITS

ICELOCK 544 SERIES KIT

Part#	Description	Release button	Barb connector	Recommended Use	Color	Ratings		Weight	Build height
L-544611	Icelock 544 Kit Unity*	Yes	Yes	Unity vacuum system with Iceross Seal-In	Grey, Black	136kg	300lbs	216g	25.5mm
L-544621	Icelock 544 Kit Expulsion	Yes		Iceross Seal-In Expulsion	Orange, Black	136kg	300lbs	216g	25.5mm
L-544620	Icelock 544 Kit Expulsion Only			Sleeve Expulsion	Black, Black	136kg	300lbs	104g	16mm



ICELOCK L-544400 SOCKET ADAPTER

The L-544400 Socket Adapter is the common base for the Icelock 544 Series Kits.

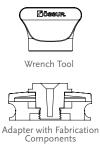
L-544400 is installed in a single seamless lamination and brings up quality and consistency in the overall manufacturing of the socket.

After installation, any of the Icelock 544 series valve plates will fit using only a 4mm hex key and Icelock 544 Wrench.

L-544400 SOCKET ADAPTER INCLUDES

- · Aluminum socket adapter
- · Lamination dummies and wrench
- L-544XXX Plate
- M6x25mm Screws
- Vacuum Tube





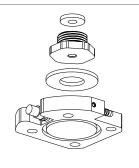
Part#	Description	Ratings		Weight	Build height
L-544400	Icelock 544 Socket Adapter	136kg	300lbs	98g	16mm

ICELOCK 544 SERIES VALVE PLATES AND CONNECTORS

Valve plates are available separate, without the socket adapter. To the right is an exploded example view of the components supplied with these Plates. All the necessary seals, check valves and housings are supplied with each plate/adapter.

PARTS INCLUDED WITH ICELOCK 544 PLATES

- Small Seal
- Large Seal
- Housing



Small Seal

Housing

Large Seal

L-5445xx (L-544511 Shown)

ICELOCK® 544 SERIES

ICELOCK 544 SERIES VALVE PLATES AND CONNECTORS

Part#	Description	Release button	Barb connector	Recommended Use	Color	Weight	Build height
L-544511	Icelock 544 Unity Plate	Yes	Yes	Unity vacuum system with Iceross Seal-In	Grey	118g	9.5mm
L-544521	Icelock 544 Expulsion Plate	Yes		Iceross Seal-In Expulsion	Orange	118g	9.5mm
L-544520	Icelock 544 Expulsion only			Sleeve Expulsion (Needs L-544400)	Black	6g	0

ACCESSORIES AND SPARE PARTS FOR ICELOCK 544 SERIES

The spare parts kit contains everything you need to replace things that wear out or get lost.

PARTS INCLUDED IN THE ICELOCK 544 SERIES SPARE PARTS KIT

- 4 Small Duckbill Valves
- 2 Large Duckbill Valves 2 Small Seals

- 2 Large Seals Unity Tubing
- O-Rings
- M6x25mm Screws

Part#	Description
L-544010	Icelock 544 Series Spare Parts Kit
UTF0006	Unity TF Tube Kit



TOOLS

+PLUSERIES DISPENSER

Part#	Description
FSX80016	+Pluseries 220ml Dispenser



+PLUSERIES ADHESIVE

Part#	Description
FSX80015	+Pluseries Adhesive 220ml - Composite 1 Minute



ICELOCK® 562 HYBRID









The Icelock 562 Hybrid is a lock for trans-tibial amputees of all activity levels, providing superior function by combining the benefits of locking suspension with the benefits of vacuum suspension.

Users can benefit from reduced pistoning and improved rotational control from Seal-In, yet keeping the mechanical connection they are used to with its perceptible feedback.


THE LOCK FEATURES:

- Option to change easily between locking suspension only, Seal-In only or combining these suspension mechanisms at the same time
- Low build height (with male pyramid integrated)
- Waterproof
- Unity compatible
- Direct Socket compatible

The lock should be used with the Seal-In X Locking liner, movable seal-rings and an airtight socket.

Combine Seal-In Technology with Unity vacuum system for stabilization of volume fluctuations and comfortable socket fit throughout the day.





Part#	Description	Ratings		Build He	eight	Weight	
L-562000	Icelock 562 Hybrid for Unity	166kg	365lbs	12mm	1/2"	164g	7.3oz
L-562500	Icelock 562 Hybrid for passive Vacuum	166kg	365lbs	12mm	1/2"	164g	7.3oz



SPARE PARTS FOR ICELOCK 562 HYBRID

Part#	Description
L-562100	Fabrication Kit (1 Distal Connector, 1 Fixation Dummy, 1 Manufacturing Dummy 1 & 2, 1 Central Screw, 4 Screws, 4 Spacers, 4 Nails, 1 Aluminum Dummy, 1 Large Square Ring, 1 Large O-ring, 1 Small Square Ring)
L-562200	Lock Kit for Unity (1 Lock Body incl. Release Button & 90° Unity Connector, 1 Pin, 1 Outlet Port, 4 Screws)
L-562210	Lock Kit for passive Vacuum (1 Lock Body incl. Release Button, 1 Pin, 2 Outlet Ports, 4 Screws)
L-562300	Spare Part Kit (4 Expulsion Valves, 2 O-rings, 4 Bronze Filters)
L-562400	Icelock 562 Unity for Direct Socket (1 Lock Body incl. Release Button & 90° Unity Connector, 1 Pin, 1 Outlet Port, 4 Screws for DS)
L-562410	Icelock 562 passive Vacuum for Direct Socket (1 Lock Body incl. Release Button, 1 Pin, 2 Outlet Ports, 4 Screws for DS)
L-562013	Outlet Port (for use of passive vacuum)
L-562014	90° Unity Tube Connector
L-562015	Handle of Release Unit
L-562016	Icelock 562 Attachment Pin





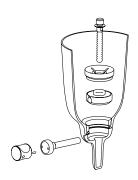




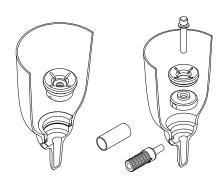
- Extremely light-weight and low build height.
- Fabrication Tools make the weight fabrication process very effective
- Very strong and durable
- Socket Adapters rated up to
- 100kg (220lbs) and 166kg (365lbs)
- Easily interchangeable
- Removable from the inside of the socket
- All impact levels



DIAGRAM







Icelock Ratchet 621

Icelock Lanyard 631

Icelock Valve 641

Icelock Smooth 651



Double lamination choice of Socket Adapter



Single lamination Icelock Titanium Pyramid 672 Icelock Stainless Steel Pyramid 673



Single lamination Icelock Alloy 4-Hole 674 Icelock Titanium 4-Hole 675

ICELOCK 600 SERIES

Part#	Description	escription Build Height W		Weight	
L-621000	Icelock 621 Ratchet (No Adapter)	15mm	9/16"	59g	2.01oz
	,				



Part#	Description	Build He	eight	Weight	
L-63 1000	Icelock 631 Lanyard (No Adapter)	15mm	9/16"	49g	1.7oz





OSSUR ICELOCK

ICELOCK® 600 SERIES

Part#	Description	Build He	eight	Weight		
L-641000	Icelock 641 Valve (No Adapter)*	15mm	9/16"	40g	1.4oz	0
Part#	Description	Build He	eight	Weight		= 1
L-651000	Icelock 651 Smooth (No Adapter)*	15mm	9/16"	68g	2.4oz	

 $^{{}^{\}star}\text{Use}$ with L-680000 Fabrication Tooling Kit

Part#	Description
L-680000 Icelock 680 Fabrication Tools (Reusable)	
Part#	Description
L-621100	Icelock 621 Adaption Kit*
L-631100	Icelock 631 Adaption Kit*
L-641100	Icelock 641 Adaption Kit*
L-651100	Icelock 651 Adaption Kit*

^{*} For use when changing lock type

SPECIALLY DESIGNED PYRAMIDS FOR ICELOCK 600

Part#	Description	Ratings		£
L-672000	Icelock 672 Titanium Pyramid	166kg	365lbs	≈ €
Part#	Description	Ratings		
L-673000	Icelock 673 Stainless Steel Pyramid	100kg	220lbs	
Part#	Description	Ratings		
L-674000	Icelock 674 Aluminum 4-Hole	100kg	220lbs	
Part#	Description	Ratings		
L-675000	Icelock 675 Titanium 4-Hole	166kg	365lbs	25

RELEASE KEY

Part#	Description
L-692016	A tool to tighten and release the release unit (sold separately)











COMPONENTS FOR ICELOCK 621

Part#	Description	
L-692022	Icelock 600 Fabrication Ring with o-ring and silicone ring	
L-693125	O-ring 35 x 2.5 for Fabrication Ring	
L-692020	Ratchet Lock Body	
L-692110	Funnel	
L-692027	Release Unit, long	
L-192000	Attachment Pin Ratchet, standard w/cap, length 52mm, 13 notches	
L-192003	Attachment Pin Ratchet, short w/cap, length 34mm, 7 notches	
L-192005	Attachment Pin Ratchet, long w/cap, length 65mm, 17 notches	
L-693112	Silicone Seal	

COMPONENTS FOR ICELOCK 631

Part#	Description
L-692022	Fabrication Ring with o-ring and silicone ring
L-693125	O-ring 35 x 2.5 for Fabrication Ring
L-692025	Bottom Attachment, lanyard
L-692110	Funnel
L-392018	Lanyard Cord with connecting screw
L-393012	Cord Cover 40cm
L-392010	Cleat with cover and rivets
L-392016	Pull Handle
L-693112	Silicone Seal
L-392117	Elbow, lanyard

COMPONENTS FOR ICELOCK 641

Part#	Description
L-692022	Fabrication Ring with o-ring and silicone ring
L-693125	O-ring 35 x 2.5 for Fabrication Ring
L-641100	Expulsion Valve/Adaptation Kit 641
L-693112	Silicone Seal

COMPONENTS FOR ICELOCK 651

Part#	Description
L-692022	Fabrication Ring with o-ring and silicone ring
L-692110	Funnel
L-693506	Smooth Pin, 43mm
L-693507	Smooth Pin, standard 53mm
L-693508	Smooth Pin, 63mm
L-693509	Smooth Pin, 75mm
L-692505	Smooth Lock
L-693504	Protective sleeve for push button
L-692501	Release Unit
L-693502	Push Button
L-693503	Dust Cap
L-693112	Silicone Seal

COMPONENTS FOR ICELOCK TITANIUM PYRAMID 672

Part#	Description
L-692142	Pyramid Cap
L-692032	Pyramid Bolt with o-ring
L-693127	O-ring 8 x 2 for Pyramid Bolt
L-693115	Silicone Ring
L-693112	Silicone Seal

COMPONENTS FOR ICELOCK STAINLESS STEEL PYRAMID 673

Part#	Description
L-692142	Pyramid Cap
L-692032	Pyramid Bolt with o-ring
L-693127	O-ring 8 x 2 for Pyramid Bolt
L-693115	Silicone Ring
L-693112	Silicone Seal

COMPONENTS FOR ICELOCK ALIMINUM 4-HOLE ADAPTER 674

Part#	Description
L-293041	Screw M6 x 20mm
L-693112	Silicone Seal
L-693115	Silicone Ring

COMPONENTS FOR ICELOCK TITANIUM 4-HOLE ADAPTER 675

Part#	Description
L-693120	Screw M6 x 20mm, plus
L-693115	Silicone Ring
L-693112	Silicone Seal

COMPONENTS FOR ICELOCK FABRICATION TOOLS 680 (ALL HARDENED STAINLESS STEEL)

Part#	Description
L-692010	Lock Dummy with o-ring
L-693127	O-ring 8 x 2 for Lock Dummy
L-692119	Steel Guide
L-692120	Release Dummy, standard
L-692125	Release Dummy, long
L-692130	Pin Dummy, standard
L-692133	Pin Dummy, short
L-693110	Pin Dummy Bolt
L-692015	Hex Driver with o-ring
L-692017	Cross Driver with o-ring
L-693126	O-ring 4 x 2 for Hex and Cross Drivers









Designed to be used in conjunction with the Iceross Upper \boldsymbol{X} and Iceross Junior liner systems.

- Extremely low build height and compact design
- Light-weight
- Compatible for single or double lamination fabrication method
- 45kg (99lbs) weight limits on components
- Locking mechanisms are replaceable from inside of the socket
- All impact levels

DIAGRAM



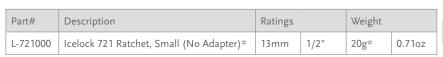




Single lamination Icelock Stainless Steel Pyramid 773



Single lamination Icelock Alloy 4-hole 774









*OSE WITH E-780000 FADRICATION TOOLING KIT		
	Part#	Description
	L-780000	Icelock fabric tooling kit

SPECIALLY DESIGNED PYRAMIDS FOR ICELOCK 700

Pa	art#	Description	Ratings	
L-	773000	Icelock 773 Stainless Pyramid	45kg	99lbs
Do	>rt #	Description	Datings	







RELEASE KEY

Part#	Description
L-792016	A tool to tighten and release the release unit (sold separately)





COMPONENTS FOR RATCHET LOCK 721

Part#	Description
L-792020	Ratchet Lock without Adapter, small
L-792110	Funnel, small
L-792150	Fabrication Ring, small
L-792027	Release Unit, small
L-792031	Pin Adapter*
L-792100	Attachment Pin Ratchet, 32mm
L-792005	Attachment Pin Ratchet, 56mm
L-793112	Silicone Seal, small

^{*}Pin adapter 700 series to adult liner

COMPONENTS FOR FABRICATION (HARDENED STAINLESS STEEL)

Part#	Description
L-792119	Steel Guide, small
L-792120	Release Dummy, small
L-792130	Pin Dummy, small
L-692015	Hex Driver with o-ring
L-792017	Cross Driver with o-ring, small

SUR ADAPTERS

ÖSSUR ADAPTERS

WEIGHT LIMIT 100KG (220LBS)

SOCKET ADAPTERS

4-HOLE SOCKET ADAPTER

Part#	Material	Height		Build Heig	ght	Weight	
A-122100	Aluminum	18.5mm	3/4"	18.5mm	3/4"	70g	2.5oz





MALE PYRAMID INSERT FOR PRONG

Part#	Material	Height		Build Hei	ght	Weight	
A-134300	Stainless Steel Insert	31mm	1 1/4"	7.5mm	5/16"	94g	3.3oz





FEMALE PYRAMID INSERT FOR PRONG

Part#	Material	Height		Build Heig	ght	Weight		
A-144300	Stainless Steel	23mm	7/8"	14mm	9/16"	83g	2.9oz	





4-HOLE ADAPTERS, WITH SCREWS

4-HOLE MALE PYRAMID

Part#	Material	Height		Build Heig	ght	Weight	
A-233100	Aluminum with Stainless Steel Insert	23.5mm	15/16"	9mm	3/8"	62g	2.2oz





4-HOLE FEMALE PYRAMID

Part#	Material	Height		Build Heig	Weight			
A-242100	Aluminum	16mm	5/8"	16mm	5/8"	46g	1.6oz	l





TUBE CLAMPS

MALE PYRAMID TUBE CLAMP

Part#	Material	Height		Build Heig	ght	Weight	
A-333100	Aluminum with Stainless Steel Insert	56mm	2 3/16"	41.5mm	1 5/8"	62g	2.2oz





FEMALE PYRAMID TUBE CLAMP

Part#	Material	Height		Build Heig	Weight		
A-34210	Aluminum	50mm	2"	16mm	5/8"	64g	2.3oz





4-HOLE TUBE CLAMP

Part#	Material	Height		Build Heig	Weight			
A-322100	Aluminum	38mm	1 1/2"	4mm	3/16"	52g	1.8oz	





WEIGHT LIMIT 100KG (220LBS)

SINGLE ADAPTERS

MALE SINGLE ADAPTER - SHORT

Part#	Material	Height		Build Hei	ght	Weight	
A-433110	Aluminum with Stainless Steel Pyramid Insert	50mm	2"	35.5mm	1 3/8"	60g	2.1oz





MALE SINGLE ADAPTER - LONG

Part#	Material	Height		Build He	ight	Weight	į	
A-433120*	Aluminum with Stainless Steel Pyramid Insert	77mm	3"	63mm	2 1/2"	86g	3oz	





FEMALE SINGLE ADAPTER - SHORT

Part#	Material	Height		Build He	ight	Weight		
A-442100*	Aluminum	100mm	4"	100mm	4"	86g	3oz	





FEMALE SINGLE ADAPTER - LONG

Part#	Material	Height	Height		Build Height		t
A-442110*	Aluminum	200mm	7 7/8"	200mm	7 7/8"	153g	5.4oz





STANDARD ADAPTERS

FEMALE DOUBLE ADAPTER - 32MM (1 1/4")

Part#	Material	Height		Build He	ight	Weight	t	
A-542110	Aluminum	32mm	1 1/4"	32mm	1 1/4"	66g	2.3oz	







	•							
Part#	Material	Height		Build Hei	ight	Weight	t	
A-542120	Aluminum	45mm	1 3/4"	45mm	1 3/4"	76g	2.7oz	





FEMALE DOUBLE ADAPTER - 60MM (2 3/9")

Part#	Material	Height	Height		Build Height		t
A-542130	Aluminum	60mm	2 3/9"	60mm	2 3/9"	88g	3.1oz





FEMALE DOUBLE ADAPTER - 75MM (3")

	, ,							
Part#	Material	Height		Build Hei	ght	Weight	t	lr
A-542140	Aluminum	75mm	3"	75mm	3"	100g	3.5oz	





MALE DOUBLE ADAPTER

Part#	Material	Height Build Height		Weight	t		
A-533100	Aluminum with Stainless Steel Pyramid Insert	41mm	1 5/8"	12mm	1/2"	84g	3oz





^{*77}mm (3") overall, can be cut to length 70mm (2 3/4")

 $[\]pm$ 100mm (4") overall, can be cut to length 60mm (2 3/4")

^{*200}mm (7 7/8") overall, can be cut to length 60mm (2 3/4")

COOUR ADAR IERO

WEIGHT LIMIT 100KG (220LBS)

PYLONS AND TUBES

Part#	Material	Length		
A-712010	Tube - Short Aluminum	250mm	9 3/4"	
A-712020	Tube - Long Aluminum	400mm	15 3/4"	



Part#	Material	Length	
A-742010	Female Pylon - Short Aluminum/Stainless Steel	250mm	9 3/4"
A-742020	Female Pylon - Long Aluminum/Stainless Steel	400mm	15 3/4"



Part#	Material	Length	
A-762111	Female Pylon Kit 1- Short Aluminum/Stainless Steel	250mm	9 3/4"
A-762121	Female Pylon Kit 1- Long Aluminum/Stainless Steel	400mm	15 3/4"



HEIGHT ADJUSTABLE PYLON

Part#	Material	aterial Min. Height		Min. Build Height		Range of A	djustment	Weight	
A-542350	Aluminum	77mm	3"	76mm	3"	77-95mm	3-3 3/4"	190g	6.7oz





HEIGHT ADJUSTABLE PYLON - LONG

Part#	Material	Material Min. Height		Min. Build Height		Range of Ad	Weight		
A-542360	Aluminum	94mm	3 3/4"	94mm	3 3/4"	94-128mm	3 3/4-5"	220g	7.8oz





FOOT ADAPTER

SACH FOOT ADAPTER

Part#	Material	Height		Build He	eight	Weigh	t	
A-833100	Aluminum with Stainless Steel Pyramid insert	25mm	1"	9.5mm	3/8"	105g	3.7oz	





SHIFT ADAPTERS

FEMALE PYRAMID TUBE CLAMP WITH 14MM OFFSET (9/16")

Part#	Material	Height		Build Hei	ight	Weight		
A-342430	Aluminum	69mm	2 11/16"	35mm	2 3/8"	135g	4.8oz	





WEIGHT LIMIT 125KG (275LBS)

4-HOLE FEMALE PYRAMID WITH 20/20 OFFSET

Part#	Material	Height		Build He	ight	Weigh	t	
A-242500	Aluminum	22mm	7/8"	22mm	7/8"	118g	4.2oz	





MALE-FEMALE DOUBLE ADAPTER WITH 8MM OFFSET AND 10 DEGREES ANGLE

Part#	Material	Height			Build Height		t
A-554700	Stainless steel	40mm	1 37/64"	24mm	15/16"	153g	5.8oz





EURO 4-HOLE ADAPTER

Part#	Material	terial Height Build Height				Weight	
A-122300	Aluminum	11mm	7/16"	11mm	7/16"	70g	2.5oz





WEIGHT LIMIT 136KG (300LBS)

4-HOLE ADAPTERS, WITH SCREWS

4-HOLE MALE PYRAMID WITH ROTATION

Part#	Material	Height		Build Hei	ght	Weight	
M625400	Stainless Steel	25mm	1"	10.5mm	7/16"	145g	5.1oz



4-HOLE PYRAMID RECEIVER WITH ROTATION

Part#	Material	Height	Height Build		Build Height		
M626400	Stainless Steel	19mm	6/8"	19mm	6/8"	115g	4.1oz



SOCKET ADAPTERS

4-HOLE CONNECTION PLATE

Part#	Material	Height			Build Height		
1651014	Aluminum	9mm	3/8"	9mm	3/8"	60g	2.1oz



WEIGHT LIMIT 166KG (365LBS)

SOCKET ADAPTERS

MALE PYRAMID SOCKET ADAPTER

Part#	Material	Height	Height		Build Height		
A-135100	Titanium	23mm	7/8"	8.5mm	5/16"	58g	2oz





4-HOLE SOCKET ADAPTER

Part#	Material	Height		Build Hei	ght	Weight	
A-125100	Titanium	18.5mm	3/4"	18.5mm	3/4"	112g	4oz





4-PRONG SOCKET ADAPTER

Part#	Material	Height		Build He	ight	Weight	
A-114040	Stainless Steel	8mm	5/16"	8mm	5/16"	158g	5.6oz





3-PRONG SOCKET ADAPTER

Part#	Material	Height		Build Hei	ight	Weight	
A-114030	Stainless Steel	8mm	5/16"	8mm	5/16"	124g	4.4oz





MALE PYRAMID INSERT FOR PRONG

Part#	Material	Height		Build He	ight	Weight	
A-135300	Titanium	31mm	1 1/4"	7.5mm	5/16"	56g	2oz





FEMALE PYRAMID INSERT FOR PRONG

Part#	Material	Height		Height Build Height		Weight	
A-145300	Titanium	23mm	7/8"	14mm	9/16"	53g	1.9oz





FEMALE PYRAMID INSERT FOR PRONG LP

Part#	Material	Height		Build He	ight	Weight		
A-145310	Titanium	9mm	3/8"	9mm	3/8"	33g	1.16oz	L





SUR ADAPTERS

WEIGHT LIMIT 166KG (365LBS)

4-HOLE ADAPTERS, WITH SCREWS

4-HOLE MALE PYRAMID

Part#	Material	Height		Build Hei	ght	Weight		
A-235100	Titanium	23mm	7/8"	8.5mm	5/16"	54g	1.9oz	





4-HOLE MALE PYRAMID WITH ROTATION

Part#	Material	Height	Height		Height Build Height		ght	Weight	
A-235300	Titanium	25mm	1"	10.5mm	7/16"	72g	2.5oz		





4-HOLE MALE PYRAMID WITH 5/16" / 8MM OFFSET

Part#	Material	Height		Build Hei	ght	Weight	
A-235400	Titanium	23mm	7/8"	8.5mm	5/16"	65g	2.3oz





4-HOLE FEMALE PYRAMID

Part#	Material	Height	Height		Build Height Weigh		nt	
A-245100	Titanium	15.5mm	5/8"	15.5mm	5/8"	64g	2.3oz	





4-HOLE FEMALE PYRAMID WITH ROTATION

Part#	Material	Height		Build Hei	ght	Weight	
A-245300	Titanium	17.5mm	11/16"	17.5mm	11/16"	76g	2.7oz





TUBE CLAMPS

MALE PYRAMID TUBE CLAMP

Part#	Material	Height	Height		ght	Weight	
A-335100	Titanium	56mm	2 3/16"	5.5mm	3/16"	82g	2.8oz





FEMALE PYRAMID TUBE CLAMP

Part#	Material	Height	Height		ght	Weight	
A-34510) Titanium	50mm	2"	14mm	9/16"	78g	2.8oz





4-HOLE TUBE CLAMP

	-							
Part#	Material	Height		Height Build Height		Weight		
A-325100	Titanium	38mm	1 1/2"	2mm	1/16"	68g	2.4oz	





ÖSSUR ADAPTERS

WEIGHT LIMIT 166KG (365LBS)

SINGLE ADAPTERS

MALE SINGLE ADAPTER - SHORT

Part#	Material	Height		Build Heig	ght	Weight	
A-435110	Titanium	50mm	2 3/16"	35.5mm	3/16"	80g	2.8oz





MALE SINGLE ADAPTER - LONG

Part#	Material	Height		Build Heig	ght	Weight	
A-435120*	Titanium	77mm	3"	63mm	1 1/2"	103g	3.6oz





FEMALE SINGLE ADAPTER

Part#	Material	Height		Build Heig	ght	Weight	
A-445 100°	Titanium	100mm	3 15/16"	100mm	3 15/16"	118g	4.2oz





DOUBLE ADAPTERS

FEMALE DOUBLE ADAPTER - 32MM (11/4")

Part#	Material	Height		Build Heig	ght	Weight	
A-545110	Titanium	32mm	1 1/4"	32mm	1 1/4"	90g	3.2oz





FEMALE DOUBLE ADAPTER - 45MM (13/4")

Part#	Material	Height		Build Hei	ght	Weight	
A-545120	Titanium	45mm	1 3/4"	45mm	1 3/4"	102g	3.6oz





FEMALE DOUBLE ADAPTER - 60MM (2 3/8")

	·						
Part#	Material	Height		Build Height		Weight	
A-545130	Titanium	60mm	2 3/8"	60mm	2 3/8"	119g	4.2oz





FEMALE DOUBLE ADAPTER - 75MM (2 15/16")

I LIVIT (LL D	30BEE 78711 TER 73111111 (2 13) 10)						
Part#	Material	Height		Build Heig	ght	Weight	
A-545140	Titanium	75mm	2 15/16"	75mm	2 15/16"	135g	4oz





MALE DOUBLE ADAPTER

Part#	Material	Height		Build Hei	ght	Weight		
A-535100	Titanium	41mm	1 5/8"	12mm	1/2"	98g	3.5oz	





^{*77}mm (3") overall, can be cut to length 70mm (2 3/4")

 $[\]pm 100 mm$ (3 15/16") overall can be cut to 60mm (2 3/8") length

SOUR AUAR IERO

WEIGHT LIMIT 166KG (365LBS)

PYLONS AND TUBES

FEMALE PYLON TITANIUM, WP - LONG & SHORT

Part#	Material	Length	
A-748030	Titanium Female Pyramid, Aluminum Tube	250mm	9 3/4"
A-748040	Titanium Female Pyramid, Aluminum Tube	400mm	15 3/4"



FEMALE PYLON KIT TITANIUM, WP – LONG & SHORT

Part#	Material	Length	
A-764111	Titanium Female Pyramid, Aluminum Tube, Titanium Tube Clamp	250mm	9 3/4"
A-764121	Titanium Female Pyramid, Aluminum Tube, Titanium Tube Clamp	400mm	15 3/4"



FOOT ADAPTER

SACH FOOT ADAPTER

Part#	Material	Height		Build He	ight	Weight	
A-835100	Titanium	25mm	1"	9.5mm	3/8"	110g	3.8oz





SHIFT ADAPTERS

SHIFT ADAPTER WITH TITANIUM

Part#	Material	Height		Build He	ight	Weight	
A-645210	Titanium	60mm	2 3/8"	60mm	2 3/8"	208g	7.3oz





ÖSSUR UPPER EXTREMITY

CHARACTERISTICS

SMART CONTROL

The wrist can be directly rotated without changing grip, using SMART control.

SMART control is calibrated during set up of the prosthesis to the individual users unique muscle activities.



SMART CONTROL

MUSCLE CONTROL

Triggers are specific muscle signals that are used to instruct the i-Limb and i-Digits to activate a specific grip.



MUSCLE CONTROL

PROXIMITY CONTROL

Grip Chips are small Bluetooth enabled devices that allow users to enter any available grips, simply by moving their i-Limb Quantum device close to an object where a grip chip is placed.



PROXIMITY CONTROL

APP CONTROL

Quick Grips provide instant access to various pre-programmed and custom My Grips, allowing huge versatility and flexibility in customizing the hands for a variety of daily activities. Use Quick Grips with a number of mobile devices, including the Apple Watch.



APP CONTROL

GESTURE CONTROL

i-Mo Technology enables an automated grip to be accessed by moving the i-Limb Quantum in one of four directions. The 4 chosen grips can be easily changed via the mobile app.



GESTURE CONTROL

HIGH / LOW

If the beginning of the muscle signal rises quickly the wrist will rotate. With the direction determined based on whether the action was from the open or close electrode.



HIGH / LOW

Low: A slow (or low) rising beginning of the muscle signal with operate the open/closing of the i-limb hand.

CO-CONTRACTION

Co-contraction is a switching method to move between hand and wrist control.



If the user co-contracts (a quick rising of both open/close signals together) the prosthesis will switch from hand to wrist control. The open and close muscle actions will now rotate the wrist palm up and palm down. Another co-contraction will CONTRACTION return the prosthesis back to hand control.

i-LIMB® FEATURE OVERVIEW



i-Limb® Quantum





i-Limb® Access

Compliant Grip with proportional control
Powered Thumb with manual override
Gesture Control i-Mo™ Technology
App Control Quick Grips™
Muscle Control Triggers
Proximity Control Grip Chips™
24 automated grips
12 Custom My Grips™
Speed & strength boost
Vari-Grip
Natural hand mode
Auto-Grasp
Hand health check via Biosim/My i-Limb app
XS, S, M, L

Compliant Grip with proportional control
Powered Thumb with manual override
App control Quick Grips™
Muscle Control Triggers
18 automated grips
Speed & strength boost
Vari-Grip
Natural hand mode
Auto-Grasp
Hand health check via Biosim/My i-Limb app
XS, S, M, L

i-Limb® Access
Compliant Grip with proportional control
Manually Rotatable Thumb
App control Quick Grips™
Muscle Control Triggers
12 automated grips
Speed & strength boost
Auto-Grasp
Hand health check via Biosim/My i-Limb app
XS, S, M, L

i-LIMB® QUANTUM

The i-Limb Quantum is Össurs premium multi-articulating myoelectric hand. It is crafted with titanium digits for 50% increase in carry load, up to 30% more grip force and 30% speed boost to enhance natural motion, strength and functionality.

Incorporating gesture control, the i-Limb Quantum is the only myoelectric hand which can change grips with a gesture. Enabled by moving the i-Limb Quantum in one of four directions to access the desired grip.

With its five independently motorized fingers and powered thumb rotation, with manual override, it provides the dexterity, coordination and finesse to handle a wide range of daily activities.

- Electronically rotating thumb, with manual override, automatically switches between lateral and oppositional grip patterns for optimum grip
- Select from up to 36 different grips available, both preprogrammed and customized to suit users daily activities
- Vari-Grip™ feature provides additional grip strength when applied
- Auto-Grasp™ anti drop safety feature to prevent objects from slipping out of grasp
- Touch Care package offers warranty support for up to 5 years
- Biosim™ and My i-Limb™ Apps for set up and personalization of grips and features
- Available in 4 sizes extra small*, small, medium and large
- Multiple covering options available to suit individual lifestyles

* titanium not available on XS

CONTROL METHODS









i-MO™ GESTURE CONTROL

TRIGGERS MUSCLE CONTROL QUICK GRIPS™

GRIP CHIPS™ PROXIMITY CONTROL

Device Weight			
	Extra Small	Small	Medium/Large
QWD	472g/1.04lbs	542g/1.13lbs	528g/1.16lbs
WD	432g/0.95lbs	472g/1.04lbs	488g/1.08lbs
Flexion Wrist	572g/1.26lbs	612g/1.35lbs	628g/1.38lbs
Friction Wrist	467g/1.03lbs	507g/1.12lbs	523g/1.15lbs

Technical Info	ormation	
Voltage	7.4 V (nominal)	
Max. Current	5 A	
Battery Capacity	Rechargeable lithium polymer; 7.4 V (nominal); 2000 mAh capacity; 1300 mAh capacity	
Max. hand load limit (static limit)	40kg/88lbs (Extra Small) 90kg/198lb (Small/Medium/Large)	
Finger carry load (static limit)	20kg/44lbs (Extra Small) 48kg/71lbs (Small/Medium/Large)	
Time from full open to full close	0.8 seconds	



WWW.OSSUR.COM



i-LIMB® QUANTUM

i-LIMB QUANTUM PACKAGES

TBX50140	i-Limb Quantum	PK1 i-Limb Quantum QWD/WD/ Friction
TBX50470	i-Limb Quantum - Titanium	PK1 i-Limb Titanium Quantum QWD/WD/ Friction

Includes:

Electrode Kit
Socket Kit
Battery
QWD/WD/Friction Wrist
6 Coverings

Choose from i-Limb Skin Active, activeTS contour, contourTS, natural i-Limb skin coverings

TBX50141	i-Limb Quantum	PK2 i-Limb Quantum Flexion
TBX50471	i-Limb Quantum - Titanium	PK2 i-Limb Titanium Quantum Flexion

Includes:

Electrode Kit
 Socket Kit
 Battery
 Flexion Wrist
 Car Charger
 iPod Touch
 Mains Charger
 6 Coverings

 $Choose \ from \ i\text{-}Limb\ Skin\ Active,\ activeTS\ contour,\ contourTS,\ natural\ i\text{-}Limb\ skin\ coverings}$

TBX50142	i-Limb Quantum	PK3 i-Limb Quantum QWD/WD/ Friction
TBX50472	i-Limb Quantum - Titanium	PK3 i-Limb Titanium Quantum QWD/WD/ Friction

Includes:

Electrode Kit

• Car Charger

6 Coverings

Socket KitBatteryiPod TouchMains Charger

• QWD/WD/Friction Wrist • Grip Chips

Choose from i-Limb Skin Active, activeTS contour, contourTS, natural i-Limb skin coverings

TBX50143	i-Limb Quantum	PK4 i-Limb Quantum Flexion	
TBX50473	i-Limb Quantum - Titanium	PK4 i-Limb Titanium Quantum Flexion	

Includes:

• Electrode Kit

• Car Charger

• 6 Coverings

Socket Kit
 Battery
 Mains Charger

 $\bullet \ \ \, \text{Flexion Wrist} \qquad \bullet \ \ \, \text{Grip Chips} \\ \text{Choose from i-Limb Skin Active, active-TS contour, contourTS, natural i-Limb skin coverings} \\$

TBX50144	i-Limb Quantum	PK5 i-Limb Quantum QWD/WD/ Friction
TBX50474	i-Limb Quantum - Titanium	PK5 i-Limb Titanium Quantum QWD/WD/ Friction

Includes:

• Electrode Kit

• Car Charger

• 6 Coverings

Socket Kit
 Battery
 QWD/WD/Friction Wrist
 Grip Chips

2 i-Limb Skin Match and 4 other coverings: choose from i-Limb Skin Active, activeTS, contour, contourTS, natural i-Limb skin coverings

TBX50145	i-Limb Quantum	PK6 i-Limb Quantum Flexion
TBX50475	i-Limb Quantum - Titanium	PK6 i-Limb Titanium Quantum Flexion

Includes:

• Electrode Kit

• Car Charger

• 6 Coverings

Socket Kit
Battery
Flexion Wirs
iPod Touch
Mains Charger
Grip Chips

2 i-Limb Skin Match and 4 other coverings: choose from i-Limb Skin Active, activeTS, contour, contourTS, natural i-Limb skin coverings

i-LIMB® WRIST

The i-Limb Wrist and i-Limb Quantum hand together offer new levels of functionality to the user.

Suitable for individuals with trans-radial level adsence.

- Simultaneous wrist rotation upon grip selection eliminates the requirement to position the hand and wrist separately
- Smart control allows the user to directly rotate their wrist from their unique muscle actions
- Conventional rotational control methods of co-contraction and High/Low are also available
- Speed boost
- Set up via Biosim app on iPad
- Dual site digital electrodes (compact and remote options available)
- Unique expansion ring fitment into socket
- i-Limb Wrist also compatible with i-Limb Ultra and i-Limb Access hands in which case the simultaneous rotation feature is not available



CONTROL METHODS







SMART CONTROL

HIGH / LOW

CO-CONTRACTION

Device Weight	
TBX50547	i-Limb Wrist Kit with compact electrodes
TBX50548	i-Limb Wrist Kit with remote electrodes
Note: kit includes i-Limb Wrist, fabrication dummies, torque drivand digital electrodes	
PL544009	Digital electrode kit: compact
PL544008	Digital electrode kit: remote

Technical Information		
Weight:	150g	
Length to wrist face	56mm	

WWW.OSSUR.COM



i-LIMB® ULTRA

A myoelectric, multi-articulating prosthetic hand with five individually powered digits. Electrically rotating thumb with manual overide.

- Individually motorized digits with compliant grip and stall-out ability
- Electronically rotatable thumb, with manual override, automatically switches between lateral and oppositional positions
- With our speed boost feature, digit speed can be increased by up to 30%
- App control provides instant access to Quick Grips™ at the touch of an icon.
- Muscle control uses specific muscle signals called triggers to instruct the hand to activate a specific grip
- 18 different automated grip options available
- Vari-Grip[™] feature for additional grip strength
- Auto-Grasp™ anti drop safety feature for added reassurance
- Biosim[™] and My i-Limb[™] Apps
- · Available in 4 sizes extra small, small, medium and large
- Multiple covering options available





The i-Limb Ultra is also available with titanium strengthened fingers, which increase the carry load by 50%.

Available in the sizes S / M and L.

CONTROL METHODS





TRIGGERS MUSCLE CONTROL

OUICK GRIPS APP CONTROL

Device Weight			
	Extra Small	Small	Medium/Large
QWD	472g/1.04lbs	512g/1.13lbs	528g/1.16lbs
WD	432g/0.95lbs	472g/1.04lbs	488g/1.08lbs
Flexion Wrist	572g/1.26lbs	612g/1.35lbs	628g/1.38lbs
Friction Wrist	467g/1.03lbs	507g/1.12lbs	523g/1.15lbs

Technical Informa	Technical Information	
Voltage	7.4V (nominal)	
Max. Current	5A	
Battery Capacity	Rechargeable lithium polymer; 7.4V (nominal); 2000mAh capacity; 1300mAh capacity	
Max. hand load limit (static limit)	40kg/88lbs (Extra Small) 90kg/198lb (Small/Medium/Large)	
Finger carry load (static limit)	20kg/44lbs (Extra Small) 32kg/71lbs (Small/Medium/Large)	
Time from full open to full lose	0.8 seconds	

i-LIMB® ULTRA

i-LIMB ULTRA PACKAGES

TBX50185	i-Limb Ultra	PK1 i-Limb Ultra QWD/WD/ Friction
TBX50186	w Ultra	PK2 i-Limb Ultra Flexion

Includes:

Electrode Kit
Socket Kit
Battery
Mains Charger

TBX50482	i-Limb Ultra - Titanium	PK1 i-Limb Titanium Ultra QWD/WD/ Friction
TBX50483	i-Limb Ultra - Titanium	PK2 i-Limb Titanium Ultra Flexion

316

Includes:

Electrode Kit
Socket Kit
Battery
Flexion Wrist
Car Charger
iPod Touch
Mains Charger
6 Coverings

• Flexion Wrist • 6 Coverings Choose from i-Limb Skin Active, activeTS contour, contourTS, natural i-Limb skin coverings

WWW.OSSUR.COM

i-LIMB® ACCESS

A myoelectric, multi-articulating prosthetic hand that offers five individually powered digits and manually rotatable thumb.

- Individually motorized digits with compliant grip and stall-out ability
- Manually rotatable thumb that can be positioned between lateral and oppositional mode for creating different grip positions
- With our speed boost feature, digit speed can be increased by up to 30%
- App control provides instant access to Quick Grips $^{\text{TM}}$ at the touch of an icon.
- Muscle control uses specific muscle signals called triggers to instruct the hand to activate a specific grip
- 12 different automated grip options available.
- Biosim[™] and My i-Limb[™] Apps
- Available in 4 sizes extra small, small, medium and large
- Multiple covering options available

CONTROL METHODS





TRIGGERS MUSCLE CONTROL

QUICK GRIPS

Device Weight			
	Extra Small	Small	Medium/Large
QWD	432g/0.95lbs	468g/1.03lbs	478g/1.05lbs
WD	392g/0.86lbs	428g/0.94lbs	438g/0.97lbs
Flexion Wrist	532g/1.17lbs	568g/1.25lbs	578g/1.27lbs
Friction Wrist	427g/0.94lbs	463g/1.02lbs	473g/1.04lbs





The i-Limb Access is also available with titanium strengthened fingers, which increase the carry load by 50%.

Available in the sizes S / M and L.

Technical Information	
Voltage	7.4V (nominal)
Max. Current	5A
Battery Capacity	Rechargeable lithium polymer; 7.4V (nominal); 2000mAh capacity; 1300mAh capacity
Max. hand load limit (static limit)	40kg/88lbs (Extra Small) 90kg/198lb (Small/Medium/Large)
Finger carry load (static limit)	20kg/44lbs (Extra Small) 32kg/71lbs (Small/Medium/Large)
Time from full open to full close	0.8 seconds

i-LIMB® ACCESS

i-LIMB ACCESS PACKAGES

TBX50042	i-Limb Access	PK1 i-Limb Access QWD/WD/ Friction
TBX50484	i-Limb Access - Titanium	PK1 i-Limb Titanium Access QWD/WD/ Friction

All packages include:

Socket KitBatteryCar Charger6 Coverings

Mains Charger

• QWD/WD/Friction Wrist

TBX50043	i-Limb Access	PK2 i-Limb Access Flexion
TBX50485	i-Limb Access - Titanium	PK2 i-Limb Titanium Access Flexion

318

All packages include:

Socket Kit Battery Car Charger 6 Coverings

Mains ChargerFlexion Wrist

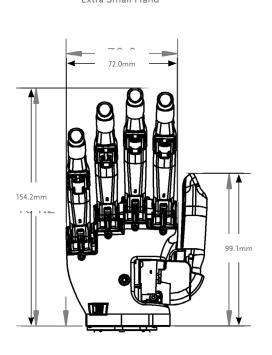
WWW.OSSUR.COM

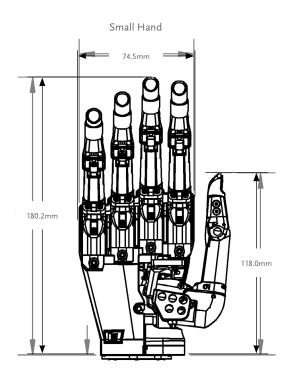
i-LIMB®

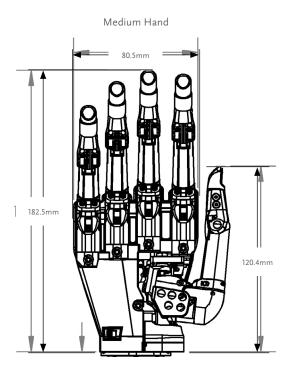
DIMENSIONS

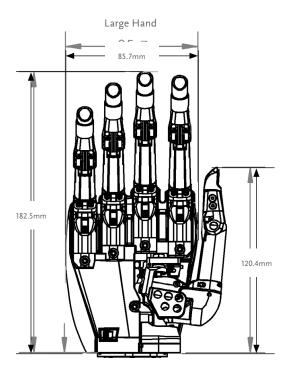
Not to scale

Extra Small Hand









i-LIMB®

WRIST OPTIONS

The i-Limb hand range is available with a variety of wrist options

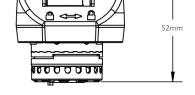
Flexion Wrist

The Flexion Wrist offers passive wrist flexion and extension with the ability to lock it in 5 positions; $+40^{\circ} +20^{\circ} 0^{\circ} -20^{\circ} -40^{\circ}$. The wrist is locked/unlocked with a simple magnetic lock.

Shock absorption is provided reducing forces transferred to the residual limb.

The Flexion Wrist offers the user the ability complete functional daily activities more comfortably with a reduction in compensatory

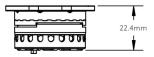
Weight: 161g / 0.35lbs



Quick Wrist Disconnect

Quick Wrist Disconnect (QWD) offers manual wrist rotation. The hand can be easily fitted to and removed from the prosthesis by the

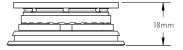
Weight: 54g / 0.12lbs



Friction Wrist

Friction Wrist is suitable for individuals with a long residual limb, offering manual wrist rotation. The hand cannot be removed from the prosthesis by the user.

Weight: 49g / 0.11lbs

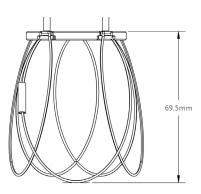


Wrist Disarticulation

Wrist disarticulation (WD) is the lowest profile attachment, making it ideal for users with a long residual limb.

A lamination basket is fabricated directly to the socket. No rotation of the hand is possible, and the user is not able to remove the hand from the prosthesis.

Weight: 17g / 0.04lbs



i-LIMB®

ACCESSORIES

Grip Chips™

Can be used to store grips or favourites for i-Limb® and i-Digits $^{\text{TM}}$.

Part#	Description
PL238300A	Grip Chips Starter Kit & App Activation

Toolkit

Required for maintenance of the i-Limb® hand.

Part#	Description
PL177001	Repair Tool Kit T10
PL177002	Repair Tool Kit T6
PL177003	Repair Tool Kit T8
PL177004	Repair Tool Kit T6 with torque driver

Coupling Piece & Coaxial Plug

For QWD connection.

Picture	Part#	Description
1	PL091032	Coupling piece
2	PL091036	4-way Coaxial Plug

Lamination Ring

For lamination into prosthesis for QWD connection.

Picture	Part#	Description
3	089003	Lamination Ring 50 mm
	091037	Lamination Ring 45 mm

QWD Tool

Required for assembly of a QWD.

Picture	Part#	Description
4	091084	Quick Wrist Disconnect (QWD) tool

WD Lamination Plate-Basket Assembly

For lamination into prosthesis with WD connection.

Picture	Part#	Description
5	SA149003	WD Lamination Plate/Basket Assembly

Electrode Kits

Part#	Description
PL091067	Single Site Socket Component Kit, including one Electrode Kit
PL091068	Dual Site Socket Component Kit,, including two Electrode Kits











ELECTRODES

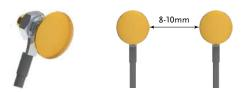
REMOTE ELECTRODES

- For use with all i-Limb® hands
- Can offer improved comfort within the socket as closely follow the contours of the residual limb
- \bullet Gold-plated domes for optimized EMG signal
- 50Hz or 60Hz
- Dimensions 23mm x 17.4mm x 5.6mm
- 10mm diameter electrode domes
- Optimum electrode dome spacing is 8-10mm
- Gain selection, 1-7. For optimal performance, 4 is the recommended setting
- Gain and threshold can be adjusted through $\mathsf{Biosim}^{\mathsf{TM}}$

Part#	Description
PL069466	50Hz single site remote electrode kit, 300mm cable
PL069467	60Hz single site remote electrode kit, 300mm cable
PL069468	50Hz single site remote electrode kit, 600mm cable
PL069469	60Hz single site remote electrode kit, 600mm cable







The improvement in EMG amplitude is greater than $20\,\%$ when using gold-plated electrodes.

WWW.OSSUR.COM

ELECTRODES

COMPACT ELECTRODES


- For use with all i-Limb® hands
- Medical grade stainless steel electrode contacts
- 50Hz or 60Hz
- Protection against dust and water spray, compliant with IP64
- Dimensions 26.8mm x 18.4mm x 9.7mm
- Gain selection 1-7
- Gain and threshold can be adjusted using $\mathsf{Biosim}^{\mathsf{TM}}$ software

Additional Kit Contents:

- Lamination and thermoplastic dummies
- Electrode cable (choice of 300mm or 600mm) and insulated displacement connector
- Electrode gain adjustment tool
- Socket attachment screws and anchors

Part#	Description
PL091050	Compact Electrode Kit, 50Hz (300mm cable)
PL091060	Compact Electrode Kit, 60Hz (300mm cable)
PL091127	Compact Electrode Kit 50Hz (600mm cable)
PL091128	Compact Electrode Kit 60Hz (600mm cable)
PL091029	3-way cable 300mm
PL091030	3-way cable 600mm







CHARGERS & BATTERIES

MAGNETIC CHARGER PORT

- Touch sensitive on/off switch.
- LED battery indicator with low level warning light
- Fail-safe feature battery reserve prevents hand locking in closed position

Össur Touch Solutions batteries are required for use with i-Limb $^{\otimes}$ hands.



Part#	Description
PL000290	Magnetic charge port, including cable adaptor
PL000335	2000mAh battery
PL000336	1300mAh battery

		i-Limb 1300mAh Battery	i-Limb 2000mAh Battery
Capacity		1300mAh	2000mAh
_	Length	70mm (2.76")	80mm (3.17")
Battery Dimensions	Width	35mm (1.39")	44mm (1.74")
Billicitations	Height	6mm (0.24")	7.5mm (0.30")
Application		Moderate Use	Heavy Use

CHARGERS

Only approved chargers should be used with products from the Touch Solutions range. Different chargers are available for different countries. Please ensure you use the correct charger for your product.

Picture	Part#	Description
1	PL000291	Mains charger power supply unit (also order mains cable)
	000312	Mains cable with UK plug
	000313	Mains cable with EU plug
	000224	Mains cable with US plug
	000315	Mains cable with Aus plug
	000316	Mains cable with SA plug
2	PL000292	Car charger





CHARGERS & BATTERIES

i-LIMB® POWER PACK


The i-Limb Power Pack is for users who want the ability to easily replace batteries and are offered with or without a switch block.

Battery housing is fabricated on the outside of socket, allowing for easy access to replace the batteries.

Replaceable battery kits include the following items:

- 1 dual battery housing unit
- 4 Removable 800mAh batteries with low battery LED indicator; battery LED will glow RED when batteries are below 10% charge
- 2 Battery housing dummies
- · Dual battery charger base unit
- · Wall charging unit
- Switch Block (is typically used in conjunction with a wrist rotator or for patients who would like a power off control on the socket)
- Switch template (if switch block is ordered). This template is to be applied to the desired position on the socket to help guide drill holes.
- 2 Battery Pull cords. Beneficial for bi-lateral users, the battery pull cord provides a simple solution for removing the battery from the socket.
- Car charger

Part#	Description
PL238149	Replaceable Battery Assembly Kit
PL238163	Replaceable Battery Assembly Kit w/ switch block









Charger base unit



800mAh battery

Wall charger



i-LIMB® SKIN ACTIVE AND TS COVERS

The i-Limb Skin Active cover is designed for the i-Limb hands and will fully cover the hand. The palm and inner surface of the cover provide some frictional properties for slip resistance when gripping. The back of the glove is smooth to allow the hand to easily move through sleeves of clothing.

The i-Limb Skin Active TS allows users to use touchscreen devices such as smartphones or tablets with compatible i-Limb prostheses.

Note: for large i-Limb hands order medium covering.



i-Limb Skin Active Codes

Part#	Description
PL353002	i-Limb Skin Active RH extra small Clear
PL353003	i-Limb Skin Active LH extra small Clear
PL353000	i-Limb Skin Active RH extra small Black
PL353001	i-Limb Skin Active LH extra small Black
092025	i-Limb Skin Active RH small Clear
092026	i-Limb Skin Active LH small Clear
092029	i-Limb Skin Active RH small Black
092030	i-Limb Skin Active LH small Black
092023	i-Limb Skin Active RH medium Clear
092024	i-Limb Skin Active LH medium Clear
092027	i-Limb Skin Active RH medium Black
092028	i-Limb Skin Active LH medium Black
TBX50045	i-Limb Skin Active (black or clear) x 4

i-Limb Skin Active TS Codes

Part#	Description
PL380002	i-Limb Skin Active RH extra small Clear TS
PL380003	i-Limb Skin Active LH extra small Clear TS
PL380000	i-Limb Skin Active RH extra small Black TS
PL380001	i-Limb Skin Active LH extra small Black TS
MP092025	i-Limb Skin Active RH small Clear TS
MP092026	i-Limb Skin Active LH small Clear TS
MP092029	i-Limb Skin Active RH small Black TS
MP092030	i-Limb Skin Active LH small Black TS
MP092023	i-Limb Skin Active RH medium Clear TS
MP092024	i-Limb Skin Active LH medium Clear TS
MP092027	i-Limb Skin Active RH medium Black TS
MP092028	i-Limb Skin Active LH medium Black TS
TBX50047	i-Limb Skin Active TS (black or clear) x 4





i-LIMB® SKIN CONTOUR AND TS COVERS

The i-Limb Skin Contour cover is a soft silicon glove that is anatomically shaped and is equipped with a slip coating inside for ease of donning & doffing.

The thicker tips and looser fitting on the i-Limb hand provides increased durability.

The i-Limb Skin Contour cover is available in 2 colors: clear and black

Also available with Touch Screen (TS) option.

Note: for large i-Limb hands order medium covering.



i-Limb Skin Contour codes

Part#	Description
PL353004	i-Limb Skin Contour RH extra small Clear
PL353005	i-Limb Skin Contour LH extra small Clear
PL353014	i-Limb Skin Contour RH extra small Black
PL353015	i-Limb Skin Contour LH extra small Black
PL354004	i-Limb Skin Contour RH small Clear
PL354005	i-Limb Skin Contour LH small Clear
PL354014	i-Limb Skin Contour RH small Black
PL354015	i-Limb Skin Contour LH small Black
PL355004	i-Limb Skin Contour RH medium Clear
PL355005	i-Limb Skin Contour LH medium Clear
PL355014	i-Limb Skin Contour RH medium Black
PL355015	i-Limb Skin Contour LH medium Black
TBX50053	i-Limb Skin Contour x 4

i-Limb Skin Contour TS codes

Part#	Description
PL380004	i-Limb Skin Contour RH extra small Clear TS
PL380005	i-Limb Skin Contour LH extra small Clear TS
PL380012	i-Limb Skin Contour RH extra small Black TS
PL380013	i-Limb Skin Contour LH extra small Black TS
PL381004	i-Limb Skin Contour RH small Clear TS
PL381005	i-Limb Skin Contour LH small Clear TS
PL381012	i-Limb Skin Contour RH small Black TS
PL381013	i-Limb Skin Contour LH small Black TS
PL382004	i-Limb Skin Contour RH medium Clear TS
PL382005	i-Limb Skin Contour LH medium Clear TS
PL382012	i-Limb Skin Contour RH medium Black TS
PL382013	i-Limb Skin Contour LH medium Black TS
TBX50054	i-Limb Skin Contour TS x 4

i-LIMB® SKIN NATURAL COVERS

The i-Limb Skin Natural Cover is designed to be close to natural human anatomy. A color swatch is available to select the closest color match between clients natural skin color and the color of the i-Limb Skin Natural Cover. There are 18 color options for the i-Limb Skin Natural Cover.

The i-Limb Skin Natural Covers extend to just proximal to the wrist level. For coverage of the forearm section of the prosthesis, forearm sleeves are available in the corresponding colors.

Note: for large i-Limb hands order medium covering.



	Extra small		Small		Medium	
Color	LH	RH	LH	RH	LH	RH
1	066582	066564	066509	066491	066473	066455
2	066583	066565	066510	066492	066474	066456
3	066584	066566	066511	066493	066475	066457
4	066585	066567	066512	066494	066476	066458
5	066586	066568	066513	066495	066477	066459
6	066587	066569	066514	066496	066478	066460
7	066588	066570	066515	066497	066479	066461
8	066589	066571	066516	066498	066480	066462
9	066590	066572	066517	066499	066481	066463
10	066591	066573	066518	066500	066482	066464
11	066592	066574	066519	066501	066483	066465
12	066593	066575	066520	066502	066484	066466
13	066594	066576	066521	066503	066485	066467
14	066595	066577	066522	066504	066486	066468
15	066596	066578	066523	066505	066487	066469
16	066597	066579	066524	066506	066488	066470
17	066598	066580	066525	066507	066489	066471
18	066599	066581	066526	066508	066490	066472

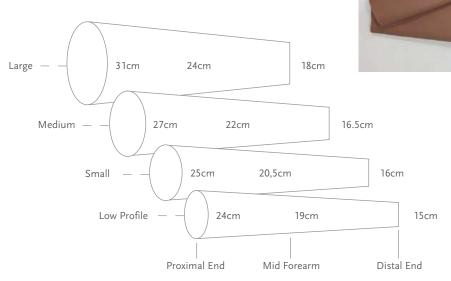
328

WWW.OSSUR.COM

i-LIMB® SKIN NATURAL FOREARM SLEEVES

i-Limb Skin Natural Forearm Sleeves offer a cosmetic cover for the forearm section of the prosthesis, for those individuals who wish the forearm of the prosthesis to be covered. Available in 4 circumference sizes (low profile, small, medium, large) to fit the dimensions of the forearm of the prosthesis. 18 color options are available.

Forearm sleeves are 35cm long.



Color	Low Profile	Small	Medium	Large
1	066629	066628	066627	066626
2	066633	066632	066631	066630
3	066637	066636	066635	066634
4	066641	066640	066639	066638
5	066645	066644	066643	066642
6	066649	066648	066647	066646
7	066653	066652	066651	066650
8	066657	066656	066655	066654
9	066661	066660	066659	066658
10	066665	066664	066663	066662
11	066669	066668	066667	066666
12	066673	066672	066671	066670
13	066677	066676	066675	066674
14	066681	066680	066679	066678
15	066685	066684	066683	066682
16	066689	066688	066687	066686
17	066693	066692	066691	066690
18	066700	066696	066695	066694

329 WWW.OSSUR.COM

i-LIMB® SKIN MATCH COVERS

For the most realistic covering option possible, the i-Limb Skin Match is a fully customized silicone covering that exactly matches the user's skin tone and features.

The i-Limb Skin Match Cover extends to just proximal to the wrist level. For coverage of the forearm section of the prosthesis, an i-Limb Skin Match Forearm Cover can also be produced matching the users skin tones.

Part#	Description
066006	i-Limb Skin Match Hand Cover
066448	I-Limb Skin Match Forearm Sleeve
066449	I-Limb Skin Match Hand Covering including Custom Forearm Sleeve



WWW.OSSUR.COM

330

i-DIGITS™ QUANTUM

i-Digits Quantum is a customized prosthetic device for individuals with partial hand loss or deficiency.

i-Digits Quantum is appropriate for partial hand absence. Suitable candidates present with partial hand loss where the level of loss or deficiency is distal to the wrist and proximal of the metacarpophalangeal joint. Anywhere from one to five digits can be replaced.

i-Digits Quantum incorporates i-Mo technology, enabling grips to be accessed by moving the i-Digits Quantum in one of four directions.

- Fully customized prosthesis for partial hand loss or absence
- Anywhere from 1 to 5 digits can be replaced
- Up to 32 grips available
- Self-contained wristband houses batteries & microprocessor
- · Digits move independently and work in conjunction with remaining fingers
- Vari-Grip[™] feature for additional grip strength
- Auto Grasp[™] anti-drop feature for added reassurance
- Boost speed and strength by up to 30% with Biosim My i-Limb™ App

Gesture control enables an automated grip to be accessed by moving the i-Digits Quantum in one of four directions.

CONTROL METHODS









GESTURE CONTROL MUSCLE CONTROL

TRIGGERS

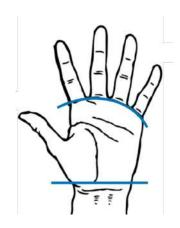
QUICK GRIPS™

GRIP CHIPS™ PROXIMITY CONTROL

I-DIGITS™ QUANTUM PACKAGES

Part#	Description
TBX50008	PK1 i-Digit Quantum 1 digit
TBX50016	PK1 i-Digit Quantum 2 digit
TBX50024	PK1 i-Digit Quantum 3 digit
TBX50032	PK1 i-Digit Quantum 4 digit
TBX50040	PK1 i-Digit Quantum 5 digit







i-DIGITS[™] ACCESS

i-Digits Access is a customized prosthetic device for individuals with partial hand loss or deficiency.

i-Digits Access is appropriate for partial hand absence. Suitable candidates present with partial hand loss where the level of loss or deficiency is distal to the wrist and proximal of the metacarpophalangeal joint. Anywhere from one to five digits can be replaced.

i-Digits Access offers a functional partial hand solution.

- Fully customized prosthesis for partial hand loss or absence
- Anywhere from 1 to 5 digits can be replaced
- Up to 12 grips available
- Self-contained wristband houses batteries & microprocessor
- Digits move independently and work in conjunction with remaining fingers

CONTROL METHODS





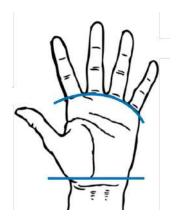
TRIGGERS MUSCLE CONTROL

QUICK GRIPS APP CONTROL

I-DIGITS™ ACCESS PACKAGES

Part#	Description
TBX50006	PK1 i-Digit Access 1 digit
TBX50014	PK1 i-Digit Access 2 digit
TBX50022	PK1 i-Digit Access 3 digit
TBX50030	PK1 i-Digit Access 4 digit
TBX50038	PK1 i-Digit Access 5 digit







i-DIGITS™

DIMENSIONS

i-Digits are available in extra small and medium sizes.

The extra small mounting plate is $67\,\mathrm{mm}$ wide, with a straight digit alignment.

The medium mounting plate is 73 mm wide, with a splayed digit alignment.

	Thumb	Index	Middle	Ring	Little
Extra Small	5	5	5	3	2
Medium	5	6	6	5	3

These configurations provide the optimal digit arrangement and functionality for individuals within the advised fitting guidelines.





INPUT OPTIONS

A range of input options are available for i-Digits allowing the optimum option for the individual user to be utilized.

LP remote electrodes

Low profile gold domes, conform well to the shaping of the residual hand for improved comfort. Suspension piece is fabricated within the silicone socket. This provides the optimum suspension and spacing of the electrode domes. Two domes are positioned together for the muscle site, and one single shared ground dome can be used for dual site control.

Picture	Part#	Description
1	PL441012	LP Remote electrode kit
	SA441080	Check Socket Remote electrode

FSR (Force Sensing Resistor)

Very thin touch pad which the user physically moves a part of their residual hand against the pad. Most useful when a short finger remnant is present.

Picture	Part#	Description
	SA441092	FSR for i-Digits (small)
2	SA441093	FSR for i-Digits (large)





i-DIGITS™

ACCESSORIES

Batteries and Chargers

Picture	Part#	Description
1	SA069313	800 mAh battery
	PL069380	i-Digits car charger DC socket
	069436	i-Digits charger DC input plug - EU
	069332	i-Digits charger DC input plug - UK
	069504	i-Digits charger DC input plug - Australia
	069372	i-Digits charger DC input plug - US
	PL069340	i-Digits battery charger base unit
2	069331	i-Digits power supply unit (must be ordered with input plug)



Assembly Accessories

Picture	Part#	Description
	SA441036	i-Digits RH mounting knuckle plate assembly - extra small
3	SA440003	i-Digits LH mounting knuckle plate assembly - extra small
	SA069406	i-Digits RH mounting knuckle plate assembly - medium
	SA069405	i-Digits LH mounting knuckle plate assembly - medium
4	PL441052	Thumb pivot assembly
	069227	Thumb angled mounting plate
	PL441056	Single wired knuckle assembly
	SA400074	Ratchet Strap + Screws + Shoulder Insert Assembly
	PL177004	Repair tool kit T6 with torque driver



Bellows Assembly

Part#	Description
SA441040	i-Digits electrode bellows assembly 50 Hz
SA451002	i-Digits electrode bellows assembly 60 Hz
SA441078	FSR bellows assembly for i-Digits



Digit Tips

Part#	Description
441031	i-Digits cover size 2 black
441082	i-Digits cover size 2 clear
441032	i-Digits cover size 3 black
441083	i-Digits cover size 3 clear
441033	i-Digits cover size 5 black
441084	i-Digits cover size 5 clear
441034	i-Digits cover size TS 5 black

Part#	Description
441085	i-Digits cover size TS 5 clear
441035	i-Digits thumb cover black
441088	i-Digits thumb cover clear
441076	i-Digits cover size 6 black
441086	i-Digits cover size 6 clear
441077	i-Digits cover size TS 6 black
441087	i-Digits cover size TS 6 clear

VIRTU-LIMB™

Virtu-Limb is a wireless simulation and training product for myoelectric upper limb prostheses.

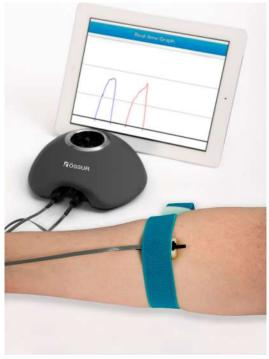
Virtu-Limb can be used for a variety of purposes:

- Measuring clients' myoelectric signals to determine the best muscle sites for their prosthesis
- Training clients how to control their muscle signals
- Training clients how to use automated grips
- Connect to Biosim[™] or My i-Limb[™] software
- Use muscle signals to control virtual hand on software
- Attach i-Limb hand to demonstrate i-Limb products to clients

Part#	Description
PL188000	Virtu-Limb Kit - US (60 Hz)
PL189000	Virtu-Limb Kit - UK
PL189002	Virtu-Limb Kit - EU
PL189003	Virtu-Limb Kit - Australia
SA188010	Virtu-Limb FSR touchpad
PL189001	Virtu-Limb compact electrode kit (50 Hz) - 2 supplied
PL188064	Virtu-Limb compact electrode kit (60 Hz) - 2 supplied







 $VirtuLlimb^{\text{\tiny{TM}}}\ to\ measure\ myoelectric\ signals$

DEMO-LIMBTM

Demo-Limb is a portable demonstration and user training tool. Any i-Limb® hand with a QWD wrist connection can be attached to the Demo-Limb and controlled via FSRs or electrodes to demonstrate how the i-Limb hands work.

FSRs are useful for demonstrating the functions of the i-Limb hand, like gesture or muscle control.

The electrodes enable a potential i-Limb user to utilize their muscle sites and control the i-Limb hand offering a product demo for potential users as well as a demonstration and testing of grips.

The i-Limb hand can be linked to Biosim $^{\mathsf{TM}}$ or My i-Limb to allow programming, use of quick grips and review of users signals using the real time graph.

With an i-Limb Quantum hand the Demo-Limb $^{\text{TM}}$ is particularly useful for activation of gesture control.

Features of the Demo-Limb:

- Two FSR's to simulate open and close signals programmable for co-contraction, double and triple impulse
- Possibility to connect electrodes for control
- Ability to demonstrate gesture control, muscle control, app control and proximity control
- QWD connection
- Exchangeable battery

Part#	Description
PL071000	Demo-Limb

Demo-Limb is compatible with Virtu-Limb electrodes and Power Pack batteries.



$LIVINGSKIN^{\mathsf{TM}}$

OVERVIEW

A Livingskin prosthesis is designed to be unnoticed.

Hand crafted from high definition silicone and hand painted to match skin tone and appearance, our Livingskin prostheses are very realistic. We take care to ensure that the detail of these prostheses is remarkable, introducing features such as freckles and hair.

In addition to the realistic appearance of our Livingskin products, it is important to remember that passive prostheses like these still have important functional capabilities. This includes actions such as pushing, pulling, stabilizing, supporting, light grasping and typing.



Livingskin Hands

Part#	Description
066014	Partial Hand
066015	Full Hand



ACCESSORIES

Part#	Description
TBX50160	SeasonGuard
066065	dermahair - hand
066442	dermahair - arm
092039	extra silicone material - per 1 lb tube
TBX50181	orthotic device (including thumb stabilizer)
TBX50135	pronation/supination wrist component
TBX50070	flexion/extension wrist component
TBX50166	slipcoat



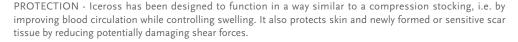
INVENTORS

ICEROSS® LINERS

Iceross stands for Icelandic Roll-On Silicone Socket. It was developed by Össur Kristinsson, a prosthetist and prosthetic user, as an alternative suspension system to more conventional methods. It functions to protect the skin, enhance comfort by reducing pressure peaks within the socket, and to eliminate motion between the socket and residual limb. Iceross is available in a range of suspension designs to suit different residual limbs and lifestyles.

WHY ICEROSS?

COMFORT - All Iceross interface systems are made exclusively from a variety of densities of silicone. Silicone has a proven history of use in the medical field because of its unique material properties. The properties provide benefits such as cushioning for bony and sensitive areas, high elasticity to enable ease of conformity to most residual limb shapes, and high tear strength for increased durability.



SUSPENSION - Iceross liners offer 3 different suspension methods; the Iceross Seal-In, Locking and Cushion liners so it is easy to find something that will suite your patient needs.



Össur Kristinsson

TOTAL KNEE®

Total Knee was the brain-child of Swedish inventor Finn Gramnas. Unhappy with the heavy and unwieldy prosthesis his six-year-old daughter was being offered in 1986, he retired to his garage and began inventing something far superior. Perhaps the world's youngest R&D specialist, Lisa Gramnas helped her father fine-tune dozens of prototypes for the Total Knee.

WHY THE TOTAL KNEE?

The uniqueness of the Total Knee is the Geometric Lock, which keeps the knee from collapsing when it is in full extension. Its polycentric design imitates natural knee motion, while the adjustable "stance-flex bumper" acts as a shock absorber, simulating the flexing action that occurs in the normal knee while walking or running.



Finn & Lisa Gramnas

MAUCH KNEE®

A German scientist and engineer, Hans Mauch was fascinated by the field of rehabilitative medicine. From the late 1950s he devoted his energies to prosthetic development. Building on studies sponsored by America's Veterans Administration, he collaborated with fellow scientist Ulrich Henschke to design the Mauch hydraulic knee system.

WHY THE MAUCH KNEE?

Mauch's progressively designed hydraulic systems provide amputees with a less strenuous and more controlled means of ambulation on varied terrains and in sports activities. From running, to walking step over step down stairs, Mauch offers a smooth natural gait and a high level of flexibility for more active lifestyles. Inventors



Hans Mauch

FLEX-FOOT®

Flex-Foot was first introduced in 1984 by prosthetic user, research prosthetist, and inventor Van Phillips. Two critical breakthroughs made these products unique and revolutionized the everyday aspirations of amputees. The first, energy storage and release, is a function inherent in the patented carbon fiber design of Flex-Foot. The second, vertical shock absorption, enables a more natural gait and protects the sound limb and remaining joints of the amputated limb from excessive shock.

WHY FLEX-FOOT?

Different functions are available within the Flex-Foot range to suit individual needs. All models offer significant advantages over conventional prosthetic feet. Twenty years of scientific material research lead to this unparalleled design, making Flex-Foot the ideal choice for durability, comfort and performance.



Van Phillips



GENERAL INFORMATION

WE ARE HERE TO HELP

If you need advice on Össur product selection, there are a number of ways in which we can help:

AREA MANAGERS, CUSTOMER SERVICE AND TECHNICAL SERVICE

Our area managers, customer service and technical service teams are always happy to advise and assist.

We hope the clear layout of our catalog will easily guide you through this comprehensive range of products. Should you need any assistance, feel free to contact our customer service teams or visit our website, www.ossur.co.za.



TERMS OF SALE AND POLICIES

HOW TO ORDER

Össur part numbers and item descriptions must be included on all orders.

PRICES AND PAYMENT TERMS

For price and payment terms please refer to our current Price List.

RETURNS, ADJUSTMENTS AND CREDITS

Please inspect all orders immediately upon receipt. In the event of items being ordered or shipped in error, please notify the Customer Service Department for a Return Authorization number (RA#). Össur must be contacted within five (5) business days of the receipt of goods. Prior approval and an RA# must be obtained for credit. The RA# must be printed on the outside of the package and a copy of the original invoice or packing slip must be included. All returns are subject to inspection.

SINGLE PATIENT USE

Össur products and components are designed and tested to ISO 10328. Compatibility and compliance with this standard is achieved only when Össur products and components are used with other recommended Össur or authorized components. If unusual movement or product wear is detected in a structural part of a prosthesis at any time, the patient should be instructed to immediately discontinue use of the device and consult his/her clinical specialist. This product has been designed and tested based on single patient usage. It is a single-use device and should never be used by multiple patients. If any problems occur with the use of this product, immediately contact your Össur representative.



TORQUE VALUES FOR ÖSSUR PRODUCTS

3	Spanner	0	Wrench	Hex	\ominus	screw driver
---	---------	---	--------	-----	-----------	--------------

Iceross®	Torque	Loctite	Tool Required	
Iceross Ratchet/Smooth/Clutch Pin	4Nm	410/411	7mm	3
M10-M6 Adapter for use with Standard Liners	6Nm	425/412/425	10mm	3
Ratchet Pin Junior	4Nm	410/411	5mm	3

Icelock® 100 Series	Torque	Loctite	Tool Required
Mount Screws, pyramid	10Nm	425	4mm ◆
Icelock® 200 Series	Torque	Loctite	Tool Required
Mount Screws (214 only)	12Nm	410/411/425	4mm •
Clutch Release Mechanism	15Nm	N/A	17mm Socket Drive
Icelock® 600 Series	Torque	Loctite	Tool Required
Funnel	8Nm	N/A	Tool Provided in Kit
Icelock®700 Series	Torque	Loctite	Tool Required
Funnel	8Nm	N/A	Tool Provided in Kit

Adapters	Torque	Loctite	Tool Required	
Angular Set Screws (pyramids, al & ti)	15Nm	242	4mm	◆ ∤•
Mount Screws (4-hole, al & ti)	10Nm	242	4mm	● ∤•
Pinch Bolts (tube clamps, al & ti)	10Nm x 2	242	4mm	•

Total Knee® 2100	Torque	Loctite	Tool Required	
Pinch Bolt - 30mm Tube Adapter	15Nm	N/A	5mm	◆ ÷
Total knee® 2000	Torque	Loctite	Tool Required	
Pinch Bolt - 30mm Tube Clamp	15Nm	N/A	5mm	•
Total Knee® 1900	Torque	Loctite	Tool Required	
Pinch Bolt - 30mm Tube Clamp	15Nm	N/A	5mm	•
Polymer Friction Set Screw	2Nm	N/A	2.5mm	Θ
Total Knee® Junior	Torque	Loctite	Tool Required	
Pinch Bolt - 22mm Tube Clamp	8Nm	N/A	4mm	*



TORQUE VALUES FOR ÖSSUR PRODUCTS

3	Spanner	0	Wrench	● ↓ Hex	\ominus	screw driver
---	---------	---	--------	----------------	-----------	--------------

Mauch® Knee	Torque	Loctite	Tool Requi	red
Knee Ball Attachment Screw	1Nm	N/A	2mm	● ‡
Mauch® Knee Plus	Torque	Loctite	Tool Requi	red
Knee Ball Attachment Screw	1Nm	N/A	2mm	● ‡
4-Hole Distal Attachment Bolts (SHCS)	13Nm	243	5mm	•
4-Hole Distal Attachment Bolts (FHCS)	13Nm	243	4mm	● ∳
Mauch® Knee Common Components	Torque	Loctite	Tool Requi	red
Set Screw (upper pivot pin to piston rod)	3Nm	243	2.5mm	•
Distal Cylinder Studs	10Nm	243	6mm	● ‡
Balance™ Knee	Torque	Loctite	Tool Requi	red
Pinch Bolt - 30mm Tube Clamp	15Nm	N/A	5mm	● ∳
Locking Knee	Torque	Loctite	Tool Requi	red
Pinch Bolt - 30mm Tube Clamp	10Nm	243	4mm	•

Total Shock™ 4400	Torque	Loctite	Tool Required	
Pinch Bolts	8Nm	N/A	5mm	● ‡
Total Shock™ 4410	Torque	Loctite	Tool Required	
Set Screws	11Nm	410	4mm	● ‡

LP Rotate™		Torque	Loctite	Tool Req	uired
Pinch Bolt - 30mm Tube Clamp	15Nm	243	4mm	◆	
Pinch Bolt - 30mm Tube Clamp	8Nm	243	4mm	◆ †	
Adjustment plug	N/A	243	6mm	◆ †	
Re-Flex Shock™ / Re-Flex Rotate™	Torque	Loctite	Tool Req	uired	
Pyramid Adapter		15Nm	243	4mm	◆
Clamp		3Nm	243	4mm	● ∳
Vari-Flex® / Talux®	Cat.	Torque	Loctite	Tool Req	uired
Tube Kit Attachment Bolts	Cat. 1-6	22Nm	410	1/2"	0
Tube Kit Attachment Bolts	Cat. 7-9	34Nm	410	9/16"	0



TORQUE VALUES FOR ÖSSUR PRODUCTS

3	Spanner	0	Wrench	Hex	\ominus	screw driver
----------	---------	---	--------	-----	-----------	--------------

LP Vari-Flex®	Sizes	Torque	Loctite	Tool Requ	uired
Lamination Adapter Bolts	22-24	22Nm	410	13mm	0
Lamination Adapter Bolts	25-30	35Nm	410	17mm	0
Flex-Foot® Assure		Torque	Loctite	Tool Requ	uired
Fiberglass Tube Kit Attachment Bolts		22Nm	410	13mm	0
Male Pyramid Adapter		22Nm	410	13mm	0

NA - J. J HITM / Fl F t. Cl t- l. @ / Fl C TAA	C-+	T	Lastita	Ta al Da avi al
Modular III™ / Flex-Foot Cheetah® / Flex-Sprint™	Cat.	Torque	Loctite	Tool Required
T-Connector Bolts	Cat. 1-6	33Nm	410	3/16"
T-Connector Bolts	Cat. 7-9	45Nm	410	5/16"
Elation®	Sizes	Torque	Loctite	Tool Required
Attachment Bolt	22-25	15nm	242	5mm
Attachment Bolt	26-28	21Nm	242	6mm
Tube Clamp Bolt	·	11Nm	N/A	5mm
Flex-Foot Cheetah®	Cat.	Torque	Loctite	Tool Required
Lamination Connectors	Cat. 2-6	22Nm	410	1/2"
Lamination Connectors	Cat. 7-9	34Nm	410	9/16"
Flex-Run™	Cat.	Torque	Loctite	Tool Required
Center Bolt	Cat. 1-6	41Nm	410	17mm O
Center Bolt	Cat. 7-9	43Nm	410	19mm O
Carbon-X [®] Active Heels	Cat.	Torque	Loctite	Tool Required
All products	Cat. 1-6	14Nm	410	3/8"
All products	Cat. 7-9	24Nm	410	7/16"
Bolt-On Male Pyramid	Cat.	Torque	Loctite	Tool Required
Vari-Flex Modular, Vari-Flex, Talux	Cat. 1-6	22Nm	410	13mm O
Vari-Flex Modular, Vari-Flex, Talux	Cat. 7-9	34Nm	410	17mm 🔘
Flex-Foot® Junior Adapter		Torque	Loctite	Tool Required
Alignment Set Screws		4Nm	243	3mm
4-Hole Screws		6Nm	243	3mm
Pinch Bolt		5Nm	243	3mm



WARRANTY PROCEDURE

All Össur products are guaranteed to be free of defects in materials and workmanship upon purchase. Any product found to be defective under normal and correct use will be replaced at no charge with the same item. If an item needs to be replaced under warranty, the replacement item will ship as soon as possible and the full retail cost will be invoiced. Upon receipt of the warranty item, a credit will be given under the terms that apply.

DIONIC TECHNOLOGY BY ÖSSUB	LIMITED WADDANITY	LEFET	LIMITED WARDANTY
BIONIC TECHNOLOGY BY ÖSSUR	LIMITED WARRANTY	FEET	LIMITED WARRANTY
Proprio Foot Rheo Knee	24 Months* 36 Months*	Re-Flex Shock	36 Months
Rheo Knee XC	36 Months*	Re-Flex Rotate	36 Months
Power Knee	36 Months*	Vari-Flex Modular	36 Months
		Vari-Flex	36 Months
Power Knee Batteries	12 Months	Pro-Flex Pivot	36 Months
		Pro-Flex XC	36 Months
		Pro-Flex LP	36 Monhts
		Pro-Flex XC Torsion	36 Months
LINERS AND SLEEVES	LIMITED WARRANTY	Pro-Flex LP Torsion	36 Monhts
Össur liners and sleeves can be returned	for full credit within 30 days	Pro-Flex LP Align	24 Monhts
as long as the "sealed" bag has not been	,	Talux	36 Months
hygienic seal has not been broken. Any	components that have been	LP Vari-Flex	36 Months
removed from this bag will not be acc		Flex-Foot Assure	36 Months
returned to the customer at the customer	•	Balance Foot J	24 Months
	or o experious	Balance Foot S	36 Months
		Balance Foot S Torsion	36 Months
Iceross Seal-In X Locking	6 Months	Flex-Foot Balance	12 Months
Iceross Seal-In X (TT)	6 Months	Flex-Foot Balance with DP-Flexion	12 Months
Iceross Seal-In X (TT) Seals	6 Months	Flex-Symes	36 Months
Iceross Seal-In V	6 Months	Chopart	24 Months
Iceross Seal-In X5 (TT)	6 Months	Flex-Run With Nike Sole	12 Months
Iceross Dermo Locking/Cushion/Seal-Ir		Cheetah Xplore	36 Months
Iceross Synergy Locking/Cushion	9 Months	Flex-Foot Cheetah Xtreme	12 Months
Iceross Comfort Locking/Cushion	6 Months	Flex-Foot Cheetah Xtend	12 Months
Iceross Original Locking (with cover)	6 Months	Flex-Foot Cheetah	12 Months
Iceross Original Locking (without cover)		Vari-Flex Junior	18 Months
Iceross Sport Locking	9 Months	Flex-Foot Junior	18 Months
Iceross Activa with Tibiaguard	9 Months	Cheetah Junior	18 Months
Iceross Sleeve	3 Months	Cheetah Xplore Junior	18 Months
Iceflex Balance	1 Month	Flex-Run Junior	18 Months
Genu Sleeve	3 Months	Foot Cover	2 Months
Iceross Seal-In X TF	6 Months	Pro-Flex Foot Cover FSE and FSL Foot Covers	6 Months 6 Months
Iceross Seal-In X TF Seals	6 Months		
Iceross Seal-In X5 (TF)	6 Months	Calf Comesis	6 Months
Iceross Transfemoral Seal-In	6 Months	Nike Sole	2 Months 2 Months
4Seal Classic	6 Months	Nike Spike Pad	2 Months
Iceross Transfemoral Locking	6 Months		
Iceross Upper-X Locking	6 Months	MAUCH KNEE	LIMITED WARRANTY
Comfort SCS	3 Months	Mauch Knee	24 Months
Iceross Post-Op	6 Months	Mauch Knee Plus	24 Months
Iceross Curvemaster	12 Months		
Össur Rigid Dressing (ORD)	2 Months		
Iceross Junior Locking	6 Months	CHEETAH KNEE	LIMITED WARRANTY
Distal Cup	12 Months	Cheetah Knee	18 Months
Volume Compensation Socks	3 Months		
UNITY VACUUM SUSPENSION SYSTEM	LIMITED WARRANTY	TOTAL KNEE	LIMITED WARRANTY
Unity Pump Kit	24 Months	Total Knee 1900	24 Months
Membrane	12 Months	Total Knee 2000	24 Months
		T	24 M

Total Knee 2100

24 Months

 $^{^{\}star}$ 1, 2 or 3 year extended warranties on Bionic devices (Power Knee batteries excluded) are available for purchase, contact Össur Customer Service for options and prices. Maximum total warranty period is 5 years, must be purchased within one year of original purchase date.



WARRANTY PROCEDURE

Total Knee Junior	24 Months	Icelock 700 Series	12 Months
OP2 Knee OP4 Knee OP5 Knee OHP3 Knee OH5 Knee OH7 Knee Paso Knee	24 Months	STANDARD ADAPTERS Össur Standard Adapters Össur Junior Adapters Fixed Offset Adapters	LIMITED WARRANTY 24 Months 24 Months 12 Months
1 aso Kilee	Z4 WOITHS	Icecast Anatomy	12 Months
BALANCE KNEE Balance Knee Balance Knee OFM2 Balance Knee OFM1 Balance Knee OM8	LIMITED WARRANTY 24 Months 24 Months 24 Months 24 Months	UPPER LIMB i-Limb Access i-Limb Ultra i-Limb Quantum i-Limb Wrist	LIMITED WARRANTY 12 Months* 24 Months* 24 Months* 24 Months*
LOCKING KNEE	LIMITED WARRANTY	i-Digits Access	12 Months*
Locking Knee	12 Months	i-Digits Quantum	24 Months*
ICELOCK Icelock 100 Series Icelock 200 Series Icelock 300 Series Icelock 400 Series Icelock 500 Series Icelock 544 Series Icelock 600 Series	LIMITED WARRANTY 12 Months 12 Months 12 Months 12 Months 6 Months 6 Months 12 Months	UPPER LIMB ACCESSORIES i-Limb Skin Coverings Hand Accessories Demo-Limb Virtu-Limb PASSIVE UPPER LIMB PROSTHETICS Livingskin Passive Device	LIMITED WARRANTY 3 Months 12 Months** 12 Months 12 Months LIMITED WARRANTY 12 Months

^{*}Extended warranty is available to purchase, contact Össur Customer Service for options and prices. Maximum total warranty period is 5 years. Extended warranty must be purchased while device is still within warranty.

 $[\]star\star\mathrm{If}$ purchased within an i-Limb or i-digit kit, the warranty period for the kit will apply to the accessory.



RETURNS / COMPLAINTS FORM

To register a return or a complaint please complete this form in full and fax it to Customer Service.

Please Note: The customer ref. number is the code on our documents to you which begins UK or IE. This code must be quoted for all returns.

SECTION 1 Shipment number: SS ______ Invoice number: SI _____ Customer ref. number: Prosthetist: ___ __ Date: __ User: ______ Age: _____ Weight (kg): _____ Weight gain: Yes / No _____ Impact level: Extreme / High / Medium / Low Period the product has been in use: ______ Do you require a formal written response to the return/complaint: Yes / No ____ Was the user injured: Yes / No _____ Nature of injury: ___ Product categories: Interface Systems Feet & Shocks Knees Icelock & Components Product description: Part number: SECTION 2A, FOR PRODUCT RETURNS: Description of problem: ____ Warranty claim: Yes / No _____ SECTION 2B, FOR COMPLAINTS: Nature of complaint: Product related / Service related ____ Description of problem: _

WWW.OSSUR.COM 346



