# YOU ROCK!

First, THANK YOU for purchasing this resource. I hope it makes your job as a classroom teacher easier and saves you tons of time.

# Second, YOU ARE AMAZING.

Teaching is hard work. I can tell just by the fact that you downloaded this resource that you want to be the best you can be!


GO YOU!


#### -Sara Marye



#### **LOOKING FOR MORE STELLAR RESOURCES?**







#### TOU - PLEASE RESPECT MY WORK

Every page of this document is copyright of Sara Marye, The Stellar Teacher Co. LLC. All Rights Reserved.

- This product is for personal use only and is to be used only by the purchaser/original downloader of the product.
  - Copying this product for other teachers, your department, your school, your district, or your friends is prohibited.
- Teachers may NOT upload this product to school/district servers, or to any website, distribute via e-mail, or share digital or print copies including to file sharing sites.
- You do not have permission to claim any part of it as your own, to copy, or modify it, and you may not share or sell anything based on this document.

#### **DO YOU HAVE A REQUEST?**

It is my goal to make resources that you love and will make you a better teacher. Click **HERE** to let me know what you need.

#### A HUGE THANKS TO THESE FOLKS!

Kimberly Geswein Fonts

























#### I'D LOVE TO CONNECT!

For real, Let's be friends, Click the icon below to follow me.













WWW.STELLARTEACHER.COM

# DIRECTIONS

While this isn't entirely a no-prep TPT product, it is relatively simple to print the sticky notes. Once printed, students have a meaningful tool to help focus their stop-and-jot responses during independent reading.

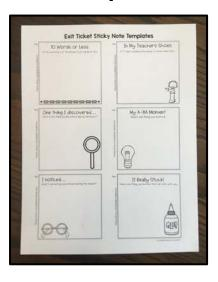
**Step 1:** Print the reading response sticky note templates.
\*Please note there are two pages that contain all 12 templates in a mixed format the rest of the pages contain one single template which allows you to print a specific skill in bulk.

**Step 2:** Place sticky notes on top of templates. Make sure the sticky note is completely inside the box and that you place the sticky part at the top.

**Step 3:** If you are using a printer, place all the templates (sticky notes attached) back in your feeder tray. Each printer is different. My personal printer requires me to put the stick-note-loaded-paper face down and top first. Pay attention to the specific settings.

Step 4: Once the paper is loaded in the printer, just re-print the template.


Step 1



Step 2



Step 4



# TEACHING TIPS

- To help make this a "no-prep" resource for you (the teacher), train your students to load up the templates with sticky notes. This could become a weekly job and then all you have to do is press print.
- 2. Similarly to #1, get a parent volunteer to prepare all the sticky notes for you.
- 3. Print in bulk at the beginning of the year. Just store the sticky notes on the template to maximize the sticky part. You could create a file folder for each template and students can select which templates they want to use during independent reading time.
- 4. Print the mixed template pages for students at the beginning of the week. To ensure they are practicing ALL of their reading strategies, tell them they need to use all the stickys by the end of the week.
- Once students have used the sticky notes in their independent reading, you could add them to an anchor chart as an example of how to apply that skill/strategy to reading.
- 6. The templates also work great if you just print them on colorful paper and cut them out. The small space is the perfect size for students to reflect on what they learned during the lesson.
- You can glue all of the student response to an anchor chart as a way to document student learning.

# Are you going digital?

You can download a digital version of this resource that is compatible with Google Slides

#### CLICK HERE TO GRAB THE DIGITAL VERSION



top	What are three things you learned?
de box	3
pletely ins	What are two questions or wonderings you still have?
Place sticky completely inside box	What is ano thing you still need to practice?
Place	What is one thing you still need to practice?

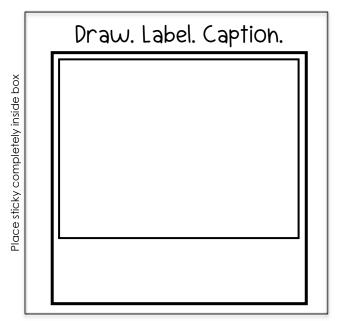
My Top 5 List  If this lesson had a top 5 list, what would be on it?
5
4
3
2
1

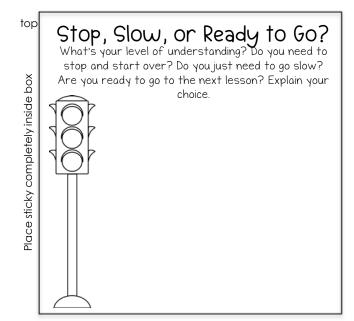
top ×	The most important thing about is
Place sticky completely inside box	
sticky comple	m
Place	

top	Comment/Question			
XOC	1 comment about the lesson	1 question I still have after the lesson		
Place sticky completely inside box				

р	Watermelon Idea What is the big idea from the lesson?
ridce siicky completely inside box	
	▶Tiny Seed Idea
Į	What is an important detail from the lesson:?

	ļ.
top	Tug-o-War  Do you agree or disagree with the statement your teacher gave? Check the box and explain in the space
Place sticky completely inside box	□Iagree <sup>below.</sup> □I disagree
	The Stellar Teacher Co. © 2019





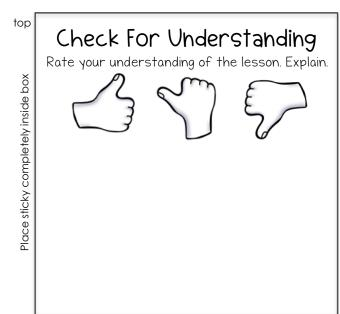
Extra! Extra! Read All About It!

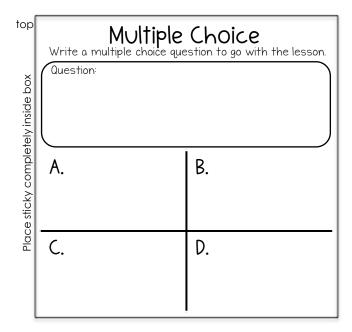
If this lesson had a headline in a local newspaper, what would it be?

News

EXTRA!

EXTRA!





top	True of False Write a true or false question for the lesson. Try think of how you can make it tricky.		
Place sticky completely inside box	Question:		
Plac			
	□ True □ False		

Top 10 Words or Less

Write a summary of the lesson in 10 words or less:

You apply the lesson in 10 words or less:

In My Teacher's Shoes

If I were teaching this lesson, I would make sure...

One thing I discovered...

What is one thing you discovered during the lesson?


The state of the lesson is a state of the

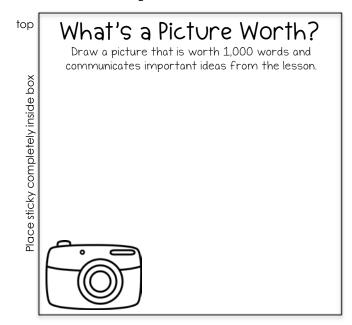
My A-HA Moment
Share one thing you learned.

I noticed...


What's something you noticed during the lesson?

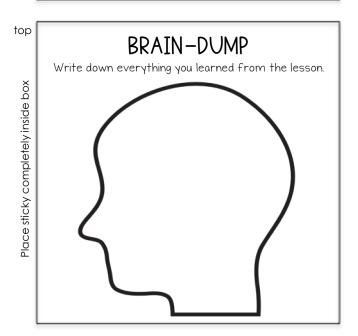
It Really Stuck!
Share one thing you learned that will stick with you.

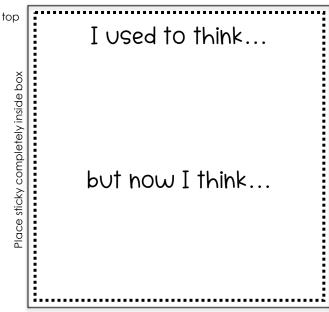


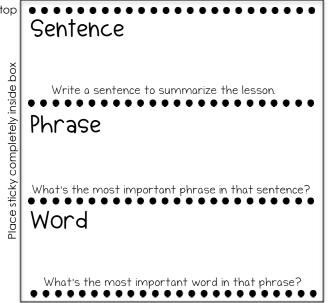














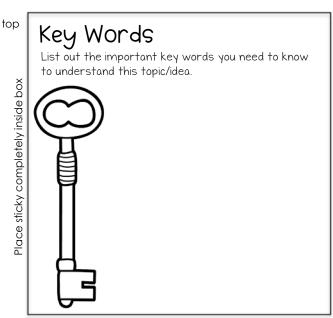


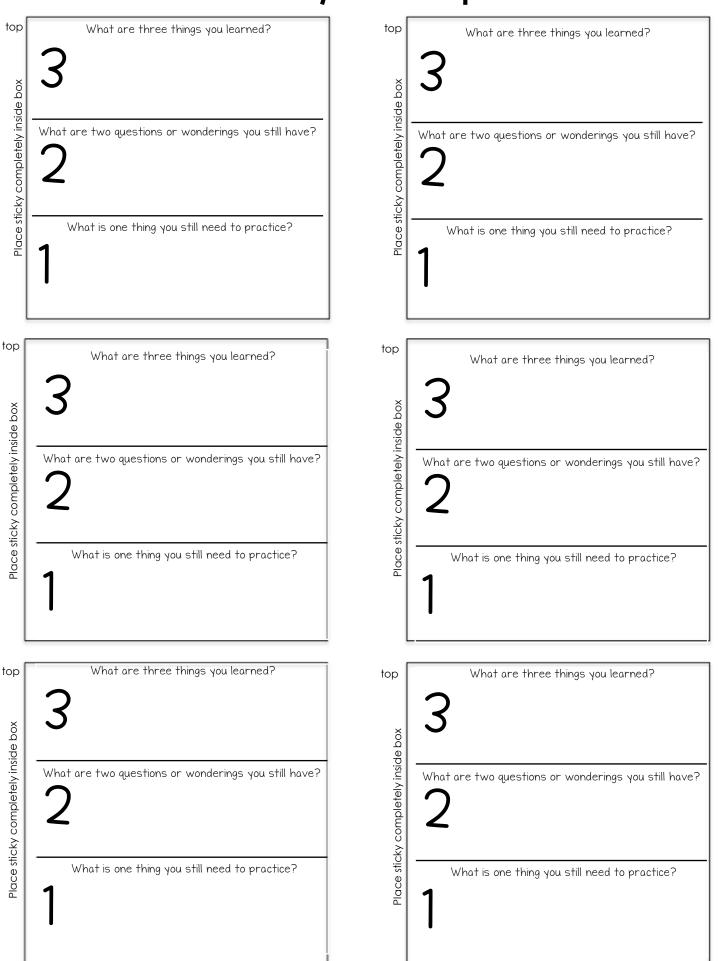












## Exit Ticket Sticky Note Templates - My Top 5 List

top		My Top 5 List
ide box	5	
pletely ins	4	
Place sticky completely inside box	3	
Place s	2	
	1	

top		My Top 5 List
de box	5	
letely insic	4	
Place sticky completely inside box	3	
Place stic	2	
	1	

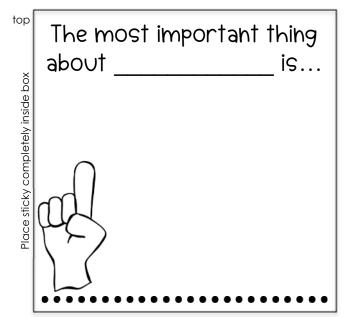
top		My Top 5 List
side box	5	
Place sticky completely inside box	4	
sticky con	3	
Place	2	
	1	

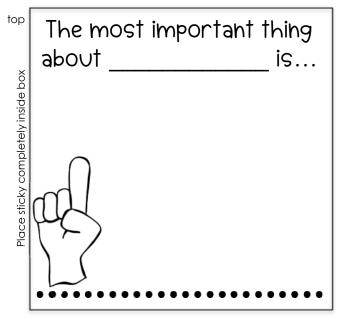
top		My Top 5 List
ide box	5	
oletely insi	4	
Place sticky completely inside box	3	
Place st	2	
	1	

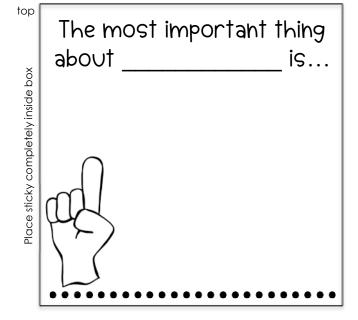
ор		My Top 5 List
side box	5	
Place sticky completely inside box	4	
sticky con	3	
Place	2	
	1	

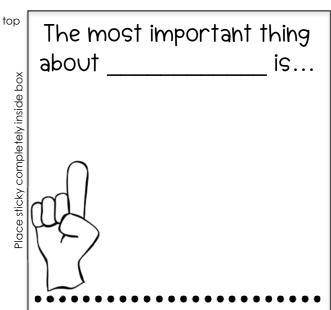
ор		My Top 5 List	
e box	5		
etely insid	4		
Place sticky completely inside box	3		
Place stic	2		
	1		

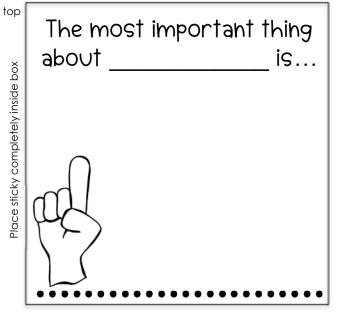
#### Exit Ticket Sticky Note Templates - Most Important Thing

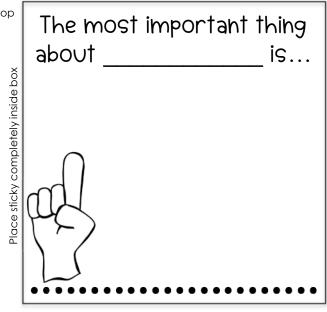












### Exit Ticket Sticky Note Templates - Comment & Question

top	Comment/Question				
XOC	1 comment about the lesson	1 question I still have after the lesson			
Place sticky completely inside box					
mpletely					
ficky co					
Place s					
- 1					

top	Comment/Question			
xoc	1 comment about the lesson	1 question I still have after the lesson		
Place sticky completely inside box				

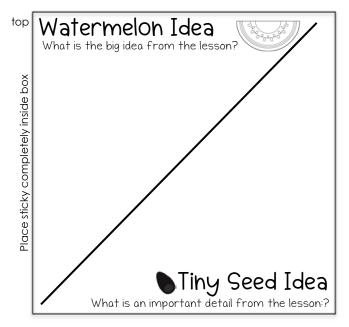
xoq esticking a comment about the lesson after the lesson after the lesson						
	top	Comment/Question				
Place sticky completely inside b	×o					
	Place sticky completely inside b					

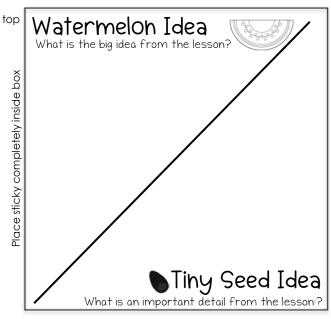
top	Comment/Question			
XOC	1 comment about the lesson	1 question I still have after the lesson		
Place sticky completely inside box				
mpletel				
icky co				
Place s				


top	Comment/Question			
XOC	1 comment about the lesson	1 question I still have after the lesson		
Place sticky completely inside box				
npletely				
cky con				
lace stic				
础				

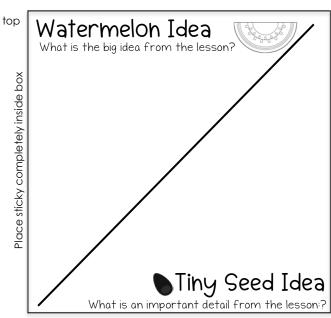
top	Comment/Question			
XOC	1 comment about the lesson	1 question I still have after the lesson		
Place sticky completely inside box				
, complet				
ace sticky				
Pk				

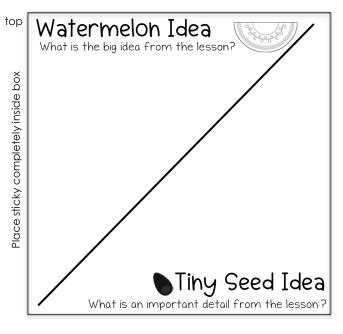
#### Exit Ticket Sticky Note Templates - Seed Idea










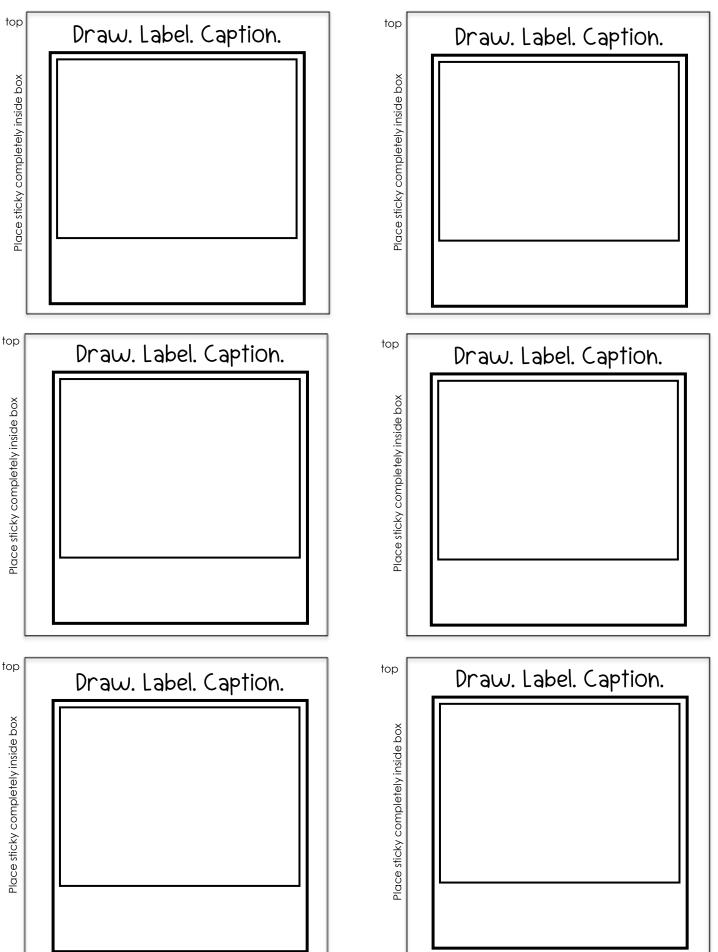




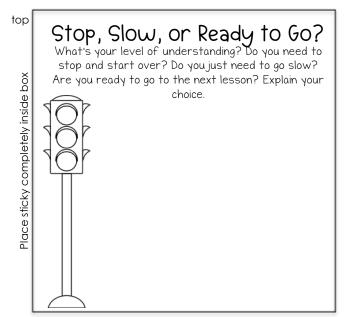
### Exit Ticket Sticky Note Templates - Tug-O-War

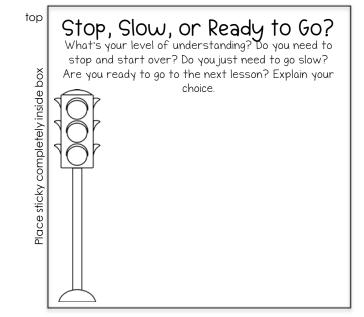
top	Tug-o-War  Do you agree or disagree with the statement your	top	Tug-o-War  Do you agree or disagree with the statement your
Place sticky completely inside box	teacher gave? Check the box and explain in the space below.  □ I agree □ I disagree	Place sticky completely inside box	teacher gave? Check the box and explain in the space below.  □ I agree □ I disagree
Ъ		۵	
top	Tug-o-War	top	Tug-o-War
	Do you agree or disagree with the statement your teacher gave? Check the box and explain in the space		Do you agree or disagree with the statement your teacher gave? Check the box and explain in the space below.
Place sticky completely inside box	□I agree <sup>below.</sup> □I disagree	Place sticky completely inside box	□ I agree □ I disagree
top	Tug-o-War	top	Tug-o-War
×	Do you agree or disagree with the statement your teacher gave? Check the box and explain in the space		Do you agree or disagree with the statement your teacher gave? Check the box and explain in the space
Place sticky completely inside box	□ I agree <sup>below.</sup> □ I disagree	Place sticky completely inside box	□ I agree below. □ I disagree

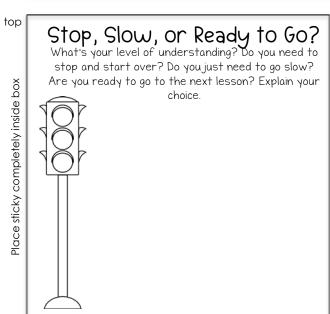
#### Exit Ticket Sticky Note Templates - Draw Label Caption

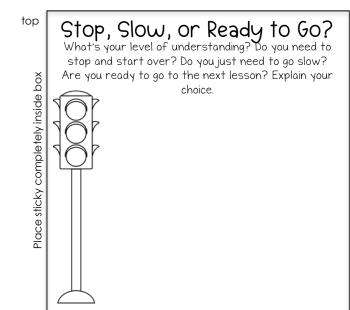


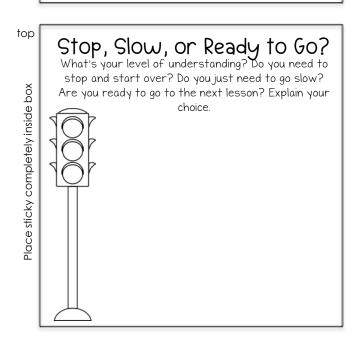
#### Exit Ticket Sticky Note Templates - Stoplight

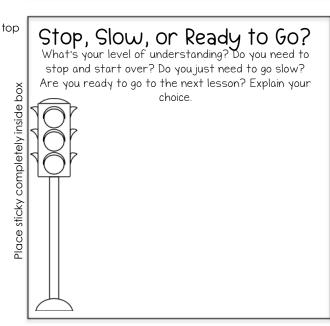




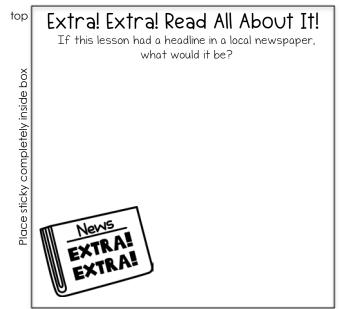


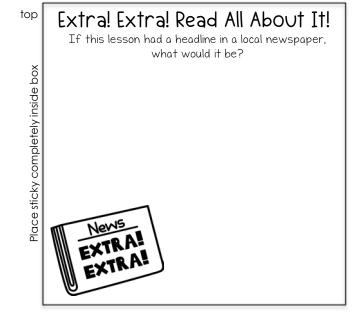


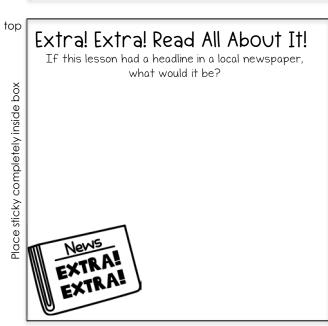


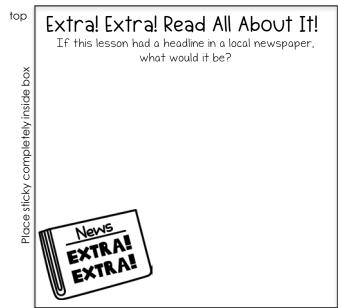


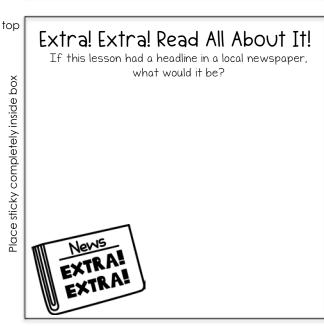
#### Exit Ticket Sticky Note Templates - Extra! Extra!

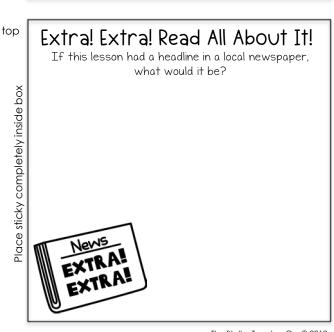












#### Exit Ticket Sticky Note Templates - Rate Your Learning

Check For Understanding
Rate your understanding of the lesson. Explain.

Check For Understanding
Rate your understanding of the lesson. Explain.

Check For Understanding
Rate your understanding of the lesson. Explain.

Check For Understanding
Rate your understanding of the lesson. Explain.

Check For Understanding
Rate your understanding of the lesson. Explain.

Check For Understanding
Rate your understanding of the lesson. Explain.

The Stellar Teacher Co. © 2019

#### Exit Ticket Sticky Note Templates - Multiple Choice

		•	. •		•
top xoq	Multiple Write a multiple choice qu Question:	e Choice nestion to go with the lesson.	top	Multiple Write a multiple choice que Question:	Choice estion to go with the lesson.
Place sticky completely inside box	A.	B.	Place sticky completely inside box	A.	B.
Place stic	C.	D.	Place sti	C.	D.
on l			1		
ide box	Multiple Write a multiple choice qu Question:	e Choice estion to go with the lesson.	top xoq əpis	Multiple Write a multiple choice qu Question:	e Choice estion to go with the lesson.
Place sticky completely inside box	A.	B.	Place sticky completely inside box	A.	B.
Place st	C.	D.	Places	C.	D.
					•
inside box	Multiple Write a multiple choice que Question:	Choice stion to go with the lesson.	top xoq epoi	Multiple Write a multiple choice qui Question:	Choice estion to go with the lesson.
Place sticky completely inside box	A.	В.	Place sticky completely inside box	A.	B.
Place	C.	D.	Place	C.	D.


## Exit Ticket Sticky Note Templates - True or False


True of False Write a true or false question for the lesson. Try to think of how you can make it tricky.  Question:	True of False Write a true or false question for the lesson. Try to think of how you can make it tricky.  Question:  Question:
☐ True ☐ False	☐ True ☐ False
ор	top T
True of False  Write a true or false question for the lesson. Try to think of how you can make it tricky.  Question:  True of False  Write a true or false question for the lesson. Try to think of how you can make it tricky.	True of False  Write a true or false question for the lesson. Try to think of how you can make it tricky.  Question:  True of False  Write a true or false question for the lesson. Try to think of how you can make it tricky.  Question:  True □ False
[	
True of False Write a true or false question for the lesson. Try to think of how you can make it tricky.  Question:	True of False Write a true or false question for the lesson. Try to think of how you can make it tricky.  Question:  Question:
□ True □ False	□ True □ False
• • • • • • • • • • • • • • • • • • • •	• • • • • • • • • • • • • • • • • • • •

#### Exit Ticket Sticky Note Templates - 10 Words or Less


top 10 Words or Less 10 Words or Less Write a summary of the lesson in 10 words or less: Write a summary of the lesson in 10 words or less: Place sticky completely inside box -7722-7722-7722-7722-7722-7722-7722-7722 top top 10 Words or Less 10 Words or Less Write a summary of the lesson in 10 words or less: Write a summary of the lesson in 10 words or less: Place sticky completely inside box Place sticky completely inside box top top 10 Words or Less 10 Words or Less Write a summary of the lesson in 10 words or less: Write a summary of the lesson in 10 words or less: Place sticky completely inside box **●-**7*77*3**-7773-7773-7773-7773-7773-7773-777** 

#### Exit Ticket Sticky Note Templates - In My Teacher's Shoes






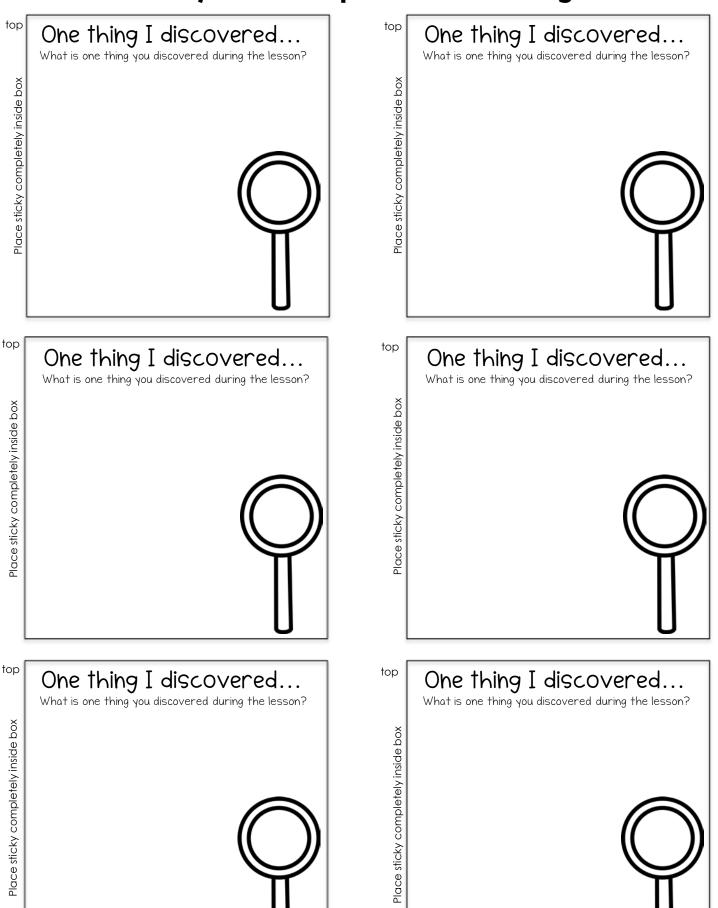
top In My Teacher's Shoes If I were teaching this lesson, I would make sure... Place sticky completely inside box




In My Teacher's Shoes top If I were teaching this lesson, I would make sure... Place sticky completely inside box





#### Exit Ticket Sticky Note Templates - One Thing I Discovered





#### Exit Ticket Sticky Note Templates - My A-HA Moment
















#### Exit Ticket Sticky Note Templates - I noticed...





top top I noticed... I noticed... What's something you noticed during the lesson? What's something you noticed during the lesson? Place sticky completely inside box Place sticky completely inside box

#### Exit Ticket Sticky Note Templates - It Really Stuck!





It Really Stuck!
Share one thing you learned that will stick with you.


Glue





It Really Stuck!
Share one thing you learned that will stick with you.


It Really Stuck!
Share one thing you learned that will stick with you.


#### Exit Ticket Sticky Note Templates - #lessonslearned









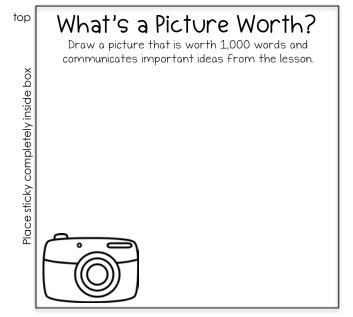









#### Exit Ticket Sticky Note Templates - What's a Picture Worth?













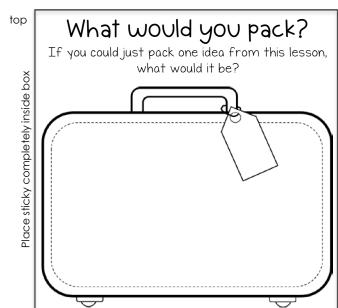


#### Exit Ticket Sticky Note Templates - Packing List





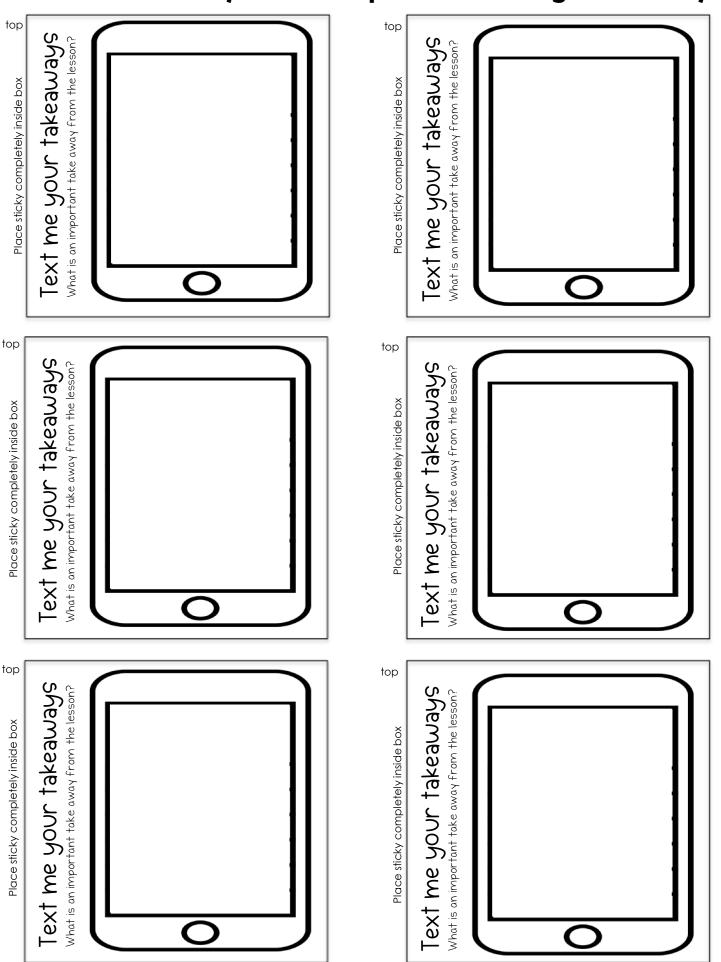




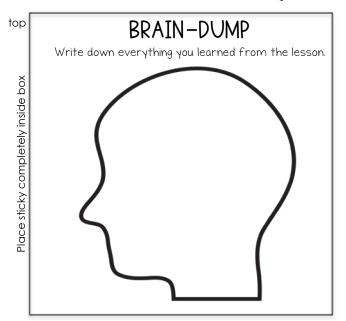


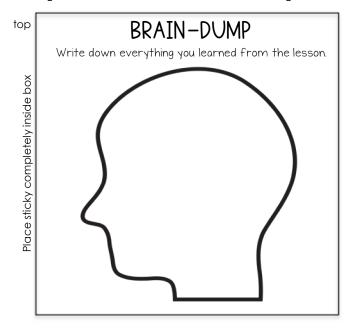


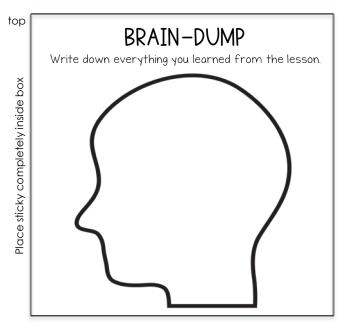
#### Exit Ticket Sticky Note Templates - Texting Takeaways

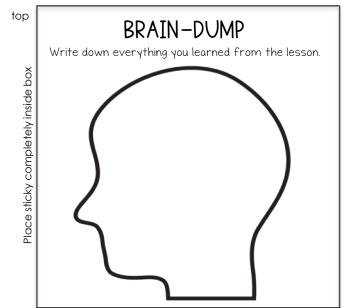


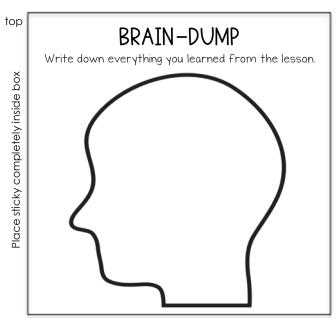
#### Exit Ticket Sticky Note Templates - Brain Dump

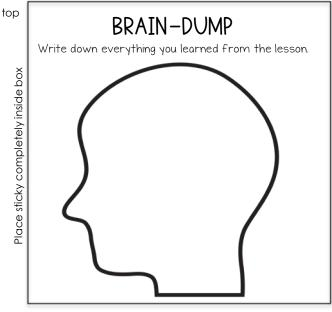




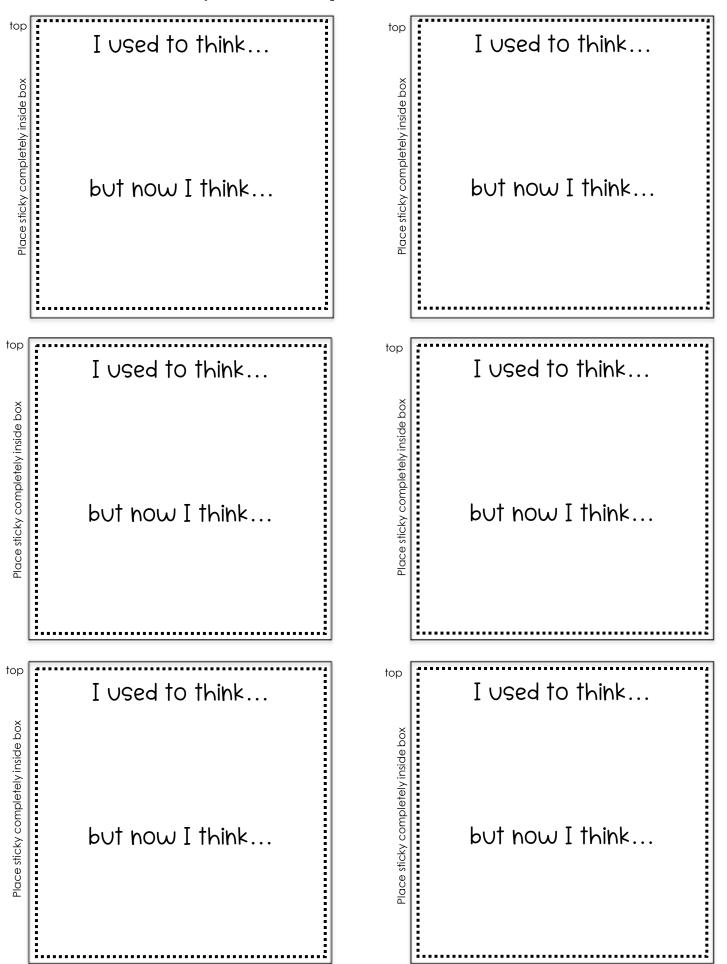









#### Exit Ticket Sticky Note Templates - Used to Think, Now I Think




#### Exit Ticket Sticky Note Templates - Sentence, Phrase, Word





........


top


Place sticky completely inside box






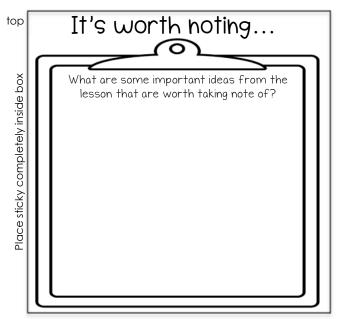


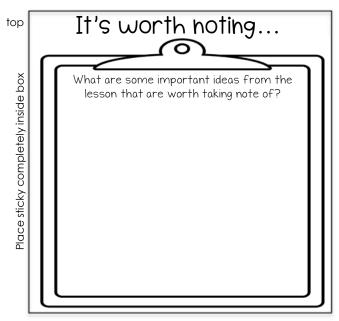


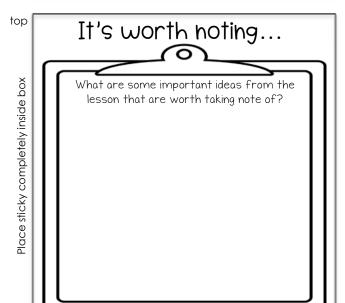


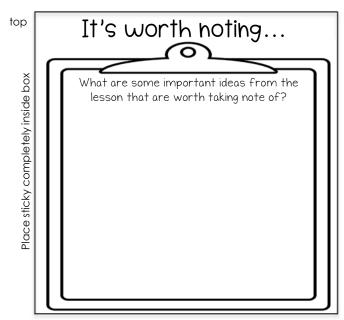


#### Exit Ticket Sticky Note Templates - Worth Noting

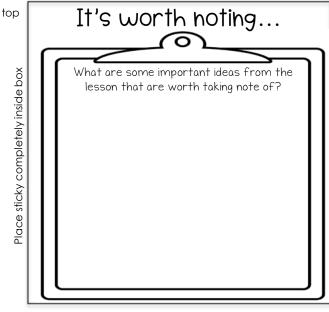










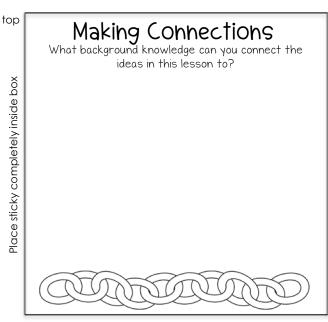





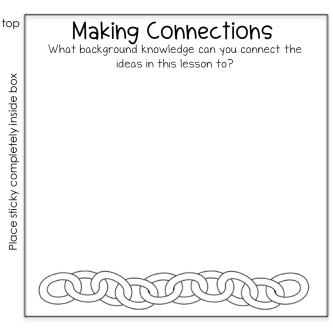
#### Exit Ticket Sticky Note Templates - Making Connections

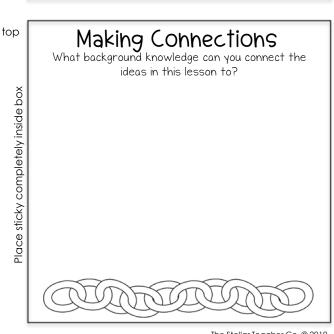

















#### Exit Ticket Sticky Note Templates - Wise Words














#### Exit Ticket Sticky Note Templates - Key Words

