



(Chapter 10)(Wave Optics) XII

Additional Exercises

Question 10.11:

The 6563 Å H_a line emitted by hydrogen in a star is found to be red shifted by 15 Å. Estimate the speed with which the star is receding from the Earth. Answer

Wavelength of H_{α} line emitted by hydrogen, $\lambda = 6563 \text{ Å} = 6563 \times 10^{-10} \text{ m}.$

Star's red-shift, $(\lambda' - \lambda) = 15 \stackrel{\circ}{A} = 15 \times 10^{-10} \text{ m}$

Speed of light, $c = 3 \times 10^8 \text{ m/s}$

Let the velocity of the star receding away from the Earth be v. The red shift is related with velocity as:

$$\lambda' - \lambda = \frac{v}{c} \lambda$$
$$v = \frac{c}{\lambda} \times (\lambda' - \lambda)$$
$$= \frac{3 \times 10^8 \times 15 \times 10^{-10}}{6563 \times 10^{-10}} = 6.87 \times 10^5 \text{ m/s}$$

Therefore, the speed with which the star is receding away from the Earth is 6.87×10^5 m/s.

Question 10.12:

Explain how Corpuscular theory predicts the speed of light in a medium, say, water, to be greater than the speed of light in vacuum. Is the prediction confirmed by experimental determination of the speed of light in water? If not, which alternative picture of light is consistent with experiment? Answer No; Wave theory







Newton's corpuscular theory of light states that when light corpuscles strike the interface of two media from a rarer (air) to a denser (water) medium, the particles experience forces of attraction normal to the surface. Hence, the normal component of velocity increases while the component along the surface remains unchanged.

Hence, we can write the expression:

 $c\sin i = v\sin r$... (i) Where,

- i = Angle of incidence
- r = Angle of reflection
- c = Velocity of light in air
- v = Velocity of light in water

We have the relation for relative refractive index of water with respect to air as:

$$\mu = \frac{v}{c}$$

Hence, equation (i) reduces to

$$\frac{v}{c} = \frac{\sin i}{\sin r} = \mu$$

But, $\mu > 1$

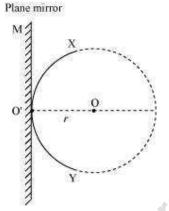
Hence, it can be inferred from equation (ii) that v > c. This is not possible since this prediction is opposite to the experimental results of c > v. The wave picture of light is consistent with the experimental results.

Question 10.13:

You have learnt in the text how Huygens' principle leads to the laws of reflection and Answer Let an object at O be placed in front of a plane mirror MO' at a distance r (as shown in the given figure).

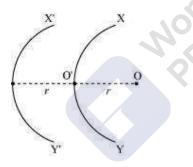






A circle is drawn from the centre (O) such that it just touches the plane mirror at point O'. According to Huygens' Principle, XY is the wavefront of incident light.

If the mirror is absent, then a similar wavefront X'Y' (as XY) would form behind O' at distance r (as shown in the given figure).



X'Y' can be considered as a virtual reflected ray for the plane mirror.

willing earn with the arms and Hence, a point object placed in front of the plane mirror produces a virtual image whose distance from the mirror is equal to the object distance (r).

Question 10.14:

Let us list some of the factors, which could possibly influence the speed of wave propagation:

- (i) Nature of the source.
- (ii) Direction of propagation.





, cille

(iii) Motion of the source and/or observer.

(iv) Wave length.

(v) Intensity of the wave.

On which of these factors, if any, does

(a) The speed of light in vacuum,

(b) The speed of light in a medium (say, glass or water), depend? Answer

Thespeed of light in a vacuum i.e., 3×10^8 m/s (approximately) is a universal (a) constant. It is not affected by the motion of the source, the observer, or both. Hence, the given factor does not affect the speed of light in a vacuum.

Out of the listed factors, the speed of light in a medium depends on the (b) wavelength of light in that medium.

Question 10.15:

For sound waves, the Doppler formula for frequency shift differs slightly between the two situations: (i) source at rest; observer moving, and (ii) source moving; observer at rest. The exact Doppler formulas for the case of light waves in vacuum are, however, strictly identical for these situations. Explain why this should be so. Would you expect the formulas to be strictly identical for the two situations in case of light travelling in a medium?

Answer

No

Sound waves can propagate only through a medium. The two given situations are not scientifically identical because the motion of an observer relative to a medium is different in the two situations. Hence, the Doppler formulas for the two situations cannot be the same.

In case of light waves, sound can travel in a vacuum. In a vacuum, the above two cases are identical because the speed of light is independent of the motion of the observer and Jain Ses the motion of the source. When light travels in a medium, the above two cases are not identical because the speed of light depends on the wavelength of the medium.







cille

Question 10.16:

In double-slit experiment using light of wavelength 600 nm, the angular width of a fringe formed on a distant screen is 0.1°. What is the spacing between the two slits? Answer

Shert

Wavelength of light used, $\lambda = 6000 \text{ nm} = 600 \times 10^{-9} \text{ m}$

$$\theta = 0.1^\circ = 0.1 \times \frac{\pi}{180} = \frac{3.14}{1800}$$
 rad

Angular width of fringe,

Angular width of a fringe is related to slit spacing (d) as:

$$\theta = \frac{\lambda}{d}$$
$$d = \frac{\lambda}{\theta}$$
$$= \frac{600 \times 10^{-9}}{\frac{3.14}{1800}} = 3.44 \times 10^{-4} \text{ m}$$

Therefore, the spacing between the slits is $3.44 \times 10^{-4}~m_{\odot}$

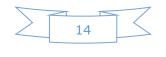
Question 10.17:

Answer the following questions:

(a) In a single slit diffraction experiment, the width of the slit is made double the original width. How does this affect the size and intensity of the central diffraction band? (b) In what way is diffraction from each slit related to the interference pattern in a double-slit experiment?

(c) When a tiny circular obstacle is placed in the path of light from a distant source, a bright spot is seen at the centre of the shadow of the obstacle. Explain why? (d) Two students are separated by a 7 m partition wall in a room 10 m high. If both light and sound waves can bend around obstacles, how is it that the students are unable to see each other even though they can converse easily.

(e) Ray optics is based on the assumption that light travels in a straight line. Diffraction WIIIIUI arou WIIIIUI eai effects (observed when light propagates through small apertures/slits or around small



Wondershare PDFelement

obstacles) disprove this assumption. Yet the ray optics assumption is so commonly used in understanding location and several other properties of images in optical instruments.

What is the justification?

Answer

(a) In a single slit diffraction experiment, if the width of the slit is made double the original width, then the size of the central diffraction band reduces to half and the intensity of the central diffraction band increases up to four times.

(b) The interference pattern in a double-slit experiment is modulated by diffraction from each slit. The pattern is the result of the interference of the diffracted wave from each slit.

When a tiny circular obstacle is placed in the path of light from a distant source, (c) a bright spot is seen at the centre of the shadow of the obstacle. This is because light waves are diffracted from the edge of the circular obstacle, which interferes constructively at the centre of the shadow. This constructive interference produces a bright spot.

(d) Bending of waves by obstacles by a large angle is possible when the size of the obstacle is comparable to the wavelength of the waves.

On the one hand, the wavelength of the light waves is too small in comparison to the size of the obstacle. Thus, the diffraction angle will be very small. Hence, the students are unable to see each other. On the other hand, the size of the wall is comparable to the wavelength of the sound waves. Thus, the bending of the waves takes place at a large angle. Hence, the students are able to hear each other.

The justification is that in ordinary optical instruments, the size of the aperture (e) involved is much larger than the wavelength of the light used.

Ouestion 10.18:

above du cito .es, which while which Two towers on top of two hills are 40 km apart. The line joining them passes 50 m above a hill halfway between the towers. What is the longest wavelength of radio waves, which can be sent between the towers without appreciable diffraction effects? Answer

Distance between the towers, d = 40 km





Height of the line joining the hills, d = 50 m.

Thus, the radial spread of the radio waves should not exceed 50 km.

Since the hill is located halfway between the towers, Fresnel's distance can be obtained as:

 $Z_P = 20 \text{ km} = 2 \times 10^4 \text{ m}$

Aperture can be taken as:

$$a = d = 50 m$$

Fresnel's distance is given by the relation,

$$Z_{\rm p} = \frac{a^2}{\lambda}$$

Where, λ = Wavelength of radio waves

$$Z_{\rm p} = \frac{a^2}{\lambda}$$

Where, λ = Wavelength of
radio waves
$$\therefore \lambda = \frac{a^2}{Z_{\rm p}}$$
$$= \frac{(50)^2}{2 \times 10^4} = 1250 \times 10^{-4} = 0.1250 \text{ m} = 12.5 \text{ cm}$$

Therefore, the wavelength of the radio waves is 12.5 cm.

Question 10.19:

A parallel beam of light of wavelength 500 nm falls on a narrow slit and the resulting diffraction pattern is observed on a screen 1 m away. It is observed that the first minimum is at a distance of 2.5 mm from the centre of the screen. Find the width of the slit. Answer

Distance between the slits = d Distance of the first minimum from the centre of the screen can be obtained as: $x = 2.5 \text{ mm} = 2.5 \times 10^{-3} \text{ m}$ It is related to the order of minima as: 16





JU CILE

$$n\lambda = x \frac{d}{D}$$
$$d = \frac{n\lambda D}{x}$$
$$= \frac{1 \times 500 \times 10^{-9} \times 1}{2.5 \times 10^{-3}} = 2 \times 10^{-4} \text{ m} = 0.2 \text{ mm}$$

Therefore, the width of the slits is 0.2 mm.

Question 10.20:

Answer the following questions:

(a) When a low flying aircraft passes overhead, we sometimes notice a slight shaking of the picture on our TV screen. Suggest a possible explanation. (b) As you have learnt in the text, the principle of linear superposition of wave displacement is basic to understanding intensity distributions in diffraction and interference patterns. What is the justification of this principle?

Answer

Weak radar signals sent by a low flying aircraft can interfere with the TV signals (a) received by the antenna. As a result, the TV signals may get distorted. Hence, when a low flying aircraft passes overhead, we sometimes notice a slight shaking of the picture on our TV screen.

(b) The principle of linear superposition of wave displacement is essential to our understanding of intensity distributions and interference patterns. This is because superposition follows from the linear character of a differential equation that governs wave motion. If y_1 and y_2 are the solutions of the second order wave equation, then any linear combination of y_1 and y_2 will also be the solution of the wave equation.

Question 10.21:

In deriving the single slit diffraction pattern, it was stated that the intensity is zero at Millionearn Millionearn angles of $n\lambda/a$. Justify this by suitably dividing the slit to bring out the cancellation. Answer

17

Consider that a single slit of width d is divided into n smaller slits.



Millionsam educide



 $d' = \frac{d}{d}$

-- Width of each slit,

Angle of diffraction is given by the relation,

$$\theta = \frac{\frac{d}{d}\lambda}{d} = \frac{\lambda}{d}$$

Now, each of these infinitesimally small slit sends zero intensity in direction θ. Hence, the combination of these slits will give zero intensity.

18