

What You Need

View the PPE video at med.emory.edu/PPE









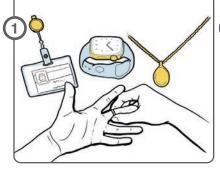
Contact gown

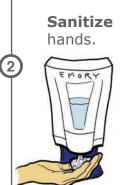
N95 Respirator

Face shield or goggles

Gloves

Remove any personal items and jewelry and put in secure location, not in pockets.





Gown

Put on contact gown outside room.

> Open-end faces your back.

Tie the back of the gown.



Put on N95, ensuring proper seal.

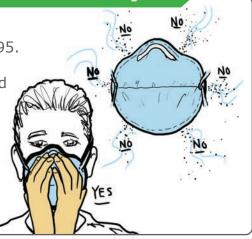
Ensure straps are not crossina.



Respirator + Eyes

Place hands over the front of the N95. Breathe an easy deep breath in and out.

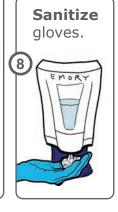
If you **feel** air escape the edges, refit and repeat.





Put on gloves over the cuffs of the gown.





5

Gloves + Entry

ENTER room



DO NOT enter the room if you do not achieve a proper respirator seal.

Do not touch face or readjust N95 or face shield inside roop