

## WELCOME TO THE MONTHLY LEARNING WEBINAR

The presentation will begin shortly

#### General Housekeeping



- Use the chat box to register your name, facility represented and all participating team members.
- To prevent distractions, please mute all phones:
  - Please DO NOT put phones on hold to avoid playing background music we are unable to control.
- Use the chat box for questions during the presentation but please hold comments until the end of the session.
- All collaborative members want to learn from your wins and challenges so please share!

#### **AIM Bundles**





#### Every unit

- Hemorrhage cart with supplies, checklist, and instruction cards for intrauterine balloons and compressions stitches
- Immediate access to hemorrhage medications (kit or equivalent)
- Establish a response team who to call when help is needed (blood bank, advanced gynecologic surgery, other support and tertiary services)
- Establish massive and emergency release transfusion protocols (type-O negative/uncrossmatched)
- Unit education on protocols, unit-based drills (with post-drill debriefs)

#### RECOGNITION & PREVENTION

#### Every patient

- Assessment of hemorrhage risk (prenatal, on admission, and at other
- Measurement of cumulative blood loss (formal, as quantitative as possible)
- Active management of the 3rd stage of labor (department-wide protocol)

#### RESPONSE

#### Every hemorrhage

- Unit-standard, stage-based, obstetric hemorrhage emergency management
- Support program for patients, families, and staff for all significant hemorrhages



#### REPORTING/SYSTEMS LEARNING

#### Every unit

- Establish a culture of huddles for high risk patients and post-event debriefs to identify successes and opportunities
- Multidisciplinary review of serious hemorrhages for systems issues
- Monitor outcomes and process metrics in perinatal quality improvement (QI)



bstetric

Hemorrhage

#### **READINESS**

**RECOGNITION AND PREVENTION** 

**RESPONSE** 

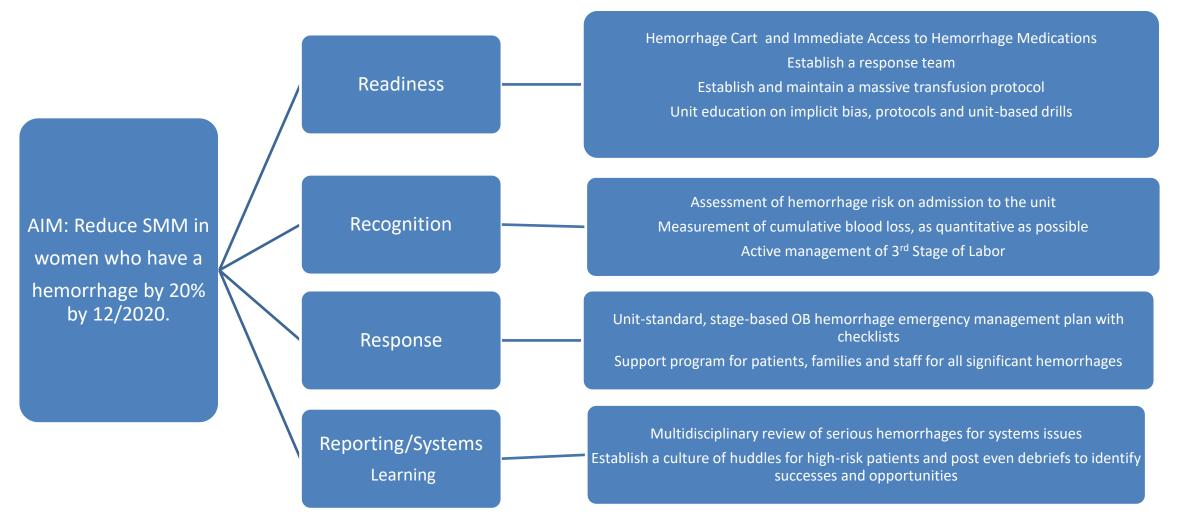
**REPORTING/SYSTEMS LEARNING** 





#### Hemorrhage Driver Diagram





#### GaPQC Hemorrhage Goals by 12/2021

Measure	Туре	Goal
Severe Maternal Morbidity No. of women with severe maternal morbidities (e.g. Acute renal failure, ARDS, Pulmonary Edema, Puerperal CNS Disorder such as Seizure, DIC, Ventilation, Abruption) / No. pregnant & postpartum women with postpartum hemorrhage diagnosis	Outcome	20% reduction
Risk Assessment  No. of women had a hemorrhage risk assessment with risk level assigned, performed at least once between admission and birth and shared among the team/ no. of women	Process	100%
Debriefs on all cases requiring ≥4 units RBCs or admission to the ICU	Process	100%
Quantified blood loss No. of women who had measurement of blood loss from birth through recovery period using quantitative and cumulative techniques/no. of women	Process	100%

### AIM Hemorrhage Structure Measures

S1: Patient, Family & Staff Support	Report Completion Date  Has your hospital developed OB specific resources and protocols to support patients, family and staff through major OB complications?
S2: Debriefs	Report Completion Date  Has your hospital established a system in your hospital to perform regular formal debriefs after cases with major complications?
S3: Multidisciplinary Case Reviews	Report Completion Date Has your hospital established a process to perform multidisciplinary systems-level reviews on all cases of severe maternal morbidity (including women admitted to the ICU, receiving ≥4 units RBC transfusions, or diagnosed with a VTE)?
S4: Hemorrhage Cart	Report Completion Date  Does your hospital have OB hemorrhage supplies readily available, typically in a cart or mobile box?
S5: Unit Policy and Procedure	Report Completion Date  Does your hospital have an OB hemorrhage policy and procedure (reviewed and updated in the last 2-3 years) that provides a stage-based management plan with checklists?
S6: EHR Integration	Report Completion Date Were some of the recommended OB Hemorrhage bundle processes (i.e. order sets, tracking tools) integrated into your hospital's Electronic Health Record system?

### AIM Hemorrhage Process Measures

P1: Unit Drills	Report # of Drills and the drill topics How many OB drills (In Situ and/or Sim Lab) were performed on your unit for any maternal safety topic?
P2: Provider Education	Provider Education The number of OB MDs and CNMs that completed an educational program on OB hemorrhage?
P3: Nursing Education	Nursing Education How many OB nurses have completed an education program on the OB Hemorrhage bundle elements and unit standard protocol?
P4: Risk Assessment	Risk Assessment The number of mothers had a hemorrhage risk assessment with risk level assigned, performed at least once between admission and birth and shared among the team?
P5: Quantified Blood Loss	Measurement of Blood Loss The number of mothers that had measurement of blood loss from birth through the recovery period using quantitative and cumulative techniques?
P6: Implicit Bias Training	Implicit Bias Training The number of providers, nurses and OB staff who received training on implicit bias?

# QBL Measurement and Documentation in the Rural Facility

Presented by: Laree Vickers, RN, CLC Perinatal Educator, Coffee Regional Medical Center

### Introduction to CRMC

- Coffee Regional Medical Center, Inc. is a non-profit, acute care hospital located in Douglas, GA.
- We have 88 inpatient beds with expanded outpatient service areas to promote multi-level patient care.
- Our four main service lines, which are Cardiology, Orthopedics, Oncology, and Women's Health, reach beyond Coffee County to serve the people of South Georgia.
- Fully accredited Cardiac PCI program began in January 2019, and has already exceeded the forecasted numbers for year three.
- Oncology and Infusion services are growing by leaps and bounds, and we are now planning expansions to accommodate the volume.



### **CRMC** Perinatal Unit

- 570 deliveries in 2018. Average 30-50/month.
- Level 1 nursery
- 6 LDRP suites, OB 2 triage beds, 5 WHS beds
- About 25 nurses
- 2 Nurse Practitioners
- 5 OB providers

### QBL Timeline

#### August 2018:

- o CRMC joined the GaPQC Hemorrhage Initiative
- January 2019:
  - I transitioned to lead role for GaPQC projects.
  - QBL documentation rate was 3.4%
  - o Decision to focus first on QBL for vaginal deliveries only.
- February 2019:
  - o QBL for vaginal deliveries was 57%; overall QBL was 32%
- March 2019:
  - QBL for vaginal deliveries was 93%; overall QBL 50%
  - Pilot program to test QBL for C-sections.

### QBL Timeline

- April 2019
  - o QBL for C-Sections officially began.

#### QBL documentation rate was 100%



### We had to start somewhere!

- In January- Started small with focus on vaginal deliveries.
- Identified obstacles. Asked "Why is this hard, and how can we make it easier?"
  - Staff feedback
  - Working the process



### Baby Steps

"You don't have to have everything figured out before you begin. That's the magic of baby steps!" David Emerald

### Before making QBL documentation mandatory, we wanted to eliminate as many hurdles as possible.

- Scale in every delivery room
  - o Up to this point, we had one scale located in dirty instrument room.
- QBL Job Aid
  - Clearly explain and standardize the process
- Individual and group teaching
  - Weighing pads and calculating QBL, rationale behind QBL
- Easy reference cards for dry weights
  - o Posted at every computer, on every scale, and badge cards given to nurses.

### Baby Steps Continued..

- Standardized documentation process.
  - o Centricity I&O tab
- Determined best way to track QBL documentation.
  - o Nurses print I&O sheet after completion of QBL and place in folder.
- Staff buy-in.
  - EBL has been the standard practice for many years.
  - Change is sometimes hard.
  - o Asked for support even if they didn't agree.





- In February, we officially began doing QBL for vaginal deliveries.
  - Staff incentives.
  - Recognized nurses with 100% QBL documentation
- Initial conversations with OR staff about QBL for c- sections.
  - CRMC's L&D unit doesn't have a c-section room.
  - o Researched method for c/s QBL.
  - Met with physician champion and obtained permission to attend all of his scheduled c sections for the purpose of performing QBL.

### Piloting C-Section QBL

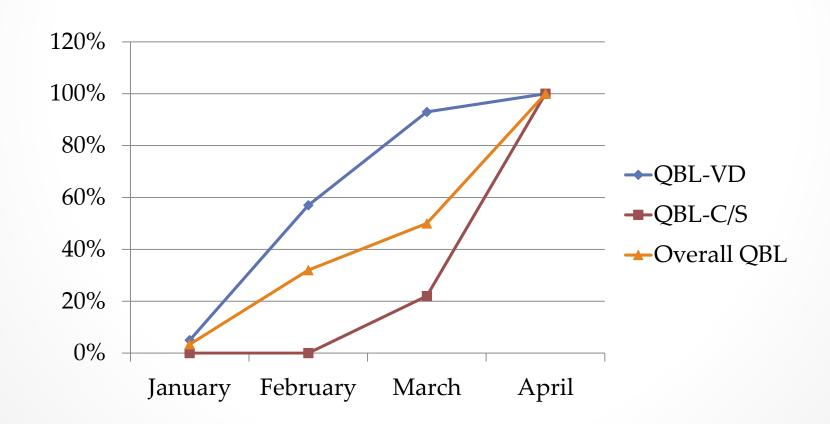
- QBL Pilot for C-Sections began March 1<sup>st</sup>.
  - o I attended the scheduled c-sections of our physician champion.
  - Worked through QBL process over and over to make it as simple as possible.
  - Developed a form to record OR QBL.
  - o Met with OR and L&D staff to formulate a plan that would work for both departments.
  - Began educating OR staff on QBL process.
  - Purchased scales for OR c-section room and women's health hallway.
  - Communicated QBL results to MD
    - Results were close to EBL and oftentimes QBL was less than EBL.



### Putting It All Together

QBL for C-Sections officially began April 1, and we ended the

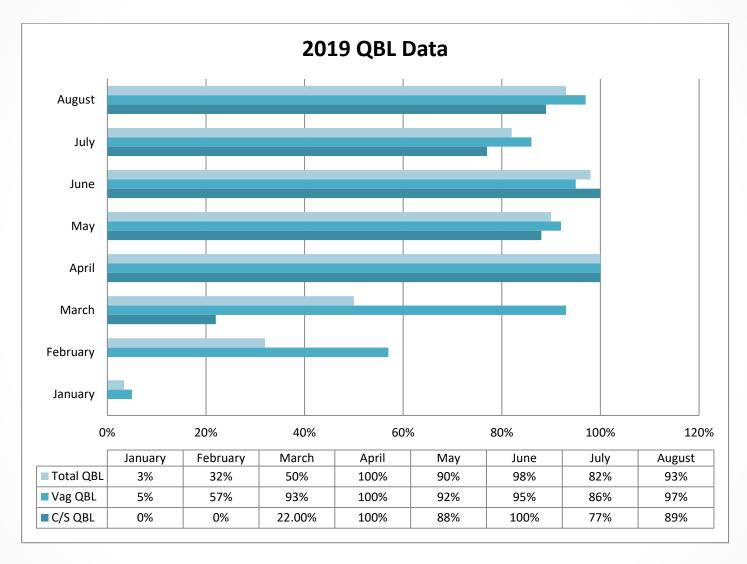
month with 100% QBL documentation.



### Maintaining the Momentum

- We realize that we still have work to do. Our process isn't perfect, and we are always looking for ways to improve.
  - We have established a goal to keep QBL rates above 90%, knowing that it's not feasible to document 100% every month.
  - When QBL isn't documented for a patient, we investigate.
  - Audits are performed at least twice weekly, and staff are kept informed of QBL rates.
  - Continuing education for staff.
  - Monthly updates are sent to department heads for L&D and OR.





\*We are expected to maintain ≥90% total QBL.

### **Audits**

- All deliveries logged in delivery book.
- QBL folder kept in delivery book for I&O sheet to be placed.
- Look to see if every patient who delivers has a printed I&O sheet with documented QBL for three-hour recovery period.
- If a patient does not have an I&O sheet in the folder, I look in the chart to see if QBL was documented.
- Audit information is documented on the following form.

#### QBL Audit Form

#	Name	Date	VAG/CS	NURSE	MD	OR QBL	EBL	Total QBL
1	(patient label)							
2								
3								
4								
5								
6								
7								

#### **I&O Form**

Coffee Regional Medical Center 1101 Octila Rd Deuglas, GA 31533-2207

Pfir1 Date & Trino: 09/03/2019 14:21

MR#: DOB: I VISIT#

Unit: WHS

Age Bec:

Attending: KANE, JESSE A 01

#### Fluid Administration Record

4	A PARTY TOWN					Tues	day. S	optemb	r 03. 2	2019							
69	180	03:00	04:00	05:00	06:00			09:00			12:00	13:00	14:00	15:00	1st	2nd	Total
ALLERGIES:	done, none, Neglat							03.00	10.00	LLICO	12.00	13.00	24,00	20.00	_50	2114	ICLAI
		N II BS		1		it dis	INIA	(E FLUIC	5	1312	15.77	100	744	- 270	n esn	H 13	a leave the
							ourp	UT FLUII	NS								
Blood Loss (1 Vapinal	m1)		× 300	21	91										٥	0	0
09/03/19 04:42	- AMOUNT IN GRAD	JATED I	ORANPE.									-					200
						3443	TOTA	L FLUID	5		150	4			new te		
Yesterday: G Inday: O	TOTAL IN	0	٥	0	0	0	0	С	a	D	0	c	0	0	a	0	0
Yestorday: 352 Feday: 0	TOTAL OUT	3	300	21	31	0	D	G	a	٥	0	0	o	0	D	0	o
Yesterday: -352 Today: C	TOTAL NET	ò	-300	-21	-31	0	D	D	0	0	0	D	0	o	Э	0	0
	RECORD IDS		km 0	kma	sc0.,.												
									-							-	800
																20	
	t-																

#### **QBL Job Aid**

#### **Calculating QBL for Vaginal Deliveries**

- Post-partum QBL measurement begins after delivery of the infant and placenta.
  When the placenta delivers, note the amount of blood in V drape. This amount is counted as "delivery" bleeding and not included with post-partum QBL. Any additional blood that collects in the V drape after delivery of the placenta should be documented under the "I&O" tab in Centricity. This amount will be an estimate.
- Pads, chux, and other blood soaked items should be weighed during the three-hour recovery after delivery. Dry weights of items must be subtracted from total weight to obtain QBL. 1gm=1ml blood. Each time items are weighed, QBL should be documented in "I&O." Centricity will automatically calculate total QBL if entries are made correctly.
- If total blood loss is less than 1000ml and pt is clinically stable, QBL may be discontinued after the three-hour recovery period.
- Print "I&O" form after QBL completion and place in folder in delivery book.

#### **Dry Weights:**

Peripad	10g
Chux	56g
4x4	20
White paper sheet	12g
Vaginal packing	18g
Fitted sheet	674g
Flat sheet	4920
Red bag (small)	21g

#### Instructions for Calculating QBL for C-Sections

#### 1. Estimate blood content of canister.

- Mark the canister after infant has been delivered and most of the amniotic fluid has been suctioned. This amount should be considered
  mostly fluid and not counted as blood. Document on QBL form.
- Mark canister again at the end of procedure prior to irrigation. Irrigation fluid should not be counted as blood. Document on QBL form.
- Subtract the first marked amount from the second marked amount to obtain the canister blood estimate. Document on QBL form.

#### 2. Weigh lap sponges.

- Document counts for lap sponges, lap hangers, and red bags weighed so that accurate dry weight can be obtained. Document on QBL form.
- Weigh red bag containing laps and lap hanger(s). Document the total weight in grams on QBL form.

\*The bottom half of QBL form will be completed by L&D staff.\*



#### **C-Section QBL**

Completed by OR:  Canister after delivery: Canister prior to irrigation:  *Total weight of materials:  Lap count: Lap hanger bags: Red bags:
Completed by L&D: Canister prior to irrigation: Canister after delivery: *Canister blood:
Lap count: x 20 Lap hanger: x 22 + Red bag: x 21 + *Total dry weight:
Total weight of materials:  Total dry weight: :  *Lap blood:
Canister blood: Lap blood: + QBL:

### Dry Weights Reference Card


Dry Weights	(g)
Peripad	10
Chux (L&D)	56
Chux (OR)	70
Lap sponge	20
Lap hanger	22
Small red bio bag	21
4x4	2
White paper sheet	12
Vaginal packing	18
Fitted sheet	678
Flat sheet	414
Blue OR towel	84
Pt gown (regular)	410
Pt gown (large)	544
Quilted dry pad	356

### Strategies for Success

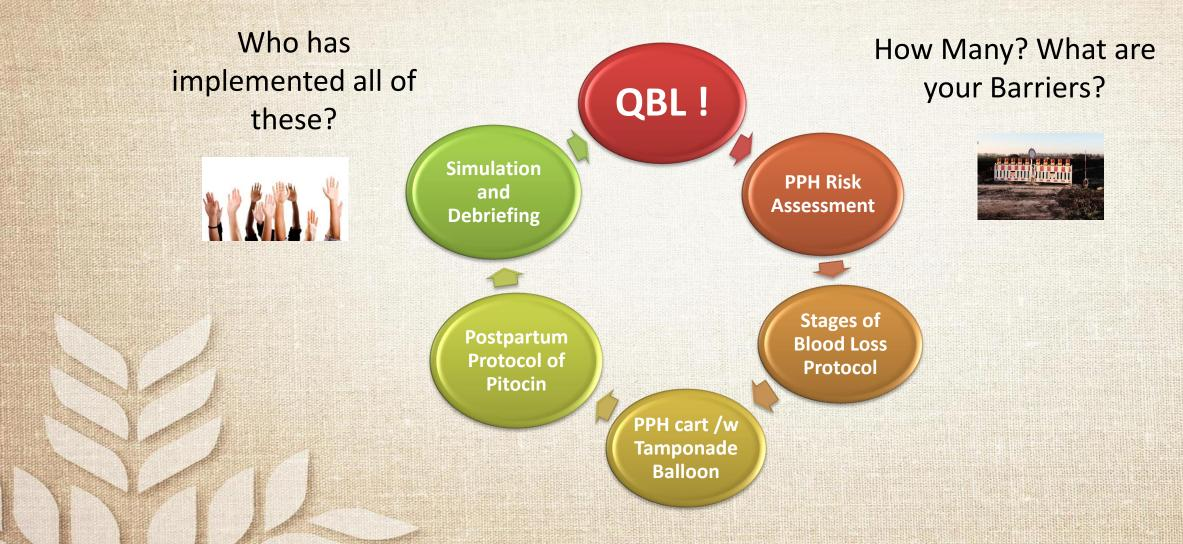
- Good communication
- Teamwork
- Don't pretend to have all the answers. Ask for help.
- Staff incentives
- Accountability
- Focus on progress, not perfection.
- Help staff understand "why" we are doing this.

### Thank You!!

- Contact me at:
  - o <u>Donna.Vickers@coffeeregional.org</u>
  - o (912) 384-1900 ext. 2392



# Improving Recognition, Readiness and Response



### **Getting Started**

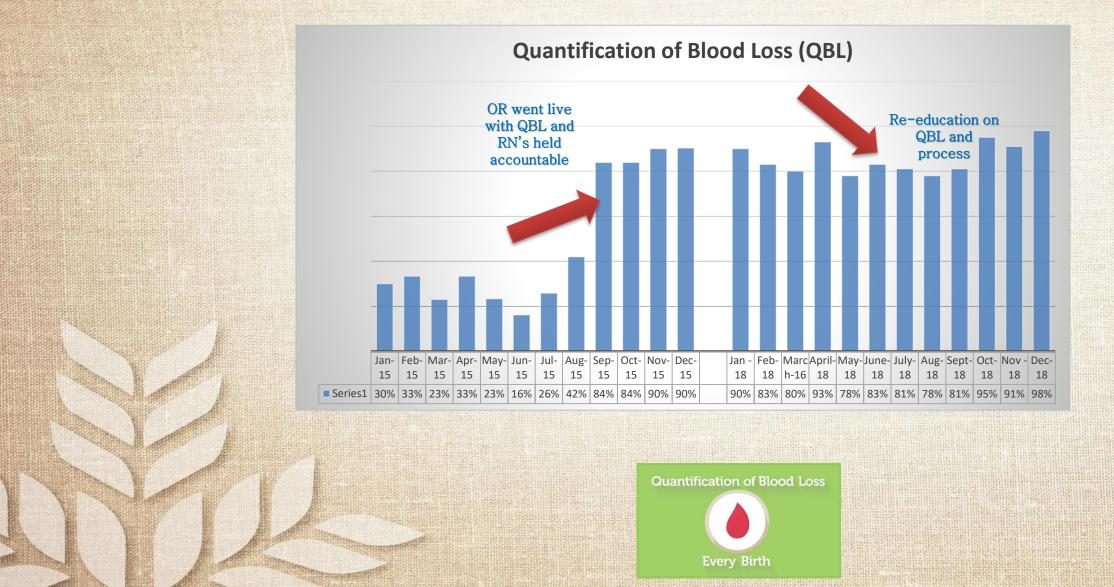


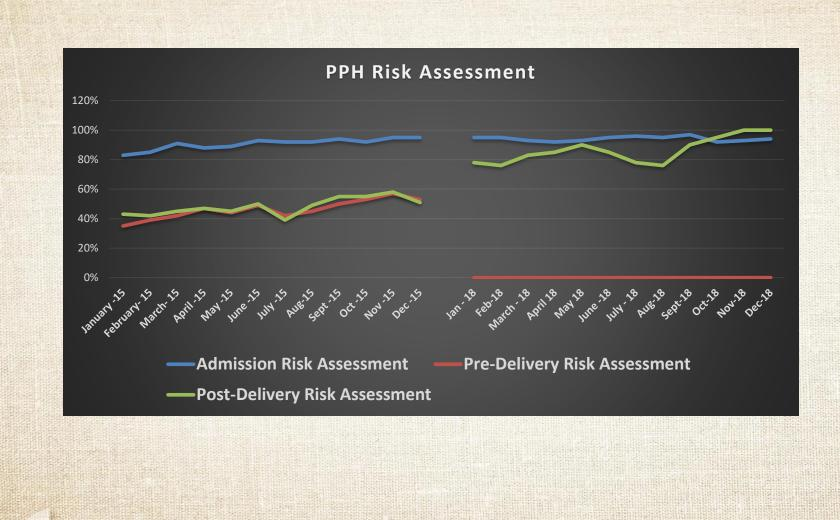
<u>Process:</u> There are many resources that can are available with step by step process to implement all stages of PPH Bundles

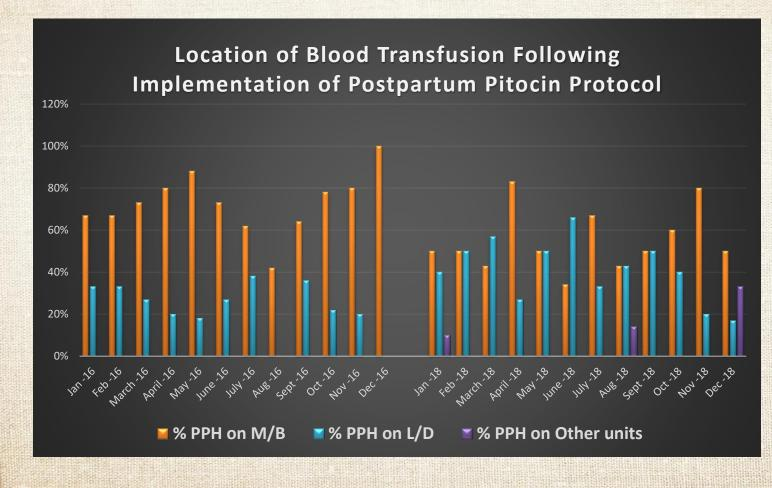
- AWHONN
- CMQCC
- AIM Bundles

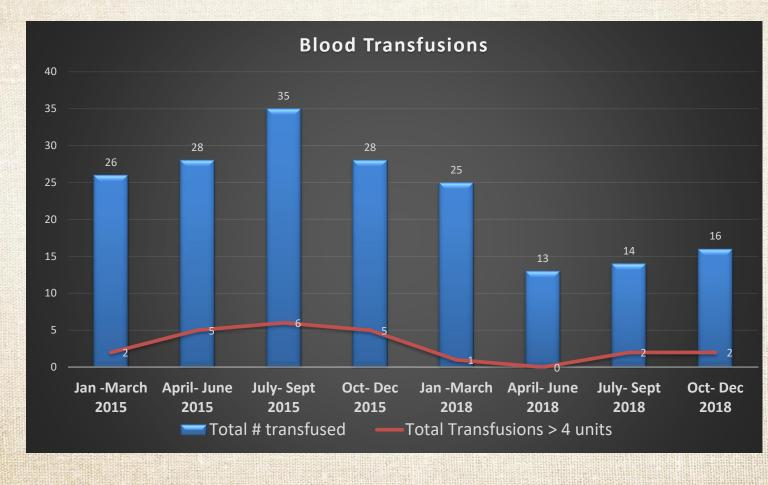
Buy In: Directors, Managers, Educators, Physician Champion. CNM representative, Anesthesia, Blood Bank Culture: This one can be the hardest. Remember that providers and nurses have been doing things a certain way for a while and change is hard. Start with the why. Expect bumps in the road

- QBL challenges
- Under buttock drape
- Different process in OR\*











### Hemorrhage Education Plan

- November 5, 2019: Implementing Debriefs
  - Dr. Bernstein, Montefiore Medical Center
  - Hospital Sharing: Emory Decatur
- December 3, 2019: Identification of Patient Risk and Team Communication
- January 7, 2020: Maternal Mortality Review

### Report Changes

Process Measures (P)	Description		Reporting time period (QUARTERLY): April 1, 2019 - June 30, 2019	COMMENTS (NOT REQUIRED)
P1: Unit Drills	Report # of Drills and the drill topics			
	P1a: In this quarter, how many OB drills (In Situ and/or Sim Lab) were performed on your unit for any maternal safety topic?	P1a:		
	P1b: In this quarter, what topics were covered in the OB drills? (Note: add more numbers for additional topics covered, as needed)	P1b:	1. 2. 3. 4. 5. 6. 7. 8. 9.	
P2: Provider Education	P2a: At the end of this quarter, how many OB physicians and midwives (numerator) have completed (within the last 2 years) an education program on Obstetric Hemorrhage? How many OB physicians and midwives does	P2a:	Numerator:	
	your hospital have (denominator)?		Denominator:	
	P2b: At the end of this quarter, how many OB physicians and midwives (numerator) have completed (within the last 2 years) an education program on the Obstetric Hemorrhage bundle elements and the unit-standard	P2b:	Numerator:	
	protocol? How many OB physicans and midwives does your hospital have (denominator)?		Denominator:	
P3: Nursing Education	P3a: At the end of this quarter, how many OB nurses (numerator) have completed (within the last 2 years) an education program on Obstetric Hemorrhage? How many OB nurses does your hospital have (denominator)?	P3a:	Numerator:	
			Denominator:	
	P3b: At the end of this quarter, how many OB nurses (numerator) have completed (within the last 2 years) an education program on the Obstetric Hemorrhage bundle elements and the unit-standard protocol? How	P3b:	Numerator:	
	many OB nurses does your hospital have (denominator)?		Denominator:	
P4: Risk Assessment	P4: At the end of this quarter, how many mothers (numerator) had a hemorrhage risk assessment with risk level assigned, performed at least once between admission and birth and shared among the team? How many	P4:	Numerator:	
	mothers did you have this quarter (denominator)?		Denominator:	
P5: Quantified Blood Loss	P5: In this quarter, how many mothers (numerator) had measurement of blood loss from birth through the recovery period using quantitative and cumulative techniques? How many mothers did you have this quarter	P5:	Numerator: Denominator:	
	(denominator)?			
P6: Implicit Bias Training	P6: In this quarter, how many OB providers, nurses and unit staff (numerator) have completed (within the last 2 years) an education program on Implicit Bias? How many OB nurses does your hospital have	P6:	Numerator: Denominator:	
	(denominator)?			



Questions?