Annual Meeting Agenda Harmony Home Children's Advocacy Center May 23, 2017, 3:00 PM

Welcome/Agency Numbers Ma	risol Espinoza, Executive Director
President's Remarks & Installation of Officers	Scott Hefty, Board President
Outgoing Board Members & Voting for At-Large Membe	r Nancy Bohannon, President Elect
Annual Financial Report	Amanda Bivins, Board Treasurer

Special Recognition & Awards Presentation:

Staff Member of the Year - by Marisol Multi-Disciplinary Team Member of the Year—by Marisol Volunteer of the Year—by Marisol Board Member of the Year—by Scott

Closing

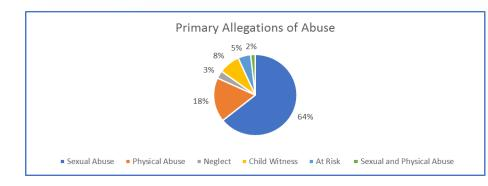
Harmony Home Children's Advocacy Center

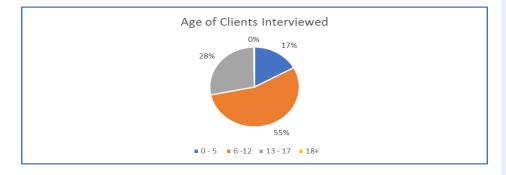
Annual Report 2016

Service Statistics for the period of January 1, 2016 – December 31, 2016

Service Statistics

Harmony Home served 527 children and their non-offending family members 463 forensic interviews were conducted 971 hours of therapy were provided to children and their nonoffending family members 1,437 victim's services and referrals 973 adults trained through Stewards of Children®







Proposed 2017 – 2018, Officers & Directors

Executive Committee

Nancy Bohannan, President

Scott Hefty, Past President

Amanda Bivins , Vice President/ President Elect

Amanda Bivins , Treasurer

Kelby Giesler Davis, Secretary

Directors

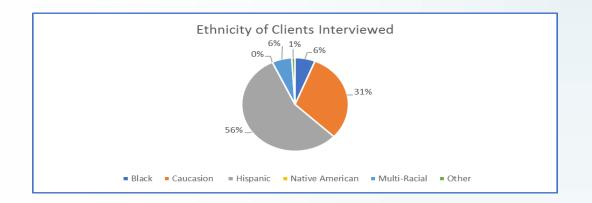
Tony Barry Heather Buske Garret Davis Richard Fuentes Marge Garner Johnny Guerrero Margaret Hargrove Michelle Munos

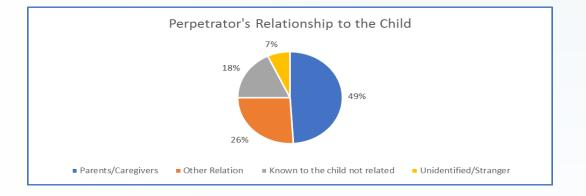
MDT Representatives

Gregory Barber – First Assistant County Attorney , Ector County Attorney's Office

Karrie Emerson – Program Director, Child Protective Services

Harmony Home Children's Advocacy Center







Annual Report 2016 Audited Financials for the period of January 1, 2016 – August 31, 2016

Statement of Financial Position

Current	Assets	
	Cash and Cash Equivalents- unrestricted	\$ 38,729.00
	Cash and Cash Equivalents- board designated operating reserve	327,009.00
	Grants Receivable	86,685.00
	Accounts Receivable	5,651.00
	Total Current Assets	458,074.00
	ENDOWMENT INVESTMENT	106,214
	PROPERTY & EQUIPMENT, NET	119,266
TOTAL ASSETS		\$ 683,554.00
LIABILITIES AND NET	ASSETS	
CURRE	INT LIABILITES	
	Accounts Payable	\$ 9,289.00
	Accrued Liabilities	19,026
	Total Current Liabilities	28,315.00
NET ASS	ETS	
	Unrestricted	222,016
	Board Designated: Operating Reserve & Endowment	 433,223
TOTAL NET ASSETS		 655,239
TOTAL LIABILITIES AND NET ASSETS		\$ 683,554.00

Support & Revenue

ASSETS

Direct Contributions	53,193
Gov Grants & Foundations	450,814
Interest/Investment Income	5,262
Special Events/Fundraising	112,104
TOTAL SUPPORT & REVENUE	621,373
TOTAL SUPPORT, REVENUES, AND RELEASE OF RE- STRICTIONS	621,373
EXPENSES	
Program Service	489,203
Support Service	118,625
TOTAL EXPENSES	607,828
CHANGE IN NET ASSETS	13,545
BEGINNING NET ASSETS	641,694
ENDING NET ASSETS	655,239