




PROTEUS LITE PROVEN RELIABILITY MODULAR CAPABILITY

Mini-Cam's NEW *Proteus Lite* brings together, the tried and trusted performance and reliability of the Proteus family, in a value for money, entry level system. Designed and developed in-house, Proteus Lite is the ideal starter kit for a one-man operation, integration into a small inspection van, or a low-cost option for larger companies to use for off-road, remote locations. Proteus Lite provides all the resources required to undertake efficient, easy to perform inspections, and with *ProPIPE+* and *WinCan Embedded* software as standard, you can deliver accurate, detailed reports, instantly on-site.

Rugged, flexible and intelligent, feature rich Proteus Lite takes your productivity to the next level, enhancing your business with a solid reputation for professional inspections and providing increased profitability from your investment. Future proof and totally modular, when your business budget allows, simply upgrade your Proteus Lite with a larger or smaller crawler, extra cameras and auxiliary lights, or one of the many other Proteus compatible accessories available.

Renowned throughout the industry, Proteus systems are making easy work out of challenging environments in 35 countries worldwide, performing rigorous pipeline inspections in harsh and remote conditions day after day, after day. Rest assured that your business is in safe hands with Mini-Cam products, and we'll be right behind you with our enviable service and impeccable after-care.







coated finish, and equipped with easy-to-use features including a manually operated cable layering arm and meterage roller, which is easily removed for cleaning. The friction brake can be fully locked, unlocked or applied as a friction brake to avoid unwanted pay-off of the cable, and a sturdy winding handle folds away neatly to save space.

The cable reel comes complete with 250 metres of 6.8mm *Kevlar* reinforced cable, and sports our signature 'cow-horn' CCU locators, enabling a secure quick fit of the

Proteus Lite control unit ready for work.
For added flexibility an optional Tilt Table
(see page 16) allows adjustment of the control
unit position, to give the user optimal screen
viewing and keyboard positions.















CPL150

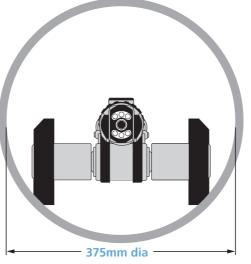
Modelled on our best selling Proteus CRP150 crawler, this *Lite* version is the perfect companion to the RMPL250 Cable Reel. CPL150 has the same professional grade quality, reliability and accuracy that our customers expect from Proteus products, and features a specially designed quick release elevator arm, sturdy lowering handle and in-built connector for an optional auxiliary light or auxiliary light with backeye camera.

Mini-Cam's water resistant camera connectors and rear cable connectors come as standard, as does our quick release wheel lock, and soft rubber wheels, engineered for improved traction. Built to perform reliably in harsh conditions, the modular configuration of the Proteus Lite system means CPL150 can be enhanced with cameras and accessories to extend it's inspection capabilities.


Integration with additional Proteus wheels and accessories enables the CPL150 to be used for pipe inspections from 150mm upwards.



CPL150 with 90mm Wheels Elevator Down



CPL150 with 140mm Extra Large Wheels Elevator Fully Raised



HEAVY DUTY
WATERPROOF

REAR

CONNECTOR

SOFT RUBBER


WHEELS

PROVIDE

IMPROVED

TRACTION





AUXILIARY

LIGHT /

BACKEYE

CAMERA

CONNECTOR

FULL 360°

CONTINUOUS

ROTATION &

+/-135° PAN

ULTRA BRIGHT

SIGNATURE

DUAL 3 LED

STURDY

EASY-GRIP

LOWERING

HANDLE

OUICK

RELEASE

CONNECTOR

RELEASE

ELEVATION

ARM

MINI-CAM

PATENTED

RELEASE



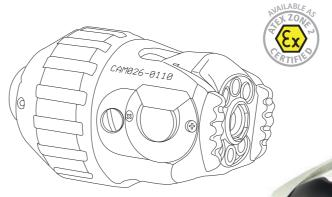


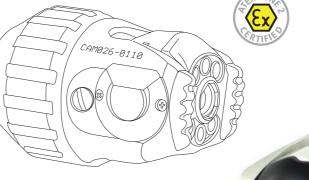
Soft Rubber Quick Release Wheels

CAM026

PAN & ROTATE CAMERA

The Proteus Lite system comes complete with CAM026 as standard. This precision engineered Pan & Rotate camera features 360° rotation, +/- 135° pan and our signature dual three LED cluster of high powered ultra-bright lights, which provide optimum illumination for better image clarity.











ULTRA BRIGHT SIGNATURE DUAL 3 LED CLUSTER

FULL 360° CONTINUOUS **ROTATION &** +/- 135° PAN

HEAVY DUTY QUICK RELEASE CONNECTOR

Highest quality components are used in our camera designs, and our skilled technicians assemble and rigorously test the cameras at our UK production facility. Built for longevity the cameras are rugged, with robust and precise connectors, and are engineered to perform with excellent optical qualities.







OPTIONAL CAMERAS FOR PROTEUS LITE







MUCH MORE THAN MEETS THE EYE.

Feature rich, Mini-Cam's CCU208 Control Unit has twin integral joysticks for camera control and crawler manoeuvrability, and an ergonomic soft-touch keypad. User friendly multi-function hot keys control an intuitive on-screen display, to enable quick and accurate navigation of the numerous features which all come as standard on the brain of the Proteus Lite system.

Functionality at your fingertips.













FUNCTIONALITY AT YOUR FINGERTIPS

Use the Proteus Lite control unit to view, record and annotate inspection footage from any composite video source.

Control Meterage

Accurately set the meterage zero offset using the meterage key.

Sonde Settings

Set the frequency of the sonde transmitter to 33kHz. 512Hz or 640Hz.



Hot Keys

User friendly, multi-function hot keys control an intuitive on-screen display of the numerous features.






Survey Features

Access embedded reporting software to create detailed on-site reports









MiniCam...



Capture Footage

Record MPEG video

playback.

and IPEG images, and

zoom up to 3X on video

Organize videos and images into folders, then find them using the thumbnail gallery. Review media using standard controls.



Write Screen Text

Type and store up to 16 pages of on-screen text. Customize text colour, position and background colour.



Joystick Controls

The left hand joystick controls crawler direction. Movement of the Pan & Rotate camera is smooth and effortless using the right hand joystick control. Perform a 360° endless rotation and pan the camera



Illumination

+/- 135°.

Increase or decrease the intensity of the ultra-bright camera LEDs

Screens Intensity

The brightness, colour and backlight intensity of the internal display can be adjusted to suit the environment in which the system is being used.

Offload Data

Copy reports, video and images to USB or SDHC media for easy transfer to PC and seamless integration with WinCan reporting and querying capabilities.

Share Files WiFi enabled to allow

remote access to stored images and data. Users can instantly share PDF reports, images and footage via email.



Alternative Languages


Proteus is currently available with keyboards in English, French, German and Russian











Internal Batteries

Generate Reports

Use ProPIPE+ Reporting

software to create a detailed

inspection report with a pipe

graph to pinpoint defects.

The Proteus Lite CCU includes internal batteries so that it can be used autonomously to view inspection reports and video.









Setup & Configure Preferences

Easily and quickly configure the Proteus CCU to your specific requirements using the various menu options. Set language, date and time; establish file formats and naming conventions; adjust camera parameters; choose interface theme, enable power saving options and update firmware.



AVAILABLE

WITH 60 METRE

OR 100 METRE

ROD LENGTHS

CCP60/CCP100 -20°C ~ +50°C

21.3kg

IP54

890 x 360 x 690mm

CABLE GUIDE PULLEY

For smooth guiding of inspection cable during survey

Reduces wear by preventing kinks and chaffing, and assists in the smooth guiding of inspection cable during your survey. Comes complete with 12metres of rope and features a quick release mechanism to aid feeding the cable through the rollers.

Technical Specifications		
Product Code	CGP01	
Dimensions LxWxH	485 x 75 x 105mm	
Rope Length	12metres	
Weight (inc rope)	2.8kg	

CCU TILTING TABLE

Customise the CCU position to suit the needs of the user

Quick and easy to attach, the Tilting Table allows adjustment of the control unit position, to give the user optimal screen viewing and keyboard positions. The table can be tilted 35° forwards and 75° backwards, with a full unobstructed 360° horizontal rotation. No tools are required, simply attach using the



Technical Specifications		
Product Code	TTC01	
Dimensions LxWxH	350 x 300 x 270mm	
Weight	3kg	

COMPATIBLE COILER

Push rod coiler CCP60R with removable self levelling camera head. Designed to plug directly into the Proteus Lite CCU. Also available as CCP60D (Duo) allowing the Pan & Rotate camera (CAM026) supplied with the Proteus Lite crawler to be attached. Robust construction with a powder coated finish. Can be used autonomously with the CCU on internal batteries.

Technical Specifications

Product Codes

Temperature Range

Dimensions H x W x D

Weight (without CCU)

Environmental Protection

A – Compatible Coiler with Pan & Rotate Camera CCP60/ CAM026 B – Compatible Coiler with Axial Camera CCP60R/ CAM025

PROTEUS POWER BATTERY PACK

ProteusPower

Portable power... where will it take you?

No need to rely on vehicle or mains power. Mini-Cam's unique Proteus Power Battery Pack enables pipeline inspections in the most remote locations with in excess of 5 hours inspection time*. The rugged pack is quick and

easy to connect and features output short circuit protection and LED charge status indication, It is charged using the standard Proteus power supply unit.



Please Note: Charging unit shown above for illustration only, not included with Proteus Power Pack. Charging Unit purchased separately.
*Battery life dependant on operating conditions.

Technical Specifications		
Product Code	BPP24	
Dimensions L x W x H	280 x 100 x 120mm	
Weight	4kg	
Optional	Carry Case	

Dangerous goods shipping conformity required - please contact us for details





CRAWLER CRADLE

Improved inspection capabilities

The crawler cradle adapts Mini-Cam's CPL150, CRP140 and CRP150 crawlers for use in large diameter pipes. Versatile, quick and easy to attach, the cradle provides extra ground clearance enabling improved inspection capabilities in pipes and culverts up to 1000mm in diameter.

This robust, steerable, 4-wheel drive cradle is driven by the crawler, and features a unique gear selector, enabling the user to change between high speed and high torque operation. Exclusively compatible with Proteus CPL150, CRP150 and CRP140 crawlers, PCC01 comes supplied with four 220mm balloon wheels.





For heavily silted pipes we recommend the optional 250mm Balloon Wheel (QRW250/140/150), which are also required to centralise the crawler in 1000mm pipes.







Technical Specifications			
Product Code	PCC01		
Compatibility	CPL150/CRP150/CRP140		
Dimensions LxWxH	410 x 265 x 220mm		
Weight	7.6kg		
Fixings	2 Axle Adaptors & Bolts		

CRAWLER WHEELS

Our specially designed wheels offer significant performance benefits in various pipe diameters and for specific operating conditions.

SOFT BLACK RUBBER

Black, soft rubber tyres developed to provide improved traction in regular pipes.

Available in four sizes and Wide Axle



CARBIDE









Fragmented copper particles fused to an heavy duty stainless steel body.

Available in four sizes and Wide Axle











TRACTION

Extend the capability of your crawler. Quick and easy to attach, wide axle wheels provide instant extra width for inspections in wider pipe diameters.

Available in Soft Rubber, Carbide and High Grip



HIGH GRIP

EXTRA WIDE

Hard wearing carborundum manufactured with a deep bevel profile to provide improved traction in wet and greasy pipes.

Available in three sizes and Wide Axle











RUGGED

HEAVY

DUTY

PNEUMATIC BALLOON

Heavy duty, 250mm wide tyres designed to improve performance on our large Proteus CRP300 crawler. Optional for Crawler Cradle PCC01.

Available in one size and Wide Axle





QUICK RELEASE LOCK

Proteus crawlers feature Mini-Cam's unique, patented wheel lock device. This makes it easy to change the crawler wheel type to suit the size and condition of the pipe. Using the supplied 4mm Hex T-Bar driver, the operation is quick and simple with no other tools required.

You Tille View the Changing Wheels "HOW-TO" video at MinicamTubeUK

PROTEUS LITE


	Video Format	PAL	
	Battery	Lithium-Ion (CCU stand alone)	6 hours
	Battery	Lithium-Ion (CCU and Compatible Coiler)	3 hours
	Charging	Mains power (100-240 Vac) or vehicle power (12 or 24 VDC) using supplied adaptors	
щ Ж	Display	10.4" XGA (1024 x 768 pixels) Sunlight viewable	
CCU208 CONTROLLER	Keyboard	Full QWERTY ^a style membrane keyboard with arrow keys for navigation and separate joysticks for camera and crawler control.	
9	Video Recording	MPEG4 (WinCan compatible)	
U M	Image Capture	JPEG (live or from recorded video)	
8	Text Overlay	16 page (selectable text and colours)	
3	Internal Memory	32 GB (expandable to 128 GB)	
ដ	External Media	SDHC and USB 2.0 Memory Stick	
	Language Support	Multiple	
	Connections	Power and Cable Reel	
	Environmental Rating	IP54	
	Weight		5.5 kg
	Dimensions	(W x H x D) mm	430 x 280 x 150
	Construction	Welded Steel	
RMPL250 REEL	Finish	Powder Coated	
6	Distance Counter Units	Feet, Metres	
<u> </u>	Controls	Friction Brake	
듣	Weight		29.3kg
~	Dimensions	(L x W x H) cm	550 x 385x 700
	Pipe Diameter	150mm and larger	
	Pressure Depth Rating	1 bar (14.50psi)	
~	Built-in Elevator	Manual	
ш	Quick Change Wheel Lock		
≩	Optional Large Wheels	4 size options	
CRAWLER	Multi-Frequency Sonde Transmitter		

Inclination Sensor Heavy Duty Connector Weight 9.25 kg 320 x 85 x 100mm Dimensions (LxWxH)mm ATEX Zone 2 Certified

PROTEUS LITE

CONTINUED FROM PREVIOUS PAGE

E E	Sensor	1/4" colour CCD with DSP	
	Effective pixels	512 x 582	
	Resolution	470 HTVL	
E E	Sensitivity	< 1.0 Lux	
) H	Aperture / field of view	F2.5 / 75°	
2	Image Orientation	Auto-levelling	
P	Size	74mm (2.9in) dia	
CAM026 PAN & ROTATE	Illumination System	6 LED	
Σ	Illumination intensity	Adjustable (to 12.5K Lux at 150mm)	
ک	Construction	Aluminium / Stainless steel	
	Pipe compatibility	150mm (6") and larger	
	Pipe adaptor kit	6" / 8 " Skids	
A.E.	ProPIPE+ Reporting		
SOFTWARE	WinCan Embedded		
SOF	WinCan Web		
	Reel-to-CCU cable		
ES	Vehicle power adaptor		
08	Mains power adaptor		
ACCESSORIES	Memory	8 GB USB Memory stick / 8 GB SDHC card	
נכ	Accessory case	with Centering Skids	
4	Mini-Cam Lanyard		
	Memory Card upgrade	16MB/32MB	
ES	Cable Guide Pulley	Product Code: CGP01	
OPTIONAL ACCESSORIES	CCU Tilt Table	Product Code: TTC01	
	Proteus Power battery pack	Product Code: BPP24	
	Crawler Cradle	Product Code: PCC01	
	Proteus Performance Wheels	See page 20	
	Compatible Coiler	Product Code: CCP60/CCP100	
	Roller Skids	130mm / 180mm (for use with Comp Coiler)	
	All Terrain Wheels	Product Code: SPP-ATA (for use with Comp Coiler)	



CONTACT VIR

(734) 744-5557
Doug@VisualImagingResources.com
37659 Schoolcraft Rd.
Livonia, MI 48150





- StandardOptional
- $\Delta \quad \text{Alternative languages available} \\ \quad \text{(details on request)}$