

Luxury Benchmark Price¹: \$1,100,000

LUXURY INVENTORY VS. SALES | FEBRUARY 2024



Square Feet ³ -Range-	Price -Median Sold-	Beds -Median Sold-	Baths -Median Sold-	Sold -Total-	Inventory -Total-	Sales Ratio
0 - 3,499	\$1,377,500	4	3	98	374	26%
3,500 - 4,499	\$1,835,000	4	4	57	272	21%
4,500 - 5,499	\$2,850,000	4	5	23	149	15%
5,500 - 6,499	\$4,550,000	4	6	7	94	7%
6,500 - 7,499	\$3,400,000	3	6	1	60	2%
7,500+	\$4,950,000	5	7	3	56	5%

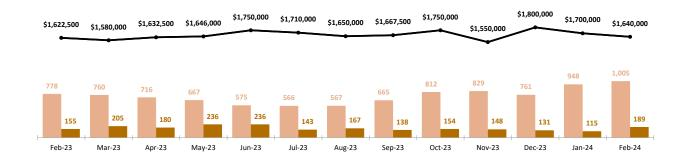
¹The luxury threshold price is set by The Institute for Luxury Home Marketing. ²Sales Ratio defines market speed and market type: Buyer's < 12%; Balanced >= 12 to < 21%; Seller's >= 21%. If >100% MLS® data reported previous month's sales exceeded current inventory.

SCOTTSDALE

Luxury Benchmark Price¹: \$1,100,000

13-MONTH LUXURY MARKET TREND⁴





MEDIAN DATA REVIEW | FEBRUARY

TOTAL INVENTORY

Feb. 2023 Feb. 2024

778 1,005

VARIANCE: 29%

SALE PRICE PER SQFT.

Feb. 2023 Feb. 2024

\$466 \$500

VARIANCE: 7%

TOTAL SOLDS

Feb. 2023 Feb. 2024

155 189

VARIANCE: 22%

SALE TO LIST PRICE RATIO

Feb. 2023 Feb. 2024

97.12% 97.50%

VARIANCE: 0%

SALES PRICE

Feb. 2023 Feb. 2024

\$1.62m \$1.64m

VARIANCE: 1%

DAYS ON MARKET

Feb. 2023 Feb. 2024

59 50

VARIANCE: -15%

SCOTTSDALE MARKET SUMMARY | FEBRUARY 2024

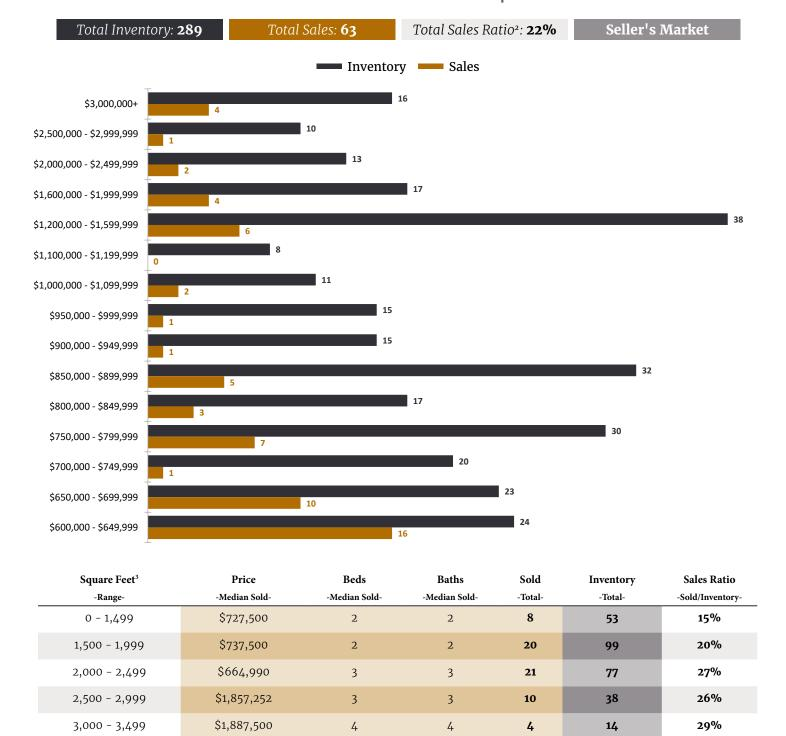
- The single-family luxury market is a **Balanced Market** with a **19% Sales Ratio**.
- Homes sold for a median of **97.50% of list price** in February 2024.
- The most active price band is \$1,100,000-\$1,149,999, where the sales ratio is 38%.
- The median luxury sales price for single-family homes is **\$1,640,000**.
- The median days on market for February 2024 was 50 days, down from 59 in February 2023.

3,500+

NA

Luxury Benchmark Price¹: \$600,000

LUXURY INVENTORY VS. SALES | FEBRUARY 2024



¹The luxury threshold price is set by The Institute for Luxury Home Marketing. ²Sales Ratio defines market speed and market type: Buyer's < 12%; Balanced >= 12 to < 21%; Seller's >= 21%. If >100% MLS® data reported previous month's sales exceeded current inventory.

NA

n

8

0%

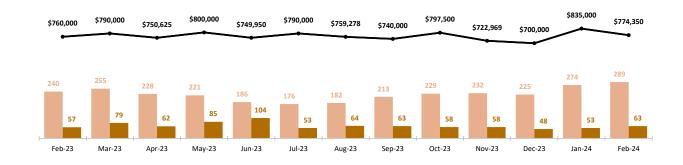
NA

SCOTTSDALF

Luxury Benchmark Price¹: \$600,000

13-MONTH LUXURY MARKET TREND⁴





MEDIAN DATA REVIEW | FEBRUARY

TOTAL INVENTORY

Feb. 2023 Feb. 2024

240 289

VARIANCE: 20%

SALE PRICE PER SQFT.

Feb. 2023 Feb. 2024

\$408 \$414

VARIANCE: 1%

TOTAL SOLDS

Feb. 2023 Feb. 2024

57 63

VARIANCE: 11%

SALE TO LIST PRICE RATIO

Feb. 2023 Feb. 2024

97.43% 98.98%

VARIANCE: 2%

SALES PRICE

Feb. 2023 Feb. 2024

\$760k \$774k

VARIANCE: 2%

DAYS ON MARKET

Feb. 2023 Feb. 2024

52 51

VARIANCE: -2%

SCOTTSDALE MARKET SUMMARY | FEBRUARY 2024

- The attached luxury market is a **Seller's Market** with a **22% Sales Ratio**.
- Homes sold for a median of **98.98% of list price** in February 2024.
- The most active price band is \$600,000-\$649,999, where the sales ratio is 67%.
- The median luxury sales price for attached homes is \$774,350.
- The median days on market for February 2024 was **51** days, down from **52** in February 2023.