




PIVOT



BUILT TO LAST

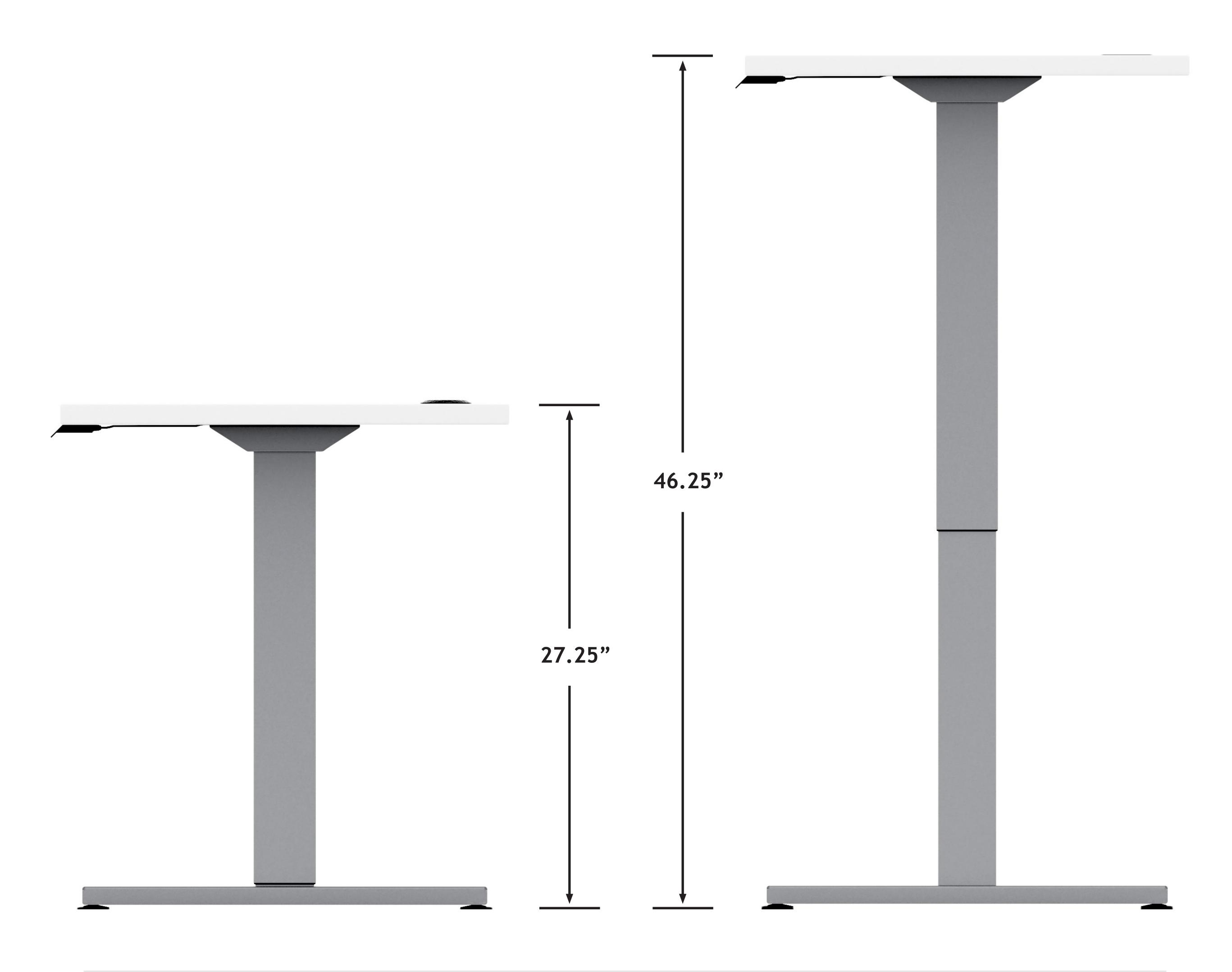
Our Pivot height adjustable base is manufactured in the United States using high quality steel, combined with precision laser welding. Appreciate the style, quality construction and durability the Pivot table base has to offer. Engineered and tested for quality and dependability.





The Pivot table base checks off all the necessities. Program a sitting and standing position into the up/down handswitch and save time during installation with its fully welded design.






LEG	STROKE	HEIGHT	TRAVEL	MAX	NOISE
TYPE	LENGTH	RANGE	SPEED	WEIGHT	LEVEL
Single Stage	19"	27.25"-46.25"	1.375" p/sec	250lbs	<50

FEATURES

- Easy to install
- Welded foot and top support
- Up/down handswitch with ability to program two set heights
- Low power consumption
- Dual motor
- Meets BIFMA X5.5 standards
- UL 962 approved
- Works on both 24" and 30" deep surfaces
- Supports surfaces 48"-72" wide
- Made in the US

Note: Surfaces 60"-72" wide require a support channel



Paint Color: Metallic Silver

WARRANTY

Two Years Electronic components such as control boxes, handswitches, and motors.

Five Years Mechanical components such as crank drives and spindles.

Ten Years Structural components such as beams, feet and top supports

