

Head Office: 66 Brousseau Ave., Suite 207, Timmins, ON P4N 5Y2 Canada

Melkior Announces 3D Model and Phase 1 Drill Targets

October 26, 2022 TSX Venture Exchange Trading Symbol:MKR

Highlights:

- Gold and base metal zones modelled to a vertical depth of 300 metres, 300 metres down dip and 500 metres along strike.
- Mineralized intervals at the limit of the model result in the Genex Zone being open in all directions.
- Phase 1 of the 3,000m drill program underway will focus on infill and extensions around the historical Genex Mine.
- The 3D model supports the potential to delineate a polymetallic open-pitable resource while targeting a near surface multi-lense volcanogenic sulphide source and gold enrichment trends.

Timmins, Ontario. Melkior Resources Inc. ("**Melkior**" or the "**Company**") (TSXV:MKR) (OTC:MKRIF) is pleased to announce the completion of the first 3D model of gold-base metal mineralization historically drilled at the Genex Project. Genex hosts gold rich volcanogenic polymetallic mineralization, with comparable targets primarily located in the Rouyn-Noranda area.

The model concludes the compilation of historical assays from different sources, some from the public domain and other supplied by International Explorers and Prospectors, "IEP". Melkior completed the essential steps of data organization and integration before going ahead with a first drill program. Based on this compilation, the Company completed a first preliminary geological interpretation for drill planning. Strong targets support a first drill phase of 3,000 metres currently underway. Drilling commenced early October with approximately 1,500 metres completed to date and first batches of samples have been delivered to the lab.

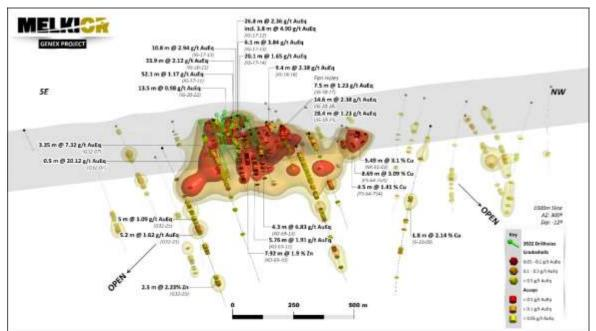
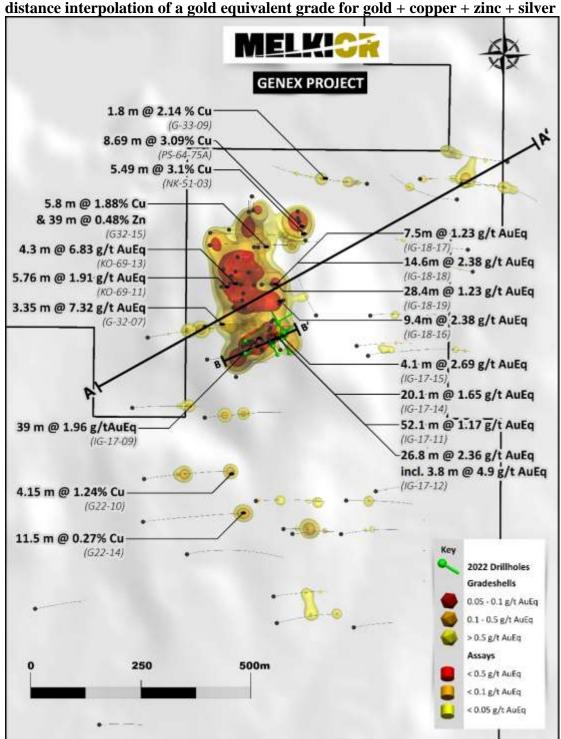


Figure 1: Angled long view looking NW ("AA")

Phase 1 of Drill Program:

Phase 1 includes 14 holes over approximately 1,800 metres of drilling. These holes are designed to infill areas within the historical Genex Mine and test extension targets with a focus on the area south of the historical zones. This southern limit drilling will target extending historical results such as 1.96 g/t Au Eq over 39.0 metres (0.20 g/t Au, 1.17% Cu & 0.14% Zn) from hole IG-17-09 and 2.36 g/t Au Eq over 26.8 metres (1.27 g/t Au, 0.18% Cu, 1.34% Zn & 4.7 g/t Ag) from hole IG-17-12.

Figure 2: 3D Plan view of the Genex Gold-Copper system. Leapfrog software grade shells using inverse distance interpolation of a gold equivalent grade for gold to appear to give a silver



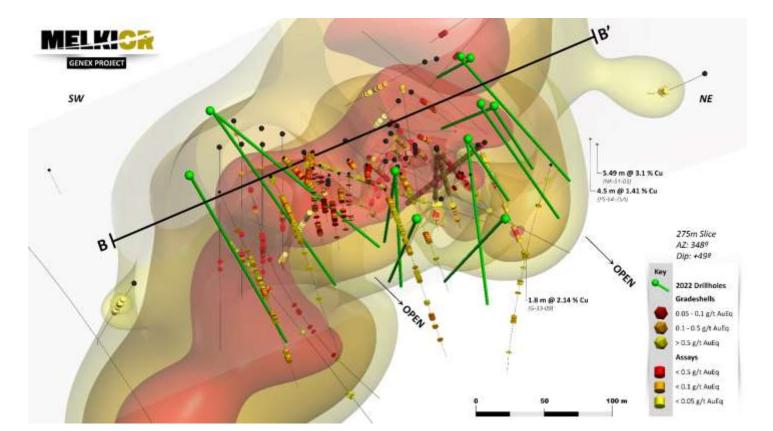


Figure 3: Phase 1 drilling angled long view looking NW ("BB")

3D Model Details:

- Melkior has assumed the supplied drilling information represents the Project's integral historical database with approximately 330 holes collared on the Property for a total of approximately 69,000 meteres. Of this historical drill data, 150 holes representing about 50,000 metres have assay data recorded. The total assay length is 8,109 metres
- The spacing between holes is variable, ranging between 20 to 200 meters.
- During the data integration exercise, key geological features such as lithological contacts, alteration, fracturing and brecciation were coded from drill journals and integrated in the database.
- The 3D model is a first tool to capture the spatial distribution of gold, copper, zinc and silver assays. This pre-drilling exercise was built around the calculation of gold equivalent factor weighting the grade of each metal in accordance to fixed metal prices (see details below).
- The model shows three main mineralized clusters over approximately 500 metres along a north-south trend. Mineralization is connected to a vertical depth of 300 metres, limited by the historical drill coverage. According to the geological model, the maximum down dip extension of the drilled mineralized stratigraphy drilled is also about 300 metres (see Figure 1).
- Gold equivalent grades are based on the following metal prices: gold US\$1,600 per oz, zinc US\$1.35/lb, copper US\$3.35/lb, and silver US\$18.0 per oz. Metal recoveries of 100% are applied in the gold equivalent calculation. Gold Equivalent values (AuEq) were calculated using the formula AuEq = ((\$1600 x Au g/t ÷ 31.104) + (\$18.0 x Ag g/t ÷ 31.104) + (\$3.35 x % Cu ÷100 x 2204.63) +(\$1.35 x % Zn ÷100 x 2204.63)) ÷ \$1600 x 31.104

Qualified Person

All technical information in this press release has been reviewed and approved by Peter Caldbick, P.Geo. Mr. Caldbick is a consultant for Melkior and a Qualified Person for the purposes of National Instrument 43-101.

About Melkior Resources

Melkior Resources is an exploration stage resource company in world-class mining jurisdictions with a strong partner. Melkior's flagship Carscallen Project is being advanced by Kirkland Lake Gold (Now Agnico Eagle Mines) through a \$110M option/joint venture agreement. Melkior under 100% ownership, is focused on advancing it's Genex, Val D'Or, White Lake and Maseres Projects. Agnico Eagle Mines currently owns approximately 6% of the Company.

ON BEHALF OF THE BOARD Jonathon Deluce, CEO

For more information, please contact:

Melkior Resources Inc. E-mail: <u>info@melkior.com</u> Tel: 226-271-5170

The reader is invited to visit Melkior's web site www.melkior.com.

Neither TSX Venture Exchange nor its Regulation Services Provider (as that term is defined in the policies of the TSX Venture Exchange) accepts responsibility for the adequacy or accuracy of this release.

Cautionary Note Regarding Forward-Looking Information

This news release contains statements that constitute "forward-looking information" (collectively, "forward-looking statements") within the meaning of the applicable Canadian securities legislation. All statements, other than statements of historical fact, are forward-looking statements and are based on expectations, estimates and projections as at the date of this news release, and include statements with respect to the anticipated timing of the Agreement and payments thereunder and statements with respect to the non-43-101 compliant resource estimates on the property to be acquired by the Company. Any statement that discusses predictions, expectations, beliefs, plans, projections, objectives, assumptions, future events or performance (often but not always using phrases such as "expects", or "does not expect", "is expected", "anticipates" or "does not anticipate", "plans", "budget", "scheduled", "forecasts", "estimates", "believes" or "intends" or variations of such words and phrases or stating that certain actions, events or results "may" or "could", "would", "might" or "will" be taken to occur or be achieved) are not statements of historical fact and may be forward-looking statements. Consequently, there can be no assurances that such statements will prove to be accurate and actual results and future events could differ materially from those anticipated in such statements. Except to the extent required by applicable securities laws and the policies of the TSX Venture Exchange, the Company undertakes no obligation to update these forward-looking statements if management's beliefs, estimates or opinions, or other factors, should change. Factors that could cause future results to differ materially from those anticipated in these forward-looking statements include risks associated with the failure to complete the terms of the Agreement, possible accidents and other risks associated with mineral exploration operations, the risk that the Company will encounter unanticipated geological factors, the possibility that the Company may not be able to secure permitting and other governmental clearances necessary to carry out the Company's exploration plans, the risk that the Company will not be able to raise sufficient funds to carry out its business plans, and the risk of political uncertainties and regulatory or legal changes that might interfere with the Company's business and prospects.; the business and operations of the Company; unprecedented market and economic risks associated with current unprecedented market and economic circumstances due to the COVID-19 pandemic, as well as those risks and uncertainties identified and reported in the Company's public filings under its SEDAR profile at www.sedar.com. Accordingly, readers should not place undue reliance on the forward-looking statements and information contained in this news release. Except as required by law, the Company disclaims any intention and assumes no obligation to update or revise any forward-looking statements to reflect actual results, whether as a result of new information, future events, changes in assumptions or changes in factors affecting such forward-looking statements.