

SCADA UPGRADE WATER TREATMENT PLANT

MARK LYONS DMYTRYKA JACOBS ENGINEERS INC. JASON PHILLIPS CITY OF FINDLAY WATER SUPERINTENDENT



HISTORY OF THE SYSTEM

Plant constructed in 1931
Combination Zeolite and Lime Softening

 Converted to blending surface and groundwater plant in 1948
Construction of reservoir #1
1.4 Billion gallon reservoir

Added second reservoir in 1965
5.0 Billion gallon reservoir

 1986 converted into all surface water

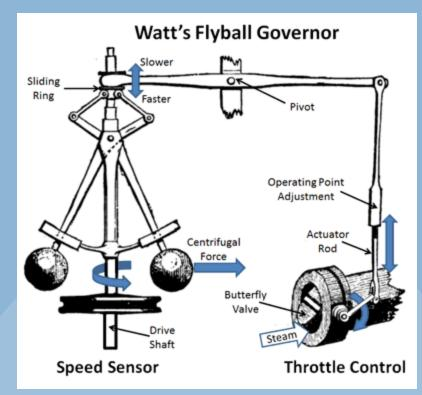
• Two 8.0 MGD Solids contact units



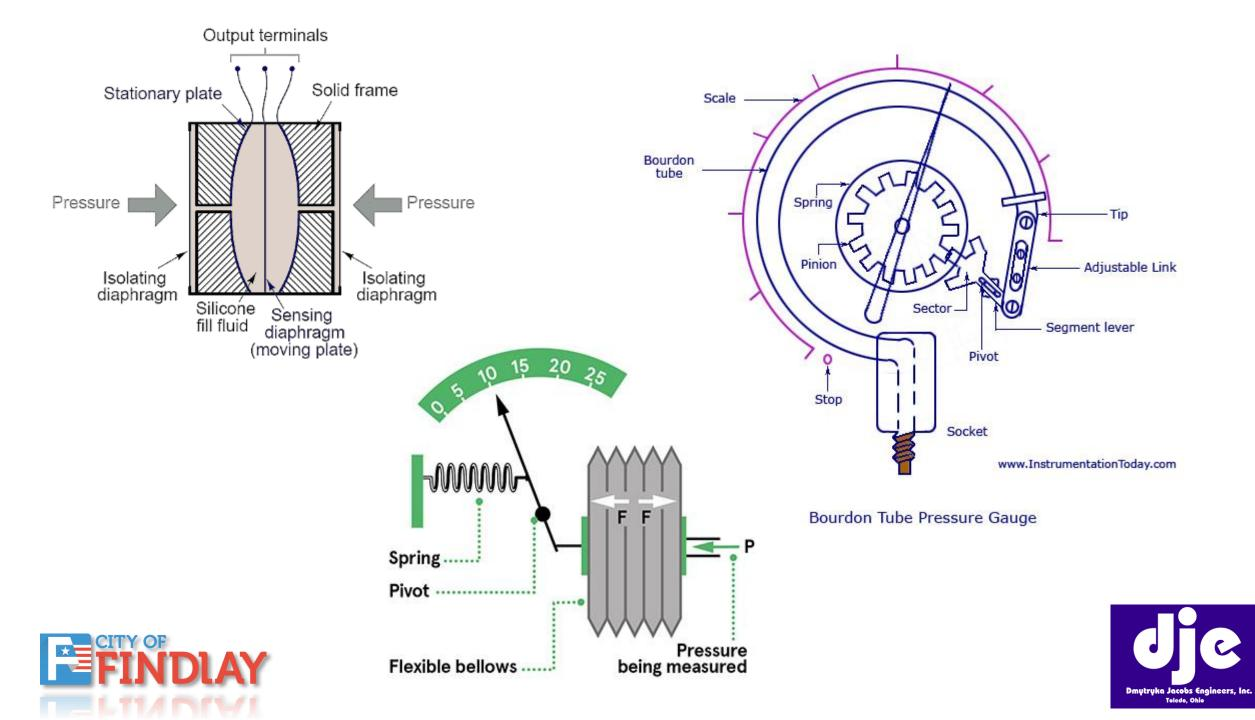


CONTROLS










1980-1990 CONTROL SYSTEMS







CHART RECORDERS



















WHAT WAS IN THE PLANT

Hardware

- 1. Allen-Bradley ControlLogix and Compact Logix
- 2. Panelview
- 3. Workstations
 - 1. RSView32 HMI Server #1
 - 2. RSView32 HMI Server #2
 - 3. RSView32 Clients



MicroLogix 1100



CompactLogix

SLC500

.



MicroL





MicroLogix 1500

ControlLogix

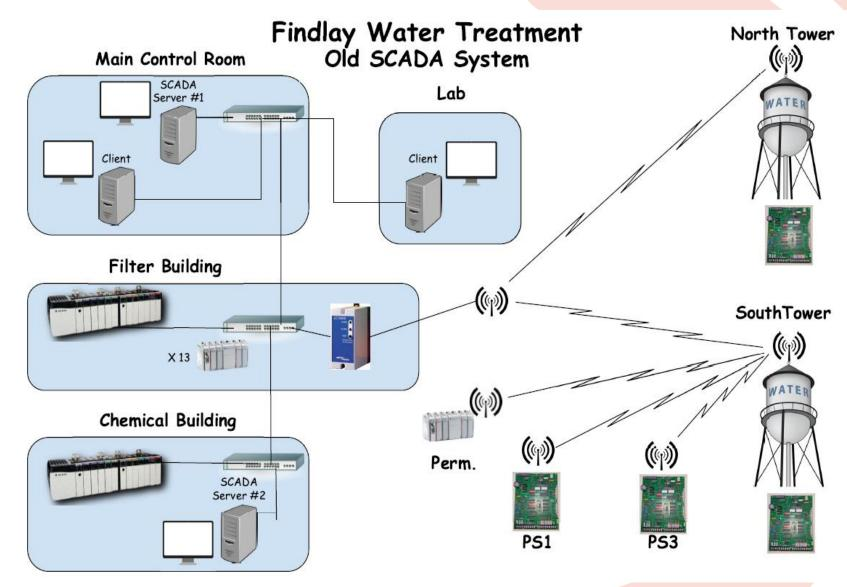






SOFTWARE

- A. RSView32 Active Display System
- B. RSView32 Clients
- C. XLReporter

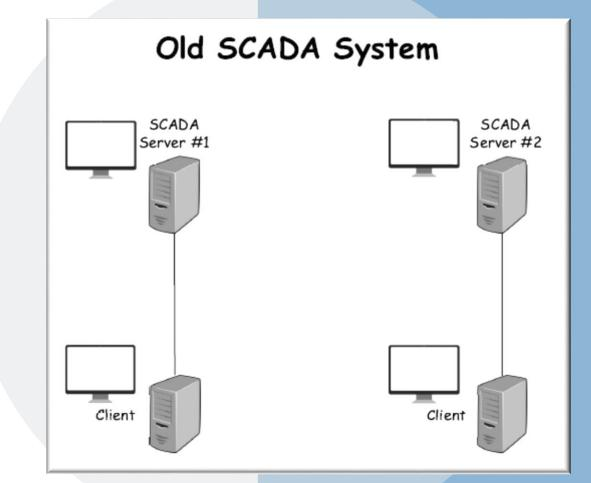




DESCRIPTION OF OLD SYSTEM

RSView32 had two HMI servers

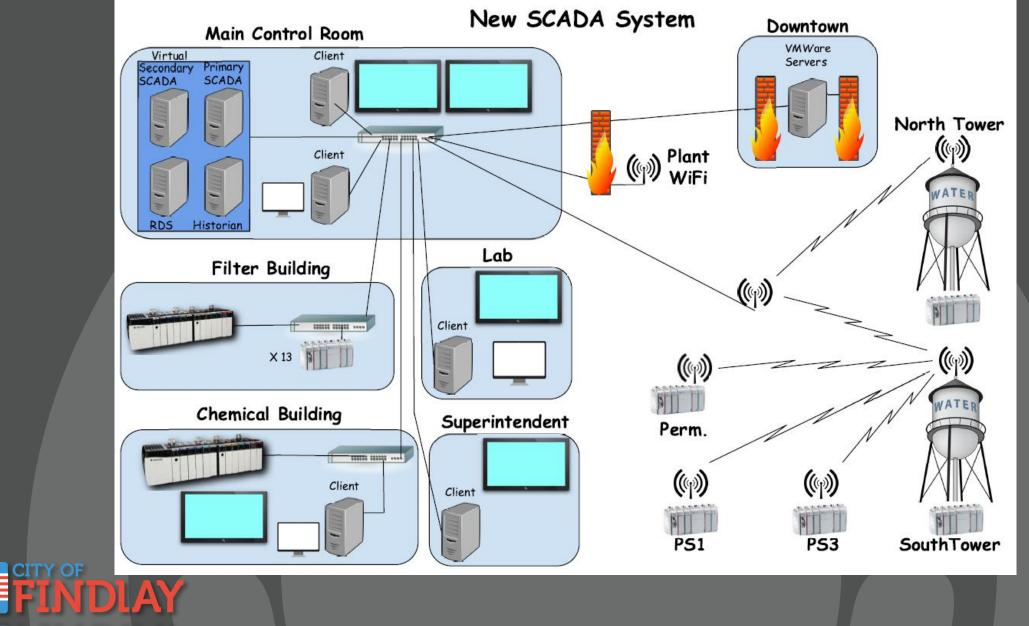
- Data was stand alone
- Both servers
 - Hitting the PLCs live data
 - Collecting their own alarms
 - Storing own historical data
 - ➢Own copy of the HMI screens
 - Clients chose which HMI server to look at for data







THE UPGRADED CONTROL SYSTEM




Dmytryka Jacobs Engineers, Inc.



HARDWARE

- Allen-Bradley ControlLogix and CompactLogix
- PanelView Plus
- Large, Dual Monitors (50",27")
- Virtual Server at Plant connected to City's Virtual servers
 - Primary HMI
 - Secondary HMI
 - Historian
 - Remote Desktop Services
 - Domain Controller
- Dell Workstations
- Surface Tablets





NEW SOFTWARE

FactoryTalk View SE
HMI Server- Redundant
Alarm Server- Redundant
Data Server-Redundant

FactoryTalk Historian
FactoryTalk SE Clients
XLReporter








WHAT THE NEW SYSTEM DOES

Upgrade from RSview32 Active display to Factory Talk View SE

- Factory Talk SE has two HMI servers with Clients
- But the two servers work together







WHY IS THIS IMPORTANT

- I. Only the primary server will ask for the data from the PLCs
 - I. This limits traffic on the network
 - II. The PLCs don't have to work as hard answering requests for data
- II. Alarms are collected
 - I. Stored by primary server
 - II. Passed to the secondary computer's local database





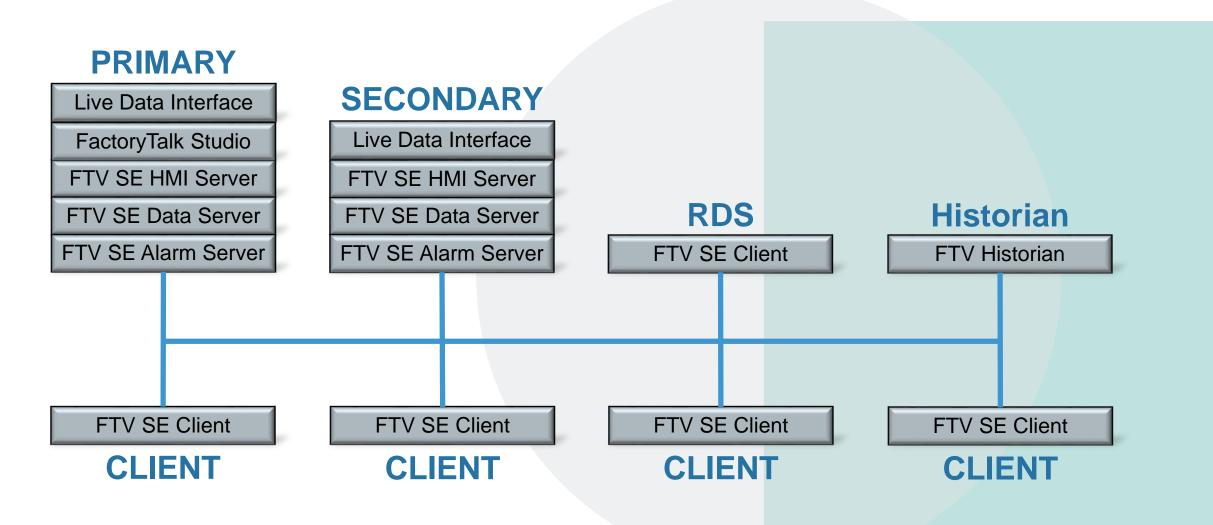
- i. Primary Server collects historical data
- ii. Forwards it onto a centralized historian
- iii. Secondary server takes over if primary goes down
- iv. No holes in trends
- v. HMI server buffers the data if the historian goes down
- vi. They send the data when Historian is back up
- vii. NO DATA IS EVER LOST







FactoryTalk View SE Architecture









- a. Changes made to the HMI screens on the primary server
 - a. Automatically sent over to secondary HMI server
 - b. No need to manually copy
- b. Clients automatically switch to the secondary server whenever there is anything wrong with the primary server





XLREPORTER

- Retrieves data from FactoryTalk Historian
 - Reports can be generated on demand
 - Data comes from a database
 - Not from live data that can be missed
- NEVER A PROBLEM WITH LOSING A REPORT
- Upgraded from a stand-alone installation
 - New version can be accessed via web browser
 - By any computer on the control network





MOBILE CLIENTS

- WIFI Access points were added throughout the plant including tunnels
- Microsoft Surface and Samsung tablets running remote desktop were used to run a Factory Talk SE Client
- When using remote desktop
 - Factory Talk SE Client is actually running on the Remote Desktop Server and not on the tablet
 - Enables almost any device to run the software regardless of the power of the device





HOW DOES THIS WORK

- Propagation Study
 - Best places to access points
 - Not worrying about stairwells
- No coverage outside the plant
 - Due to the proximity to major road
 - Bike path





THE WIFI NETWORK


- Firewalled from the plant control network
- Limited access to only the tablets and remote desktop server
- Guard against potential intrusions from people outside the plant





WHAT NEXT

- 1. Continue to improve the system
- 2. Connect the SCADA system with Cameras
- 3. Connect system with Asset Management inventory
- 4. 3D virtual tour of the facility








CONTINUE WORK

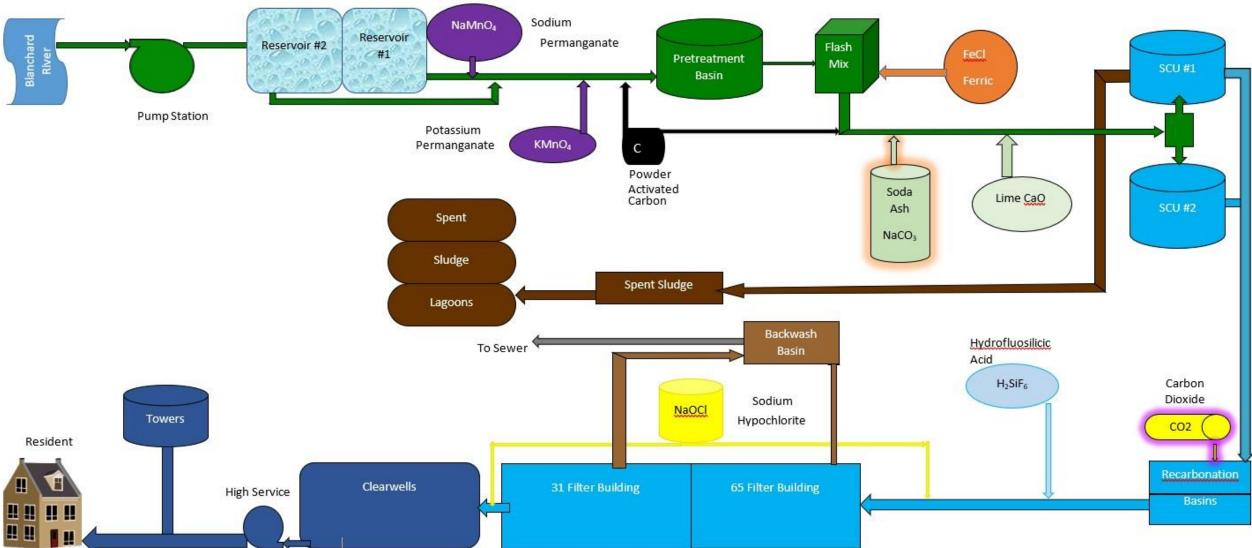
Continue to improve communication with the reservoir

Added additional controls and integration with raw pump station

















QUESTIONS?

MARK LYONS: MLYONS@DJEINC.COM

MARK E. LYONS, P.E., PRINCIPAL DMYTRYKA JACOBS ENGINEERS. INC. 1101 RESEARCH DRIVE TOLEDO, OHIO 43614 [P] 419-380-4900 [C] 419-410-5106