

**Excellence in Engineering Since 1946** 

Strand Associates, Inc.<sup>®</sup> (SA)

#### City of London Nutrient Removal Facilities Plan

OTCO Class III & IV Workshop Thursday August 3, 2017

**Presented by:** Kevin Earnest, P.E. (IN) Strand Associates, Inc.<sup>®</sup>

Dan Leavitt, Superintendent City of London, OH



#### **Presentation Outline**

- About City of London WWTP
- Nutrients Why Now?
- Process Exploration, Bench Testing
  - Total Nitrogen Removal
  - Chemical Phosphorus Removal (briefly)
  - Biological Phosphorus Removal
- Paths Forward





Source: Dan Leavitt



- Upgrade in 2007
- Design Flow 5.8 MGD
- Peak Flow 17.1 MGD
- Cost \$24 + Million
- Annual Loan Payment
- \$1.77 Million



Source: Dan Leavitt





Source: Dan Leavitt



London WWTP Service Area:

- London Population 9,900
- 3700 homes
- Two State Correction Institutions, 4100 Inmates
- Average Flow 2.68 MGD
- Annual Revenue \$2.88 Million
- Staff of 5 employees



@ColorValley - vectorstock.com



- No Limits on Nutrient
- TP Weekly
- NO2-NO3 Monthly
- Ortho. P Monthly





- City of London WWTP Discharge to Oak Creek
- Oak Creek feeds Deer Creek
- Deer Creek feeds Deer Creek Lake
- and State Park



@steverts - stock.adobe.com





Source: Dan Leavitt



With permission of: www.DeerCreekStateParkLodge.com






Source: Dan Leavitt



Source: Dan Leavitt





Source: Dan Leavitt



- Only Major plant above the lake
- We are the flow of Oak Creek
  - Low flow Stream 1.5 MGD
  - Design flow 5.8 MGD
  - Avg Flow 2.8 MGD



@iimages - vectorstock.com



#### Loading

#### Plant Data- 3 Months TP

	Influent	Primary	Effluent
Average	3.86	4.01	1.76
Maximum	8.94	10.2	3.66



Loading

Septic Hauling

- 2016 2,753,615 Gallons
   \$188,335
- Septic TP = 250 mg/L (USEPA)
- 15 Lbs TP per day



Source: Dan Leavitt



Loading

**Belt Press Supernatant** 

- Class A anaerobic digester system
- 2016 Sludge Press -5.67 MG
- 22 lbs TP per day in the Supernatant



Source: Dan Leavitt



What Do We Know

- Major on the stream
- Make up the stream
- Potential source of high loads of Nutrients
- NO<sub>2</sub>-NO<sub>3</sub>
- Avg 9.47
- Max 12.2



- Not a normal Plant
- How do we treat the Nutrient?
  - Chemically
  - Biological
  - Both



- We Need Help!
- Who do we Hire?
- How do we pay for it?



- OEPA Water Pollution Control Fund (WPCLF)
- Nutrient Reduction Project funding
- \$100 million available
- 0% interest loans!
- Must be for reduction of Nutrient!



- Nutrient Limits are coming
- Help the Stream and Lake
- Use OEPA Money
- Interest free money for 5 years of planning
- Program end June 30, 2018

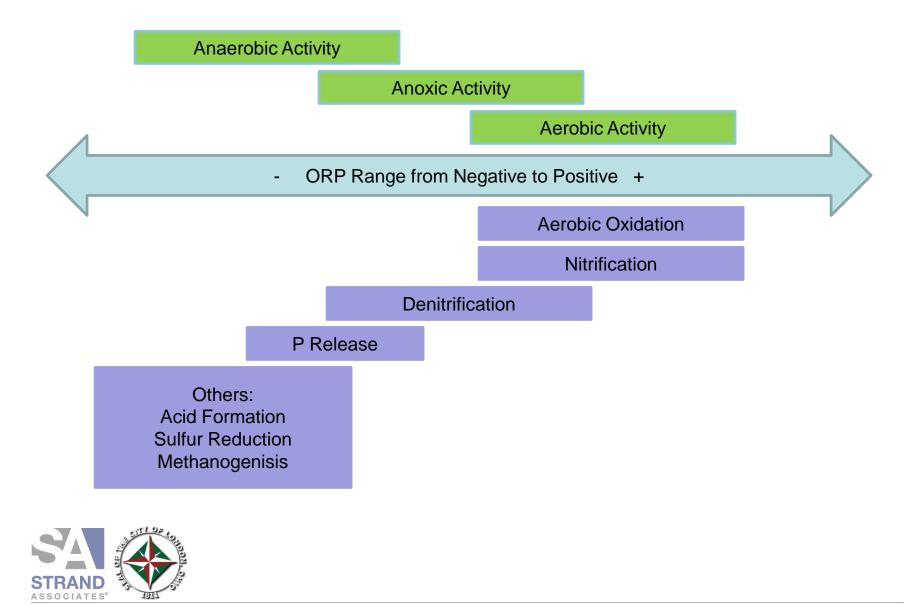


#### **Nutrient Removal Options**

	Phosphorus Control	Nitrogen Control
Physical/Chemical Processes	<ul> <li>Chemical precipitation</li> <li>Clarification/filtration</li> <li>Media adsorption/ion exchange</li> <li>Chemicals + UF membranes</li> <li>Reverse osmosis</li> <li>Struvite precipitation</li> </ul>	<ul> <li>Air or steam stripping</li> <li>Ion exchange</li> <li>Break-point chlorination</li> <li>Activated carbon</li> <li>Struvite precipitation</li> </ul>
	(Enhanced) Biological Phosphorus Removal	<ul> <li>Ammonification (hydrolysis)</li> </ul>
Biological Processes		<ul><li>Nitrification</li><li>Denitrification</li></ul>
		<ul> <li>Deammonification (anammox)</li> </ul>



### An Aside On ORP



#### Nitrogen and You

- Current ammonia limits based on pH, temperature, and the receiving stream flow
- Future ammonia limits may be even lower based on USEPA Guidance
  - Ammonia sensitivity in freshwater mussels and snails.



Courtesy of: Strand Associates, Inc.®



Nitrification

#### Nitrosomonas

## $NH_4^+ + 1.5 O_2^- \rightarrow NO_2^- + 2H^+ + H_2O_2^-$

### Nitrobacter $NO_2^- + 0.5 O_2 \rightarrow NO_3^-$



### **Total Nitrogen Removal Benefits**

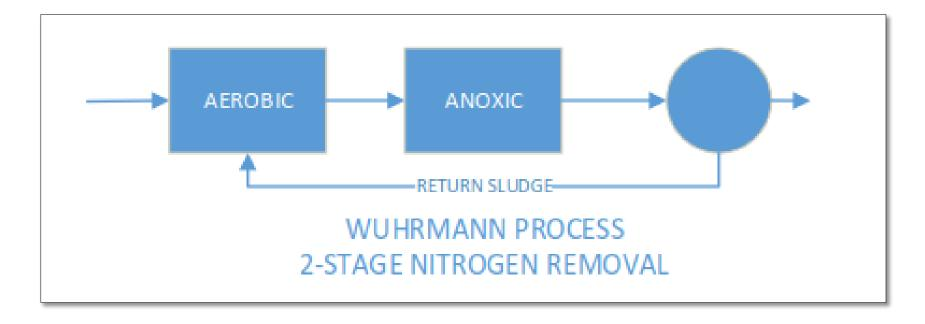


- Nitrogen Removal (Good for the receiving streams)
- Alkalinity Restoration
- Oxygen Credit/Energy Savings
- Increased Oxygen Transfer
- Beneficial for BPR



Denitrification

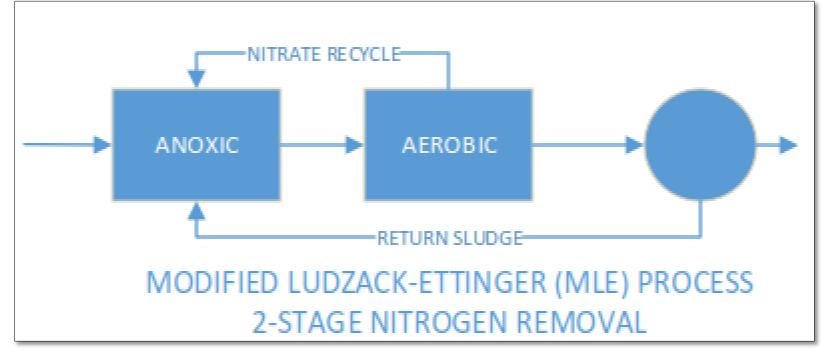
### $NO_3^- + Organics \rightarrow$ Cells + $N_2 + CO_2 + H_2O$





#### Denitrification

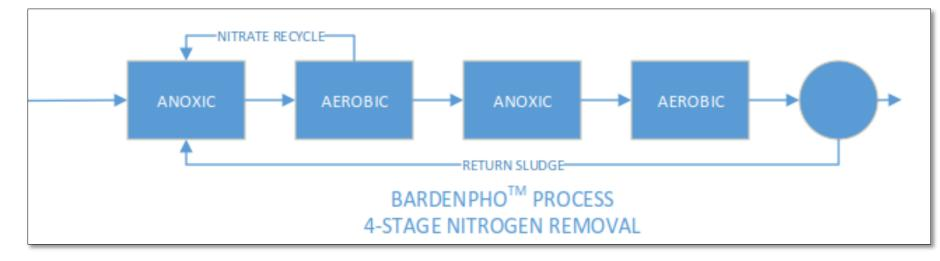
### $NO_3^- + Organics \rightarrow$ Cells + $N_2^- + CO_2^- + H_2^-O_2^-$





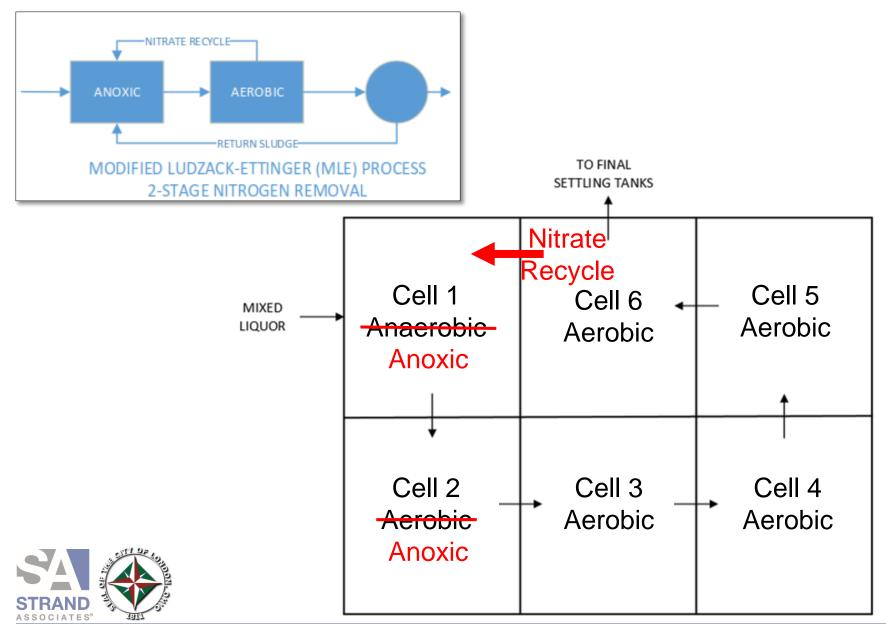
#### Denitrification

### $NO_3^- + Organics \rightarrow$ Cells + $N_2 + CO_2 + H_2O$





#### **Denitrification – MLE at London**



### So You Have an Upcoming P Limit, Now What?

- Process Understanding Allows Informed Decision-Making
  - Chemical Phosphorus Removal
  - Biological Phosphorus Removal



Source: Strand Associates, Inc.®



Map Data: Google



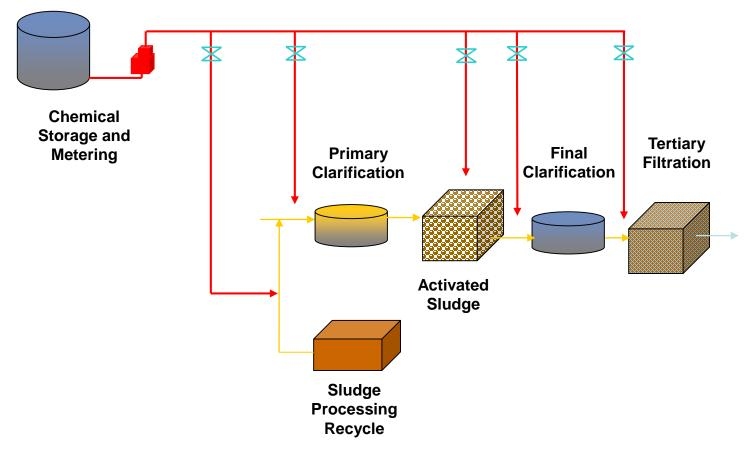
- Chemical Phosphorus Removal
  - Add lime, iron, or aluminum salt
  - Precipitation of soluble phosphorus
  - Precipitated P removed during clarification, filtration
  - Relatively simple process
  - Higher sludge production



Source: Strand Associates, Inc.®



**CPR - Typical Schematic** 





- Alum:
  - Soft water applications
  - Easier to handle/less corrosive
  - Sludge may not thicken/dewater as well
  - Monitor effluent pH
- Ferric Chloride (FeCl<sub>3</sub>)
  - Hard water applications
  - Typically better sludge thickening/dewaterability
  - Highly corrosive
- Ferrous Chloride (FeCl<sub>2</sub>) or Ferrous Sulfate:
  - Low cost if spent pickle liquor (hazardous waste) used
  - Pickle liquor can be of variable strength/quality
  - May need to oxidize first (add to AT or chlorinate)
  - Metals/WET Testing?



- Sodium Aluminate (Na<sub>2</sub>Al<sub>2</sub>O<sub>4</sub>)
  - Increases solution pH
    - > May be useful when pH or alkalinity is low
  - MOP 8 indicated "experience has shown that performance of sodium aluminate to be somewhat inferior to that of alum…"
    - Jar Test
- Proprietary Chemicals
  - Many of the same active ingredients as the commodity chemicals
  - May protect knowledge of ingredients
  - Jar test or pilot to evaluate marketing claims
- Lime (not used very often)



#### **CPR Jar Test - Purpose**


- Dose Rates
- Determine Side Effects
  - pH Depression
  - Alkalinity Loss



Source: Strand Associates, Inc.®




#### **CPR Jar Test**



Courtesy of: Strand Associates, Inc.®



#### **CPR Jar Test**

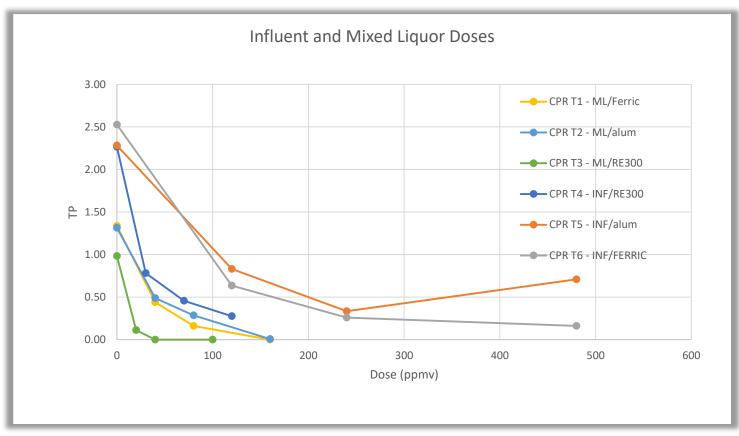


Courtesy of: Strand Associates, Inc.®



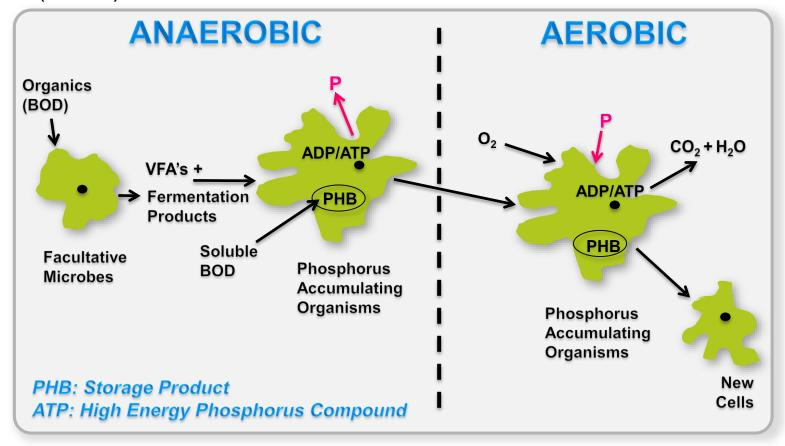
# **CPR Jar Test - Results**

- Higher doses needed for influent vs mixed liquor
- Effectiveness at high doses decreases

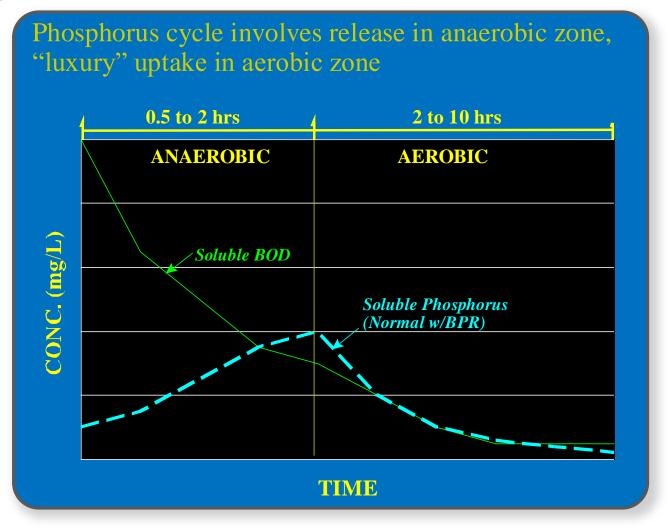




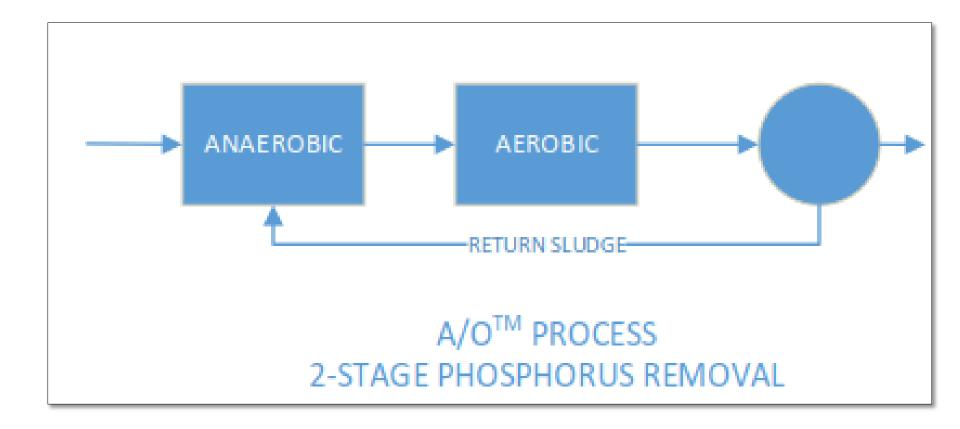
 Facilitate Growth of Phosphorus Accumulating Organisms (PAOs)



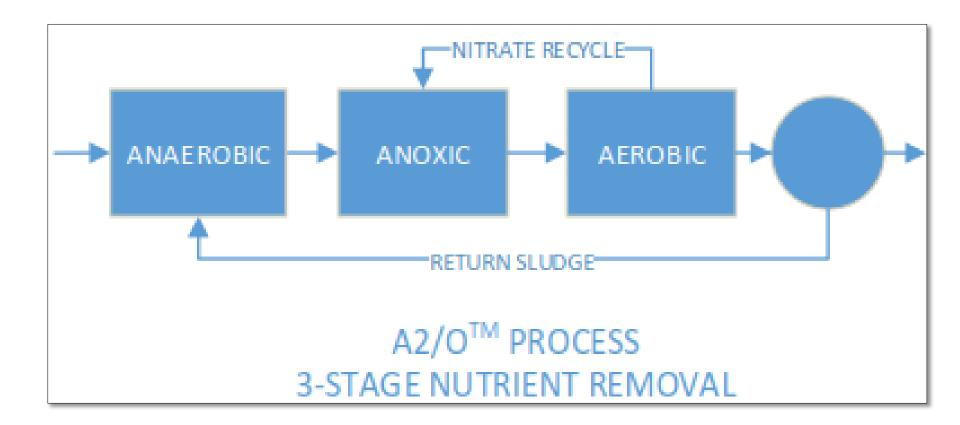






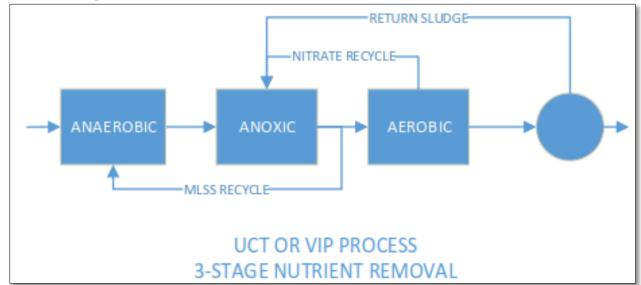


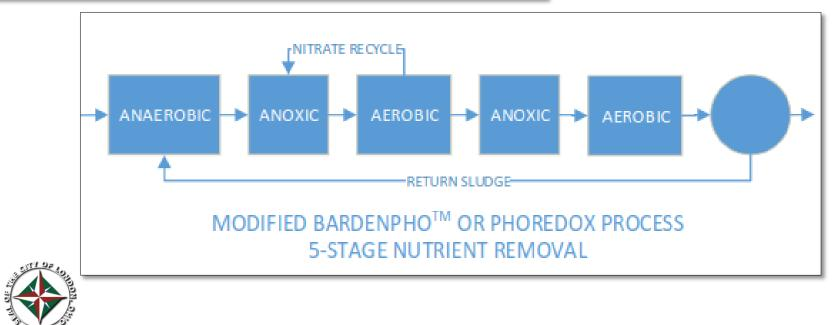


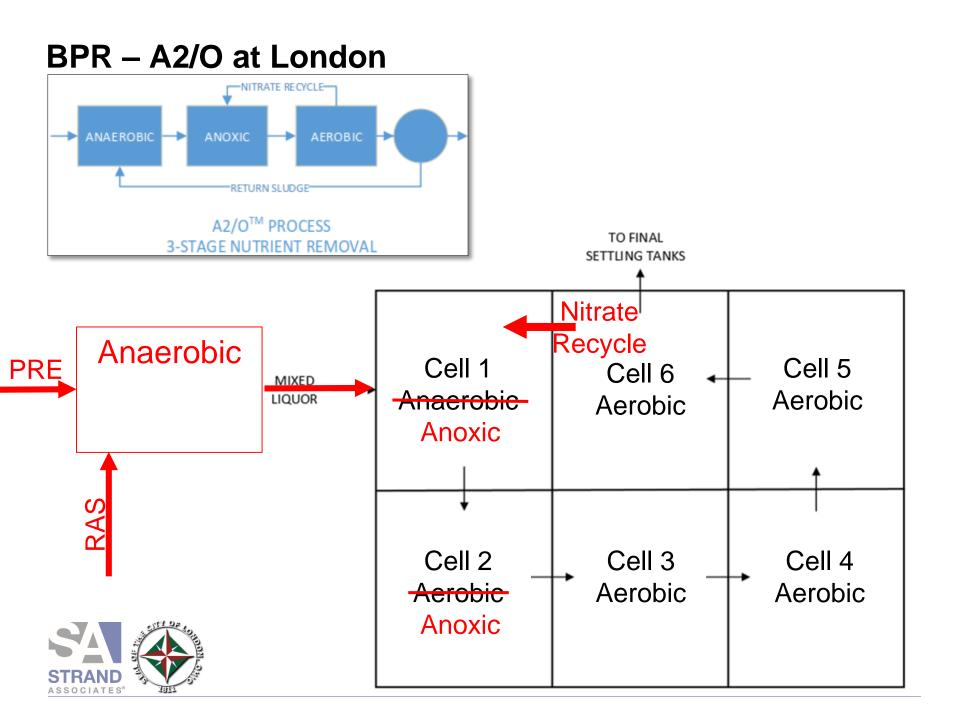




ASSOCIATES







# **BPR Process Understanding Still Evolving Today**

- Conventional mainstream anaerobic zone promotes Accumulibacter PAO that needs supply of VFA (acetic and propionic)
- Mainstream conditions not ideal for symbiotic PAO species like Tetrasphaera, which can ferment glucose and amino acids and other higher carbon forms and also store phosphorus
- Sidestream anaerobic fermenter allows Tetrasphaera produce VFA that allows Accumulibacter to also function alongside
- Tetrasphaera denitrify under anoxic conditions
- Keys to the puzzle:
  - Need ORP < -300 mV; most anaerobic zones struggle to get -150 mV</li>
  - Impossible to achieve with NO3 or DO present
  - Turbulence, air entrainment, air mixing prevent low ORP



#### Where is BPR a Good Candidate?

- Where BPR tends TO work
  - Plants with long sewers/force mains
  - High strength wastewater
  - Large industrial flows with high soluble BOD
- Where BPR tends **NOT** to work
  - Plants with low strength wastewater
    - Fermentation step or soluble BOD may need to be added
  - Attached growth plants
    - Trickling filters/Rotating Biological Contactors (RBCs)
  - Plants that use co-thickening

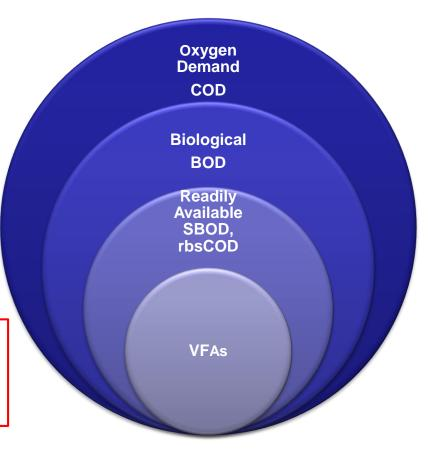


# **Key Influent Data**

- Minimum recommended influent concentrations and ratios
  - Readily biodegradable soluble COD: 60 mg/L
  - BOD<sub>5</sub>/TP: 20
  - Soluble BOD<sub>5</sub>/soluble phosphorus: 15
  - Total COD/TP: 50


#### London:

 $CBOD_5/TP = 44 \text{ mg/L} (Influent)$  $CBOD_5/TP = 36 \text{ mg/L} (Primary Effluent)$ 



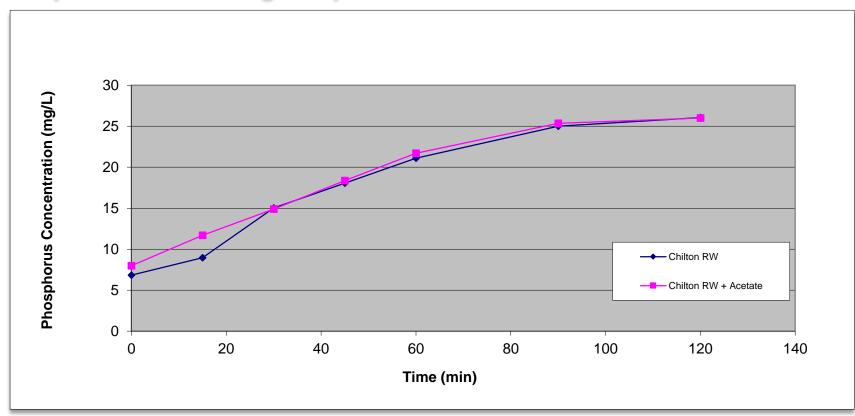


- Bench "Potential" BPR Testing
  - Determine if wastewater has enough VFAs and soluble BOD to facilitate BPR
  - Measure phosphorus release with target WWTP raw wastewater and biomass from BPR WWTP



Source: Strand Associates, Inc.®






#### **Example - Ideal Testing Response**





Courtesy of: Strand Associates, Inc.®



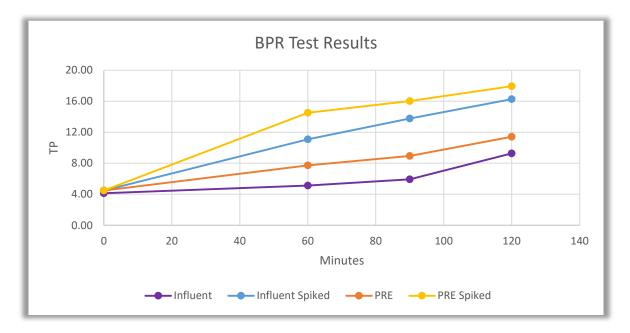


Courtesy of: Strand Associates, Inc.®



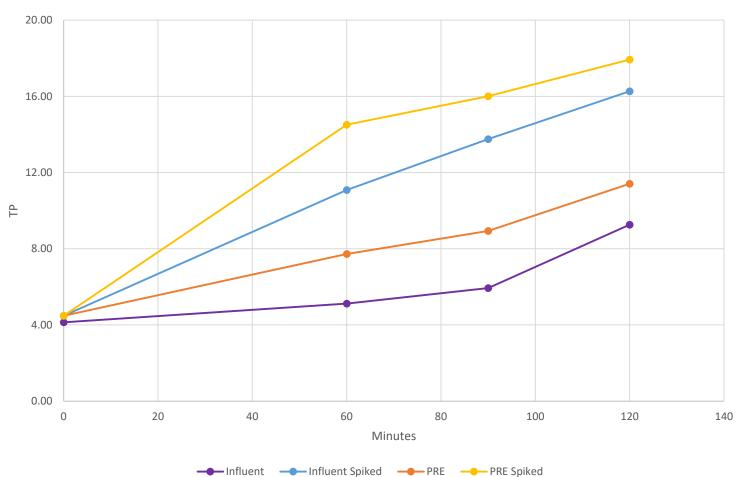
#### **London Bench Test Results - BPR**

- Anaerobic phosphorous release larger in spiked sample
- Moderate potential for BPR, limited by lack of "food" in influent
- Fermentation in primary clarifiers, and jar test





#### **BPR Test Results**



**BPR Test Results** 



# **P-Removal Summary**

- P limits are coming
- CPR or BPR can meet 1 mg/L when implemented properly
- Important to understand pros and cons of each process before making decision

Factor	CPR	BPR
Capital Costs	Lower	Higher
Operation	Easier?	More Difficult?
Maintenance	Higher Cost	Lower Cost
Reliability	Higher	Lower
Sludge Costs	Higher	Lower
Lower Limits	May Meet/Filtration	Add CPR/Filtration



### **Paths Forward**

- Finalizing Present Worth Analysis Currently
  - Appears that both CPR and BPR are going to be about equal in present worth
- Future Nutrient Project includes
  - Add Denitrification for Total Nitrogen Removal
  - Implement A<sub>2</sub>/O Process for Bio-P Removal





**Excellence in Engineering Since 1946** 

#### **Not Good**



Source: Dan Leavitt




### Not Good!!



Source: Dan Leavitt



### Another Fun Day at the Office!



Source: Dan Leavitt



# Another Fun Day at the Office!



Source: Dan Leavitt



# Another Fun Day at the Office!



Source: Dan Leavitt

