

Pole Docks

Designer Series





Designer Series

Designer Series Pole Docks, the cornerstone of On the Water Designs, are hand crafted by experienced welders using the highest quality Canadian materials at our factory in Muskoka. Each section utilizes marine-grade aluminum framing and stainless steel fasteners to ensure a completely rust free design. Pole docks are ideal for shallow water and clients looking for security and stability in a dock.

Do you have a growing family? Our docks can be reconfigured and expanded to be as enjoyable in the future as it is in the first year.

Custom sizes and flexible design features allow for additional flexibility where needed. All frames* include decking support stringers every 16" allowing for almost any choice of decking both now and in the future. Our exclusive deck panel clips clamp decking securely to the frame giving peace of mind in rough conditions.

*4' wide frames span 24" unless sold with PVC"

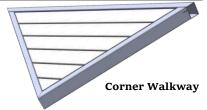


All Pole Docks Include:

- ✓ Frame & Decking (If Purchased)
- ✓ Foot Pads & Pole Caps
- ✓ Connecting Fasteners
- ✓ 10 Year Welded Frame Warranty

		Dock				Ramp			
Size		No	Micro	Western Red	PVC Endeck /	No	Micro	Western Red	PVC Endeck /
W	L	Decking	Pro PT	Cedar	Thruflow	Decking	Pro PT	Cedar	Thruflow
4'	10'	\$1,150	\$1,650	\$1,925	\$2,400	\$1,050	\$1,450	\$1,800	\$2,300
	10	17-966	17-200	17-897	17-698	17-760	17-100	17-191	17-986
	15'	1,650	2,350	2,850	3,500	1,800	2,550	3,050	3,450
		17-111	17-752	17-765	17-944	17-121	17-307	17-338	17-620
	20'	2,250	3,100	3,650	4,600	2,550	3,400	4,200	4,700
		17-682	17-534	17-320	17-495	17-981	17-641	Western Red Endeck Thruflo (1) \$1,800 \$2,30 (2) \$1,700 \$1,	17-302
	10'	1,600	2,150	2,500	3,100	1,400	1,900	2,350	2,750
		17-687	17-576	17-885	17-429	17-721	17-697	17-475	17-793
6'	15'	2,000	3,050	3,600	4,550	2,100	3,100	3,800	4,250
· ·		17-831	17-946	17-751	17-613	17-849	17-188	Western Red En Cedar Th So \$1,800 \$2 \$1,800 \$3,050 \$3,050 \$4,200	17-134
	20'	2,700	4,000	4,750	6,000	3,100	4,250	5,200	6,000
	20	17-249	17-413	17-421	17-593	17-645	17-470	17-515	17-958
	10'	1,984	3,000	3,500	4,400	1,700	2,750	3,300	4,150
		17-968	17-508	17-971	17-493	17-533	17-690	17-382	17-355
8'	15'	2,728	4,150	4,800	6,050	2,400	4,100	4,900	6,050
0	13	17-650	17-685	17-364	17-710	17-265	17-895	17-673	17-108
	20'	3,596	5,250	6,150	7,700	3,000	5,500	6,700	8,500
		17-268	17-431	17-178	17-785	17-707	17-927	17-841	17-437
	10'	2,550	4,000	4,650	5,750	2,100	3,700	4,600	5,600
	10	17-928	17-240	17-373	17-931	17-970	17-469	Western Red Er Cedar Th 0 \$1,800 \$ 0 17-191 1 0 3,050 0 17-338 1 0 4,200 0 2,350 0 17-475 1 0 3,800 0 17-515 1 0 3,300 0 17-382 1 0 4,900 0 17-382 1 0 4,600 0 17-342 1 0 4,600 0 17-342 1 0 6,100 0 7,850 1 12 17-492 1	17-400
10'	15'	3,400	5,500	6,350	7,700	2,800	5,100	6,100	7,350
10	13	17-870	17-341	17-825	17-380	17-879	17-577	17-595	17-712
	20'	4,500	6,900	8,100	10,350	3,500	6,550	7,850	10,150
	20	17-583	17-376	17-296	17-120	17-987	17-542	17-492	17-313
	61	625	700	700	900	1			
	3'	17-665	17-128	17-292	17-397				
Corner	41	675	800	800	1,025	//-			
Walkway	4'	17-713	17-293	17-852	17-474	//-			
		750	900	900	1,150	1		Corner V	Walkwav
	5'			4= 444		V			. ~-,

	3'	625	700	700	900
	3	17-665	17-128	17-292	17-397
Corner	4'	675	800	800	1,025
Walkway	r	17-713	17-293	17-852	17-474
	5'	750	900	900	1,150
	3	17-131	17-605	17-666	17-811









Pole Docks Designer Series

<u>Po</u>	le I	Doc	<u>k O</u>	pti	ons

HD Anchor Package	Kit contains 175lb anchor, 2 cables, turnbuckles &	\$ 325.00			THE STATE OF THE S
For Pole Dock	fastening hardware			A STATE OF THE STA	7
		16-536		A STATE OF THE STA	"你公众事的 我是
Accessory	HD aluminum bracket welded below decking to reinforce	\$ 100.00	\$ 100.00	A all all	Mr. Marie M.
Reinforcement	cleats & mooring whips	Cleat	Whip		
		46-996	46-997	Type	
Extra Leg Holder	Add leg holders where needed to complete your design.	\$ 90.00	\$ 110.00		
	2 are typically needed at the start of a system. Also used	Standard	Hidden		
	to create "L" shapes	46-343	46-345		
Hidden Leg Upgrade	Dock Legs stay hidden below your decking for a clean	\$ 40.00	\$ 75.00		
	appearance. Pole adjustment is limited to 8"	10'	15' & 20'	1	
		16-616	16-390]	
Soft Bottom	Sinking past your ankles? Use Large Feet	\$ 40.00	\$ 15.50		
Solution	Sinking to your shins? Use Patio Stones	Large Foot	Patio Stone	1	
		46-390	89-685		
Skirting (/ft)	Deck board running below dock frame adds an attractive	\$ 6.00	\$ 8.50	\$ 10.00	\$ 17.00
	natural finish and hides the gap between the dock and	Brackets Only	PT	Cedar	PVC
	water	16-540	16-541	16-542	16-543
Anti-Sway Bar	Telescopic bar runs diagonally between two legs.	\$ 105.00	\$ 115.00	\$ 125.00	\$ 135.00
	Optional on 6' legs & recommended with 8' legs	4'	6'	8'	10'
		46-284	46-270	46-852	46-984
Aluminum Pole	1-1/2" Sched 40 marine grade aluminum pole.	\$ 45.00	\$ 67.50	\$ 90.00	\$ 250.00
	Anti-sway bars recommended where 8' poles are used	4'	6'	8'	24'
		46-982	46-928	46-392	46-579

Standard Leg Design

- ✓ Legs raised above decking can be used to tie up your boat
- ✓ Great for fluctuating water levels allowing you to raise & lower your dock the full height of the dock legs
- ✓ Can act as a support handle for people needing extra assistance getting in & out of boats





Why Choose Hidden Leg Upgrade:

- Poles hidden below decking is a cleaner look and more aesthetically pleasing
- Hidden leg eliminates unwanted hazard of dock legs protruding through decking
- ✓ Dock legs remain hidden under decking allowing more useable surface area
- ✓ Choose when dock height will not need to be adjusted more than 8"

Designer Series

Contact Us

On the Water Designs Kilworthy (Muskoka) ON (866) 477-0177

info@onthewaterdesigns.com



697 53-EZ-Glide Bumper & Track | 10'4" Length

\$110.00



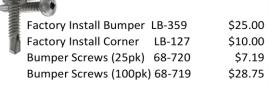
Single P Bumper | 8' Length



Heavy Outside Corner



Large Corner Bumper





	51-552					
	51-551					
	51-215					
li	Install					

\$27.00

LB-948 \$15.00

6" Flip Up Cleat

Hardware Only 68-723	\$8.75



Premium

Mooring Whips

	Capacity		Size	
8'	2,500 lbs	\$	400	
0	2,500 lbs 52-44			
12'	5,000 lbs	\$	600	
12	5,000 105	52	2-403	
14'	10,000	\$	700	
14	lbs	52-208		
,				





Install Whips

Wake Watcher™





Premium Solar Light

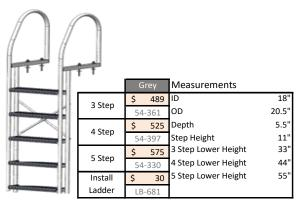


Solar Dock Lite (2pk)



\$99.00 61-856

Solar Post Lite (2pk)



LB-460

Straight Ladder



Water Entry Staircase

	Height	Grey				
3 Step	24"-36"	\$ 900				
ССТ	2. 55	50-867				
4 Step	30"-42"	\$ 1,050				
+ экср	30 42	50-777				
5 Step	36"-48"	\$ 1,200				
эзсер	30 -40	50-845				
6 Step	42"-54"	\$ 1,350				
ОЗГЕР	42 -34	50-420				
7 Step	48"-60"	\$ 1,500				
/ 3tep	46 -00	50-223				
8 Step	54"-66"	\$ 1,650				
o step	34 -00	50-993				
Measure	ments					
Inside Wi	Inside Width					
Outside V	Outside Width					
Railing He	eight	32"				
Step Rise	-	7.5"				

\Box	
Angled Ladder	E

	Black		Black White		Grey		Measurements	
2 Ston	\$ 520		\$	520	\$	490	ID	18"
54-742		1-742	54-455		54-869		OD	20.5"
4 Share \$ 595		\$	595	\$	530	Step Height	11"	
4 Step	4 Step 54-743		54-543		54-517		3 Step Lower Height	33"
5.61	\$	665	\$	665	\$	575	4 Step Lower Height	44"
5 Step 54-744		1-744	54-350		54-708		5 Step Lower Height	55"
Install La	dder			LB-681	\$	30	Angle	15°
	3 Step 4 Step 5 Step Install La	3 Step	3 Step \$ 520 54-742 4 Step \$ 595 54-743 5 Step \$ 665	3 Step \$ 520 \$ 54-742 54 4 Step \$ 595 \$ 54-743 54 5 Step \$ 665 \$ 54-744 54	3 Step \$ 520 \$ 520 54-742 54-455 4 Step \$ 595 \$ 595 54-743 54-543 5 Step \$ 665 \$ 665 54-744 54-350	3 Step \$ 520 \$ 520 \$ 54-742	3 Step \$520 \$520 \$490 54-742 54-455 54-869 4 Step \$595 \$595 \$530 54-743 54-543 54-517 5 Step \$665 \$665 \$575 54-744 54-350 54-708	3 Step \$ 520 \$ 520 \$ 490 ID