
# Week 7: 5/18/2020 Language Arts Activities

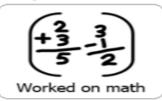


### Daily Comprehension Activity

1. What did you work on today?









2. What special did you do?







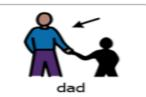




3. Who worked with you today?










4. Today I felt...











# New Learning Resource: EPIC

# Read Aloud, Audio Books, Videos, And MORE

## **How To Login**

1. Log in: Click to login

2. Enter Class code: laa5284


3. Click B10

4. Click Mailbox on top right for themed book (pictured below)



- OR Search for other title in search bar
- 2. Happy READING!!











### **CLICK for site**

Directions: When you enter website, click on PreK-K, week 3 day 12. Read story and have fun with the activities.

Dentist are important Community Helpers: They keep our teeth clean and healthy.





### Day 12: Healthy Habits - Clean Teeth

#### Watch the Story:

Open Wide: Tooth School Inside by Laurie Keller

#### Read the Book:

Take Care of Your Teeth by Don L. Curry


Take Me There!

# **Safety Sign Focus of the Week**

Click to play the game!

### Directions:

- Review Safety signs before playing.
- Use sticky notes or playdough to place on computer screen or table as markers.
- Click on the link to hear the calling cards.
- HAVE FUN!!



### **Directions Level 1**

- Read thought the list of item with your child.
- Travel the house to find them. If you don't have them all you can also use tape, markers, crayon.
- Talk about each item, and interact with them (color, stuff envelope)
- Use the questions as talking points.
- For some learners, hold up two items to use as multiple choice answers.
- Follow one step directions with objects, touch, put in a container, give me.

## **Functional Reading Activity**



### **DISCUSSION QUESTIONS**

- What is it?
- What color is it?
- Which is sharp?
- 4. What can you write with?
- 5. Which one goes in the mail?
- Which one is a liquid?
- 7. What do we cut with?
- 8. Which can we color with?
- q. Which one can we tie?

QAwtism Cassroom Resources

#### **Directions Level 2**

- Have your child read though list of items (verbally or with ACC) and travel the house to find them. (work on asking for help)
- Ask the first two questions to your child about each item.
- Ask/answer the rest of the questions. (your child can write or type answers)
- Help put the supplies away.

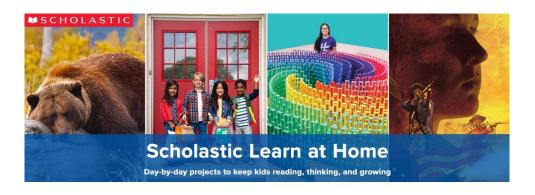
# Scholastic Let's Find Out



## Go to https://letsfindout.scholastic.com/

- ✓ Click Login; "I am a Student"; Password: gengrasunit1
- ✓ **Search for Article** (in search bar): ACHOO!
- ✓ **Directions**: Listen to / read "ACHOOO!!
- ✓ Talk about the photos, watch videos, and play the games.







### **CLICK for site**

Directions: When you enter website, click on PreK-K, week 3 day 12. Read story and have fun with the activities.

Dentist are community helpers to help keep our teeth heathy and clean.





## Day 12: Healthy Habits - Clean Teeth

#### Watch the Story:

Open Wide: Tooth School Inside by Laurie Keller

#### Read the Book:

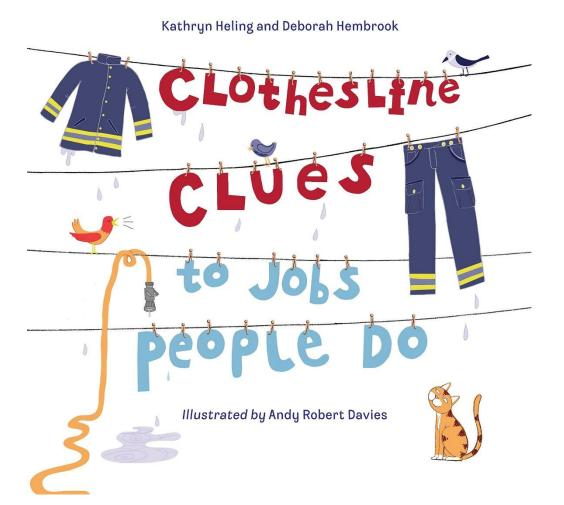
Take Care of Your Teeth by Don L. Curry

Take Me There!


# Mrs. Simeone's Read Aloud

Click for Mrs. Simeone Read Aloud "Clothes Line Jobs

Interactive PDF Matching Game Find on Website (Errorless and 3 choices)



# **Community Helpers**



# Color of the Week

# **PINK**

### **Click for PINK Song**

Point and talk about things that are **PINK** in this picture. Activity: Find things inside and outside your home that are **PINK** 




# Color of the Week

# Raz Kids Story

https://www.raz-kids.com/

Use Personal Log In that were sent to families.

Directions: Read Story, point to pictures in the story, find items around your house from the story



www.readinga-z.com