

Note: The following is a redacted version of the original report published November 7, 2020 [16 pgs].

Global Economics Analyst V(accine)-Shaped Recovery

- President-elect Joe Biden will likely have to work with a Republican Senate majority, limiting his ability to implement the Democratic fiscal agenda. Nevertheless, we expect a \$1 trillion stimulus package, potentially enacted before his inauguration on January 20. This is less than half of what we might have seen under a Democratic sweep, but it should suffice for a small positive fiscal impulse to US growth in coming quarters.
- More important for the growth outlook is the second wave of coronavirus infections that is now sweeping the United States and especially Europe, where governments have already reacted with renewed partial lockdowns. This has led us to downgrade our Q4/Q1 GDP estimates on both sides of the Atlantic; in fact, we now expect the European economy to contract significantly in Q4. These revisions have brought down our 2021 global GDP forecast to 6.0% (vs. consensus of 5.2%) and the near-term risks remain on the downside.
- But just as the global economy rebounded quickly (albeit partially) from the lockdowns in the spring, we expect the current weakness to give way to much stronger growth when the European lockdowns end and a vaccine becomes available. Assuming the FDA approves at least one vaccine by January and mass immunization of the general population starts shortly thereafter, as we expect, growth should pick up sharply in Q2. The apparent lack of scarring effects from the earlier GDP plunge is consistent with this view.
- The DM central banks are likely to steer a dovish path for the next several years. Even under our forecast of a strong growth rebound, labor market conditions will normalize only gradually and inflation looks set to remain below central bank targets. We expect the Fed, the ECB, and the Bank of England to wait until 2025 before hiking rates; besides, the ECB looks set to deliver additional QE next month.
- Our growth forecasts in the emerging world in 2021-22 are mostly above consensus. The main exception is China, where output is already back to pre-pandemic levels, credit is growing rapidly, and fiscal policy remains very expansionary. Policymakers look set to react by easing off the accelerator, which should result in a modest sequential growth slowdown.

Jan Hatzius

+1(212)902-0394 | jan.hatzius@gs.com Goldman Sachs & Co. LLC

Daan Struvven

+1(212)357-4172 | daan.struyven@gs.com Goldman Sachs & Co. LLC

Sid Bhushan

+44(20)7552-3779 | sid.bhushan@gs.com Goldman Sachs International

Daniel Milo

+1(646)446-3233 | dan.milo@gs.com Goldman Sachs & Co. LLC

V(accine)-Shaped Recovery

Joe Biden has been elected President of the United States. In the Senate, the most likely outcome is that Republicans will retain their majority, although Democrats could pull even—and thus take control given the Vice President's ability to break ties—if they win both of the runoff races in Georgia on January 5.

With the election largely settled, we have updated our global economic outlook. The implications of our baseline divided-government scenario for the near-term growth outlook are more minor than those of a blue wave scenario with a Democratic Senate majority. Nevertheless, we have <u>made</u> some changes to our fiscal policy outlook, including an assumption that a \$1 trillion fiscal stimulus package—a bit less than half the package we would have expected under a blue wave—will be enacted, potentially before Biden's inauguration on January 20.

It's Still Mostly About the Virus

Exhibit 1 shows our GDP forecasts versus the Bloomberg consensus. We are above consensus in most major economies in 2021, and everywhere in 2022. At the most basic level, we view the coronavirus recession as much more V-shaped than previous postwar cycles, which were mostly driven by financial shocks to asset markets and income.

Exhibit 1: Our Global Growth Forecast Is Well Above Consensus in 2021 and 2022

| Percent Change yoy | 2019 | 2020 (f) | | 2021 (f) | | 2022 (f) | |
|--------------------|------|----------|-----------|----------|-----------|----------|-----------|
| | | GS | Consensus | GS | Consensus | GS | Consensus |
| US | 2.2 | -3.5 | -3.9 | 5.3 | 3.8 | 3.8 | 2.8 |
| Japan | 0.7 | -5.3 | -5.6 | 3.3 | 2.5 | 2.0 | 1.5 |
| Euro Area | 1.3 | -7.2 | -7.7 | 5.3 | 5.2 | 4.3 | 2.6 |
| Germany | 0.6 | -5.8 | -5.8 | 3.7 | 4.4 | 4.2 | 2.7 |
| France | 1.5 | -9.2 | -9.5 | 7.0 | 6.6 | 4.7 | 2.7 |
| Italy | 0.3 | -8.7 | -9.8 | 6.0 | 5.5 | 3.6 | 2.6 |
| Spain | 2.0 | -11.6 | -12.0 | 7.1 | 6.4 | 6.4 | 4.3 |
| UK | 1.3 | -10.5 | -10.0 | 6.1 | 5.5 | 7.3 | 2.9 |
| China | 6.1 | 2.0 | 2.0 | 7.5 | 8.0 | 5.7 | 5.4 |
| India | 4.9 | -8.9 | -9.0 | 10.0 | 7.4 | 7.2 | 6.9 |
| Russia | 1.3 | -4.0 | -4.0 | 5.0 | 3.0 | 3.0 | 2.3 |
| Brazil | 1.1 | -4.6 | -5.2 | 4.0 | 3.5 | 2.9 | 2.5 |
| World | 3.0 | -3.9 | -4.0 | 6.0 | 5.2 | 4.6 | 3.7 |

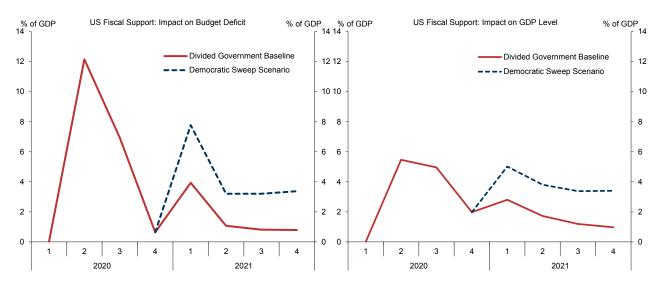
Note: All forecasts calculated on calendar year basis. IMF forecasts used for India 2022 consensus when quarters not available in Bloomberg.

Source: Bloomberg, Goldman Sachs Global Investment Research

One important assumption underlying our forecast is that governments in countries hard-hit by coronavirus infections will continue to do a reasonable job replacing private sector income lost to the disruptions via wage subsidies, enhanced unemployment benefits, and other income transfers. Most advanced countries have in fact continued

to roll forward these programs. In the United States, where much of the support lapsed over the summer, the \$1 trillion package we now expect should boost income and deliver a small fiscal stimulus in coming quarters (see Exhibit 2).

Exhibit 2: A Small US Fiscal Stimulus Ahead



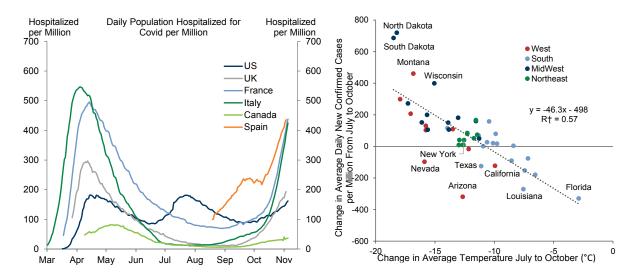
^{*}Discretionary policy includes additional unemployment insurance payouts, business support, household rebates, state and fiscal aid, and federal spending.

Source: Goldman Sachs Global Investment Research

Despite our generally positive view, our 2021 global number of 6.0% represents a ½-point downgrade compared with our forecast of a month ago. The reason is the sharp rise in infections in recent weeks, which has led us to build in a sizable, if short-lived, economic hit, especially in Europe.

The medical news has been poor in recent weeks, not only in terms of confirmed cases (which depend importantly on test volumes) but also in terms of hospitalizations. The left-hand panel of Exhibit 3 shows that the covid patient population is now close to the March/April highs in a number of countries. Moreover, the right-hand panel suggests that the news is likely to remain poor. There is a strong correlation across US states between the change in new cases and the change in the temperature since July, and most of the Northern Hemisphere will be on the wrong side of this chart in coming months.

Exhibit 3: Sharp Rises in Hospitalizations and Infections Following Colder Weather



Source: Covid Tracking Project, Santé Publique France, Presidenza del Consiglio dei Ministri Dipartimento della Protezione Civile, Esri Canada, Ministerio De Sanidad, National Oceanic and Atmospheric Administration, United Kingdom National Health Service, Goldman Sachs Global Investment Research

In response to this deterioration, several European governments have already announced renewed partial lockdowns. We estimate that these restrictions will tighten our effective lockdown index (ELI) for the Euro area by 20 points, about one-quarter the move seen in March. US states and municipalities—which largely control health policy—have not yet signaled a meaningful tightening, but we have nevertheless built some renewed restrictions into our economic forecast. Consequently, we have downgraded our European Q4 GDP forecast sharply from +9.1% to -8.7% and also cut our Q1 US GDP forecast from +7% to +3.5%, all in quarter-on-quarter annualized terms.¹ Risks are tilted toward further downgrades if the virus news continues to deteriorate.

7 November 2020 4

¹ Quarterly GDP changes are typically reported at an annualized rate in the United States and at a quarterly rate in Europe. We use annualized numbers throughout our Global Economics publications for consistency. An 8.7% annualized drop corresponds to a 2.3% not annualized decline.

Index, 2019Q4=100 Index Index Index. 2019Q4=100 Real GDP GS Effective Lockdown Index GS est. (PPP GDP weighted, 7dma) GS est. US Euro Area (Big Four) US Furo Area O Feb Mar Apr May Jun Jul Aug *We extend the Oxford policy stringency index forward by ac Sep Oct We forecast the Google mobility component using its history and relationship with the policy

Exhibit 4: Renewed Partial Lockdowns in Europe and a Winter Slowdown in the US and Especially Europe

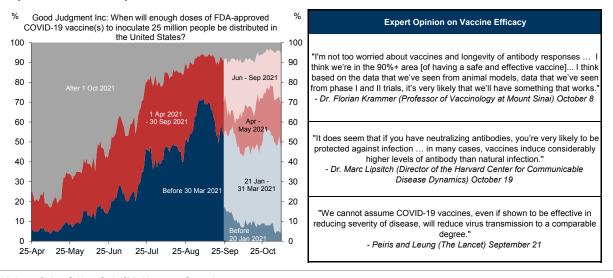
Source: University of Oxford (covidtracker.bsg.ox.ac.uk), Google LLC "Google COVID-19 Community Mobility Reports", Goldman Sachs Global Investment Research

A Vaccine to the Rescue

Despite these downgrades, we remain very comfortable with our above-consensus longer-term view. Beyond the US fiscal boost and our expectation that the renewed European lockdowns will reduce virus spread, this reflects our continued optimism about a coronavirus vaccine. The FDA still looks likely to approve at least one safe and effective vaccine by January, which would be followed by rapid immunizations of high-risk groups and—within a few months—the broader population. The predictions from the "superforecasters" shown in Exhibit 5 seem consistent with this expectation.² And while the efficacy of the major vaccine candidates remains uncertain until conclusive Phase III data become available, probably later this month, most medical experts as well as our Healthcare equity research analysts remain upbeat.

 $^{^{2}}$ This assumes that it takes a couple of months between approval and availability of 25 million doses in the US.

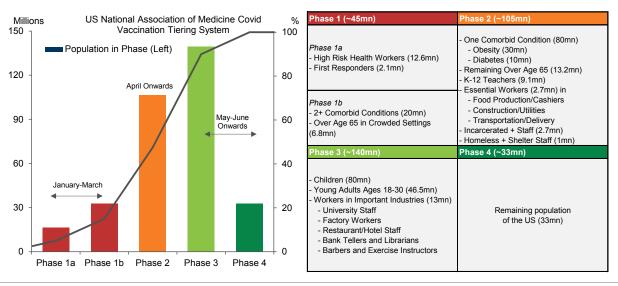
Exhibit 5: Superforecasters and Experts Remain Constructive on Vaccine Outlook



Source: Good Judgment Project, Goldman Sachs Global Investment Research

Once the FDA approves a vaccine for emergency use (or offers early "compassionate use" access through an Expanded Access Protocol), the first available doses will go to high-risk groups, namely healthcare and other frontline workers, the elderly, and people with significant co-morbidities. These groups not only benefit most from immunity themselves, but their vaccination—at least in the case of frontline workers—also has the greatest positive impact on the broader population. And once the high-risk groups have been vaccinated, broader distribution will commence, perhaps early in the second quarter.

Exhibit 6: Frontline Healthcare Workers, Essential Workers, and the Elderly Would Get Vaccine First

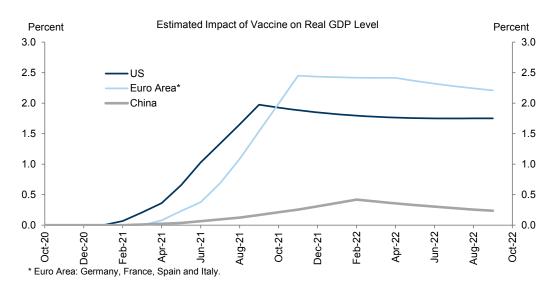


Source: National Association of Medicine, Goldman Sachs Global Investment Research

As the population builds immunity to the virus in the spring and summer, we expect economic activity to rebound sharply in depressed sectors such as travel, accommodation, and food services. Among the G3, we estimate that the US and Europe will enjoy a GDP boost of about 2%, with most emerging economies on a more delayed timeline and China benefiting much less because it has already largely

recovered from the virus.

Exhibit 7: A Larger Vaccine GDP Boost to the US and Europe Than to China



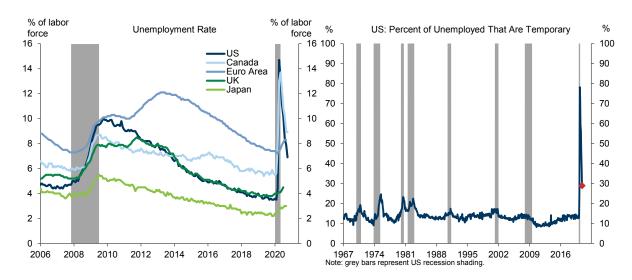
Source: Goldman Sachs Global Investment Research

Few Signs of Scarring So Far

As the immediate health emergency recedes in 2021, concerns about long-term scarring from the unprecedented downturn in labor demand and business revenues of 2020 are likely to reemerge. If these effects are substantial, they could weigh on long-term supply potential and standards of living. But how real are these risks?

So far, we think the news has been surprisingly good. In the labor market, most advanced economies including Europe and Japan have successfully used generous wage subsidies and job retention programs to keep the rise in the headline unemployment rate very limited, as shown in the left panel of Exhibit 8. And even in countries where unemployment has risen sharply, most notably the United States, the increase has primarily come in the form of temporary layoffs, as shown in the right panel. Many of these temporary job losers have already returned to work, pushing the headline unemployment rate down by nearly 8pp, but the remaining ones still account for 2pp of excess unemployment. If the health situation and aggregate demand follow our 2021 forecasts, we expect most of them to return to work fairly quickly, with limited long-term effects.

Exhibit 8: Limited Increases in Unemployment in Europe and Japan and Sharp Declines in North America



Source: Haver, Goldman Sachs Global Investment Research

The business sector has also coped with the downturn better than many commentators had expected. The left panel of Exhibit 9 shows that bankruptcies are actually down on the year across the major economies, in sharp contrast to the significant increases after the 2008 crisis. Much of this reflects the efforts by central banks and fiscal policymakers to keep credit flowing, as well as the expectation that the health emergency will be relatively short.³ Unless that expectation proves wrong—e.g. because the vaccines take longer or are less effective than currently expected—we think bankruptcies will remain below prior recession levels.

Perhaps more surprising than the subdued level of bankruptcies has been the sharp increase in new business formations, at least in the United States.⁴ Some of this reflects a backlog from the lockdown period during the spring, but the right-hand side of Exhibit 9 shows that this can only explain a relatively small part of the increase. Our preliminary takeaway is that the pandemic recession has not only caused less scarring than widely anticipated, but might actually have jolted the economy's dynamism to some degree.

³ Regulatory changes, such as delays to bankruptcy filings, have likely also weighed on bankruptcies in several countries.

See David Choi, "The Surprising Surge in Business Formation," US Daily, September 28, 2020.

Index. 100 = Bankruptcies in 2008 Financial Crisis and Index, 100 = Index, 100 = New Business Activity Index 100 = 2020 Pandemic Prior Dec. Dec. 2019 Dec. 2019 Prior Dec. 180 180 180 180 ¹⁶⁰ ₁₆₀ 160 160 ¹⁴⁰ 140 140 140 120 120 120 120 100 100 100 100 80 80 80 80 60 60 US (Applications) 60 60 Germany (Registrations) 2008 Median (Interguartile Range) 40 40 France (Creations) 2020 Median (Interquartile Range) 40 40 20 20 20 20 0 0 Aug Sept Oct Feb Mar Apr May Jun Jul *Three month moving average used. Countries include the UK, Belgium, South Africa, Spain, Germany, France, US, Japan, and Brazil. Bankruptcies assumed stable for August in Germany. n Λ Jan Feb Mar Apr May Jun Jul Aug Sep Oct Dec

Exhibit 9: Surprisingly Few Bankruptcies and Elevated Business Formation

Source: Haver Analytics, Serasa Experian, Goldman Sachs Global Investment Research

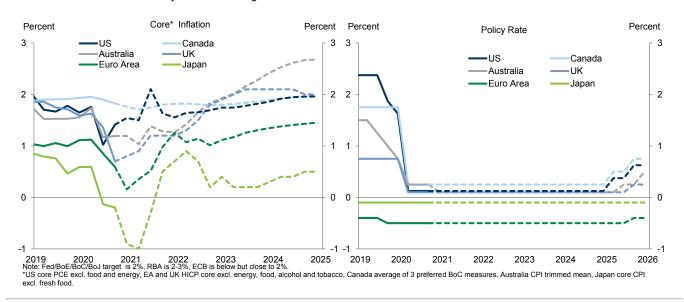
Easy Monetary Policy Across DM

Inflation fell sharply during the spring lockdown, largely because of dramatic declines in covid-affected areas such as travel, entertainment, and food services. In 2021, these distortions are likely to reverse, pushing year-on-year inflation rates temporarily above their underlying trend (even if renewed restrictions could weigh on sequential inflation). If this pickup coincides with a sharp rebound in economic activity, it could lead bond market participants to worry about an earlier-than-expected exit from the current expansionary policy stance.

The underlying inflation reality, however, looks set to remain benign. Even under our optimistic GDP forecast, it will likely take several years before output and employment are back to their potential levels. In the meantime, excess slack will be weighing on both wage and price inflation, and there is some evidence that this is already happening underneath the surface. Many of the standard wage measures are currently badly distorted by composition effects, as they simply divide the wage bill by the number of employees or hours worked and therefore show higher hourly wages when low-paid workers (e.g. in the restaurant sector) lose their jobs. But there are two US indicators that should be largely immune to this distortion, namely the US employment cost index (which looks at pay for specific types of work) and the Atlanta Fed's wage growth tracker (which looks at year-on-year wage changes for the same individual). Both have slowed by about ½pp on a year-on-year basis since the spring lockdowns.

With inflation subdued, our monetary policy forecasts remain quite dovish across the advanced economies. We continue to expect Fed liftoff in early 2025 as the economy returns to full employment and inflation sustainably reaches 2%. Subsequently, we are penciling in a hike every six months until the funds rate is back in the 2-2½% range late in the decade (although this is obviously highly uncertain).

Exhibit 10: Low Inflation and Policy Rates in Coming Years



Source: Goldman Sachs Global Investment Research

By contrast, we have become even more dovish in Europe on the back of the recent growth and inflation disappointments, as well as our expectation that the ECB will move to a symmetric 2% inflation target with some elements of AIT. Not only do we expect the Governing Council to upsize its PEPP by €400bn in December but we have also pushed back the first hike in the deposit rate to 2025. Indeed, a further near-term rate cut is possible if the growth outlook continues to deteriorate. In the UK, we expect no changes in Bank Rate until 2025, with risks tilted toward cuts into negative territory in the near term.

Marching to a Different Drummer

The coronacrisis hit the emerging world in very different ways. China and some of its neighbors managed to get through 2020 with a comparatively limited number of cases and deaths, and saw only a temporary decline in GDP early in the year. Most CEEMEA countries, especially in Eastern Europe, also managed to avoid bad outbreaks in the first wave by locking down early, though they have seen the numbers deteriorate sharply more recently. By contrast, both Latin America and much of South and Southeast Asia suffered serious virus outbreaks and a large economic hit in the spring, in some cases amplified by a collapse in tourism revenue.

Expected Virus Hit to 2020Q3 GDP %, Relative to Trend %, Relative to Trend 16 16 14 14 12 12 Average 10 10 8 8 6 6 4 4 2 2 0 0 Poland Philippines Brazil Mexico Thailand Taiwan Mainland China Vietnam South Korea Russia Argentina Indonesia ndia South Africa Asia, Smaller Virus Exposure CEEMEA Latam Asia, Larger Virus Exposure*

Exhibit 11: The Coronacrisis Hit the Emerging World in Very Different Ways

*Asian countries with long lockdowns (GS Effective Lockdown Index of 35+ for min. 90 days), namely India, Indonesia, Philippines, or a tourism GDP share above 5%, namely Thailand.

The expected virus hit to 2020Q3 GDP is the difference between (i) the counterfactual GDP level in the absence of the virus assuming average 2017-2019 growth and (ii) actual/forecasted GDP level in 2020Q3.

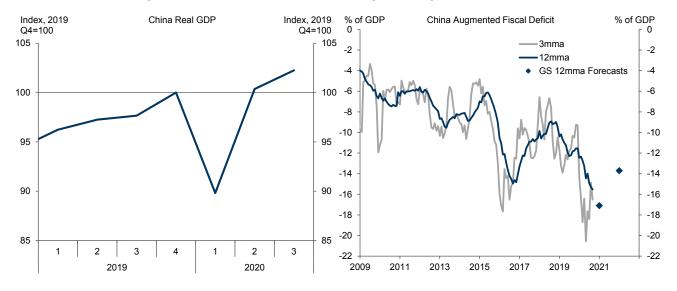
Source: Goldman Sachs Global Investment Research

What will 2021 hold? In the near term, we are most concerned about Central and Eastern Europe, which enjoyed a strong GDP rebound in Q3 but is now slowing sharply because of renewed virus outbreaks and the risk of another round of lockdowns. As in much of Western Europe, we expect this deterioration to be temporary and see a sharp improvement in the spring on the back of higher temperatures and ultimately a vaccine. But the next few months are likely to be tough.

We are more optimistic about Latin America and South/Southeast Asia. These countries suffered from rampant virus spread in the middle of this year but have seen an ongoing improvement in recent months. If this trend continues, we expect GDP in many of these countries to continue to recover quite strongly from still-depressed levels.

China once again marches to a different drummer. It has largely beaten the virus—at least for now—and brought GDP back to nearly the pre-crisis trend, with high-frequency indicators suggesting further solid growth in Q4 and at least some possibility of trade détente with the United States under the incoming Biden administration. Given this favorable backdrop, Chinese policymakers have started to redirect their attention to the risk of future financial instability from excessively loose lending conditions (see Exhibit 12).

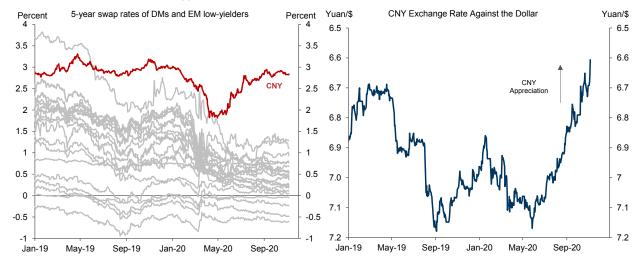
Exhibit 12: China GDP Is Nearly Back to the Pre-Crisis Trend and Fiscal Policy Is Still Very Loose



Source: Goldman Sachs Global Investment Research

For the financial markets, the main implications are higher interest rates—at least relative to the rock-bottom levels seen almost everywhere else—and an appreciation in the currency, both illustrated in Exhibit 13. These are key aspects of the broader monetary, fiscal, and credit policy normalization that large explains why our growth forecast for China in 2021 is modestly below consensus.

Exhibit 13: Higher Rates and Currency Appreciation in China



Source: Bloomberg, Haver, Goldman Sachs Global Investment Research

Rebound Coming

After six months of mostly positive news, the fresh virus outbreaks have forced us to pare back our optimism on the global economy. The near-term risks to our forecast are asymmetric to the downside because the range of outcomes for infections is asymmetric to the upside. But even in a more negative scenario, another plunge on a par with March/April is highly unlikely, as the world has adapted to the risk of bad outbreaks via hygiene measures such as face masks that allow large parts of the

economy—especially manufacturing and construction—to stay open.

More importantly, if we are right that a safe and effective vaccine arrives before long, the economy should soon get back onto a strong recovery path. Our confidence in this forecast rests in part on the impressive if partial recovery in Q3, when the worst part of the pandemic seemed to be in the rear-view mirror. If monetary and fiscal policy remains focused on the importance of supporting household incomes and business cash flows during any renewed lockdowns—a policy that proved highly successful in $\Omega 2/\Omega 3$ —a swift rebound again looks likely.

Jan Hatzius

Daan Struyven

GS MACRO OUTLOOK 2021

Explore >

Disclosure Appendix

Reg AC

We, Jan Hatzius, Daan Struyven, Sid Bhushan and Daniel Milo, hereby certify that all of the views expressed in this report accurately reflect our personal views, which have not been influenced by considerations of the firm's business or client relationships.

Unless otherwise stated, the individuals listed on the cover page of this report are analysts in Goldman Sachs' Global Investment Research division.

Disclosures

Regulatory disclosures

Disclosures required by United States laws and regulations

See company-specific regulatory disclosures above for any of the following disclosures required as to companies referred to in this report: manager or co-manager in a pending transaction; 1% or other ownership; compensation for certain services; types of client relationships; managed/co-managed public offerings in prior periods; directorships; for equity securities, market making and/or specialist role. Goldman Sachs trades or may trade as a principal in debt securities (or in related derivatives) of issuers discussed in this report.

The following are additional required disclosures: **Ownership and material conflicts of interest:** Goldman Sachs policy prohibits its analysts, professionals reporting to analysts and members of their households from owning securities of any company in the analyst's area of coverage. **Analyst compensation:** Analysts are paid in part based on the profitability of Goldman Sachs, which includes investment banking revenues. **Analyst as officer or director:** Goldman Sachs policy generally prohibits its analysts, persons reporting to analysts or members of their households from serving as an officer, director or advisor of any company in the analyst's area of coverage. **Non-U.S. Analysts:** Non-U.S. analysts may not be associated persons of Goldman Sachs & Co. LLC and therefore may not be subject to FINRA Rule 2241 or FINRA Rule 2242 restrictions on communications with subject company, public appearances and trading securities held by the analysts.

Additional disclosures required under the laws and regulations of jurisdictions other than the United States

The following disclosures are those required by the jurisdiction indicated, except to the extent already made above pursuant to United States laws and regulations. Australia: Goldman Sachs Australia Pty Ltd and its affiliates are not authorised deposit-taking institutions (as that term is defined in the Banking Act 1959 (Cth)) in Australia and do not provide banking services, nor carry on a banking business, in Australia. This research, and any access to it, is intended only for "wholesale clients" within the meaning of the Australian Corporations Act, unless otherwise agreed by Goldman Sachs. In producing research reports, members of the Global Investment Research Division of Goldman Sachs Australia may attend site visits and other meetings hosted by the companies and other entities which are the subject of its research reports. In some instances the costs of such site visits or meetings may be met in part or in whole by the issuers concerned if Goldman Sachs Australia considers it is appropriate and reasonable in the specific circumstances relating to the site visit or meeting. To the extent that the contents of this document contains any financial product advice, it is general advice only and has been prepared by Goldman Sachs without taking into account a client's objectives, financial situation or needs. A client should, before acting on any such advice, consider the appropriateness of the advice having regard to the client's own objectives, financial situation and needs. A copy of certain Goldman Sachs Australia and New Zealand disclosure of interests and a copy of Goldman Sachs' Australian Sell-Side Research Independence Policy Statement are available at: https://www.goldmansachs.com/disclosures/australia-new-zealand/index.html. Brazil: Disclosure information in relation to CVM Instruction 598 is available at https://www.gs.com/worldwide/brazil/area/gir/index.html. Where applicable, the Brazil-registered analyst primarily responsible for the content of this research report, as defined in Article 20 of CVM Instruction 598, is the first author named at the beginning of this report, unless indicated otherwise at the end of the text. Canada: Goldman Sachs Canada Inc. is an affiliate of The Goldman Sachs Group Inc. and therefore is included in the company specific disclosures relating to Goldman Sachs (as defined above). Goldman Sachs Canada Inc. has approved of, and agreed to take responsibility for, this research report in Canada if and to the extent that Goldman Sachs Canada Inc. disseminates this research report to its clients. Hong Kong: Further information on the securities of covered companies referred to in this research may be obtained on request from Goldman Sachs (Asia) L.L.C. India: Further information on the subject company or companies referred to in this research may be obtained from Goldman Sachs (India) Securities Private Limited, Research Analyst - SEBI Registration Number INH000001493, 951-A, Rational House, Appasaheb Marathe Marg, Prabhadevi, Mumbai 400 025, India, Corporate Identity Number U74140MH2006FTC160634, Phone +91 22 6616 9000, Fax +91 22 6616 9001. Goldman Sachs may beneficially own 1% or more of the securities (as such term is defined in clause 2 (h) the Indian Securities Contracts (Regulation) Act, 1956) of the subject company or companies referred to in this research report. Japan: See below. Korea: This research, and any access to it, is intended only for "professional investors" within the meaning of the Financial Services and Capital Markets Act, unless otherwise agreed by Goldman Sachs. Further information on the subject company or companies referred to in this research may be obtained from Goldman Sachs (Asia) L.L.C., Seoul Branch. New Zealand: Goldman Śachs New Zealand Limited and its affiliates are neither "registered banks" nor "deposit takers" (as defined in the Reserve Bank of New Zealand Act 1989) in New Zealand. This research, and any access to it, is intended for "wholesale clients" (as defined in the Financial Advisers Act 2008) unless otherwise agreed by Goldman Sachs. A copy of certain Goldman Sachs Australia and New Zealand disclosure of interests is available at: https://www.goldmansachs.com/disclosures/australia-new-zealand/index.html. Russia: Research reports distributed in the Russian Federation are not advertising as defined in the Russian legislation, but are information and analysis not having product promotion as their main purpose and do not provide appraisal within the meaning of the Russian legislation on appraisal activity. Research reports do not constitute a personalized investment recommendation as defined in Russian laws and regulations, are not addressed to a specific client, and are prepared without analyzing the financial circumstances, investment profiles or risk profiles of clients. Goldman Sachs assumes no responsibility for any investment decisions that may be taken by a client or any other person based on this research report. Singapore: Goldman Sachs (Singapore) Pte. (Company Number: 198602165W), which is regulated by the Monetary Authority of Singapore, accepts legal responsibility for this research, and should be contacted with respect to any matters arising from, or in connection with, this research. Taiwan: This material is for reference only and must not be reprinted without permission. Investors should carefully consider their own investment risk. Investment results are the responsibility of the individual investor. United Kingdom: Persons who would be categorized as retail clients in the United Kingdom, as such term is defined in the rules of the Financial Conduct Authority, should read this research in conjunction with prior Goldman Sachs research on the covered companies referred to herein and should refer to the risk warnings that have been sent to them by Goldman Sachs International. A copy of these risks warnings, and a glossary of certain financial terms used in this report, are available from Goldman Sachs International on request.

European Union: Disclosure information in relation to Article 6 (2) of the European Commission Delegated Regulation (EU) (2016/958) supplementing Regulation (EU) No 596/2014 of the European Parliament and of the Council with regard to regulatory technical standards for the technical arrangements for objective presentation of investment recommendations or other information recommending or suggesting an investment strategy and for disclosure of particular interests or indications of conflicts of interest is available at https://www.gs.com/disclosures/europeanpolicy.html which states the European Policy for Managing Conflicts of Interest in Connection with Investment Research.

Japan: Goldman Sachs Japan Co., Ltd. is a Financial Instrument Dealer registered with the Kanto Financial Bureau under registration number Kinsho 69, and a member of Japan Securities Dealers Association, Financial Futures Association of Japan and Type II Financial Instruments Firms Association. Sales and purchase of equities are subject to commission pre-determined with clients plus consumption tax. See company-specific disclosures as to

any applicable disclosures required by Japanese stock exchanges, the Japanese Securities Dealers Association or the Japanese Securities Finance Company.

Global product; distributing entities

The Global Investment Research Division of Goldman Sachs produces and distributes research products for clients of Goldman Sachs on a global basis. Analysts based in Goldman Sachs offices around the world produce research on industries and companies, and research on macroeconomics, currencies, commodities and portfolio strategy. This research is disseminated in Australia by Goldman Sachs Australia Pty Ltd (ABN 21 006 797 897); in Brazil by Goldman Sachs Brasil: 0800 727 5764 and / or ouvidoriagoldmansachs@gs.com. Available Weekdays (except holidays), from 9am to 6pm. Ouvidoria Goldman Sachs Brasil: 0800 727 5764 e/ou ouvidoriagoldmansachs@gs.com. Horário de funcionamento: segunda-feira à sexta-feira (exceto feriados), das 9h às 18h; in Canada by either Goldman Sachs Canada Inc. or Goldman Sachs & Co. LLC; in Hong Kong by Goldman Sachs (Asia) L.L.C.; in India by Goldman Sachs (India) Securities Private Ltd.; in Japan by Goldman Sachs Japan Co., Ltd.; in the Republic of Korea by Goldman Sachs (Asia) L.L.C., Seoul Branch; in New Zealand by Goldman Sachs New Zealand Limited; in Russia by OOO Goldman Sachs; in Singapore by Goldman Sachs (Singapore) Pte. (Company Number: 198602165W); and in the United States of America by Goldman Sachs & Co. LLC. Goldman Sachs International has approved this research in connection with its distribution in the United Kingdom and European Union.

European Union: Goldman Sachs International authorised by the Prudential Regulation Authority and regulated by the Financial Conduct Authority and the Prudential Regulation Authority, has approved this research in connection with its distribution in the European Union and United Kingdom.

General disclosures

This research is for our clients only. Other than disclosures relating to Goldman Sachs, this research is based on current public information that we consider reliable, but we do not represent it is accurate or complete, and it should not be relied on as such. The information, opinions, estimates and forecasts contained herein are as of the date hereof and are subject to change without prior notification. We seek to update our research as appropriate, but various regulations may prevent us from doing so. Other than certain industry reports published on a periodic basis, the large majority of reports are published at irregular intervals as appropriate in the analyst's judgment.

Goldman Sachs conducts a global full-service, integrated investment banking, investment management, and brokerage business. We have investment banking and other business relationships with a substantial percentage of the companies covered by our Global Investment Research Division. Goldman Sachs & Co. LLC, the United States broker dealer, is a member of SIPC (https://www.sipc.org).

Our salespeople, traders, and other professionals may provide oral or written market commentary or trading strategies to our clients and principal trading desks that reflect opinions that are contrary to the opinions expressed in this research. Our asset management area, principal trading desks and investing businesses may make investment decisions that are inconsistent with the recommendations or views expressed in this research.

We and our affiliates, officers, directors, and employees, will from time to time have long or short positions in, act as principal in, and buy or sell, the securities or derivatives, if any, referred to in this research, unless otherwise prohibited by regulation or Goldman Sachs policy.

The views attributed to third party presenters at Goldman Sachs arranged conferences, including individuals from other parts of Goldman Sachs, do not necessarily reflect those of Global Investment Research and are not an official view of Goldman Sachs.

Any third party referenced herein, including any salespeople, traders and other professionals or members of their household, may have positions in the products mentioned that are inconsistent with the views expressed by analysts named in this report.

This research is focused on investment themes across markets, industries and sectors. It does not attempt to distinguish between the prospects or performance of, or provide analysis of, individual companies within any industry or sector we describe.

Any trading recommendation in this research relating to an equity or credit security or securities within an industry or sector is reflective of the investment theme being discussed and is not a recommendation of any such security in isolation.

This research is not an offer to sell or the solicitation of an offer to buy any security in any jurisdiction where such an offer or solicitation would be illegal. It does not constitute a personal recommendation or take into account the particular investment objectives, financial situations, or needs of individual clients. Clients should consider whether any advice or recommendation in this research is suitable for their particular circumstances and, if appropriate, seek professional advice, including tax advice. The price and value of investments referred to in this research and the income from them may fluctuate. Past performance is not a guide to future performance, future returns are not guaranteed, and a loss of original capital may occur. Fluctuations in exchange rates could have adverse effects on the value or price of, or income derived from, certain investments.

Certain transactions, including those involving futures, options, and other derivatives, give rise to substantial risk and are not suitable for all investors. Investors should review current options and futures disclosure documents which are available from Goldman Sachs sales representatives or at https://www.theocc.com/about/publications/character-risks.jsp and

https://www.fiadocumentation.org/fia/regulatory-disclosures_1/fia-uniform-futures-and-options-on-futures-risk-disclosures-booklet-pdf-version-2018.

Transaction costs may be significant in option strategies calling for multiple purchase and sales of options such as spreads. Supporting documentation will be supplied upon request.

Differing Levels of Service provided by Global Investment Research: The level and types of services provided to you by the Global Investment Research division of GS may vary as compared to that provided to internal and other external clients of GS, depending on various factors including your individual preferences as to the frequency and manner of receiving communication, your risk profile and investment focus and perspective (e.g., marketwide, sector specific, long term, short term), the size and scope of your overall client relationship with GS, and legal and regulatory constraints. As an example, certain clients may request to receive notifications when research on specific securities is published, and certain clients may request that specific data underlying analysts' fundamental analysis available on our internal client websites be delivered to them electronically through data feeds or otherwise. No change to an analyst's fundamental research views (e.g., ratings, price targets, or material changes to earnings estimates for equity securities), will be communicated to any client prior to inclusion of such information in a research report broadly disseminated through electronic publication to our internal client websites or through other means, as necessary, to all clients who are entitled to receive such reports.

All research reports are disseminated and available to all clients simultaneously through electronic publication to our internal client websites. Not all research content is redistributed to our clients or available to third-party aggregators, nor is Goldman Sachs responsible for the redistribution of our research by third party aggregators. For research, models or other data related to one or more securities, markets or asset classes (including related services) that may be available to you, please contact your GS representative or go to https://research.gs.com.

Disclosure information is also available at https://www.gs.com/research/hedge.html or from Research Compliance, 200 West Street, New York, NY 10282.

© 2020 Goldman Sachs.

No part of this material may be (i) copied, photocopied or duplicated in any form by any means or (ii) redistributed without the prior written

consent of The Goldman Sachs Group, Inc.