VACCINE AIDS = COVID19Autoimmune, Autoinflammatory Disease & Cancer Unintended Consequences of 4 DECADES CRIMES AGAINST AMERICANS! BY FDA, CDC, NIH, EPA

Prostate Cancer*	Crohn's Disease*	Gulf War
Breast Cancer *	Hashimoto's Thyroiditis*	Autism /
Multiple Myeloma*	Polymyositis*	Multiple
Non-Hodgkins Lymphoma*	Sjogren's Syndrome *	Parkinso
Chronic Lymphocytic Leukemia*	Bechet's Disease*	ALS*
Mantle Cell Lymphoma*	Primary Biliary Cirrhosis*	Fibromya
Hairy Cell Leukemia*	Inflammatory Bowel Disease*	Chronic
Bladder Cancer *	Psoriasis, Dermatitis	OCD*
Colorectal Cancer*	Diabetes*	ADHD*
Kidney Cancer *	Cardiovascular Disease*	PTSD*
Ovarian Cancer*	ME / CFS*	Psychos
Neuroendocrin	Lupus/SLE <i>e Tumors</i>	Rheuma

KEY to IMMUNITY is do not defile the TEMPLE of GOD Vaccinations is NOT Immunization it's Extermination/



Purging parasites: Infection By Injection



in 1991 ONE million Americans were Infected with HIV in 2010 when studies showed between 10-25 Million Americans were infected with XMRVs which likely got into humans via contaminated blood and vaccines




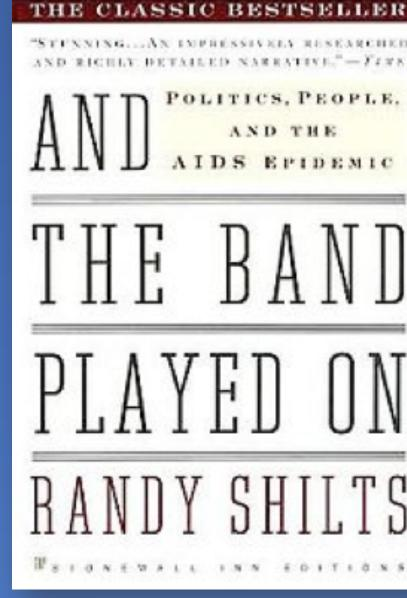
Vaccination is not Immunization, It's Extermination/Sterilization HIV=FIRST GOF Injected in HBV vaccine & AZT In Asymptomatic Carriers

AND THE

LAV Isolation in **GRID-1982**







HIV First Fauci GOF 1984 HIV/LAV EM Antibodies November 7,1991 MAGIC TESTS POSITIVE FOR HIV ANTIBODIES DIFFERENT **HIV DID NOT EXIST IN NATURE**





AIDS. 2016 Sep 24;30(15):2289-98. doi: 10.1097/QAD.000000000001201.

Standard vaccines increase HIV-1 transcription during antiretroviral therapy.

Yek C¹, Gianella S, Plana M, Castro P, Scheffler K, García F, Massanella M, Smith DM.

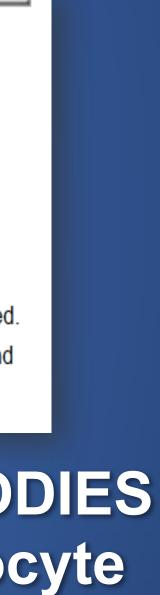
Author information

Abstract

OBJECTIVES: Curative strategies using agents to perturb the HIV reservoir have demonstrated only modest activity, whereas increases in viremia after standard vaccination have been described. We investigated whether vaccination against non-HIV pathogens can induce HIV transcription and thereby play a role in future eradication strategies.

November 14, 1991 MIKOVITS THESIS: HIV Latency in Monocyte

HIV COULD NOT CAUSE AIDS IF INNATE IMMUNITY Healthy



Oral Immunizations for HIV ! Oral Therapies for Vaccine AIDS





HAZARDS of GMOS: ALL Vaccines are GMO : GOD Gave HUMANS ALL FOOD for OUR SOUL GOD DID Not Make Oncogenes!

Trends in Parasitology, April 2014, Vol. 30, No. 4

Effects of environmental change on zoonotic disease risk: an ecological

 Uncontrollable, unpredictable impacts on safety due to the genetic modification process * 		
Scrambling the host genome *		
Widespread mutations *		
Inactivating genes *		
Activating genes *		
Creating new transcripts (RNAs) including those with regulatory functions *		
Creating new proteins *		
Creating new metabolites or increasing metabolite to toxic levels *		
Activating dormant viruses *		
Creating new viruses by recombination of viral genes in GM insert with those in the host		
genome *		
Toxicity of transgene protein(s) introduced (intentionally or otherwise)		
Transgene protein toxic *		
Transgene protein allergenic or immunogenic *		
Trangenic protein becoming allergenic or immunogenic due to processing *		
Unintended protein created by sequence inserted may be toxic or immunogenic		
Effects due to the GM insert and its instability *		
Genetic rearrangement with further unpredictable effects *		
Horizontal gene transfer and recombination *		
Spreading antibiotic and drug resistance *		
Creating new viruses and bacteria that cause diseases		
Creating mutations in genomes of cells to which the GM insert integrate		
including those associated with cancer *		
 Toxicity of herbicides used with herbicide tolerant GM crops * 		

GMOS cause aberrant expression of animal retroviruses, end up in milk, food!

Independent analysis of the Priorix Tetra vaccine confirmed the presence of the following contaminating retroviruses:

These viruses are known to be adventitious vaccine contaminants and are known to be potentially dangerous, which is why manufacturers are required to verify that they are completely absent from the vaccine. The presence of potentially dangerous adventitious viruses which certifies that there is no adequate control on vaccines because if there were, these elements would have been detected.

Human endogenous retrovirus K - 32 sequences
Equine infectious anemia virus - 2 sequences
Avian leukosis virus - 2 sequences
HERV-H/env62 - 4 sequences

Residual DNA/RNA deriving from cultured cells - Total amount of DNA: 1.7-3.7 µg/dose, the 80% of which was human (Human fetal DNA / RNA from the MRC-5 cell line). Other amount of DNA: chicken

NATURE | NEWS

Controversial H5N1 influenza work likely to resume

International experts hammer out the future of their field at a top-level workshop on how to fund certain types of work on bird flu.

Brendan Maher

19 December 2012

Some scientists may resume controversial experiments on the potentially deadly avian influenza virus H5N1, following a high-level meeting this week. The suggestion comes in the wake of a global debate about the risks and benefits of such research and a voluntary moratorium on the experiments lasting nearly a year.

International flu experts, research funders and public-health officials met on Monday and Tuesday this week at the National Institutes of Health (NIH) in Bethesda, Maryland to discuss the future of the work — so-called gain-of-function experiments that change the properties of what is called highly pathogenic avian influenza H5N1 in ways that might make it more transmissible and infectious in humans, in order to investigate the possible natural evolution of the virus.



Certain experiments which scientists hope may help with flu pandemic preparedness, may be possible again if the voluntary moratorium on them lifts

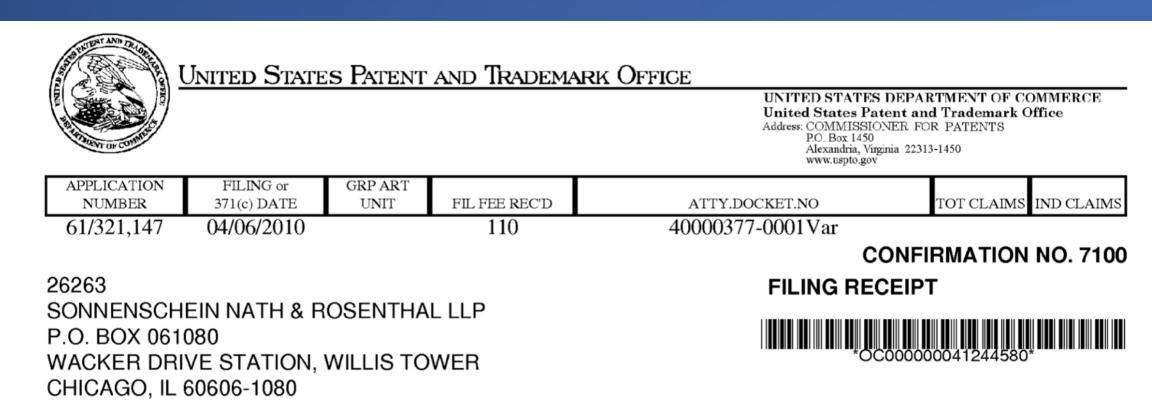
The meeting did not reconcile all differences of opinion over the risks and benefits of such work, or explicitly address the moratorium, although it appears likely that some



Mikovits and Ruscetti file the patent for the PCR detection XMRV and Variants: SARSCOV2, XMRV2/Omicron April 6, 2010 The Whittemores are forgiven their crimes in exchange for destroying the data Mikovits defends with Solid Science

TITLE OF THE INVENTION (500 characters max):

Diagnostic Identification of Variants of Xenotropic Murine Leukemia Virus-Related Virus



Date Mailed: 04/23/2010

Receipt is acknowledged of this provisional patent application. It will not be examined for patentability and will become abandoned not later than twelve months after its filing date. Any correspondence concerning the application must include the following identification information: the U.S. APPLICATION NUMBER, FILING DATE, NAME OF APPLICANT, and TITLE OF INVENTION. Fees transmitted by check or draft are subject to collection. Please verify the accuracy of the data presented on this receipt. If an error is noted on this Filing Receipt, please submit a written request for a Filing Receipt Correction. Please provide a copy of this Filing Receipt with the changes noted thereon. If you received a "Notice to File Missing Parts" for this application, please submit any corrections to this Filing Receipt with your reply to the Notice. When the USPTO processes the reply to the Notice, the USPTO will generate another Filing Receipt incorporating the requested corrections

Applicant(s)

Judy A. Mikovits, Reno, NV; Francis W. Ruscetti, New Market, MD;

Power of Attorney: Saul Zackson--52391

False Positive

By Jon Cohen, et al. | Sep 21st, 2011

Newsmakers

Oct 5th, 2011

irology False Positive Jon Cohen, Martin Enserink A report in Science 2 years ago that linked a mouse retrovirus, XMRV, to hronic fatigue syndrome astonished scientists and patients alike. ... COHEN/SCIENCE If this seems like wordsmithing and splitting hairs, welcome to the confusing, maddening world of XMRV. ... In scientific circles, Mikovits has developed a less flattering reputation.

t: 10.1126/science.333.6050.1694 Science Vol. 333. No. 605

http://scim.ag/_lgNobels CFS Researcher Fired CREDIT: JON COHEN/SCIENCE Judy Mikovits, who for 2 years has championed the controversial theory that XMRV, a mouse retrovirus, has links to chronic fatigue syndrome (CFS), was fired 29 September. The next day, a blogger raised questions about a slide Mikovita presented at a scientific meeting, triggering probe by Science of a figure in a paper it published by Mikovits and colleagues in October 2009. ... In a termination letter sted 30 September, Annette Whittemore, CEO of WPI, charged Mikovits with being "insubordinate and insolen DOI: 10.1126/science.334.6052.24-a Science Vol. 334, No. 605/

When Max Pfost catches them In the act of setting up Mikovits on the night she is fired. Whittemores Unleash their power:

CANCER [LIVE]

Controversial CFS Researcher Arrested and Jailed: By Jon Cohen Nov. 19, 2011



Sheriffs in Ventura County, California, arrested Mikovits yesterday on felony charges that she is a fugitive from justice. She is being held at the Todd Road Jail in Santa Paula without bail. But ScienceInsider could obtain only sketchy details about the specific charges against her. The Ventura County sheriff's office told ScienceInsider that it had no available details about the charges and was acting upon a warrant issued by Washoe County in Nevada. A spokesperson for the Washoe County Sheriff's Office told ScienceInsider that it did not issue the warrant, nor did the Reno or Sparks police department. He said it could be from one of several federal agencies in Washoe County.

> Embattled Institute Retains Major Grant to Study Chronic Fatigue Syndrome By Jon Cohen | Feb 8th, 2012

AND ARE REWARDED!

WPI, based in Reno, Nevada, could have lost the grant from the National Institute of Allergy and Infectious Dise because in September, it fired Judy Mikovits, the principal investigator on the award. WPI subsequently filed a lawsuit aga Wikovits for allegedly misappropriating property, and she also became subject to a related criminal case that led to her an and brief iailing. Mikovits has maintained her innocence and both cases still are in the courts

Combination therapy for prostate cancer using botanical compositions and bicalutamide WO 2012061790 A1

Omnitüra Therapeutics

ABSTRACT

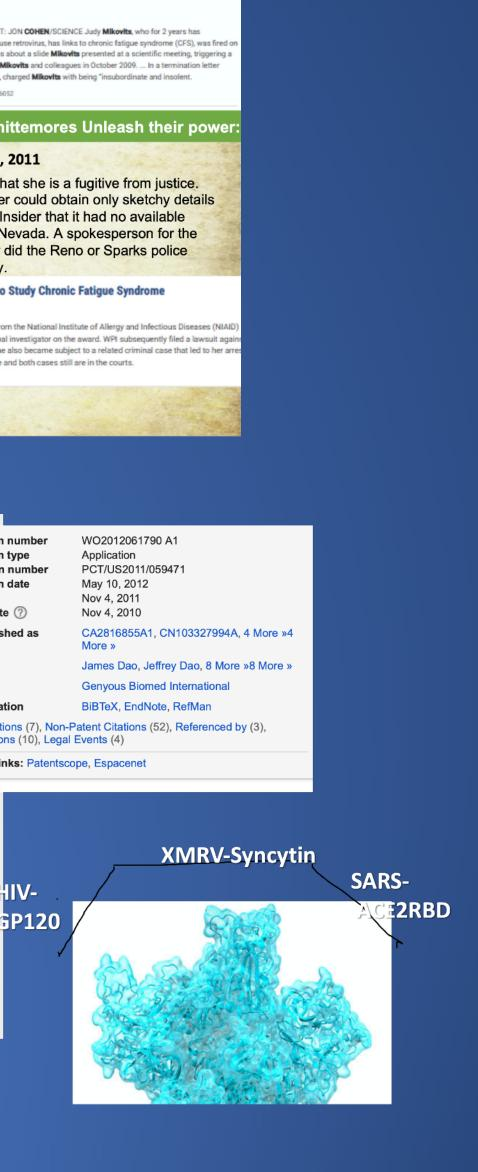
Botanical compositions comprising non-alcoholic organic extracts of Ganoderma lucidum, Salvia miltiorrhiza, and Scutellaria barbata for use in conjunction with bicalutamide therapy fpr cancer therapy, are provided. Methods for treatment or therapy of prostate cancer in a human is provided, the method comprising: administering an effective amount of a botanical composition that is effective for reducing androgen receptor protein expression; and administering concurrently an effective amount of a compound having anti-androgen activity, wherein the concurrent administration of the compound and the botanical composition achieves a therapeutic effect that is more effective than either agent alone.

Publication number Publication type Application number Publication date Filing date Priority date ⑦	WO2012061790 A1 Application PCT/US2011/059471 May 10, 2012 Nov 4, 2011 Nov 4, 2010	
Also published as	CA2816855A1, CN103327994A, 4 More » More »	
Inventors	James Dao, Jeffrey Dao, 8 More »8 More	
Applicant	Genyous Biomed International	
Export Citation	BiBTeX, EndNote, RefMan	
Patent Citations (7), Nor	n-Patent Citations (52), Referenced by (3),	

Classifications (10), Legal Events (4)

External Links: Patentscope, Espacenet

A CLINICAL STAGE BIOPHARMACEUTICAL COMPANY HARNESSING THE POWER OF PLANTS.



GOD GIVEN minerals from PLANTS LIVING WATER FOUNDATION NUTRIENTS PROTECTION FROM ALL SPIKE PROTEINS!!

Frontiers | Frontiers in Nutrition

TYPE Original Research PUBLISHED 15 August 2022 DOI 10.3389/fnut.2022.885364

Check for updates

OPEN ACCESS

EDITED BY Maurizio Muscaritoli Sapienza University of Rome, Italy

REVIEWED BY

Simone Potje, Minas Gerais State University, Brazil Rridha Oueslati, University of Carthage, Tunisia

*CORRESPONDENCE Anton Franz Fliri anton.fliri@emergentsa.com

SPECIALTY SECTION This article was submitted to Clinical Nutrition, a section of the journal Frontiers in Nutrition

RECEIVED 07 March 2022 ACCEPTED 14 July 2022 PUBLISHED 15 August 2022

CITATIO

Fliri AF and Kajiji S (2022) Functional characterization of nutraceuticals using spectral clustering: Centrality of caveolae-mediated endocytosis for management of nitric oxide and vitamin D deficiencies and atherosclerosis. Front. Nutr. 9:885364 doi: 10.3389/fnut.2022.885364

COPYRIGHT

© 2022 Fliri and Kajiji. This is an open-access article distributed under the terms of the Creative Commons Attribution License (CC BY). The use, distribution or reproduction in other forums is permitted, provided the original author(s) and the copyright owner(s) are credited and that the original publication in this journal is cited, in accordance with accepted academic practice. No use, distribution or reproduction is permitted which does not comply with these terms.

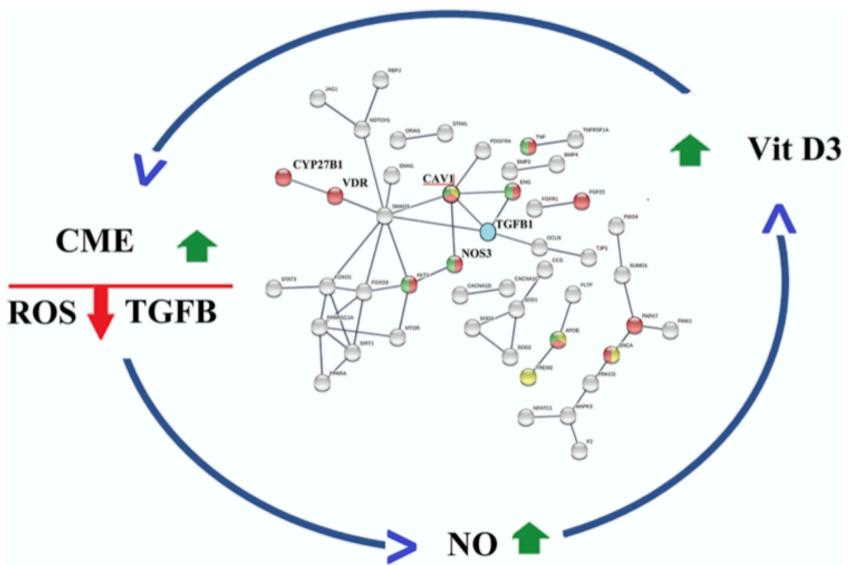
Functional characterization of nutraceuticals using spectral clustering: Centrality of caveolae-mediated endocytosis for management of nitric oxide and vitamin D deficiencies and atherosclerosis

Anton Franz Fliri* and Shama Kajiji

Emergent System Analytics LLC, Clinton, CT, United States

It is well recognized that redox imbalance, nitric oxide (NO), and vitam D deficiencies increase risk of cardiovascular, metabolic, and infection diseases. However, clinical studies assessing efficacy of NO and vitamin supplementation have failed to produce unambiguous efficacy outcome suggesting that the understanding of the pharmacologies involved incomplete. This raises the need for using systems pharmacology tools better understand cause-effect relationships at biological systems level We describe the use of spectral clustering methodology to analy. protein network interactions affected by a complex nutraceutical, Card Miracle (CM), that contains arginine, citrulline, vitamin D, and antioxidant This examination revealed that interactions between protein networ affected by these substances modulate functions of a network protein complexes regulating caveolae-mediated endocytosis (CME), TC beta activity, vitamin D efficacy and host defense systems. Identification of this regulatory scheme and the working of embedded reciproc feedback loops has significant implications for treatment of vitamin deficiencies, atherosclerosis, metabolic and infectious diseases such COVID-19.

FIGURE 4 Caveola mediated endocytosis (CME) modulates activities of a reciprocal feedback loops that finetunes ROS production, TGF beta activity, Nitric oxide levels O and Calcitriol production.





L224 S (43.2 oz)

GOD WINS: LOVE WINS

AIDS RESEARCH AND HUMAN RETROVIRUSES Volume 36, Number 7, 2020 Mary Ann Liebert, Inc. DOI: 10.1089/aid.2020.0095

COMMENTARY

Fake Science: XMRV, COVID-19, and the Toxic Legacy of Dr. Judy Mikovits

Stuart J.D. Neil¹ and Edward M. Campbell²

Abstract

One cannot spend >5 min on social media at the moment without finding a link to some conspiracy theory or other regarding the origin of SARS-CoV2, the coronavirus responsible for the COVID-19 pandemic. From the virus being deliberately released as a bioweapon to pharmaceutical companies blocking the trials of natural remedies to boost their dangerous drugs and vaccines, the Internet is rife with far-fetched rumors. And predictably, now that the first immunization trials have started, the antivaccine lobby has latched on to most of them. In the last week, the trailer for a new "bombshell documentary" Plandemic has been doing the rounds, gaining notoriety for being repeatedly removed from YouTube and Facebook. We usually would not pay much heed to such things, but for retrovirologists like us, the name associated with these claims is unfortunately too familiar: Dr. Judy Mikovits.

If my people, who are called by my name, will humble themselves, pray & seek my face & turn from their wicked ways, then I hear from heaven, and I will forgive their Sin and will heal their land

(2 Chronicles 7:14)





FEAR IS THE VIRUS, TRUTH IS THE CURE DITED AND COAUTHORED BY MIKKI WILLIS





EXPRESSION OF Synthetic model SYNCITIN IN COVID vaccines expected to result in female infertility and the Development of CANCER

Head of Pfizer Research: Covid Vaccine is Female Sterilization

Health & Money News / December 2, 2020 / News

The vaccine contains a spike protein (see image) called syncytin-1, vital for the formation of human placenta in women. If the vaccine works so that we form an immune response AGAINST the spike protein, we are also training the female body to attack syncytin-1, which could lead to infertility in women of an unspecified duration.



Syncytin expressed from HERV required for placenta formation in mammals part of the Spike Protein expected to make Antibodies

Pfizer filed for Emergency Approval, December 2020

- The vaccinations are expected to produce antibodies against spike proteins of SARS-CoV-2. However, spike proteins also contain syncytinhomologous proteins, which are essential for the formation of the placenta in mammals such as humans. It must be absolutely ruled out that a vaccine against SARS-CoV-2 could trigger an immune reaction against syncytin-1, as otherwise infertility of indefinite duration could result in vaccinated women.
- The mRNA vaccines from BioNTech/Pfizer contain polyethylene glycol (PEG). 70% of people develop antibodies against this substance - this means that many people can develop allergic, potentially fatal reactions to the vaccination.
- The much too short duration of the study does not allow a realistic estimation of the late effects.

Nevertheless, BioNTech/Pfizer apparently submitted an application for emergency approval on December 1, 2020



PRO CHOICE IS PROLIFE

An endogenous retroviral envelope syncytin and its cognate receptor identified in the viviparous placental Mabuya lizard

Guillaume Cornelis^{a,b,1,2}, Mathis Funk^{a,b,1}, Cécile Vernochet^{a,b}, Francisca Leal^{c,3}, Oscar Alejandro Tarazona^{c,4}, Guillaume Meurice^d, Odile Heidmann^{a,b}, Anne Dupressoir^{a,b}, Aurélien Miralles^e, Martha Patricia Ramirez-Pinilla^c, and Thierry Heidmann^{a,b,5}

^aUnité Physiologie et Pathologie Moléculaires des Rétrovirus Endogènes et Infectieux, CNRS UMR 9196, Gustave Roussy, Villejuif, F-94805, France; ^bUMF 9196, Université Paris-Sud, Orsay, F-91405, France; ^cLaboratorio de Biologia Reproductiva de Vertebrados, Escuela de Biologia, Universidad Industrial de Santander, 680002 Bucaramanga, Colombia; ^dPlateforme de Bioinformatique, INSERM US23/CNRS UMS3655, Gustave Roussy, Villejuif, F-94805, France; and eInstitut de Systématique, Evolution, Biodiversité, Muséum National d'Histoire Naturelle, CNRS UPMC EPHE, Sorbonne Universités, Paris, F-75005, France

Columbia, MO, and approved October 26, 2017 (received for review August 23, 2017

Significance

Retroviral envelope gene capture and exaptation for a placental function has been demonstrated in mammals. Remarkably, placental structures have also emerged on rare occasions in nonmammalian vertebrates, resulting in related modes of reproduction. The Mabuya lizard, which emerged 25 Mya, possesses a placenta closely related to that of mammals. Here, we identified a specific retroviral envelope gene capture that shows all the characteristic features of a bona fide mammalian syncytin, being conserved in *Mabuya* evolution, expressed in the placenta, and fusogenic. Together with the present identification of its cognate receptor, these results show that syncytin capture is not restricted to mammals and is likely to be a major driving force for placenta emergence.







2024 GOD WINS we are the medicine our love is our power



Dr Lee Merritt MD & I at the Restore Freedom Rally by FreedomLawSchool.org, finally met in person & realized we speak about the same thing from 2 different perspectives, exposing the genocide agenda. rumble.com/v2707t4-dr-jud.. #ExcessDeaths #truth #vaccinegenocide #Health #love



6:47 AM · Jan 26, 2023 · **44.4K** View

Judy A. Mikovits PhD @DrJudyAMikovits · 11m Here another solution from my presentation at ReAwaken America: DMG, to silence reactivated viruses! Behavior DMG: shop.therealdrjudy.com/behavior-balan... ProLeanGreen: shop.therealdrjudy.com/pro-lean-green... Recovery Bundle: shop.therealdrjudy.com/dr-j-s-recover...


@TheClayClark #truth #wednesdaythought #Health #news #COVID





MillionsAgainstMandates.org








Judy A. Mikovits PhD @DrJudyAMikovits · 7s ···· Recently on @TheClayClark ThriveTimeShow (Idaho Tour Sept 16-17 bit.ly/3NWBCfu) I asked Dr Robert Malone 5 questions, such as how many bioweapons have you been funded to develop? rumble.com/v1j2jgd-dr.-ju... #FoxNews #Pfizer #Truth #NIH #VaccineDeaths #CrimesAgainstHumanity

 \heartsuit

 Number With Strategies
 Strategies

17



ENDING TH PLANDEMIC ATLANTA GA 11/11/2023

Triple Feature with Filmmaker Mikki Willis, Dr. Judy Mikovits, Dr. Krishna Doniparthi and special guest Polly Tommey

> PLANDEMIC 2: INDOCTORN/ PLANDEMIC 3: THE GREAT AWAK



0

Godspeak Calvary Chapel 320 Via Las Brisas, Newbury Park, CA 91320 WEDNESDAY, MARCH 8, 2023 | 6PM-8PM



 \odot

extWaveLive.com







ENDING