

Goals

01

Understand a District Store Directors current process for filling out their Paysheet 02

Get general feedback regarding the look and feel of the new Director Paysheet application 03

Test the usability of the new app with tasks and questions



Key Findings



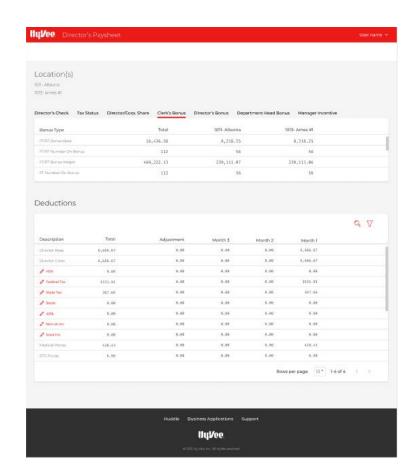
Directors all agree this app will save them time and make their process easier



Directors have already predetermined their adjustment numbers prior to filling out the paysheet, but having tax tables and calculators available is desirable.



Percentages are the most important information regarding employee bonus totals





What did they say about their current process?

Ol They feel rushed

They already know their adjustment numbers prior to the call



What did they say about the *new* look and feel?

Ol Looks good

02

This will save them time



Tasks

We gave each District Store Director a series of 4 simple tasks to accomplish as well as some follow up questions.



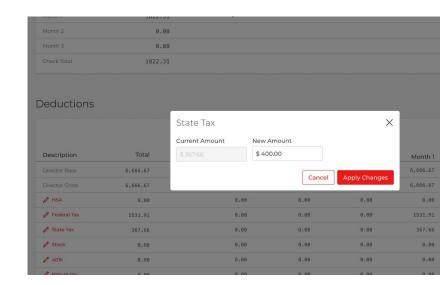
State Tax Adjustment

o 3/4 Directors were successful with no issues

One Director thought he could edit inline rather than clicking the edit link, but then later figured it out. It wasn't immediately obvious to him.

 All Directors would expect some sort of validation that the adjustment was made.

Either in the adjustment column, totals column, or in the modal





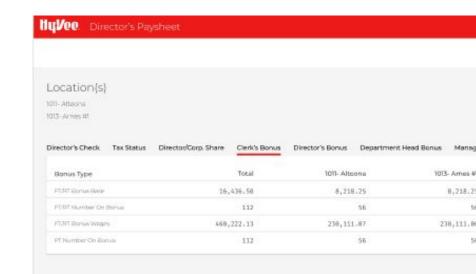
Locating Bonus Wage Info

o 2/4 Directors were successful with no issues

o 2/4 Directors had delayed success

One Director wanted to search by location by clicking the store location at the top of the screen, The other Director wanted to scroll down the page.

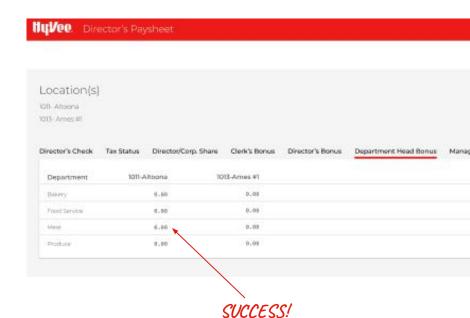
Both Directors didn't understand the tabs at first, but soon figured it out on their own.





Locating Dept. Head Bonus Info

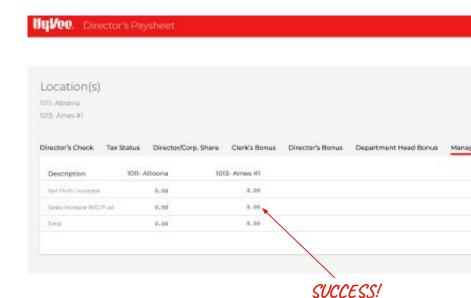
o 4/4 Directors were successful with no issues





Locating Manager Incentive Info

o 4/4 Directors were successful with no issues





Takeaways

- Tabs might not be obvious to all users, so an onboarding document will be valuable.
- Percentages are the most important info regarding bonuses. We may want to display that at the top of the table.
- All Directors have a basic idea of what their adjustments will be prior to filling the out the paysheet, but would like
 access to tax tables and calculators to add a level of confidence on their decisions.
- We may want to break out other totals by store as well (ie. Profit totals under Dir/Corp. Share tab).
- Directors think this new application will save a lot of time- should be able to accomplish in a few minutes.
- Directors think this application will make filling out their paysheet easier.
- There's no need for search or filter feature- Directors say they would scroll down in the Deductions table.

more Takeaways

- 2/4 Directors thought the Directors Gross and the Director's Base totals were fine where they are (located in the Deductions table)- One Director thought they should be located under Dir/Corp. Share tab.
- All Directors would expect some sort of submit button (located at bottom or top of UI, with a confirmation).
- An option to print is desired.
- Pre-populating certain fields was desirable by some of the Directors- Minimum requirements for Stock, 401k, etc.
- Maybe pre-populate Taxes based on standard deductions? (and let Directors adjust them from there?)
- Maybe show percentages for 401k, Stock, HSA?

Recommendations

Olisplay employee bonus percentages at the top of the Clerk's Bonus table.

04

Provide Directors access to tax tables and calculators.

02 minimu 401k).

Pre-populate fields that have a minimum requirement (ie. Stock, 401k).

05

Provide an onboarding document sent to Directors describing the various aspects and functionality of the UI.

03

Display percentages for Deductions like 401k, HSA, Stock, etc.

06

Remove search and filters from the Deductions table.



Questions?



Danny VasquezUI/UX Designer- Supplier & Employee Experience
dvasquez@hy-vee.com

Thanks!

