

Badge Workbook

For



If you'd like to enjoy some scouting activities at home, this booklet will give you ideas of badges that can be completed away from the Colony.

Choose the one(s) that interest you most and complete all of the requirements listed. There will be various ways to show us you have completed your badge, it could be:

- Sending photos to us or bringing them with you when we next meet
- Worksheets
- Short videos sent to a leader of you demonstrating a new skill

Badges are flexible, and if you can show you have completed badge requirements in your own way that's great!

Please choose to complete badges that you haven't already earned with us, as unfortunately we cannot award the same badge twice (with the exception of the Hobbies Activity Badge!).

If you have really enjoyed earning one of your activity badges, you can earn an "Activity Plus" badge. To do this we must agree on some requirements together for you to complete. This is available for any of your activity badges, not just the ones in this pack. Please let me know if this is something you'd like to do and we'll work together to get you going!

If you have any questions about completing a badge, or you're not sure about something, please ask your grown up to contact Otter either via email (otter116@btinternet.com) or WhatsApp message (07941 411024) or Badger either via email (sarah-jane50@hotmail.co.uk) or WhatsApp message (07557 389 969).



Book Reader Activity Badge

Requirements:

- 1. Design a cover for your favourite book and write a short review of the book to read to a leader, explaining what you like about the story.
- Read at least six books
- 3. Show a grown-up or tell your leader how you look after your books
- 4. Make a bookmark and explain what they're for.

- When designing your book cover, don't forget to add on information such as the title of the book, the author and the illustrator!
- For each book you read, you can draw a picture of your favourite character on the sheet provided and write the name of the book.
- Think about how you store your books and how you keep them looking their best
- A bookmark can be made from lots of things, like ribbon, card or paper. If its thin enough to fit between the pages of a book, it can be a bookmark!



Book Readers Log	
Name of Book:	Name of Book:
My favourite character was:	My favourite character was:
Name of Book:	Name of Book:
My favourite character was:	My favourite character was:
Name of Book:	Name of Book:
My favourite character was:	My favourite character was:



Cyclist Activity Badge

Requirements:

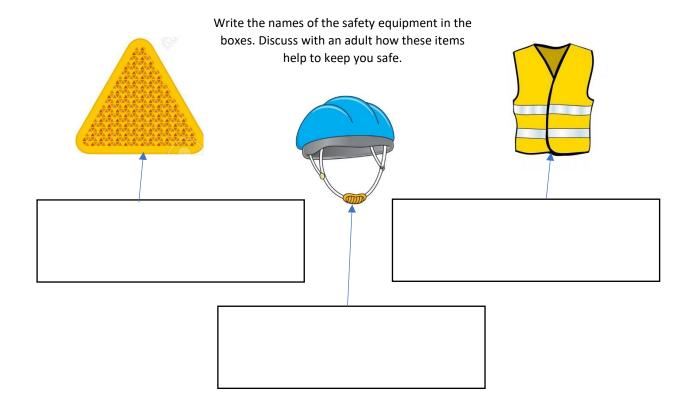
- 1. Find out why it's important to wear safety equipment
- 2. Show how to put on and wear a cycle helmet correctly
- 3. Show how to pump up a tyre
- 4. Go for a short ride in a safe place

- For the first requirement, you could complete the attached work sheet.

 Alternatively you can create your own collage of bike safety equipment and note why each item is important.
- Your grown up can send videos of you showing your bike skills to a leader or take photographs for you to bring to our next meeting or to send to a leader.



Cyclist Activity Badge Safety Sheet

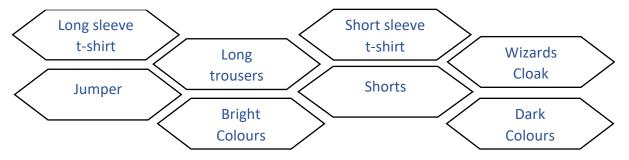


Colour in the correct answer:

Which shoes would be safest to wear whilst riding your bike?



What kind of clothing is safest (colour more than one answer)?






Animal Friend Activity Badge

Requirements:

- 1. Learn how to care for an animal, Find out what the animal needs. Learn about its habitat, space, exercise and sleeping area.
- 2. Help to take care of that animal for four weeks
- 3. Keep a note of how you have looked after the animal for the four weeks.
- 4. Tell others in your colony about the animal

- Even though there are lots of computer games and things that show you what its like to care for an animal, these won't count for the badge. You will need to learn to take care of a real, live animal.
- You can include looking after wild animals such as birds for this badge if you
 do not have a pet at home. Caring for them would include feeding them and
 looking after a bird bath for example.
- Keeping a note of how you have taken care of the animal could include takings photographs or writing short sentences. You can show us this at our next meeting or sending to a leader.





Collectors Activity Badge

Requirements:

- 1. Spend at least 6 weeks making a collection
- 2. Show your colony a sample of things from your collection
- 3. Tell others in your colony about your collection

- Build up your collection over 6 weeks (or longer), then choose some items to bring to Beavers.
- We would love to hear about what your collection is, why you collect them and what your favourite part from your collection is.
- Examples of collections:
 - Stickers or Cards
 - Items from nature such as shells or rocks
 - Awards from activities you've done such as badges or medals
 - Souvenirs from places you've visited such as postcards, magnets or keyrings





Hobbies Activity Badge

Requirements:

- 1. Choose a hobby to take part in for at least 6 weeks.
- 2. Show that you have stuck with your new hobby. Show that you know about your hobby and the skills you have learned.
- 3. Show and tell your colony or your leaders about your chosen hobby. Talk about what it is, why you enjoy it and what your favourite thing about it is.

- Your hobby could be anything from Karate to Dancing, Go Karting to Painting!
 It is an activity done regularly in your free time for enjoyment.
- Once you've decided what your hobby is, you should take part in it for at least 6 weeks.
- You can show us what you have learned with photographs (you could create a collage to present at Beavers!) or videos, or depending on your hobby, you could demonstrate to us what it is!







Cook Activity Badge

Requirements:

- 1. Find out what makes a balanced diet.
- 2. Find out about why being clean in the kitchen is important.
- 3. Learn about being safe in the kitchen.
- 4. Choose three dishes to prepare and cook.

- Draw the food pyramid and give some examples for each level.
- Create a poster explaining why you need to be clean in the kitchen.
- Look around your kitchen, write a list of 5 things that could hurt you and how to be safe.
- Cook three dishes and take photos-one must be savoury.





Builder Activity Badge

Requirements:

- 1. Design a model of something you would like to build. The design can be on paper or a computer.
- 2. Make a list of all the things you are going to need to build your idea.
- 3. Build your idea using the things you need. Your model could be made using building blocks, gears or recycled items such as toilet roll tubes or cardboard boxes.
- 4. Explain to your Lodge Leader, Explorer Scout Young Leader or Beaver Leader how long your build took to finish, if anything went wrong and what you would change if you built it again.

- Pick something to build e.g. a car think about and create a poster to show someone what your finished model will look like.
- Look around your house and find bits to use to create your model, write a list next to your design.
- Build your idea!
- Talk about your model with a grown up, explain how long your build took, if anything went wrong and what you would do differently if you did it again.





Creative Activity Badge

Requirements:

- Do a performance.
- Try a craft.
- Construct something.
- Use your imagination.
 - O You could do one of these:
 - draw a picture, or make a model or collage, of what the world might be like in 100 years.
 - create a cartoon character and write a short comic strip telling a simple story.
 - o create a superhero and tell others what superpowers they have.

Completing the badge:

Pick something for each requirement and take photos of you doing it.





Photographer Activity Badge

Requirements:

- 1. Show someone how you use a camera to take a good photograph..
- 2. Take at least 10 photographs yourself.
- 3. Tell someone why you like these photos or why you took them.
- 4. Make something using photos you have taken.

- You can use a digital camera, disposable camera or even borrow a mobile phone with a camera
- The photographs need to have been taken by you. They could all be taken with the same theme for example:
 - Outdoors
 - Your family
 - o Animals
 - Places you like to visit
- They could be 10 completely random photos taken just because you like them!
- Talk about your photos with a grown up, say why you took them and what you like about them.
- Make something with the photos you have taken. This could be a:
 - o Card
 - Poster
 - Calendar
 - Scrapbook
 - Slideshow



