







# TABLE OF CONTENTS

New & Discontinued Products6	Collections
Single Ped Tables8	Excellent Sellers22
Double Ped Tables9	Ordering Information
Leg Tables	Warranty23
Trestle Tables	Attention To Details24
Stationary Base Tables	Table Options25
Cabinet Base Tables	Information26
Benches	Self Store
Butterfly Tables 14-16	Locks30
Quickship Items	
TABLES	Brooklyn Single
Addison Single31	Brookville
Advance Single	Brookville Pub
Albany32	Burlington Single
Arts & Crafts	Cambridge
Arts & Crafts Cabinet	Canterbury Leg
Arts & Crafts Pub	Carson Single49
Arts & Crafts Trestle	Chancellor Double50
Barrington Double	Chancellor Single51
Barrington Single35	Chesapeake Trestle51
Bassett Cabinet	Cheyenne Leg
Baytown Double	Colebrook53
Baytown Single	Columbus Trestle55
Berkshire	Dallas Trestle
Brady Leg40	Dayton Leg56
Bridgeport	Denver Leg57
Broadway Leg	Dover Leg59

# TABLE OF CONTENTS (continued)

Dutch Double 60	Lexington Leg Pub	84
Easton Single 60	Lexington Single	86
El Dorado Trestle	Lexington Cabinet	86
El Paso Trestle	Lexington Trestle	88
Ethan64	Lifestyle Trestle	89
Fremont Trestle 64	Madison Pub	90
Fulton Trestle	Mankato Trestle	90
Galena Trestle	Mansfield	91
Granby 67	Mason Single	92
Hampton	McCoy	93
Hampton Leg69	McKenzie	94
Harrison Double69	Mission Leg	94
Harrison Single70	Mission Trestle	95
Hartford Trestle71	Naperville Trestle	96
Harvest Leg	Nashville Trestle	96
Heidi Cabinet	Newbury	97
Heidi Leg	Olde Century Mission	99
Imperial Single	Orewood Trestle	100
Imperial Double	Oxford Double	100
Imperial Single Pub	Pagosa Trestle	102
Jamestown	Paris Trestle	103
Kingsbury Mission Trestle	Preston Double	104
Kingsley Single79	Preston Single	104
Knoxville Trestle80	Ravena Trestle	105
Lamesa Trestle80	Reno Trestle	106
Laporte Trestle	Richland Trestle	107
Laredo Trestle 82	Ridgecrest	108
Laurie's	Ridgewood	108
Lexington Leg	Rio Vista Trestle	109

# TABLE OF CONTENTS (continued)

Colebrook Bench......54

El Dorado Bench . . . . . . . . . . . . . . . . 62

El Paso Bench . . . . . . . . . . . . . . . . . . 62

IADLE OF CONTENTS (continued)		
Santa Fe Leg111	Traditional Leg118	
Saratoga Trestle	Traditional Pub118	
Saratoga Single	Traditional Scallop	
Savannah Single113	Traditional Single	
Sheridan Trestle114	Tulsa Cabinet	
Sierra	Vancouver Trestle	
Stanwood	Wellington Trestle	
Timber Ridge	Westin123	
Traditional Daylela	Varior Tractle	
Traditional Double	Xavier Trestle124	
Traditional Double	Xavier Trestie124	
Traditional Double	Xavier Trestie124	
BENCHES	Xavier Trestie	
	Laredo Bench	
BENCHES		
BENCHES Arts & Crafts Bench	Laredo Bench83	
BENCHES Arts & Crafts Bench	Laredo Bench	
BENCHES Arts & Crafts Bench	Laredo Bench	


# NEW PRODUCTS FOR 2022





Mankato Trestle Pagosa Trestle

### DISCONTINUED PRODUCTS





Liberty Trestle



Lynchburg Bench



Lynchburg Trestle



Manchester Trestle



Marbarry Double



Reno Cabinet



Ventura Trestle



Vintage Leg



Wethersfield Single

# WOOD & HUMIDITY

The photos below are examples of what can happen to a table with humidity changes. This is not a defect, it is the result of natural movement in wood. Please see page 23 for more information regarding wood movement.



The photo above is the result of too low humidity, creating a gap at the ends of the joints. If the humidity is too high, the table will gap at the center of the joints.



# SINGLE PEDESTAL TABLES











































# DOUBLE PEDESTAL TABLES



Barrington Double



Baytown Double



Chancellor Double



Dutch Double



Harrison Double



Oxford Double



Preston Double



Traditional Double




Traditional Scallop



## LEG TABLES



### TRESTLE TABLES



# STATIONARY BASE TABLES

















# CABINET BASE TABLES



Arts & Crafts Cabinet



Bassett Cabinet



Heidi Cabinet





Tulsa Cabinet

## **BENCHES**



### BUTTERFLY LEAF TABLES

#### **LEG TABLES**

- For pricing on butterfly leaf tables, see page 4 of price list
- Leg tables available with only one 18" butterfly leaf
- 42" is minimum width for butterfly leaf table
- Butterfly leaf tables are not available in custom widths
- Maximum leaf width is 18"



#### **CABINET BASE TABLES**

- Cabinet base tables are standard with 1–18" butterfly leaf
- Cabinet base tables are not available with 2 butterfly leaves



Arts & Crafts Cabinet



Bassett Cabinet



Heidi Cabinet



Lexington Cabinet

### BUTTERFLY LEAF TABLES

#### TRESTLE TABLES

- For pricing on butterfly leaf tables, see page 4 of price list
- See page 24 for close-up view of a Butterfly Table
- 42" x 60" & 48" x 60" 1–18" butterfly leaf only due to short base
- 42" x 66", 42" x 72", 48" x 66", & 48" x 72" available with one or two 18" butterfly leaves
- 42" is minimum width for butterfly leaf table
- Butterfly leaf tables are not available in custom widths
- Maximum leaf width is 18"




15

### BUTTERFLY LEAF TABLES

#### SINGLE PEDESTAL TABLES

- For pricing on butterfly leaf tables, see page 4 of price list
- Single pedestal tables available with only one 18" butterfly leaf
- Only available in 48" and 54" round
- Not available in custom sizes
- Only available in 18" leaf
- Only available with 1" thick top
- Leaf skirts not available



Savannah Single



Ridgewood



16

### QUICKSHIP ITEMS

- These items are available in Quickship
- NOTE: the available size, species, etc. for Quickship is noted in the pricelist
- We reserve the right to remove any item from the Quickship program without prior written notice





Baytown Single



Burlington Single



Cheyenne Leg



Denver Leg



Dover Leg



ElPaso Bench



ElPaso Trestle



Galena Trestle



Imperial Single



Lexington Leg



Lexington Single



Newbury Leg



Sheridan Trestle



Xavier Bench



Xavier Trestle



## COLLECTIONS



Baytown Double - Pg. 37



Berkshire - Pg. 39



Burlington Single - Pg. 46



Chancellor Double - Pg. 50



Baytown Single - Pg. 38



Bridgeport - Pg. 42



Canterbury Leg - Pg. 48



Colebrook - Pg. 53

# COLLECTIONS



Columbus Trestle - Pg. 55



Denver Leg - Pg. 57



Dover Leg - Pg. 59



El Dorado Trestle - Pg. 61



El Paso Trestle - Pg. 63



Galena Trestle - Pg. 66



Heidi Cabinet - Pg. 73



Heidi Leg - Pg. 74

## COLLECTIONS



Imperial Double - Pg. 76



Laredo Trestle - Pg. 82



Lexington Single - Pg. 87



Orewood Trestle - Pg. 101



Kingsley Single - Pg. 79



Lexington Leg - Pg. 85



Newbury - Pg. 97



Reno Trestle - Pg. 106

# LECTIONS



Rio Vista Trestle - Pg. 109



Santa Fe Leg - Pg. 111



Saratoga Trestle - Pg. 112



Sheridan Trestle - Pg. 114



Tulsa Cabinet - Pg. 120




Wellington Trestle - Pg. 122



Xavier Trestle - Pg. 124



# **EXCELLENT SELLERS**



#### THE NATURE OF WOOD

Wood is a product of nature and therefore acts in ways beyond human control. All hardwood has variation in its color and grain. These wood characteristics will put their own unique touch to each piece of solid wood furniture. Even though we go through the same building process, no two pieces will be exactly the same. Wood color can vary a lot depending on stain selection.

Most hardwoods are open grained, causing solid wood furniture to expand and contract with changes in temperature and humidity, even after protective finishes have been applied. These temperature changes may cause the wood to crack or have surface checks. This is not abnormal and these are not considered as flaws, but rather

nature's "beauty marks" which make each piece manufactured at West Point Woodworking a truly unique piece of furniture.

Indoor humidity should be kept in the 35-40% range to minimize these effects. Solid wood should be kept away from direct sources of heating and cooling and should not be stored in attics or basements. Direct sunlight and fluorescent fixtures that contain ultraviolet rays can cause chemical changes in wood and finish and therefore should be avoided.

When cared for properly your solid wood furniture will become a piece of timeless beauty, one that will be treasured for generations.

#### ORDERING INFORMATION

To avoid delays in production and unnecessary phone calls, please provide the following information on all table orders.

- 1. QUANTITY
- 2. STYLE
- 3. SIZE
- 4. LEAVES: with skirts or without skirts
- 5. SHAPE OF TOP: if options are available
- 6. EDGE STYLE: if the shape of top or edge is not specified, we will proceed with the standard specs for that style
- 7. BASE STYLE: single pedestal, double pedestal, leq
- 8. FEET STYLE: if options are available
- 9. SELF STORE: if available
- 10. WOOD SPECIE
- 11. STAIN COLOR: if available at time of order
- 12. YOUR PURCHASE ORDER NUMBER
- 13. CUSTOMER NAME
- 14. YOUR FINISHER...so we know where to ship your tables!

Thank You!

#### WARRANTY POLICY

At West Point Woodworking we are pleased that you have chosen to invest in hardwood furniture. Our tables are built entirely out of hardwoods from the top to bottom. You will not find any particle board or veneers, with the exception of some parts of the cabinet base. We use some plywood in places where it would not be practical to use solid hardwoods due to expansion and contraction of solid wood. We offer a two year warranty on workmanship, materials, and construction methods. If a defect is found in the first two years of when the table was built, and the table has not been abused or improperly cared for, we will repair the table at no cost. If the table has been damaged due to improper care we can still repair the table and will do so at a reasonable fee (usually \$60 or less depending on damage).

Always keep in mind that wood is a natural product and can expand or contract under certain humidity conditions. When the humidity is too high (above 50%) you may see some gaps between the leaves toward the center of the table. If the humidity level drops below 35% you may notice a little gap between the leaves towards the outer edge of the leaves. Most of the time this is nothing to be alarmed about and you may see the table go through this as the seasons change, especially if the house is not humidity controlled. If there is enough expansion or contraction in the table top to actually cause the wood to split, we will repair the table in the first two years unless it was improperly cared for. Finishing and shipping back and forth for repairs is not included in the warranty. If the table splits after two years from the manufacturing date, there will be a minimum charge of \$35 to repair the table and send it to the finish shop. Finishing cost will have to be negotiated between the retail store and the finisher.

### ATTENTION TO DETAILS

West Point Woodworking pays attention to special details. Quality and details are important to us. Quality standards are established to ensure trouble free service. Each table is made-to-order and our craftsmen will follow your specifications from start to finish.



Each table is assigned a serial number for tracking purposes should any questions or problems arise.



V-grooved corner block assembly and two bolt leg attachments are part of the quality construction of our tables.



Quarter Sawn is created by using a different sawing technique to expose the different grains in the wood bringing out the flakes that remind us of family heirlooms.



Self-storing tables are designed to conveniently store extra leaves. Quality gear slides are used to help you open your table easily.



Butterfly leaf table option. See pages 14 and 15 for available styles.

### **OPTIONS**

#### **TABLE EDGE DESIGNS**







Bevel



Ogee



Mission (1/8" Roundover)



Waterfall

#### **TABLE TOP OPTIONS**

Leg Tables = 4" Sq. Round Pedestal or Trestle = 8" Sq. Round

SQUARE ROUND Leg Tables = 4" Clip Pedestal or Trestle = 4", 6" or 8" Clip Corner

CLIPPED CORNERS

Not Available on Leg Tables SCALLOP, OVAL OR ROUND C

OCTAGON

Not Available on Leg Tables

OVAL

RECTANGLE

Not Available on Leg Tables

BANQUET

BOW END

ROUND

BOAT

### INFORMATION

#### **INTERNET POLICY**

We require a minimum markup on the **West Point Finished Wholesale price list**. Please see our pricelist for more details.

We firmly believe that the products we are building are far superior to many of the imports and other cheap lines of furniture that are on the market today, and by selling at too low price devalues this level of craftsmanship. We are pleased that you have chosen to represent our 100% American made products and ask that you promote these products with confidence and truly believe in the product and sell it for what it is worth.

Steve Raber Owner



#### CARE OF SOLID WOOD TABLES

If cared for properly your solid hardwood table can give you a lifetime of service and beauty. Here are several care tips that will enhance your solid hardwood table investment:

- Place your table away from radiators, fireplaces, and heating ducts.
- Position table out of direct sunlight or adjust blinds to avoid hour after hour of direct sunlight.
- Control humidity to 40%–45%. In winter use a humidifier, in summer use a dehumidifier or air conditioner.
- Use coasters with non-scratching bottoms.
- Use padding under all sharp, hot, or cold objects.
- Store table leaves in close proximity to table or in the same humidity, avoid storing leaves in damp basements where the leaves may swell.
- Avoid using nail polish remover, alcohol, and other solvents near or on table.

#### **ROUTINE CLEANING AND CARE**

DUST CAREFULLY with a soft cloth, following the grain pattern of the wood. Use an old T-shirt, baby diaper or cheesecloth that has been laundered to remove the sizing.

DUST OFTEN to remove everyday abrasive particles from wood surfaces.

CONSIDER CLEANING with a mild nonalkaline soap and water. Use the suds in a damp sponge or cloth, but be sure to pre-test the solution on an out-of-sight section to make sure it doesn't damage the finish. Dry immediately with a soft cloth and buff lightly, following the grain.

DON'T WAX or use any polish that contains any silicones! Catalyzed heat and moisture resistant finishes don't need additional polish, but if you want to use a polish we recommend Guardsman Furniture Polish.

#### **REAL OR IMITATION?**

Not sure if you're buying solid hardwood or a chip imitation? A check point is the glue joints. Put your finger on a glue joint and trace it along the top of the surface, over the edge, and to the underside. If the line disappears its probably an imitation. Solid hardwood joints on the other hand can be traced across the top, the side and the underside.

### SELF STORE

Please refer to price list first to see if any specific self-store rules apply to that table style. If no additional info is listed, you may use this page as a general guide. Please note that custom sizes and changing the top shape can affect self-store capabilities. Tops must be 12" longer than width in order to self-store. In an effort to clear up some confusion that can go with self storing tables, we are providing a general list of table sizes, shape and styles where self storing works or does not work. Always keep in mind when you are selling a table and self storing is requested, there are two major factors in self storing:

- 1) pedestal or trestle base mounting plate size and spacing
- 2) the length of the table slide required to accommodate the amount of leaves needed for the table.

Here is one example of a very common size table that gets ordered self store, but it cannot self store four leaves: 42" x 66" OVAL, 4 leaves. Most people have a tendency to think that the three leaf version can self store all three of the leaves, so it shouldn't be a problem to store four leaves on a four leaf table, however this does not work because for a four leaf table, our slide is 12" longer than on a three leaf table, which forces us to move the slides closer together so they fit between the table skirts. Then there is not enough space between the slides to store more than two leaves.

#### **GENERAL INFORMATION**

### TRESTLE TABLES WITH RECTANGLE OR BOW END TOPS

- 42" x 60" stores up to 4 leaves, ALL unskirted
- 42" x 66" and 42" x 72" stores up to 4 leaves, 2 with skirts, 2 without
- 48" x 60" stores up to 4 leaves, 2 with skirts, 2 without
- 48" x 66" and 48" x 72" stores up to 4 leaves, ALL unskirted

#### TRESTLE TABLES WITH BOAT SHAPE TOPS

- 42" x 60" 1, 2, 3 and 4 leaf tables can only self store 2 leaves BOTH without skirts
- 42" x 66" and 42" x 72"-1, 2, 3 and 4 leaf tables can only self store 2 leaves, 1 with skirt, 1 without. If a 2, 3, or 4 leaf table is ordered with self store, the last leaf will be unskirted.
- 48" x 60" stores up to 4 leaves, 2 with skirt, 2 without
- 48" x 66" and 48" x 72" stores up to 4 leaves, ALL unskirted

#### DOUBLE PEDESTAL TABLES WITH RECTANGLE, BOW END, AND SQUARE ROUND TOPS

■ Any 42" or 48" wide table can self store up to 4 leaves, 2 with skirt, 2 without.

\*\*NOTE: SQUARE OR ROUND TABLES CANNOT SELF STORE ANY LEAVES!

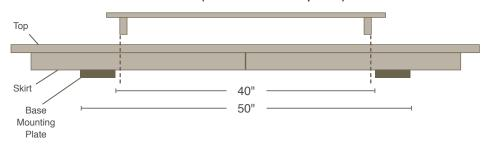
### DOUBLE PEDESTAL TABLES WITH OVAL AND BANQUET TOPS

- 42" x 54" stores up to 2 leaves, 1 with skirt, 1 without
- 48" x 54"–48"w leaf does not fit inside of a 54" long oval top
- 42" x 60" 1, 2 and 3 leaf oval tables store 2 leaves. 1 with skirt. 1 without
- 42" x 60" 1, 2 and 3 leaf banquet tables store 2 skirted leaves
- 42" x 60" 4 leaf table cannot store any leaves
- 42" x 66" 1, 2 and 3 leaf tables store up to 3 leaves, 2 with skirts, 1 without
- 42" x 66" 4 leaf table can store 2 leaves, 1 with skirt and 1 without.
- 42" x 72" 1, 2 and 3 leaf tables store up to 3 leaves, 2 with skirts, 1 without
- 42" x 72" 4 leaf oval table can only store 2 leaves. 1 with skirt. 1 without
- 42" x 72" 4 leaf banquet table can store up to 4 leaves, 2 with skirts, 2 without
- 48" x 60" 1, 2, and 3 leaf tables can only store 2 leaves, 1 with skirt, 1 without
- 48" x 60" 4 leaf table cannot store any leaves
- 48" x 66" 1, 2, and 3 leaf tables store up to 3 leaves, 2 with skirts, 1 without
- 48"x 66" 4 leaf table can only store 2 leaves, 1 with skirt, 1 without
- 48" x 72" self stores up to 4 leaves, 2 with skirts. 2 without

### SELF STORE

#### TRESTLE TABLES

#### 42" Leaf (Skirts fit between plates)

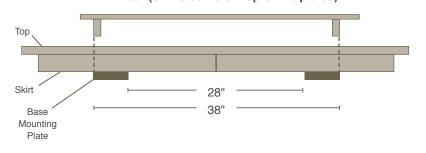


#### SIDE VIEW OF:

42" x 66" and 42" x 72" Trestle Table

■ Can store up to 4 leaves, 2 with skirt, 2 without

#### 42" Leaf (Skirts come on top of the plates)

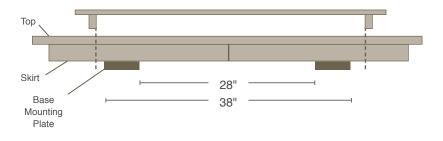


#### SIDE VIEW OF:

42" x 60" Trestle Table

■ Can store up to 4 leaves, ALL unskirted

#### 48" Leaf (Skirts go on the outside of the plates)




#### SIDE VIEW OF:

48" x 60" Trestle Table

■ Can store up to 4 leaves, 2 with skirt, 2 without

#### 48" Leaf (Skirts come on top of the plates)



#### SIDE VIEW OF:

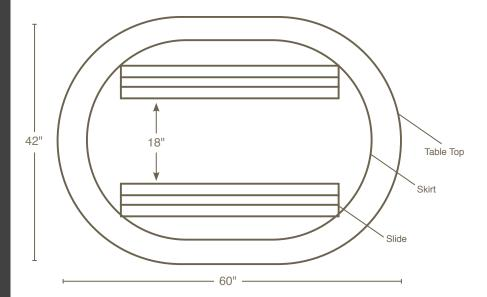
48" x 66" and 48" x 72" Trestle Table

■ Can store up to 4 leaves, ALL unskirted

### SELF STORE

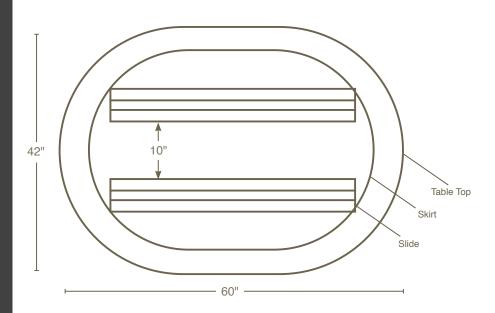
Here are two examples of oval tables that can or cannot self store.

#### **BOTTOM VIEW OF TABLE:**



42" X 60" - 3 LEAVES.

Only 1 leaf fits between the slides, so table can only store 2 leaves. 1 leaf on top of the other, 1 with skirt, 1 without.



#### 42" X 60" -4 LEAVES.

Tables slide is 50" long and the table is only 60" long and with the oval shape it pushes the slides in so that there is only 10" max between the slides, therefore this table CANNOT store any of the 4 leaves.

The drawings above hold true for 42" x 66" 3 and 4 leaf tables as far as the length of the slides, however a 42" x 66" 3 leaf double pedestal table has enough space between the slide to store 2 leaves side by side and 1 on top, 2 with skirts, 1 without.

When a 4 leaf slide is used on a 42" x 66" 4 leaf table the slides have to be moved in because of the oval shape which then will only allow 18"

between the slides, therefore this table can only store 2 leaves, 1 with skirt, 1 without. The 2 leaves that cannot store will be skirted.

There are more examples that could be shown here, but we hope our efforts to list the basic "rules" of self storing will help our dealers and their customers to understand why some tables self store leaves and others do not.

#### **LOCKS**

Leverlocks: All tables are standard with a leverlock in the center of the table, however ANY table that is ordered with the self store feature will not have a leverlock unless it is special ordered. The lock is removed so that the "catch" part of the lock does not scratch the leaves as they are being put in the self store position.

Leaf Locks: We use a spring lock. These locks are user friendly and adjust well to any movement that will occur naturally with wood products.

Not standard.

PLEASE NOTE: If self storing and leaf locks are options that your customer is requesting, we highly recommend that they decide which of the 2 options is the most important to them. On certain models of tables, the locks will be right on the plate which takes away space to store 2 leaves on top of each other. As a manufacturer of tables we do not recommend any type of leaf lock, as it is just another piece of hardware that can scratch your beautiful hardwood table.

#### **RUSTIC WOODS**

When ordering Rustic Wood tables, please be aware that these tables come standard with filled knots on the table top. We make no guarantees of the size, quantity, or type of knots that a table has. If you want open knots, please specify.



Small Open Knot



Small Knot with Black Epoxy



Large Open Knot



Medium Open Knot



Medium Knot with Black Epoxy



Live Edge Tops will have Filled Knots

### ADDISON SINGLE

- 1" Round or Oval top with Mission edge is standard
- Base standard as shown (with levelers)
- Available in Oak, Cherry, Quarter Sawn White Oak & Brown Maple
- Shown in QSWO with FC-42633 Manchester stain (Note: Actual color may vary from picture)

### AVAILABLE SIZES:

☐ 30" x 42" Oval

☐ 36" x 36" Round

Up to 2-10" Leaves



### ADVANCE SINGLE

- 1" Round or Oval top with Mission edge is standard
- Base standard as shown (with levelers)
- Available in Oak, Cherry, Quarter Sawn White Oak & Brown Maple
- Shown in Oak with FC-9018 Lite Asbury stain (Note: Actual color may vary from picture)

### AVAILABLE SIZES:

☐ 30" x 42" Oval

☐ 36" x 36" Round

Up to 2-10" Leaves



### **ALBANY**

- 1" round top is standard
- Ogee edge is standard
- Base standard as shown with levelers
- Available in Oak, Cherry, Quarter Sawn White Oak & Brown Maple
- 42" round not recommended due to base size

#### **AVAILABLE** SIZES:

- ☐ 48" x 48" Round
- ☐ 54" x 54" Round
- ☐ 60" x 60" Round

Up to 2-12" Leaves or 1-18" Butterfly Leaf (BF N/A on 60x60)



# ARTS & CRAFTS

- 1" round top is standard
- Bevel edge is standard
- Levelers standard
- Available in Oak, Cherry, Quarter Sawn White Oak & Brown Maple
- Shown with optional Lazy Susan



### ARTS & CRAFTS CABINET

- 1" bow end top is standard
- Bevel edge is standard
- Standard with 1–18" Butterfly leaf
- Available in Oak, Cherry, Quarter Sawn White Oak & Brown Maple
- Cabinet base is 26½" w x 24" d
- 36" high is standard. Also available in 30" & 42" h (30" h only has 2 drawers)
- D925-BL Hardware is standard







### ARTS & CRAFTS PUB

- 1" round top is standard
- Bevel edge is standard
- Levelers standard
- Available in Oak, Cherry, Quarter Sawn White Oak & Brown Maple

### AVAILABLE SIZES:

- ☐ 48" x 48" Round
- ☐ 54" x 54" Round
- ☐ 60" x 60" Round

Up to 2-12" Leaves or 1-18" Butterfly Leaf (BF N/A on 60x60)



### ARTS & CRAFTS TRESTLE

- 1" top with Bevel edge is standard
- Banquet style top standard–also available in rectangle top (please specify)
- Trestle base 26" wide
- Available in Oak, Cherry, Quarter Sawn White Oak & Brown Maple



### ARTS & CRAFTS BENCH

- 1" top with Mission edge
- 18" high
- Leaf storage box to store all 4 leaves
- Available in Oak, Cherry, Quarter Sawn White Oak & Brown Maple

### AVAILABLE SIZES:

- ☐ 12 ½" x 48"
- ☐ 12 ½" x 60"
- ☐ 12 ½" x 72"

Solid Top or

up to 4-12" Leaves



## BARRINGTON DOUBLE

- 1¼" rectangle top with 1" radius corner & Mission edge
- Base standard as shown (has levelers)
- Available in Oak, Cherry, Brown Maple & Quarter Sawn White Oak





### BARRINGTON SINGLE

- 1¼" round top with Mission edge
- Base standard as shown (has levelers)
- 42" Round not recommended due to base size
- Available in Oak, Cherry, Brown Maple & Quarter Sawn White Oak

#### **AVAILABLE** SIZES:

- ☐ 48" x 48" Round
- ☐ 54" x 54" Round
- ☐ 60" x 60" Round

Up to 2-12" Leaves



### BASSETT CABINET

- 1" top with 6" clip corner and Mission edge
- Standard with 1–18" Butterfly leaf
- Available in Oak, Cherry, Quarter Sawn White Oak & Brown Maple
- Cabinet base is 26" w x 24" d (No options on cabinet size)
- 36" high is standard. Also available in 30" & 42" h (30" h has no drawer)
- 1586-ORB hardware is standard







## BAYTOWN DOUBLE

- 1" bow end top is standard
- Waterfall edge standard
- 2½" straight skirt
- Base standard as shown with levelers
- Available in Oak, Cherry, Quarter Sawn White Oak & Brown Maple



Shown in Brown Maple with FC-42000 Almond stain.
Shown with Artisan Curry Chairs
(Note: Actual color may vary from picture)



## **BAYTOWN SINGLE**

- 1" round top with Waterfall edge is standard
- Also available in oval top
- Base standard as shown with levelers
- Available in Oak, Cherry, Quarter Sawn White Oak & Brown Maple

#### **AVAILABLE** SIZES:

- ☐ 42" x 42" Round
- ☐ 48" x 48" Round
- ☐ 54" x 54" Round
- Up to 2-12" Leaves,
- or 1-18" Butterfly Leaf (BF N/A on 42x42)
- ☐ 36" x 48" Oval
- ☐ 42" x 54" Oval
- Up to 2 Leaves (BF N/A)



Shown in Brown Maple with FC-48015 Sandstone stain.



## BERKSHIRE

- 1¼" thick smooth top with Mission edge and 1" corner radius is standard
- 4½" leg standard as shown, optional reeded leg
- 3½" straight skirt
- Available in Oak, Cherry, Quarter Sawn White Oak & Brown Maple
- Recommended chair: Berkshire from Artisan Chairs





## **BRADY LEG**

- 1" round top with Mission edge is standard
- Legs standard as shown (no options)
- Available in Oak, Cherry, Quarter Sawn White Oak & Brown Maple

■ Not available in pub height

# AVAILABLE SIZES:

- ☐ 42" x 42" Round
- ☐ 48" x 48" Round
- ☐ 54" x 54" Round

Up to 2-12" Leaves





#### BRIDGEPORT

- 1" rectangle top with reverse Chamfer edge is standard
- 3" skirt with Chamfer edge on bottom of skirt
- No gap cover (not available)
- Base standard as shown with levelers
- Available in Oak, Cherry, Quarter Sawn White Oak & Brown Maple



## BRIDGEPORT BENCH

- 1" top with Mission edge
- 18" high
- Leaf storage box to store all 4 leaves
- Available in Oak, Cherry, Quarter Sawn White Oak & Brown Maple





## BROADWAY LEG

- 1" bow end top with Mission edge is standard
- 3½" skirt standard as shown
- Curved legs standard as shown
- Available in Oak, Cherry, Quarter Sawn White Oak & Brown Maple
- Shown in Brown Maple with Golden Brown Stain (Note: Actual color may vary from picture)



#### BROADWAY BENCH

- 1" bow end top with Mission edge
- 18" high

**AVAILABLE** SIZES: ☐ 42" x 60" ☐ 42" x 66" 42" x 72" ☐ 48" x 60" ☐ 48" x 66" ☐ 48" x 72"

- Leaf storage box to store all 4 leaves
- Available in Oak, Cherry, Quarter Sawn White Oak & Brown Maple



## **BROOKLYN SINGLE**

- 1¼" round top with Mission edge is standard
- Black powder coated metal base (with levelers)
- Available in Oak, Cherry, Quarter Sawn White Oak & Brown Maple
- Shown in Rustic Walnut with Natural Finish (Note: Actual color may vary from picture)

## AVAILABLE SIZES:

- ☐ 42" x 42" Round
- ☐ 48" x 48" Round
- ☐ 54" x 54" Round

Up to 2-12" Leaves



#### **BROOKVILLE**

- 1" round top with Bevel edge standard
- Base standard as shown with levelers
- Available in Oak, Cherry, Quarter Sawn White Oak & Brown Maple
- Recommended chair: Brookville from Artisan Chairs
- Shown in 30" height

## AVAILABLE SIZES:

- ☐ 48" x 48" Round
- ☐ 54" x 54" Round
- ☐ 60" x 60" Round Up to 2-12" Leaves

or 1-18" Butterfly Leaf (BF N/A on 60x60)

☐ 72" x 72" Round Round Solid Top Only



## **BROOKVILLE PUB**

- 1" round top with Bevel edge standard
- Base standard as shown with levelers
- Available in Oak, Cherry, Quarter Sawn White Oak & Brown Maple
- Shown in 36" height



#### **AVAILABLE** SIZES:

- ☐ 48" x 48" Round
- ☐ 54" x 54" Round
- ☐ 60" x 60" Round

Up to 2-12" Leaves or 1-18" Butterfly Leaf (BF N/A on 60x60)

## **BURLINGTON SINGLE**

- 1¼" round top with Waterfall edge is standard
- 13" pedestal standard with 48" & 54" top, 15" pedestal standard with 60" & 72" top
- Base standard as shown with levelers
- Available in Oak, Cherry, Quarter Sawn White Oak & Brown Maple
- 42" round not available due to base size
- Recommended chair: Ramsey from FN Chairs
- Shown in Brown Maple with Golden Brown stain (Note: Actual color may vary from picture)

#### **AVAILABLE** SIZES:

- ☐ 48" x 48" Round
- ☐ 54" x 54" Round
- ☐ 60" x 60" Round Up to 2-12" Leaves
- ☐ 72" x 72" Round Round Solid Top Only





## CAMBRIDGE

- 1" rectangle top with Mission edge is standard
- 2½" straight skirt
- Base standard as shown with levelers
- Available in Oak, Cherry, Quarter Sawn White Oak & Brown Maple



## CAMBRIDGE BENCH

- 1" top with Mission edge
- 18" high
- Leaf storage box to store all 4 leaves
- Available in Oak, Cherry, Quarter Sawn White Oak & Brown Maple

#### **AVAILABLE** SIZES:

- ☐ 12 ½" x 48"
- ☐ 12 ½" x 60"
- ☐ 12 ½" x 72"

Solid Top or

up to 4-12" Leaves



## CANTERBURY LEG

- 1" Canterbury top with Waterfall edge is standard
- 3½" arched skirt
- Legs standard as shown
- Available in Oak, Cherry, Quarter Sawn White Oak & Brown Maple
- Recommended chair: Canterbury from Artisan Chairs





## CANTERBURY BENCH

- 1" Bow End top with Waterfall edge is standard
- 18" high
- Leaf storage box to store all 4 leaves
- Available in Oak, Cherry, Quarter Sawn White Oak & Brown Maple
- Shown in Brown Maple with FC 9018 Lite Asbury top & FC 230 Onyx base (Note: Actual color may vary from picture)



#### CARSON SINGLE

- 1" Round top with Mission edge is standard
- Base standard as shown with levelers
- Available in Oak, Cherry, Quarter Sawn White Oak & Brown Maple
- Shown in Brown Maple with Med-Dis. FC-14620 Lite Asbury finish



## CHANCELLOR DOUBLE

- 1" banquet top with Bevel edge is standard
- Base standard as shown with levelers
- Available in Oak, Cherry, Quarter Sawn White Oak & Brown Maple





## CHANCELLOR SINGLE

- 1" round top with Bevel edge is standard
- Base standard as shown with levelers
- Available in Oak, Cherry, Quarter Sawn White Oak & Brown Maple

#### **AVAILABLE** SIZES:

- ☐ 42" x 42" Round
- ☐ 48" x 48" Round
- ☐ 54" x 54" Round

Up to 2-12" Leaves or 1-18" Butterfly Leaf (BF N/A on 42x42)



## CHESAPEAKE TRESTLE

- 1" Rectangle top with Mission edge is standard Shown in Brown Maple with FC-40592
- Base standard as shown (with levelers)
- Available in Oak, Cherry, Quarter Sawn White Oak & Brown Maple
- Earthtone top & FP-5155 Country White base (Note: Actual color may vary from picture)



#### CHESAPEAKE BENCH

- 1" top with Mission edge is standard
- 18" high
- Leaf storage box to store all 4 leaves
- Available in Oak, Cherry, Quarter Sawn White Oak & Brown Maple
- Shown in Brown Maple with FC-40592 Earthtone top & FP-5155 Country White base (Note: Actual color may vary from picture)



## CHEYENNE LEG

- 1¼" rectangle top with Mission edge is standard
- Available in Rough Sawn Wormy Maple
- Shown in Rough Sawn Wormy Maple with FC-42000 Almond, 10 sheen finish (Note: Actual color may vary from picture)



## **COLEBROOK**

- 1" boat shape top with Bevel edge is standard
- Black inlay in top & base
- Available in Oak, Cherry, Quarter Sawn White Oak & Brown Maple
- Recommended chair: Colebrook from RH Yoder





## COLEBROOK BENCH

- 1" top with Mission edge
- 18" high
- Leaf storage box to store all 4 leaves
- Available in Oak, Cherry, Quarter Sawn White Oak & Brown Maple





## COLUMBUS TRESTLE

- 1¼" rectangle top with Mission edge is standard
- Base standard as shown (with levelers)
- Available in Rough Sawn Wormy Maple
- Authentic "thru-tenon" in base
- Shown in Rough Sawn Wormy Maple with FC-42000 Almond 10 sheen finish (Note: Actual color may vary from picture)





## DALLAS TRESTLE

- 1¼" rectangle top with Mission edge is standard
- Base standard as shown (with levelers)
- Available in Rough Sawn White Oak and Rough Sawn Wormy Maple
- Shown in Rough Sawn White Oak with PCL-173 Desert Dusk, 10 sheen finish (Note: Actual color may vary from picture)



#### DAYTON LEG

- 1" smooth rectangle top with grain lengthwise and Mission edge is standard
- Shown with optional saw marks and grooves
- 2 ½" x 2 ½" x 29" taper shaker legs standard
- Available in Oak, Cherry, Quarter Sawn White Oak & Brown Maple



## DENVER LEG

- 1" rectangle top with Bevel edge is standard
- 2½" straight skirt standard
- Non-geared wooden slides
- Available in Oak, Cherry, Quarter Sawn White Oak & Brown Maple





## DENVER BENCH

- 1" top with Mission edge
- 18" high
- Leaf storage box to store all 4 leaves
- Available in Oak, Cherry, Quarter Sawn White Oak & Brown Maple

#### **AVAILABLE** SIZES:

- ☐ 12 ½" x 48"
- ☐ 12 ½" x 60"
- ☐ 12 ½" x 72"

Solid Top or up to 4-12" Leaves





## DOVER LEG

- 1" rectangle top with Mission edge standard
- 2½" straight skirt
- 2½" x 2½" x 29" taper shaker legs standard
- Available in Oak, Cherry, Quarter Sawn White Oak & Brown Maple



#### **AVAILABLE** SIZES:

- ☐ 36" x 42"
- ☐ 36" x 48"
- □ 36" x 54"
- ☐ 42" x 42"
- ☐ 42" x 48"
- ☐ 42" x 54"

Up to 4-12" Leaves



## DUTCH DOUBLE

- 1" top with 8" square round with Roundover edge is standard
- Base standard as shown with levelers
- Only self-stores unskirted leaves
- Available in Oak, Cherry Quarter Sawn White Oak & Brown Maple

#### **AVAILABLE** SIZES:

- ☐ 42" x 60"
- ☐ 42" x 66"
- ☐ 42" x 72"
- ☐ 48" x 60"
- ☐ 48" x 66"
- ☐ 48" x 72"

Up to 4-12" Leaves (Not Available in 42" x 60" Oval)



## EASTON SINGLE

- 1" round top with Waterfall edge
- Base standard as shown (has levelers)
- Available in Oak, Cherry, Brown Maple & Quarter Sawn White Oak

#### **AVAILABLE** SIZES:

- ☐ 42" x 42" Round
- ☐ 48" x 48" Round

Up to 2-12" Leaves or 1-18" Butterfly Leaf (BF N/A on 42x42)



## EL DORADO TRESTLE

- 1¾" Rectangle top with Live Edge is standard
- Available in Rough Sawn Wormy Maple
- Black powder coated metal base
- Base is standard as shown (with levelers)
- Every live edge is unique and will vary from top to top
- Shown in Rough Sawn Wormy Maple with FC-47823 Bel Air, 10 sheen finish (Note: Actual color may vary from picture)





## EL DORADO BENCH

- 1¾" Rectangle top with Live Edge is standard
- Available in Rough Sawn Wormy Maple
- Shown in Rough Sawn Wormy Maple with FC-47823 Bel Air, 10 sheen finish (Note: Actual color may vary from picture)

#### **AVAILABLE** SIZES:

- ☐ 12 ½" x 72"
- ☐ 12 ½" x 84"
- ☐ 12 ½" x 96"

Solid Top Only



## EL PASO BENCH

- 1¾" Rectangle top with Mission is standard
- Available in Rough Sawn Wormy Maple
- Shown in Rough Sawn Wormy Maple with FC-42000 Almond, 10 sheen finish (Note: Actual color may vary from picture)

#### **AVAILABLE** SIZES:

- ☐ 12 ½" x 68"
- ☐ 12 ½" x 80"

Solid Top or Up to 3-16" Leaves



## EL PASO TRESTLE

- 1¾" Rectangle top with Mission edge is standard
- Available in Rough Sawn Wormy Maple
- Authentic "thru-tenon" in base
- Recommended chair: Houston from FN Chairs
- Shown in Rough Sawn Wormy Maple with FC-42000 Almond 10 sheen
- The 68" table will only fit one chair per side (Note: Actual color may vary from picture)





## ETHAN

- 1" rectangle top with Mission edge is standard
- 4½" straight skirt with molding, standard as shown
- 3" x 3" tapered leg with molding, standard as shown
- Available in Oak, Cherry, Quarter Sawn White Oak & Brown Maple
- Not available with boat shape top



Up to 4-12" Leaves



## FREMONT TRESTLE

- 1" top with 1" corner radius and Bevel edge is standard
- Base standard as shown with levelers
- Available in Oak, Cherry, Quarter Sawn White Oak & Brown Maple
- Recommended chair: Fremont from Artisan Chairs



## FULTON TRESTLE

- 1" Rectangle top with Mission edge is standard
- Base standard as shown with levelers
- Available in Oak, Cherry, Quarter Sawn White Oak & Brown Maple
- Shown in Brown Maple with FC-50240 Carbon top & RNC-1003 Icicle base (Note: Actual color may vary from picture)





## GALENA TRESTLE

- 1" bow end top with Waterfall edge is standard
- Base standard as shown with levelers
- Available in Oak, Cherry, Quarter Sawn White Oak & Brown Maple





## GALENA BENCH

- 1" top with Mission edge is standard
- Available in Oak, Cherry, Quarter Sawn White Oak & Brown Maple
- Shown in Quarter Sawn White Oak with FC-10901 Golden Brown stain (Note: Actual color may vary from picture)



#### GRANBY

- 1" rectangle top with Mission edge is standard
- Skirt & legs standard as shown
- Available in Oak, Cherry, Quarter Sawn White Oak & Brown Maple



#### HAMPTON

- 1" rectangle top with Bullnose edge is standard
- 3½" rounded skirt as shown
- No gap covers
- Available in Oak, Cherry, Quarter Sawn White Oak & Brown Maple



## HAMPTON BENCH

- 1" top with Mission edge
- 18" high
- Leaf storage box to store all 4 leaves
- Available in Oak, Cherry, Quarter Sawn White Oak & Brown Maple

#### **AVAILABLE** SIZES:

- ☐ 12 ½" x 48"
- ☐ 12 ½" x 60"
- ☐ 12 ½" x 72"

Solid Top or

up to 4-12" Leaves



## HAMPTON LEG

- 1" rectangle top with Bullnose edge
- 3½" rounded skirt standard as shown
- No gap covers
- Leg standard as shown, optional reeded leg
- Available in Oak, Cherry, Quarter Sawn White Oak & Brown Maple



## HARRISON DOUBLE

- Oval top with Bevel edge is standard
- Feet standard as shown with levelers
- Plain bar spreader
- Available in Oak, Cherry, Quarter Sawn White Oak & Brown Maple
- Recommended chair: Meridan from FN Chairs



## HARRISON SINGLE


- 1" round top with Bevel edge is standard
- Base standard as shown with levelers
- Available in Oak, Cherry, Quarter Sawn White Oak & Brown Maple

#### **AVAILABLE** SIZES:

- ☐ 42" x 42" Round
- ☐ 48" x 48" Round
- ☐ 54" x 54" Round

Up to 2-12" Leaves or 1-18" Butterfly Leaf (BF N/A on 42x42)





## HARTFORD TRESTLE

- 1" bow end top with Mission edge is standard
- Trestle base standard as shown (no options)
- All leaves will be skirted unless ordered without
- Available in Oak, Cherry, Quarter Sawn White Oak & Brown Maple
- Note: starting size cannot be less than 78" due to the space needed for the base
- See expanded view below







#### HARVEST LEG

- 1¼" rectangle top with Mission edge is standard
- 4½" Harvest legs are standard, no other leg options
- 4½" skirt is standard
- Standard table not made for arm chairs, if arm chairs are used you must specify on order, then arm chair skirt will be used on the ends (Arm chair skirts N/A on 42" wide table)
- Available in Oak, Cherry, Quarter Sawn White Oak & Brown Maple

■ Shown in Brown Maple with Golden Brown Burnished (Note: Actual color may vary from picture) **AVAILABLE** SIZES: ☐ 42" x 60" ☐ 42" x 66" 42" x 72" ☐ 48" x 60" ☐ 48" x 66"

> Skirt to allow for arm chairs. Arm chair cutout not available on 42"w tables.

Up to 4-12" Leaves

☐ 48" x 72"

#### HARVEST BENCH

- 1" top with Mission edge
- 18" high
- Leaf storage box to store all 4 leaves
- Available in Oak, Cherry, Quarter Sawn White Oak & Brown Maple
- Shown in Brown Maple with Golden Brown Burnished (Note: Actual color may vary from picture)



#### HEIDI CABINET

- 1" top with 1" radius corners and Mission edge is standard
- Standard with 1–18" Butterfly leaf
- Standard with basket drawers featuring softclose slides as shown
- Available in Oak, Cherry, Quarter Sawn White Oak & Brown Maple

Shown in Brown Maple SP-151 Weathered Black Med. Distressed 10 sheen and SP-154 Washed Gray Med. Distressed 10 sheen base stain. Shown with Denver Chairs from Artisan Chairs.

- Cabinet base is 26" w x 26" d (No options on cabinet size)
- 36" high is standard. Also available in 30" h
- Shown with dark drawer baskets (standard)
- Shown in Brown Maple with SP-151 Weathered Black Med-Dis. 10 sheen top and SP-154 Washed Gray Med-Dis. 10 sheen base (Note: Actual color may vary from picture)















Dark

Medium





- 1" rectangle top with Mission edge is standard
- Arched skirt standard as shown
- 3" x 3" straight legs standard





## HEIDI BENCH

- 1" top with Mission edge
- 18" high
- Leaf storage box to store all 4 leaves
- Available in Oak, Cherry, Quarter Sawn White Oak & Brown Maple



## IMPERIAL SINGLE

- 1" round top with Bevel edge
- Base standard as shown
- Available in Oak, Cherry, Quarter Sawn White Oak & Brown Maple

#### AVAILABLE SIZES:

- ☐ 42" x 42" Round
- ☐ 48" x 48" Round
- ☐ 54" x 54" Round

Up to 2-12" Leaves or 1-18" Butterfly Leaf (BF N/A on 42x42)



## IMPERIAL DOUBLE

- 1" oval top with Bevel edge is standard
- Base standard as shown
- Available in Oak, Cherry, Quarter Sawn White Oak & Brown Maple



## IMPERIAL SINGLE PUB

- 1" round top with Bevel Edge standard
- Base standard as shown with levelers
- Available in Oak, Cherry, Quarter Sawn White Oak & Brown Maple
- Pub height standard 36" high (not available in 42" high)

#### AVAILABLE SIZES:

- ☐ 42" x 42" Round ☐ 48" x 48" Round Up to 2-12" Leaves or 1-18" Butterfly Leaf (BF N/A on 42x42)
- ☐ 54" x 54" Round Solid Top Only





#### **JAMESTOWN**

- 1" rectangle top with Mission edge is standard
- Base standard as shown with levelers
- Available in Oak, Cherry, Quarter Sawn White Oak & Brown Maple
- Recommended chair: Jamestown from Artisan Chairs



## KINGSBURY MISSION TRESTLE

- 1" rectangle top with Mission edge is standard
- Trestle base is 24" wide
- Available in Oak, Cherry, Quarter Sawn White Oak & Brown Maple



## KINGSLEY SINGLE

- 1¼" round top with Roundover edge is standard
- Base standard as shown with levelers
- Available in Oak, Cherry, Quarter Sawn White Oak & Brown Maple
- Recommended chair: Kimberley from FN Chairs

## AVAILABLE SIZES:

- ☐ 48" x 48" Round
- ☐ 54" x 54" Round
- ☐ 60" x 60" Round

Up to 2-12" Leaves





## KNOXVILLE

- 1" rectangle top with Chamfer edge
- Base standard as shown with levelers
- Available in Oak, Cherry, Quarter Sawn White Oak & Brown Maple



## LAMESA TRESTLE


- 1½" rectangle top with Live edge on ends is standard
- Ball bearing slides are standard
- Base standard as shown (with levelers)
- Available in Wormy Maple, Rustic Cherry & Rustic Walnut
- Every Live edge top is unique and will vary from top to top
- Shown in Rustic Walnut with Natural finish (*Note: Actual color may vary from picture*)



# LAPORTE TRESTLE

- 1½" top with Live edge is standard
- Base is standard as shown (with levelers)
- Available in Wormy Maple, Rustic Cherry & Rustic Walnut
- Every Live edge top is unique and will vary from top to top
  Shown in Rustic Walnut with Natural finish (Note: Actual color may vary from picture)





## LAREDO TRESTLE

- 1¾" rectangle top with Mission edge is standard
- Available in Rough Sawn Wormy Maple
- Black powder coated metal base
- Base standard as shown with levelers
- Recommended chair: Denver from FN Chairs
- Shown in Rough Sawn Wormy Maple with FC-42000 Almond 10 sheen finish (Note: Actual color may vary from picture)





## LAREDO BENCH

- 1¾" rectangle top with Mission edge is standard
- Available in Rough Sawn Wormy Maple
- Black powder coated metal base
- Shown in Rough Sawn Wormy Maple with FC-42000 Almond 10 sheen finish (Note: Actual color may vary from picture)



## LAURIE'S

- 1" rectangle top with Mission edge is standard
- 4" straight skirt (No option on skirt size due to self store compartment)
- 3" x 3" tapered legs stay stationary like trestle tables when top opens
- Available in Oak, Cherry, Quarter Sawn White Oak & Brown Maple



## LEXINGTON LEG

- 1" rectangle top with Mission edge
- 3½" Twist legs standard as shown
- 3½" Straight skirt standard as shown
- Available in Oak, Cherry, Quarter Sawn White Oak, & Brown Maple
- Recommended chair: Lawson from Artisan Chairs
- Shown in Brown Maple with FC-15743 Briar top and FC-11434 Driftwood base (Note: Actual color may vary from picture)



## LEXINGTON LEG PUB

- 1" Square top with Mission edge is standard
- Shown in 36" high
- Available in Oak, Cherry, Quarter Sawn White Oak & Brown Maple
- Recommended chair: Lawson from Artisan Chairs
- Shown in Brown Maple with FC-42000 Almond top, FC-108 Limed Oak/Whitewash base (Note: Actual color may vary from picture)

#### **AVAILABLE** SIZES: 42" x 42" ☐ 42" x 60" ☐ 42" x 66" 42" x 72" ☐ 48" x 48" ☐ 48" x 60" ☐ 48" x 66" ☐ 48" x 72"

Up to 4-12" Leaves





## LEXINGTON SINGLE

- 1" round top with Mission edge is standard
- Base standard as shown (with levelers)
- Available in Oak, Cherry, Quarter Sawn White Oak & Brown Maple
- Quarter Sawn White Oak table will have regular White Oak base
- Shown in Brown Maple with FC-42000 Almond 10 sheen top, SP-168 Weathered Beige 10 sheen base (*Note: Actual color may vary from picture*)

## AVAILABLE SIZES:

- ☐ 48" x 48" Round
- ☐ 54" x 54" Round
- ☐ 60" x 60" Round

Up to 2-12" Leaves or 1-18" Butterfly Leaf (BF N/A on 60x60)



## LEXINGTON CABINET

- 1" Square top with Mission edge is standard
- Standard with 1-18" Butterfly Leaf
- Available in Oak, Cherry, Quarter Sawn White Oak & Brown Maple
- Cabinet base size is 26" x 26" (no options)
- 36" high is standard. Also available in 30" & 42" high (30" h only has 2 drawers)
- K2040-SN hardware is standard
- Shown in Brown Maple with FC-17882 Vintage Antique top & FC-230 Onyx base (*Note: Actual color may vary from picture*)





## LEXINGTON TRESTLE

- 1" Rectangle top with Mission edge is standard
- Base standard as shown with levelers
- Available in Oak, Cherry, Quarter Sawn White Oak & Brown Maple
- Recommended chair: Lawson from Artisan Chairs
- Shown in Rustic Cherry with FC-9018 Lite Asbury 10 sheen finish (Note: Actual color may vary from picture)



## LEXINGTON BENCH

- 1" top with Mission edge is standard
- 18" high
- Leaf storage box to store all 4 leaves
- Available in Oak, Cherry, Quarter Sawn White Oak & Brown Maple
- Shown in Brown Maple with FC-15743 Briar top & FC-11434 Driftwood base (Note: Actual color may vary from picture)



## LIFESTYLE TRESTLE

- 1 ½" rectangle top with Mission edge and grain lengthwise is standard
- Black powder coated metal tapered base is standard
- Base is standard as shown (with levelers)
- Chrome base available
- Available in Oak, Cherry, Quarter Sawn White Oak & Brown Maple
- Also available with Live Edge tops in Rustic Walnut, Rustic Cherry & Wormy Maple





## LIFESTYLE BENCH

- 1 ½" top with Mission edge is standard
- Black powder coated metal base is standard
- Chrome color base is available
- Available in Oak, Cherry, Quarter Sawn White Oak & Brown Maple
- Also available with Live Edge top in Rustic Walnut, Rustic Cherry & Wormy Maple
- Shown in Rustic Cherry with Michaels Cherry stain (*Note: Actual color may vary from picture*)



#### MADISON PUB

- 1" square top with Mission edge is standard
- Arched skirt standard as shown
- 3" x 3" straight legs standard
- Available in Oak, Cherry, Quarter Sawn White Oak & Brown Maple
- 36" high is standard. Also available in 30" & 42" h

#### AVAILABLE SIZES:

- ☐ 36" Square
- ☐ 42" Square
- ☐ 48" Square

Up to 3-12" Leaves or 1-18" Butterfly Leaf (BF N/A on 36x36)



## MANKATO TRESTLE

- 1" Rectangle top with Mission edge is standard
- Base standard as shown (with levelers)
- Available in Oak, Cherry, Quarter Sawn White Oak & Brown Maple
- Shown in Red Oak with FC-15743 Briar finish (Note: Actual color may vary from picture)



## MANKATO BENCH

- 1 ¼" top with Mission edge
- 18" high
- Available in Oak, Cherry, Quarter Sawn White Oak & Brown Maple



#### MANSFIELD

- 1" boat shape top with Bevel edge is standard
- 2 ½" straight skirt
- 3" x 3" leg as shown
- Available in Oak, Cherry, Quarter Sawn White Oak & Brown Maple

#### **AVAILABLE** SIZES: ☐ 42" x 60" ☐ 42" x 66" ☐ 42" x 72" ☐ 48" x 60" ☐ 48" x 66" ☐ 48" x 72" Up to 4-12" Leaves

91

## MASON SINGLE


- 1" round top with Waterfall edge standard
- Base with levelers
- Available in Oak, Cherry, Quarter Sawn White Oak & Brown Maple

#### **AVAILABLE** SIZES:

- ☐ 48" x 48" Round
- ☐ 54" x 54" Round

Up to 2-12" Leaves or 1-18" Butterfly Leaf





#### McCOY

- 1" rectangle top with 1" radius corner with Bevel edge
- Trestle base is 23 ½" wide at top & 28" wide at bottom
- Available in Oak, Cherry, Quarter Sawn White Oak & Brown Maple



## McCOY BENCH

- 1" top with Mission edge
- 18" high
- Leaf storage box to store all 4 leaves
- Available in Oak, Cherry, Quarter Sawn White Oak & Brown Maple



## **McKENZIE**

- Round top with Mission edge is standard
- Standard feet as shown with levelers
- Available in Oak, Cherry, Quarter Sawn White Oak & Brown Maple
- 42" top is available but not recommended due to size of base



- ☐ 42" x 42" Round
- ☐ 48" x 48" Round

Up to 2-12" Leaves or 1-18" Butterfly Leaf (BF N/A on 42x42)



## MISSION LEG

- 1" rectangle top is standard
- Mission edge is standard
- 3" x 3" Legs with corbels standard
- 2 ½" straight skirt standard
- Available in Oak, Cherry, Quarter Sawn White Oak & Brown Maple



## MISSION TRESTLE

- 1" rectangle top with Mission edge is standard
- 2 ½" straight skirts with corner blocks
- Trestle base is 22" wide
- Available in Oak, Cherry, Quarter Sawn White Oak & Brown Maple



## MISSION BENCH

- 1" top, Mission edge
- 18" high
- Includes leaf storage box that stores all 4 leaves
- Available in Oak, Cherry, Quarter Sawn White Oak & Brown Maple



## NAPERVILLE TRESTLE

- 1" Bow End top with Waterfall edge is standard
- Base standard as shown with levelers
- Available in Oak, Cherry, Quarter Sawn White Oak & Brown Maple
- Recommended chair: Naperville from Artisan Chairs
- Shown in Quarter Sawn White Oak with Michaels Cherry stain (Note: Actual color may vary from picture)



## NASHVILLE TRESTLE

- 1" Bow End top with Waterfall edge is standard
- Base standard as shown with levelers
- Available in Oak, Cherry, Quarter Sawn White Oak & Brown Maple
- Shown in Brown Maple with FC-40592 Earthtone stain (*Note: Actual color may vary from picture*)



## **NEWBURY**

- 1" bow end top with Bevel edge is standard
- 2 ½" straight skirt
- Legs standard as shown
- Available in Oak, Cherry, Quarter Sawn White Oak & Brown Maple
- Recommended chair: Newbury from Artisan Chairs





## NEWBURY BENCH

- 1" bow end top with Bevel edge is standard
- 18" high
- Includes leaf storage box that stores all 4 leaves
- Available in Oak, Cherry, Quarter Sawn White Oak & Brown Maple





## OLDE CENTURY BENCH

- 1" top with Mission edge
- Includes leaf storage box that stores all 4 leaves
- Available in Oak, Cherry, Quarter Sawn White Oak & Brown Maple



## OLDE CENTURY MISSION

- 1" rectangle top with Mission edge is standard
- Skirt standard with half-lap corner joints
- Trestle base is 24" wide
- Available in Oak, Cherry, Quarter Sawn White Oak & Brown Maple
- Recommended chair: Olde Century from Artisan Chairs



## OREWOOD TRESTLE

- 1¼" Rectangle top with Mission edge is standard
- Base standard as shown (with levelers)
- Available in Rough Sawn Wormy Maple and Rough Sawn White Oak
- Shown in Rough Sawn Wormy Maple with FC-42000 Almond 10 sheen finish (Note: Actual color may vary from picture)





#### OXFORD DOUBLE

- 1½" Rectangle top with Live Edge is standard
- Black powder coated metal base
- Base standard as shown (with levelers)
- Available in Wormy Maple, Rustic Cherry & Rustic Walnut
- Every Live edge top is unique and will vary from top to top
- Shown in Wormy Maple with FC-47823 Bel Air stain (Note: Actual color may vary from picture)










## PAGOSA TRESTLE

- 1½" top with Live edge is standard
- Black powder coated metal base
- Base is standard as shown (with levelers)
- Available in Wormy Maple, Rustic Cherry & Rustic Walnut
- Every Live edge top is unique and will vary from top to top
- Shown in Rustic Walnut with Natural finish (*Note: Actual color may vary from picture*)





## PARIS TRESTLE

- 1" Semi-boat shape top with Bevel edge
- Base standard as shown with levelers
- Available in Oak, Cherry, Quarter Sawn White Oak & Brown Maple



## PARIS BENCH

- 1" top with Mission edge is standard
- 18" high
- Leaf storage box to store all 4 leaves
- Available in Oak, Cherry, Quarter Sawn White Oak & Brown Maple
- Shown in Brown Maple with FC-10749 Autumn Leaf top & FC-230 Onyx base (Note: Actual color may vary from picture)



## PRESTON DOUBLE

- 1" oval top with Roundover edge standard
- Base standard as shown with levelers
- Available in Oak, Cherry, Quarter Sawn White Oak & Brown Maple



## PRESTON SINGLE

- 1" round top with Roundover edge is standard
- Base standard as shown with levelers
- Available in Oak, Cherry, Quarter Sawn White Oak & Brown Maple

#### **AVAILABLE** SIZES:

- ☐ 42" x 42" Round
- ☐ 48" x 48" Round

Up to 2-12" Leaves or 1-18" Butterfly Leaf (BF N/A on 42x42)



## RAVENA TRESTLE

- 1" rectangle top with Bevel edge is standard
- Base standard as shown (with levelers)
- Available in Oak, Cherry, Brown Maple & Quarter Sawn White Oak
- Shown in Brown Maple with FC-42633 Manchester stain (*Note: Actual color may vary from picture*)



## RENO BENCH

- 1" top with Mission edge
- 18" high
- Leaf storage box to store up to 4 leaves
- Available in Oak, Cherry, Quarter Sawn White Oak & Brown Maple



## RENO TRESTLE

- 1" bow end top with Waterfall edge is standard
- Base standard as shown with levelers
- Available in Oak, Cherry, Quarter Sawn White Oak & Brown Maple
- Recommended chair: Reno from Artisan Chairs



Shown in Cherry with Michael's Cherry stain.
Shown with Reno Chairs from Artisan Chairs.

(Note: Actual color may vary from picture)

## RICHLAND TRESTLE

- 1" top with 1" radius rectangle and 5/8" Roundover edge is standard
- Base standard as shown with levelers
- Available in Oak, Cherry, Quarter Sawn White Oak & Brown Maple
- Shown in Sap Cherry with FC-10748 Burnt Umber stain (*Note: Actual color may vary from picture*)





## RIDGECREST

- 1" rectangle top with Mission edge is standard
- Base standard as shown with levelers
- Available in Oak, Cherry, Quarter Sawn White Oak & Brown Maple



## RIDGEWOOD

- 1" round top with Mission edge is standard
- Base standard as shown with levelers
- Available in Oak, Cherry, Quarter Sawn White Oak & Brown Maple

#### AVAILABLE SIZES:

- ☐ 42" x 42" Round
- ☐ 48" x 48" Round
- ☐ 54" x 54" Round

Up to 2-12" Leaves or 1-18" Butterfly Leaf (BF N/A on 42x42)



# RIO VISTA TRESTLE


- 1¾" top with Live edge is standard
- Base standard as shown with levelers
- Available in Wormy Maple, Rustic Walnut & Rustic Cherry
- Every Live edge top is unique and will vary from top to top





# RIO VISTA BENCH

- 1½" top with Live edge is standard
- 18" high
- Available in Wormy Maple, Rustic Walnut & Rustic Cherry
- Every Live edge top is unique and will vary from top to top
   Shown in Rustic Walnut with Natural finish (Note: Actual color may vary from picture)





# SANTA FE LEG

- 1¾" Rectangle top with Mission edge is standard
- Available in Rough Sawn Wormy Maple
- Recommended chair: Houston from FN Chairs
- Shown in Rough Sawn Wormy Maple with FC-42000 Almond 10 sheen finish (*Note: Actual color may vary from picture*)





# SARATOGA TRESTLE

- 1 ¼" semi-boat shape top is standard
- Edge standard as shown
- Base standard as shown with levelers
- Available in Oak, Cherry, Quarter Sawn White Oak & Brown Maple





### SARATOGA SINGLE

- 1¼" thick 4-sided semi-boat shape is standard
- Edge standard as shown

**AVAILABLE** SIZES:

☐ 48" x 48" ☐ 54" x 54" ☐ 60" x 60"

Up to 2-12" Leaves

Available in Oak, Cherry, Quarter Sawn White Oak & Brown Maple

### SAVANNAH SINGLE

- 1" Round top with %" Roundover edge is standard
- Base standard as shown with levelers
- Available in Oak, Cherry, Quarter Sawn White Oak & Brown Maple
- Shown in Brown Maple with SP-156 Worn Spice Med-Dis. 10 sheen top and SP-167Weathered Tusk Med-Dis. 10 sheen base (Note: Actual color may vary from picture)

#### **AVAILABLE** SIZES:

- ☐ 42" x 42" Round
- ☐ 48" x 48" Round

Up to 2-12" Leaves or 1-18" Butterfly Leaf (BF N/A on 42x42)



## SHERIDAN TRESTLE

- 1" bow end top with Chamfer edge
- Base standard as shown (has levelers)
- Available in Oak, Cherry, Quarter Sawn White Oak & Brown Maple



## AVAILABLE SIZES:

- ☐ 36" x 48"
- ☐ 36" x 54"
- ☐ 36" x 60"
- ☐ 42" x 48"
- ☐ 42" x 54"☐ 42" x 60"
- Up to 3-12" Leaves



### SHERIDAN BENCH

- 1" rectangle top with Mission edge is standard
- 18" high
- Leaf storage box to store all 4 leaves
- Available in Oak, Cherry, Quarter Sawn White Oak & Brown Maple
- Shown in Red Oak with FC-10901 Golden Brown stain (Note: Actual color may vary from picture)



#### SIERRA

- 1" rectangle top with Mission edge is standard
- Base standard as shown with levelers
- Available in Oak, Cherry, Quarter Sawn White Oak & Brown Maple
- Recommended chair: Sierra from Artisan Chairs



### STANWOOD

- 1¼" rectangle top with Mission edge
- 4" x 4" leg standard as shown
- 3½" straight skirt
- Available in Oak, Cherry, Quarter Sawn White Oak & Brown Maple



#### TIMBER RIDGE

- 1¼" top with Hand worn edge is standard
- Base standard as shown with levelers
- Available in Oak, Cherry, Quarter Sawn White Oak & Brown Maple
- Recommended chair: Timber Ridge from Artisan Chairs



# TIMBER RIDGE BENCH

- 1¼" top with hand worn edge is standard
- 18" high
- Available in Oak, Cherry, Quarter Sawn White Oak & Brown Maple



## TRADITIONAL DOUBLE

- Oval top with Roundover edge is standard
- Classic Empire feet standard as shown with levelers, also available with claw feet
- Bar spreader is standard as shown, Spindle Rail is also available
- Available in Oak, Cherry, Quarter Sawn White Oak & Brown Maple
- Quarter Sawn White Oak tables will have Oak base
- Also available as an extension table with up to 12 leaves with drop legs that support both ends



Spindle Rail



Claw Feet



117

Empire Feet

#### **AVAILABLE** SIZES:

- ☐ 42" x 60"
- ☐ 42" x 66"
- ☐ 42" x 72"
- ☐ 48" x 60" ☐ 48" x 66"
- ☐ 48" x 72"

Up to 4-12" Leaves

### TRADITIONAL LEG

- Rectangle top with 4" corner radius standard
- Roundover edge is standard
- Table skirt standard as shown
- Non-geared wooden slides
- Available in Oak, Cherry, Quarter Sawn White Oak & Brown Maple

#### **AVAILABLE** SIZES:

- ☐ 42" x 60"
- ☐ 42" x 66"
- 42" x 72"
- ☐ 48" x 60"
- ☐ 48" x 66"
- ☐ 48" x 72"

Up to 4-12" Leaves or 1-18" Butterfly Leaf



### TRADITIONAL PUB

- 1" round solid top with Roundover edge is standard
- Classic empire feet standard as shown with levelers, also available with claw feet
- Available in Oak, Cherry, Quarter Sawn White Oak & Brown Maple
- Quarter Sawn White Oak tables will have Oak base
- 36" high is standard. Also available in 30" & 42" h

#### **AVAILABLE** SIZES:

- ☐ 36" x 36" Round
- ☐ 42" x 42" Round
- ☐ 48" x 48" Round

Solid Top Only



#### TRADITIONAL SCALLOP

- 1" scalloped oval top and beveled edge is standard.
- Classic empire feet standard as shown with levelers, also available with claw feet
- Spindle rail also available
- Available in Oak, Cherry, Quarter Sawn White Oak & Brown Maple



# TRADITIONAL SINGLE

- Round top is standard
- Roundover edge is standard
- Classic empire feet standard as shown with levelers, also available with claw feet
- Available in Oak, Cherry, Quarter Sawn White Oak & Brown Maple
- Quarter Sawn White Oak tables will have Oak base

#### AVAILABLE SIZES:

- ☐ 36" x 36" Round
- ☐ 42" x 42" Round
- ☐ 48" x 48" Round

Up to 2-12" Leaves or 1-18" Butterfly Leaf (BF N/A on 36x36 & 42x42)



#### TULSA CABINET

- 1¾" rectangle top with Mission edge is standard
- Available in Rough Sawn Wormy Maple
- Cabinet base is 36" w x 25" d (no options on cabinet size)
- Standard with 3 drawers and sliding door with adjustable shelves (no options)
- 36" high is standard also available 42" High
- Shown in Rough Sawn Wormy Maple with SP-166 Weathered Treebark 10 sheen top and SP-167 Weathered Tusk 10 sheen base (Note: Actual color may vary from picture)

#### **AVAILABLE** SIZES:

- ☐ 42" x 60"
- ☐ 42" x 72"
- ☐ 48" x 60"
- ☐ 48" x 72"

Up to 2-16" Leaves





# VANCOUVER TRESTLE

- 1" bow end top with Mission edge is standard
- Base standard as shown with levelers
- Available in Oak, Cherry, Quarter Sawn White Oak & Brown Maple
- See below for expanded views and leaf detail for optional butterfly leaves







### WELLINGTON TRESTLE

- 3" edge band top with random grooves and breadboard ends (no grooves in leaves)
- ¼" Roundover edge and corners
- Ball bearing slides are standard
- Base standard as shown with levelers
- Available in Oak, Cherry, Quarter Sawn White Oak & Brown Maple
- Not available in Grey Elm, Hickory or Rustic Hickory









### WESTIN

- 1¼" round top with Mission edge is standard
- Base standard as shown with levelers
- Available in Oak, Cherry, Quarter Sawn White Oak & Brown Maple
- Quarter Sawn White Oak tables will have regular White Oak base



### AVAILABLE SIZES:

- ☐ 48" x 48" Round
- ☐ 54" x 54" Round
- ☐ 60" x 60" Round

Up to 2-12" Leaves

### XAVIER BENCH

- 1½" top with Live Edge standard
- Black powder coated metal base
- Available in Wormy Maple, Rustic Walnut & Rustic Cherry
- Every Live edge top is unique and will vary from top to top



## XAVIER TRESTLE

- 1½" top with Live edge is standard
- Black powder coated metal base
- Base is standard as shown (with levelers)
- Available in Wormy Maple, Rustic Walnut & Rustic Cherry
- Every Live edge top is unique and will vary from top to top







