


WELCOME

CONGRATULATIONS! You did the hard part. You've gotten through twelve long years of homework, extracurricular activities, school assemblies, studying, and finals. (And hopefully, you found time to make lots of fun memories along the way, too!)

You've earned it. You're graduating. Now it's time to celebrate! Make sure you always remember your twelfth year with a professional high school senior portrait session. Senior photos are the best way to capture and share your excitement about graduating and finishing such an important chapter of your life.

At Marie Diane Photography, we want your senior experience to be one that you remember for years to come. We hope you will come to feel more like a friend than just another photography client. We'll be there every step of the way to help you prepare for your session, show off what makes you uniquely you, and get some timeless images you can't wait to share. LET'S GET STARTED!









1. WEAR CLOTHES YOU'RE COMFORTABLE IN.

Throughout your photoshoot, you'll be posing in different ways - sitting, standing, walking, jumping, etc. If you're wearing a dress that you're constantly adjusting because it doesn't fit right or shoes that pinch your toes, it'll be difficult for you to relax and really live in the moment. Wear an outfit that you can move comfortably in and that makes you feel good about yourself.

2. LOOK YOUR BEST - WHATEVER THAT MEANS FOR YOU.

Try to look nice for your senior portraits - but make sure you still look like you. Dress up a bit, but don't wear a dress or a suit if it's something you don't usually wear. It's great to put on some makeup to help your features pop in front of the camera, but don't pile it on if that's not what you usually do. If you feel your best, you'll look your best.

3. CHOOSE A PROFESSIONAL PHOTOGRAPHER YOU CAN TRUST.


Selfies work fine for your Instagram story - but they just won't cut it when it comes to your graduation announcements. Look for a professional photographer who specializes in senior portraits. Take a look at their portfolio to make sure you like their work. As long as your photographer knows what they're doing, they'll be able to make sure you look great and feel comfortable.

4. LOCATION, LOCATION, LOCATION!

If you're a little nervous about spending so much time in front of the camera, choose an environment that makes you feel at home. Pick a photoshoot location that's significant to you. But if nothing comes to mind, outdoor locations or studios with plenty of natural light are great for photos.







1. POSED PORTRAITS

After all, isn't that what your parents are after? We'll make sure you get a few smiling, posed portrait shots to choose from.

4. FORMAL SHOTS

Now's your chance to get all dressed up. Bring along a more formal outfit for some beautifully elegant shots.

2. THEMED SHOTS

Whether you were a student body officer, the star quarterback, a stellar pianist, or even the class clown, we'll get a few shots that reflect the activities that made your high school experience unique.

5. CANDID PHOTOS

We'll make sure to get a few photos of you genuinely smiling, laughing, and just being your authentic self.

3. GOOFY PHOTOS

Once we're done taking the posed photos, let loose a little! Stick your tongue out, jump around, take some intentionally cheesy photos.

6. DRAMA SHOTS

Whether it's in your prom dress or putting your drum set in the middle of a wheat field, it's always awesome to have some drama shots



1. HIGH-QUALITY PRINTS

Proudly display your child's senior photos on the wall, in a picture frame, or in a scrapbook. Ordering prints directly from your photographer saves time while providing the highest quality.

3. PHOTO ALBUM

Featured on page 14!!

Order a high-quality photo album to beautifully immortalize every photo from your child's senior session. We offer various photo album designs to suit your preferences. You'll receive web-sized watermarked images of all images put inside your album too!


2.GRADUATION ANNOUNCEMENTS

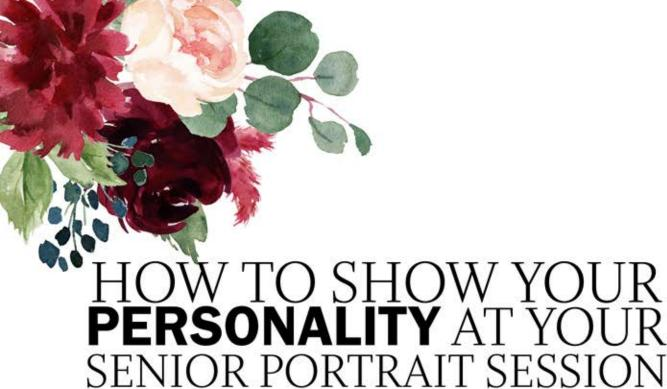
Share your child's many accomplishments with your friends and family by sending out graduation announcements. During your consultation, ask about different graduation announcement designs.

4. CANVAS

Quality professional grade canvas that arrives ready-to-hang. Each canvas comes with a styrofoam core to prevent your canvas from sagging over the years. Ask how long some of the







I'm going to let you in on a little secret: your high school senior portraits don't have to look just like everyone else's. In fact, they shouldn't! There's only one you. You're unique, and so was your high school experience. Every high school senior should infuse their senior session with their interests, style, and unique personality. Here are a few ways you can do that!

BRING PROPS

Show off what you love to do and what you're best at by bringing a few props to your shoot. Did you play in the orchestra? Bring along your violin. Did you play high school soccer? Grab your cleats and a soccer ball. Did you star in the school play? Bring along your tap shoes or the hat you wore in the role. Don't be afraid to make your photos your own!

WEAR A FAVORITE OUTFIT

Don't dress like someone you're not. Resist the urge to go out and buy a brand new outfit for your photo session. Instead, wear something you already love. Dress in an outfit that makes you feel great, shows off your individual style, and expresses who you are. If you're a dancer, bring your favorite dance costume.



TAKE PHOTOS AT YOUR FAVORITE LOCATION

Consider doing your photoshoot at a place that's meaningful to you – and don't be afraid to get creative! Did you spend all your time in the high school art room? Get a few shots of you at work on a canvas. Did you spend countless hours at football practice? Snap a few photos on the field. Did you walk over to the nearest Taco Bell during lunchtime every day? Strike a pose with a burrito. The more creative, the better!

SHOW OFF YOUR LESS SERIOUS SIDE

Sure, you'll want to get some posed formal shots for Mom – but that doesn't mean all of your senior photos need to be that way. Get a few fun, candid shots of you just being you! Make a funny face, strike some silly model poses, balance a football on your head – don't be afraid to goof off a little in front of the camera.

BRING YOUR PET

High school friends may come and go, but your furry friends are as loyal as they come. Bring your pet along to your senior session to make your senior photos even cuter. Just make sure you let your photographer know beforehand that you'll be bringing an animal along.



Our goal is to provide you with photos that capture the real you, make you look your best, commemorate your senior year, and help celebrate your many accomplishments.

HERE'S HOW WE'LL DO THAT:

1. CONSULTATION

After you've scoured our instagram feed and decided that we might be a good fit as your photographer, set up a free in-person consultation with us. We'll get to know each other, figure out exactly what you're looking for and walk through all the products and options available. We'll also answer any additional questions you may have.

2. BEFORE THE SHOOT

Next, we'll schedule your photo shoot. We'll give you tips on how to prepare, choose a location that's significant to you and your high school experience, and help you feel and look your best. We'll also recommend our favorite hair and makeup artists that we work with at all our shoots. Depending on the photo package you choose, you may bring multiple outfits or shoot at multiple locations. But no matter what, we'll make sure you get a variety of shots you love that reflect the real you. Feel free to text us when you're choosing your outfits if you're wondering if a specific outfit would look great in photos.



3. DAY OF THE SHOOT

We recommend that you bring about 5-6 outfits on the day of the shoot and multiple shoe options so you can have plenty to choose from. Even though we will most likely only choose two or three, it's always a great idea to have outfits to fall back on if needed. Are you nervous being in front of the camera? Don't worry. We'll show you how to pose, teach you what to do and what not to do. We'll even come with you to your hair and makeup appointment if it helps. The bottom line is we want you to feel comfortable so that your personality shines through.

4. CHOOSE WHAT IS BEST FOR YOU!

Your Ordering Session is a no-pressure viewing of your final images edited beautifully. You decide what works best for your home and never will you be talked into purchasing what isn't needed. This is an investment for beautiful artwork that represents you at this time, not a gross sales pitch. I'm here to help you!




QUICK TIP!

We love when seniors post photos from their session to social and Instagram media but don t feel like you have to share them all at once Consider saving a few that people haven t seen yet to feature on your graduation announcements or in your high school yearbook







MARIE DIANE PHOTOGRAPHY
WWW.MARIEDIANEPHOTOGRAPHY.COM
INFO@MARIEDIANEPHOTOGRAPHY.COM
513-202-3186