#### Some hints about these graphics...

CATION: printers default to print <u>ALL</u> pages. Make sure you delete the pages you are not using – we don't want you to use up all your printer ink!

The first eleven (10) labels are in our standard format and will match the labels sent with your bin(s).

If you have not done so already, check with your trash hauler to see what restrictions they may have on any items you intend to recycle. This varies widely from community to community.

There are no locks on the MS PPT document... modify the content to match the type of material you are recycling. Don't forget to save it to your hard drive. All text is Arial and should be loaded on most computers. Pick and chose what you need. Have fun customizing your labels!

Let us know if we can help with any options not shown, or if you struggle with MS PPT. Send a note to admin@recycleboxbin.com

If you have multiple locations for recycling, keep the order of the signs left to right the same for all locations! And remember... keep words minimal and graphics as simple as you can.

Most of our graphic options provide five types of typical content...

- 1. Compostable
- 2. Plastic, Metal & Glass
- 3. State Returnable Bottles
- 4. Paper
- 5. Trash

Other options and misc. labels are mixed in as well as some labels will have bilingual (Spanish) added.

We highly suggest printing on the photo paper or presentation paper. Let dry and cut to noted outer black lines. Set your printer to allow borderless printing - the images are just under 8" wide so you need to be able to print within 1/4" of the vertical edges of the paper. You can always send this to a local copy center (like FedEx-Kinkos) and have them do all the work and save your ink.

Set your printer setting for "borderless printing". We highly suggest using photo or brochure paper for bright color and crisp images . Cut to black line.



Set your printer setting for "borderless printing". We highly suggest using photo or brochure paper for bright color and crisp images . Cut to black line.



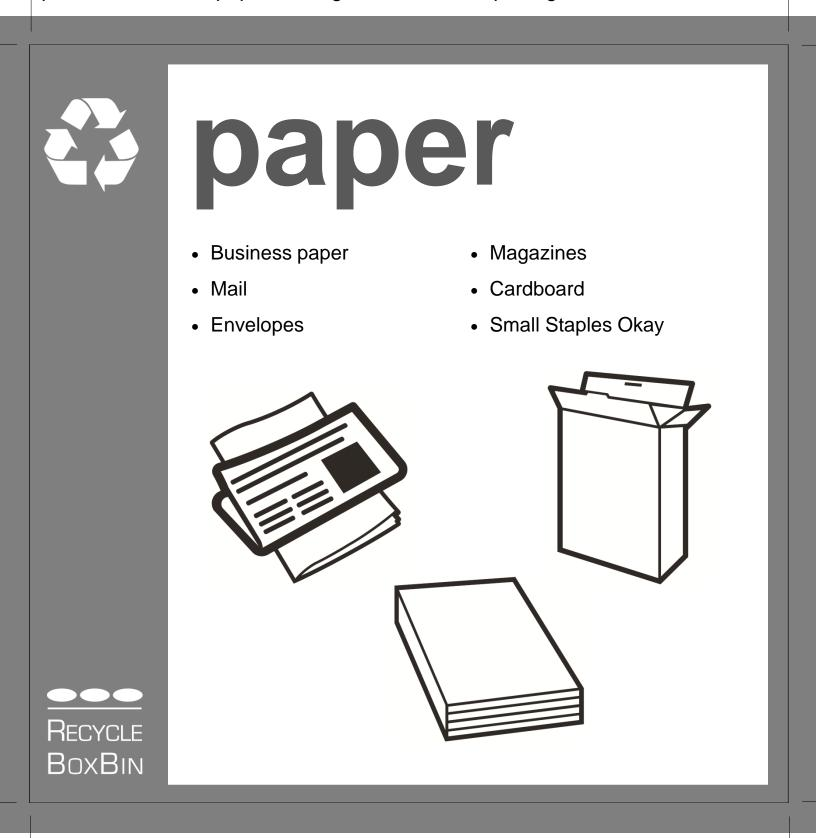
Set your printer setting for "borderless printing". We highly suggest using photo or brochure paper for bright color and crisp images . Cut to black line.



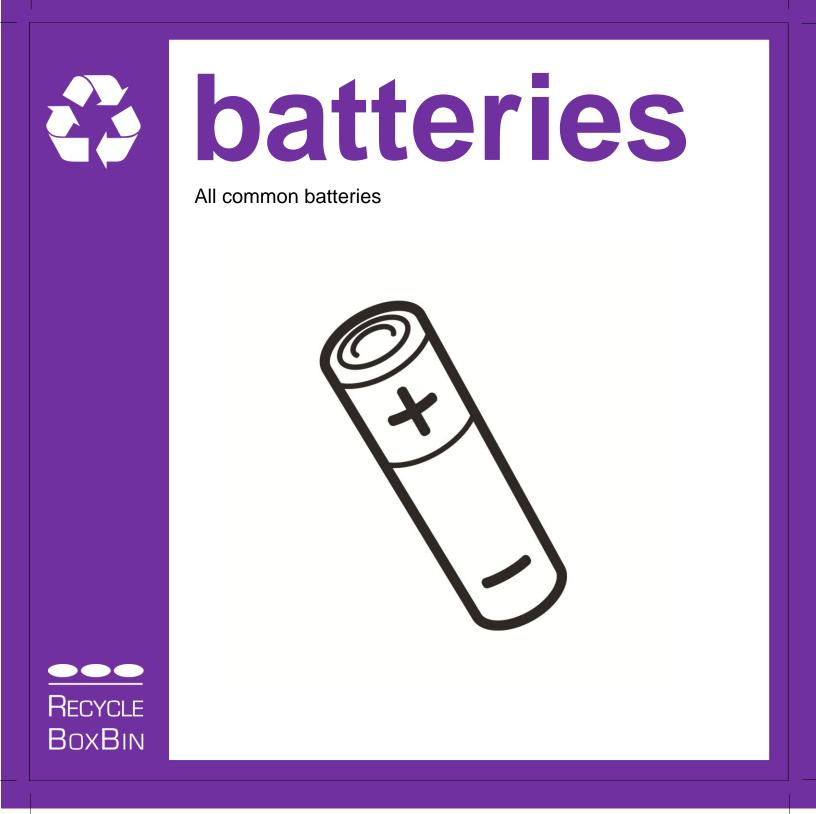
Set your printer setting for "borderless printing". We highly suggest using photo or brochure paper for bright color and crisp images . Cut to black line.



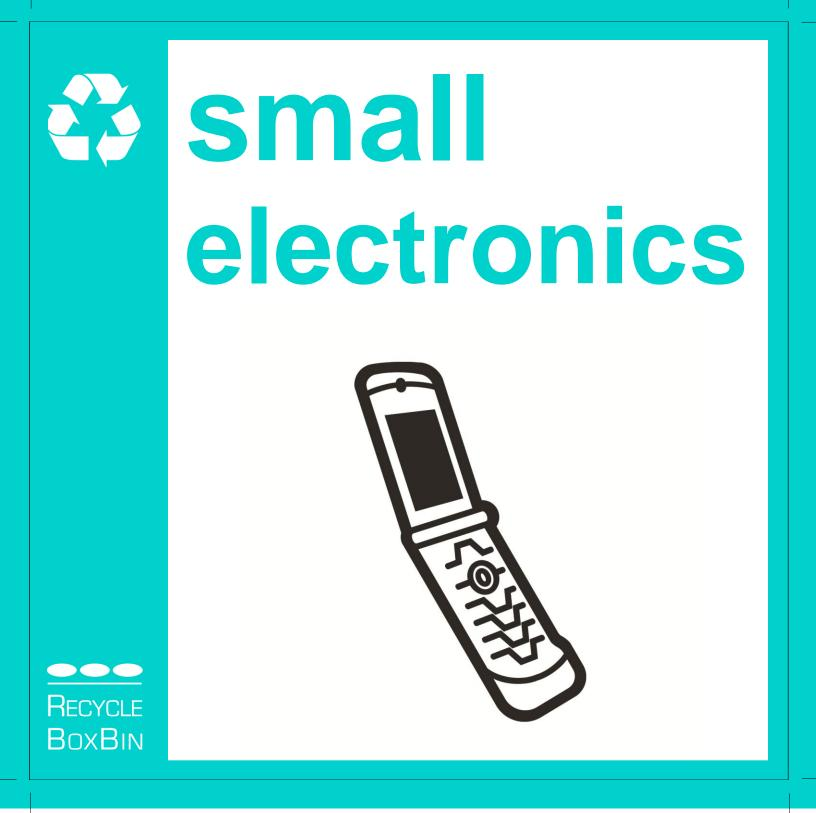
Set your printer setting for "borderless printing". We highly suggest using photo or brochure paper for bright color and crisp images . Cut to black line.



Set your printer setting for "borderless printing". We highly suggest using photo or brochure paper for bright color and crisp images . Cut to black line.



Set your printer setting for "borderless printing". We highly suggest using photo or brochure paper for bright color and crisp images . Cut to black line.



Set your printer setting for "borderless printing". We highly suggest using photo or brochure paper for bright color and crisp images . Cut to black line.



Set your printer setting for "borderless printing". We highly suggest using photo or brochure paper for bright color and crisp images . Cut to black line.



Set your printer setting for "borderless printing". We highly suggest using photo or brochure paper for bright color and crisp images . Cut to black line.



Set your printer setting for "borderless printing". We highly suggest using photo or brochure paper for bright color and crisp images . Cut to black line.

- tazas para bebidas calientes y frías
- envases de alimentos
- cubiertos de plástico
- servilletas
- sobras de comida

#### composta

# compost

- hot & cold cups
- food containers
- plastic cutlery
- napkins
- food scraps ok

Favor de NO contaminar este contenedor con artículos que no estén marcados para composta



please do NOT contaminate this container with items not labeled compostable.

Set your printer setting for "borderless printing". We highly suggest using photo or brochure paper for bright color and crisp images . Cut to black line.

- plásticos marcados como #1 al #7 enjuagados y limpios
- aluminio
- latas

metal, plástico, vidrio metal, plastic, glass

- all rinsed, clean, labeled #1 through #7 plastics
- aluminum and tin cans
- glass

Favor de NO contaminar con plásticos sucios o con artículos con residuos please do NOT contaminate with unclean plastics or items with residue

Set your printer setting for "borderless printing". We highly suggest using photo or brochure paper for bright color and crisp images . Cut to black line.

- Latas de aluminio marcadas con el nombre de su estado
- Botellas de plástico marcadas con el nombre de su estado
- Botellas de vidrio marcadas con el nombre de su estado

#### retornables del estado

## state returnables

- State labeled aluminum cans
- State labeled plastic bottles
- State labeled glass bottles

verifique que estén marcados con el nombre del estado

Favor de vaciar y enjuagar todos los envases retornables

MI 5¢

MI 5¢

check for state labels

MI 5¢

please empty and rinse all State returnables


Set your printer setting for "borderless printing". We highly suggest using photo or brochure paper for bright color and crisp images . Cut to black line.

- documentos de papel
- correo
- sobres
- revistas
- cartón

#### papel de oficina

## office paper

- business paper
- mail
- envelopes
- magazines
- cardboard



Set your printer setting for "borderless printing". We highly suggest using photo or brochure paper for bright color and crisp images . Cut to black line.


- todo lo demás no reciclable
- todo lo demás no que no es composta
- reciclables contaminados

#### basura

# trash – Iand fill

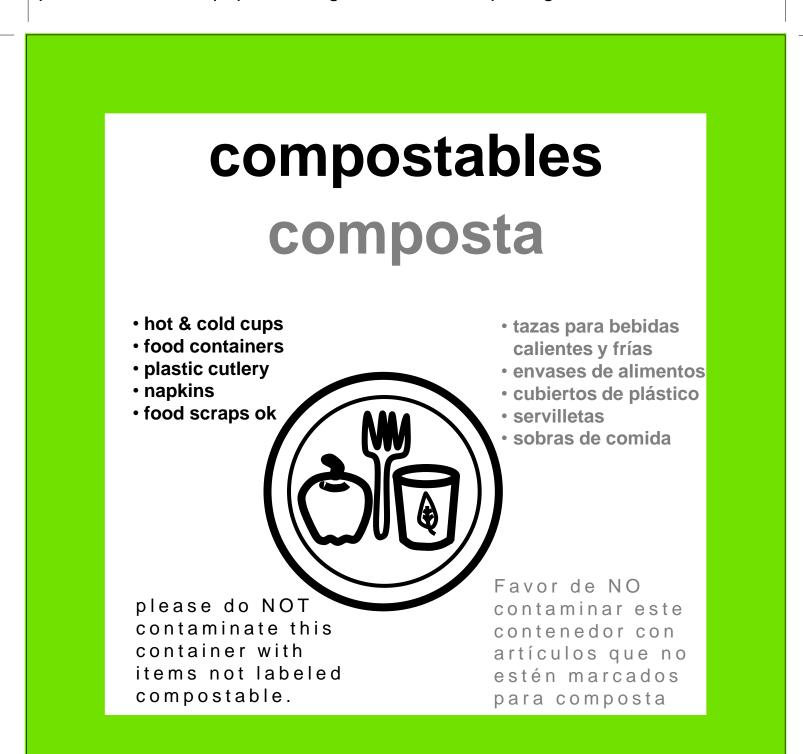
- all other non-recyclables
- all other non-compostables
- contaminated recyclables

en caso de duda, es mejor tirar artículos al la basura que contaminar reciclables



if in doubt, it is OK to trash rather than contaminate recyclables

Set your printer setting for "borderless printing". We highly suggest using photo or brochure paper for bright color and crisp images . Cut to black line.



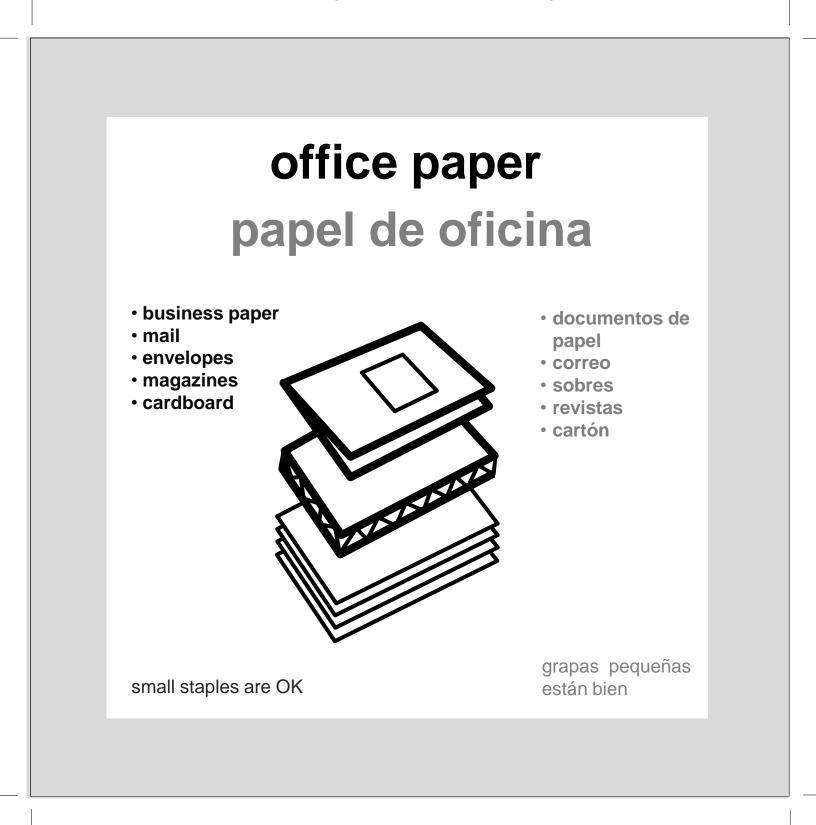
Set your printer setting for "borderless printing". We highly suggest using photo or brochure paper for bright color and crisp images . Cut to black line.



Set your printer setting for "borderless printing". We highly suggest using photo or brochure paper for bright color and crisp images . Cut to black line.

state returnables retornables del estado	
check for state abels	verifique que estén marcados con el nombre del estado
elease empty and rinse Ill State returnables	Favor de vaciar y enjuagar todos los envases retornables

Set your printer setting for "borderless printing". We highly suggest using photo or brochure paper for bright color and crisp images . Cut to black line.



Set your printer setting for "borderless printing". We highly suggest using photo or brochure paper for bright color and crisp images . Cut to black line.



Set your printer setting for "borderless printing". We highly suggest using photo or brochure paper for bright color and crisp images . Cut to black line.



Set your printer setting for "borderless printing". We highly suggest using photo or brochure paper for bright color and crisp images . Cut to black line.


## metal, plastic, glass metal, plástico, vidrio



Set your printer setting for "borderless printing". We highly suggest using photo or brochure paper for bright color and crisp images . Cut to black line.

### **State returnables** retornables del estado

- State labeled aluminum cans
- State labeled plastic bottles
- State labeled glass bottles

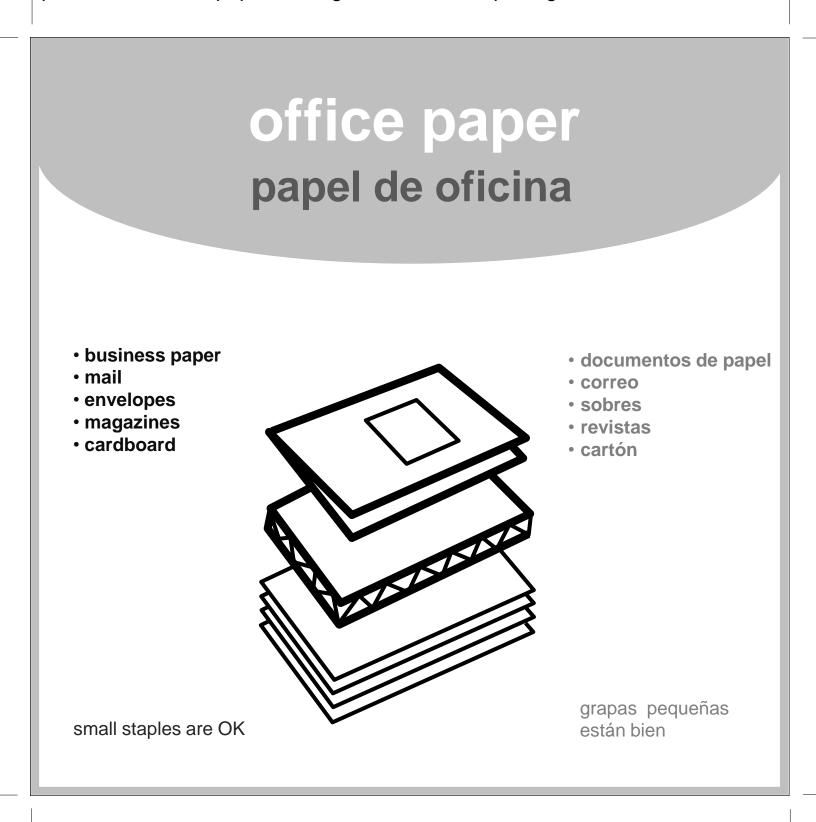


- Latas de aluminio marcadas con el nombre de su estado
- Botellas de plástico marcadas con el nombre de su estado
- Botellas de vidrio marcadas con el nombre de su estado

verifique que estén marcados con el nombre del estado

favor de vaciar y enjuagar todos los envases retornables

Set your printer setting for "borderless printing". We highly suggest using photo or brochure paper for bright color and crisp images . Cut to black line.



Set your printer setting for "borderless printing". We highly suggest using photo or brochure paper for bright color and crisp images . Cut to black line.



Set your printer setting for "borderless printing". We highly suggest using photo or brochure paper for bright color and crisp images . Cut to black line.

- hot & cold cups
- food containers
- plastic cutlery
- napkins
- food scraps ok

- tazas para bebidas calientes y frías
- envases de alimentos
- cubiertos de plástico
- servilletas
- sobras de comida

please do NOT contaminate this container with items not labeled compostable. favor de NO contaminar este contenedor con artículos que no estén marcados para composta

## compostables composta

Set your printer setting for "borderless printing". We highly suggest using photo or brochure paper for bright color and crisp images . Cut to black line.

• all rinsed, clean, labeled plásticos marcados como #1 al #7, enjuagados y limpios **#1 through #7 plastics**  aluminum aluminio latas tin cans favor de NO please do NOT contaminate with contaminar con unclean plastics or plásticos sucios o con items with residue artículos con residuos

## metal, plastic, glass metal, plástico, vidrio

Set your printer setting for "borderless printing". We highly suggest using photo or brochure paper for bright color and crisp images . Cut to black line.

- State labeled aluminum cans
- State labeled plastic bottles
- State labeled glass bottles



check for state labels

please empty and rinse all State returnables



MI 5¢

- Latas de aluminio marcadas con el nombre de su estado
- Botellas de plástico marcadas con el nombre de su estado
- Botellas de vidrio marcadas con el nombre de su estado

verifique que estén marcados con el nombre del estado

favor de vaciar y enjuagar todos los envases retornables

## **State returnables** retornables del estado


Set your printer setting for "borderless printing". We highly suggest using photo or brochure paper for bright color and crisp images . Cut to black line.



Set your printer setting for "borderless printing". We highly suggest using photo or brochure paper for bright color and crisp images . Cut to black line.

- all other non-recyclables
- all other non-compostables
- contaminated recyclables

- todo lo demás no reciclable
- todo lo demás no que no es composta
- reciclables contaminados



if in doubt, it is OK to trash rather than contaminate recyclables

en caso de duda, es mejor tirar artículos al la basura que contaminar reciclables

### trash – land fill basura

Set your printer setting for "borderless printing". We highly suggest using photo or brochure paper for bright color and crisp images . Cut to black line.

- tazas para bebidas calientes y frías
- envases de alimentos
- cubiertos de plástico
- servilletas
- sobras de comida

#### composta

# compost

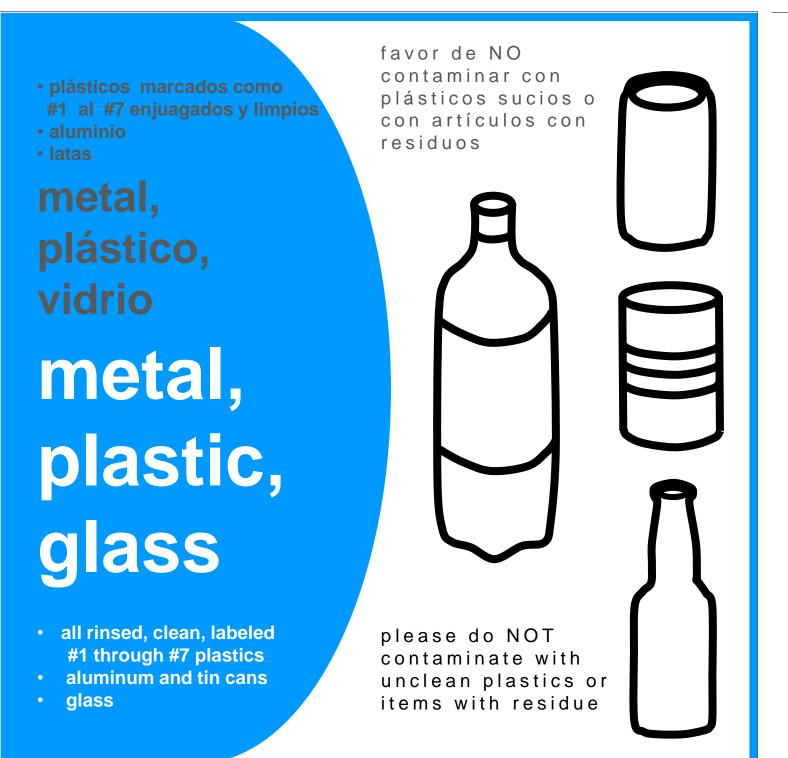
- hot & cold cups
- food containers
- plastic cutlery
- napkins
- food scraps ok

favor de NO contaminar este contenedor con artículos que no estén marcados para composta



please do NOT contaminate this container with items not labeled compostable.

Set your printer setting for "borderless printing". We highly suggest using photo or brochure paper for bright color and crisp images . Cut to black line.



Set your printer setting for "borderless printing". We highly suggest using photo or brochure paper for bright color and crisp images . Cut to black line.

- Latas de aluminio marcadas con el nombre de su estado
- Botellas de plástico marcadas con el nombre de su estado
- Botellas de vidrio marcadas con el nombre de su estado

#### retornables del estado

# state returnables

- State labeled aluminum cans
- State labeled plastic bottles
- State labeled glass bottles

favor de vaciar y enjuagar todos los envases retornables

verifique que estén marcados con el nombre del estado

MI 50

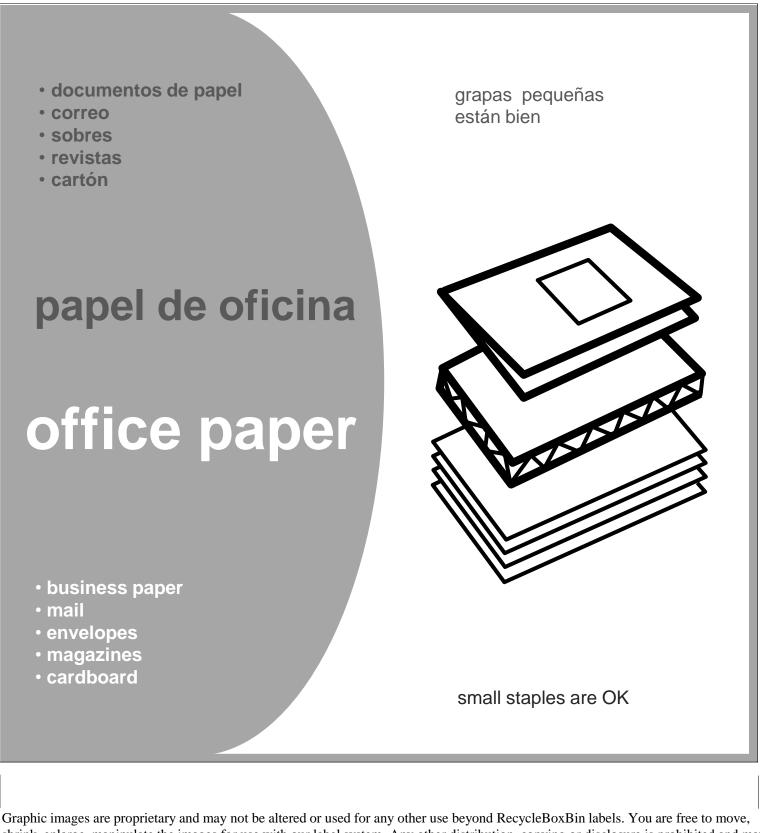
MI 5¢

MI 5¢

check for state labels

please empty and rinse all State returnables

Set your printer setting for "borderless printing". We highly suggest using photo or brochure paper for bright color and crisp images . Cut to black line.



shrink, enlarge, manipulate the images for use with our label system. Any other distribution, copying or disclosure is prohibited and may be unlawful. We accept no responsibility for changes made to this document or any alterations after transmission from our office.

Set your printer setting for "borderless printing". We highly suggest using photo or brochure paper for bright color and crisp images . Cut to black line.


- todo lo demás no reciclable
- todo lo demás no que no es composta
- reciclables contaminados

#### basura

# trash – Iand fill

- all other non-recyclables all other non-compostables
- contaminated recyclables

en caso de duda, es mejor tirar artículos al la basura que contaminar reciclables



if in doubt, it is OK to trash rather than contaminate recyclables

Set your printer setting for "borderless printing". We highly suggest using photo or brochure paper for bright color and crisp images . Cut to black line.

### compostables

- hot & cold cups
- food containers
- plastic cutlery
- napkins
- food scraps ok

please do NOT contaminate this container with items not labeled compostable.

Set your printer setting for "borderless printing". We highly suggest using photo or brochure paper for bright color and crisp images . Cut to black line.



please do NOT contaminate with unclean plastics or items with residue

Set your printer setting for "borderless printing". We highly suggest using photo or brochure paper for bright color and crisp images . Cut to black line.

### state returnable bottles/cans



- State labeled plastic bottles
- State labeled glass bottles

check for state labels

E	

#### please empty and rinse all State returnables


Set your printer setting for "borderless printing". We highly suggest using photo or brochure paper for bright color and crisp images . Cut to black line.



Set your printer setting for "borderless printing". We highly suggest using photo or brochure paper for bright color and crisp images . Cut to black line.

### landfill - trash

- all other non-recyclables
- all other non-compostables
- contaminated recyclables

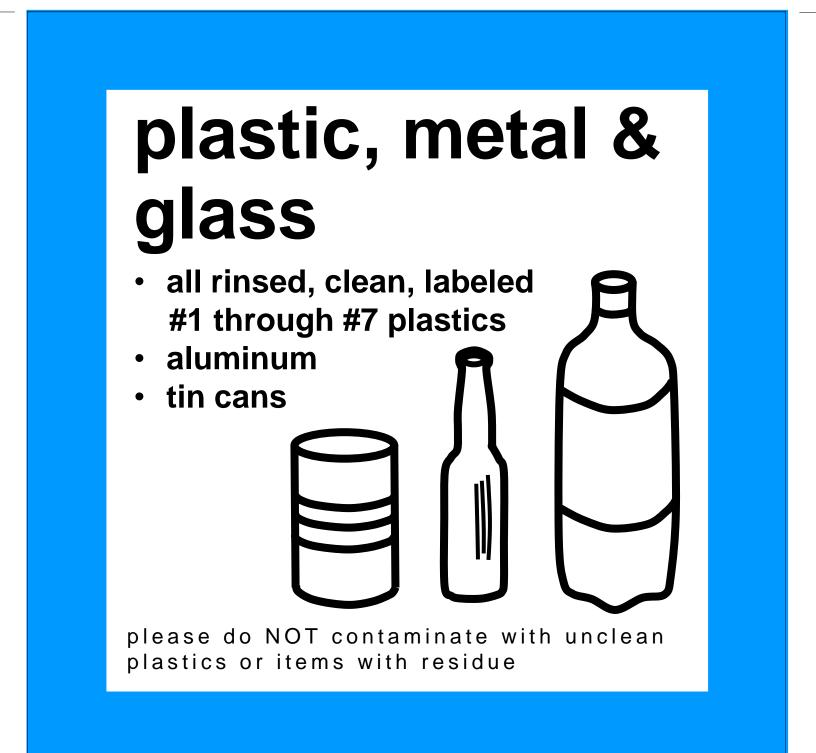


if in doubt, it is OK to trash rather than to contaminate recyclables

Set your printer setting for "borderless printing". We highly suggest using photo or brochure paper for bright color and crisp images . Cut to black line.



Set your printer setting for "borderless printing". We highly suggest using photo or brochure paper for bright color and crisp images . Cut to black line.



Set your printer setting for "borderless printing". We highly suggest using photo or brochure paper for bright color and crisp images . Cut to black line.



Set your printer setting for "borderless printing". We highly suggest using photo or brochure paper for bright color and crisp images . Cut to black line.



Set your printer setting for "borderless printing". We highly suggest using photo or brochure paper for bright color and crisp images . Cut to black line.



Set your printer setting for "borderless printing". We highly suggest using photo or brochure paper for bright color and crisp images . Cut to black line.

### compostables

- hot & cold cups
- food containers
- plastic cutlery
- napkins
- food scraps OK

### please do NOT contaminate this container with items not labeled compostable.

Set your printer setting for "borderless printing". We highly suggest using photo or brochure paper for bright color and crisp images . Cut to black line.

### plastics metal & glass

- all rinsed, clean, labeled
   #1 through #7 plastics
- aluminum
- tin cans
- all clean glass colors OK

### please do NOT contaminate with unclean containers or items with residue

Set your printer setting for "borderless printing". We highly suggest using photo or brochure paper for bright color and crisp images . Cut to black line.

### returnable deposit bottles & cans

- State labeled aluminum cans
- State labeled plastic bottles
- State labeled glass bottles

### please empty and rinse all State returnables

Set your printer setting for "borderless printing". We highly suggest using photo or brochure paper for bright color and crisp images . Cut to black line.

# office paper

- business paper
- mail, envelopes
- magazines
- cardboard
- small staples are OK

Set your printer setting for "borderless printing". We highly suggest using photo or brochure paper for bright color and crisp images . Cut to black line.

# landfill - trash

all other non-recyclables

- all other non-compostables
- contaminated recyclables

if in doubt, it is OK to trash rather than to contaminate recyclables

Set your printer setting for "borderless printing". We highly suggest using photo or brochure paper for bright color and crisp images . Cut to black line.

### compostables

- hot & cold cups
- food containers
- plastic cutlery
- napkins
- food scraps OK

please do NOT contaminate this container with items not labeled compostable.



Set your printer setting for "borderless printing". We highly suggest using photo or brochure paper for bright color and crisp images . Cut to black line.

### plastic, metal & glass

- all rinsed, clean, labeled #1 through #7 plastics
- aluminum & tin cans
- glass all colors

please do NOT contaminate with residue, rinse items before recycling



Set your printer setting for "borderless printing". We highly suggest using photo or brochure paper for bright color and crisp images . Cut to black line.

### returnable deposit bottles/cans

- State labeled aluminum cans
- State labeled plastic bottles
- State labeled glass bottles

#### please empty and rinse all State returnables



Set your printer setting for "borderless printing". We highly suggest using photo or brochure paper for bright color and crisp images . Cut to black line.

# office paper

- business paper
- mail, envelopes
- magazines
- cardboard
- small staples are OK



Set your printer setting for "borderless printing". We highly suggest using photo or brochure paper for bright color and crisp images . Cut to black line.

# landfill - trash

all other non-recyclables

- all other non-compostables
- contaminated recyclables

if in doubt, it is OK to trash rather than to contaminate recyclables

Set your printer setting for "borderless printing". We highly suggest using photo or brochure paper for bright color and crisp images . Cut to black line.

### compostables



hot & cold cups
food containers

napkinsfood scraps OK

plastic cutlery

please do NOT contaminate this container with items not labeled compostable.

Set your printer setting for "borderless printing". We highly suggest using photo or brochure paper for bright color and crisp images . Cut to black line.



Set your printer setting for "borderless printing". We highly suggest using photo or brochure paper for bright color and crisp images . Cut to black line.

### state returnable bottles/cans



- State labeled aluminum cans
- State labeled plastic bottles
- State labeled glass bottles

please empty and rinse all State returnables

Set your printer setting for "borderless printing". We highly suggest using photo or brochure paper for bright color and crisp images . Cut to black line.



Set your printer setting for "borderless printing". We highly suggest using photo or brochure paper for bright color and crisp images . Cut to black line.

# landfill - trash

all other non-recyclables

- all other non-compostables
- contaminated recyclables

if in doubt, it is OK to trash rather than to contaminate recyclables

Set your printer setting for "borderless printing". We highly suggest using photo or brochure paper for bright color and crisp images . Cut to black line.



Set your printer setting for "borderless printing". We highly suggest using photo or brochure paper for bright color and crisp images . Cut to black line.




Set your printer setting for "borderless printing". We highly suggest using photo or brochure paper for bright color and crisp images . Cut to black line.



Set your printer setting for "borderless printing". We highly suggest using photo or brochure paper for bright color and crisp images . Cut to black line.

### batteries

- AAA, AA, C, D & 9V
- all alkaline and carbon zinc
- all mercuric-oxide (button)
- silver-oxide and zinc-air (button)
- all lithium
- all rechargeable




Do not place leaking batteries in container

Set your printer setting for "borderless printing". We highly suggest using photo or brochure paper for bright color and crisp images . Cut to black line.

# ink cartridges

- all cartridge types
- black
- color



Do not place leaking cartridges in container

Set your printer setting for "borderless printing". We highly suggest using photo or brochure paper for bright color and crisp images . Cut to black line.

