Ynata Cottage

Guest Information



Contents

- 1. Appliance Information
- 2. Heating & Hot Water Information
- 3. WiFi
- 4. Recycling & Waste Information
- 5. Parking Guidance
- 6. Bus Timetable
- 7. Local Information
- 8. Emergency & Contact Information
- 9. Health & Safety

1 - Appliance Information

Ynata is fitted with a range of facilities to make your holiday more enjoyable. Some key points are listed below, and the manuals for each are in the end of this folder or can be found on the cottage website using this link.

https://ynata-cottages.co.uk/cottage-manuals

Information on heating and hot water is in section 8 of this folder.

Kitchen

The kitchen is fitted with all electric appliances. Each appliance has a fused switch at worktop height. Each switch is labelled. The single socket under the illuminated shelves is connected to the fridge switch.

All appliances have instruction manuals which are included at the end of this folder. You can also view the instruction manuals on the cottage's website using the link below https://ynata-cottages.co.uk/cottage-manuals

Induction Hob

The hob is an induction hob and requires pans made from stainless steel or cast iron. Other types of cookware such as aluminium, copper, glass, anodised or ceramic will not work unless they have an induction plate built into the base. The hob will show a symbol "F" and will not heat up.

Note that some pans are manufactured with multi layer bases for induction hobs. We understand that these pans can at times make cracking noises which is perfectly normal.

Even though it is an induction hob, there can be some residual heat after cooking. The hob will show a "H" symbol until it is safe to touch.

Washing Machine

There is a washing machine fitted to the left most cupboard. There is no tumble dryer however a drying rail is provided.

Cutlery

All the cutlery is in an internal drawer inside the top drawer of the pan drawer unit to the right of the hob.

Bang & Olufsen Speaker

There is a B&O bluetooth speaker normally located in the kitchen. Whilst this is a portable speaker, we do ask that you do not remove this from the property.

2 - Heating & Hot Water

Ynata is fitted with a smart electric heating system as well as a log burner. Hot water is provided using a thermal battery.

Hot Water - See Diagram Opposite

Yanata is fitted with a Sunamp Thermino thermal battery which stores energy and heats water on demand. The system is set on a timer to automatically fully recharge the battery twice per day. A single full battery charge is normally adequate for any daily needs hence 2 charges should mean constant hot water is available.

In the unlikely event that the hot water runs out, you can manually turn on the system. The switch is in the kitchen above the dishwasher, marked as hot water. There is an Override button on the front of the unit. Press the button and the On LED will illuminate red. Ensure that the double pole switch is always left turned on. The battery will take around 15-20 minutes to charge enough to provide hot water. The system will reset at the next timed recharge.

Heating - See Diagram Opposite

Ynata is fitted with a smart electric heating system with designer radiators run by Ecostrad IQ smart heating elements . The system will run automatically, taking into account external temperatures, to keep the house at a comfortable level.

You can over ride the system at each radiator, to either turn on/off or change the set temperature. At the bottom of each radiator is a digital dial. Press anywhere on the dial once to activate the dial. The dial will then display the current time if the radiator is off, or the set temperature if the radiator is on.

If the radiator is off, press the standby/on "button" at the top of the dial. The time will disappear and be replaced by a temperature. The radiator is now on.

There are up/down arrows on the left/right of the dial which you can use to adjust the set temperature. Note that the radiator will reset at the next programmed event.

Be aware that the radiators will sense open windows and will turn off if windows are left opened for longer than 30 minutes. In addition if a room is sensed to be empty for over 90 minutes the radiator will turn off until the next programmed event.

Log Burner

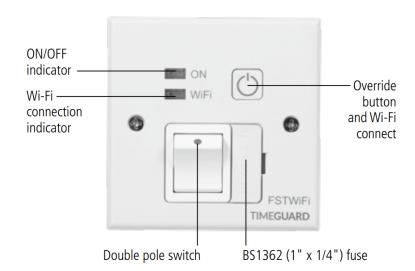
Yanata is fitted with a Woodwarm Fireview 5kw wood burner. You will be provided with some logs to get started, as well as firelighters and kindling. The manual for the stove is included at the end of this folder which includes lighting advice if you are new to log burners.

Slide the lever to the left to help the stove get started (lift and push hard to the left). Once the stove is running and the logs are well alight, slide the lever to the centre otherwise you will burn through logs very fast. This will also maximise the heat produced for the room.

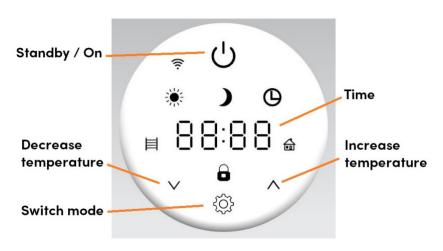
The stove can only burn wood and is not designed to burn coal or similar. There is an ash bucket on the hearth for hot ash. Please do not put hot ash in the wheelie bins, they will melt!

The stove has a HETAS certificate, which is displayed inside the electrical box above the doorway from the kitchen into the dining room. The stove is fitted with a new liner (Nov 2022) and there is a heat/carbon monoxide sensor on the ceiling. The stove is tested and maintained annually.

Sunamp Hot Water Override



Ecostrad IQ Radiator Control



3 - Wifi

Ynata is provided with high speed fibre Wi Fi. The plan has unlimited data.

Login Information

Wifi name - SKYDQBTN Password - P9FXrCtrKhB6

Wifi Booster

Ynata has 2ft thick solid granite walls. There is a booster box fitted into the rear bedroom to ensure good wifi availability throughout the cottage.

Please leave this booster plugged in. You do not need to login to this separately.

4 - Recycling & Waste Information

At the rear of the property is a general waste wheelie bin, as well as recycling bins. The bins are emptied regularly and will be moved to the end of the rear on certain days to allow them to be emptied.

This will be done for you but be aware that on occasion they will have been moved to the end of the lane.

5 - Parking Guidance

Trefor village grew up in the mid 1800s and wasn't designed for cars. Narrow roads mean parking needs some thought but its normally possible to park nearby

Unloading

We recommend that you park temporarily in the rear lane to unpack (O on the map opposite). The key boxes are located here and you can move your belongings directly into the cottage from there.

Please do not park in the rear lane permanently as this will block access to the other cottages. The lane is narrow enough that it can be hard to get wheelie bins past parked cars.

Normal Parking

PLEASE DO NOT PARK ACROSS THE ROAD FROM THE FRONT OF THE COTTAGE!

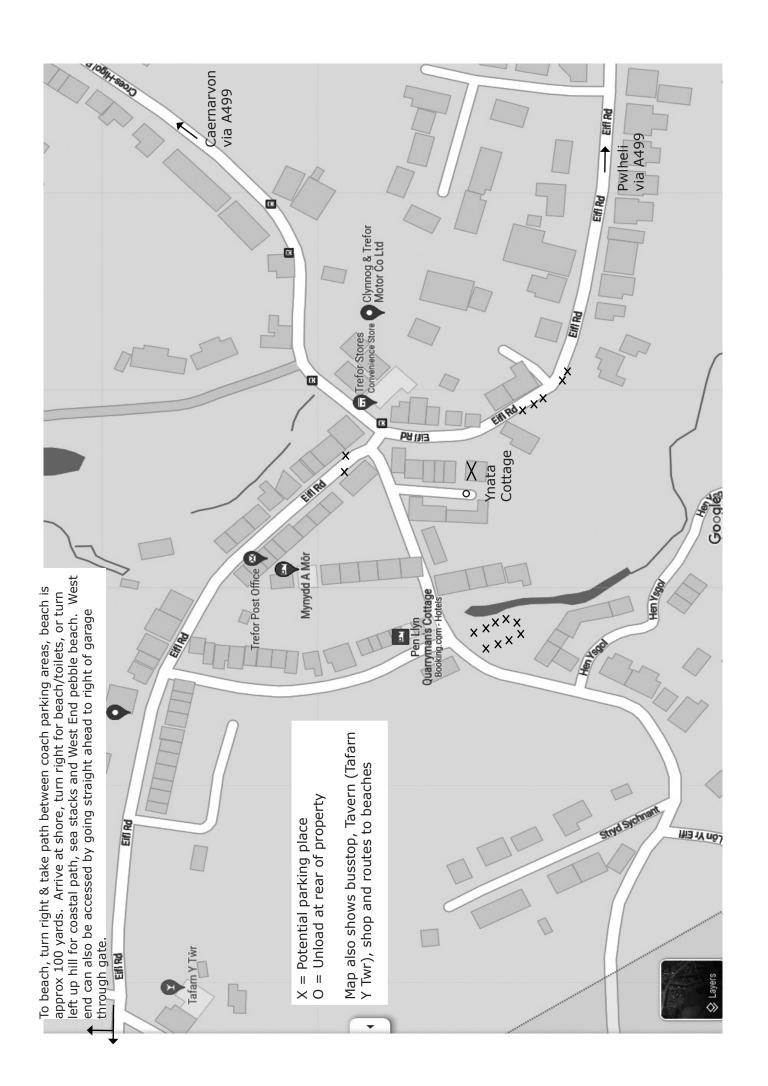
Whilst it looks as if there may be room in front of the cottage opposite, large buses use the road hourly and only just fit through. There is no room to leave a car opposite the cottage and leave room for the bus.

Parking Options

A map showing possible parking locations is shown on the right, with options marked by X's The best place to park is around 30m from the front of the property. From the front of the property, head uphill along Eifl Rd. There are usually 2 or 3 spaces on the right hand side of the road here.

Further down Eifl Rd towards the tavern there are usually plenty of spaces.

Finally there is a small carpark on the road that runs past the rear lane. This is marked on the map by a cluster of crosses next to the stream. This is the furthest you are likely to need to park.



6 - Bus Information

Trefor has a great bus service. The number 12 bus runs hourly from 7 in the morning until late in the evening.

The service runs from Pwlheli to Caernarfon. The bus stop is 50 yards from the cottage near the village shop.

Pwllheli - Trefor - Caernarfon								N=6	MAN /	CLYN	VOG A	BERWYN / CLYNNOG AND TREFOR 12	FOR	12
Llun i Sadwrn Dim ar Wyliau Cyhoeddus	hoeddus		o/fro	o/from 01/06/21	21	Mor	nday	to Sa	turda	y Exc	sept F	Monday to Saturday Except Public Holidays	Holid	lays
PWLLHELI , Gorsaf Bws/Bus Station (C)	0740 0840 0940 1040 1140 1240 1340 1440 1550 1640 1740 1825 1940 2110	40 0940	1040	1140	240 1	340 1	, 044	550 1	. 049	1740	1825	1940	2110	
Pwllheli, Ysbyty Bryn Beryl	0745 0845 0945 1045 1145 1245 1345 1445 1555 1645 1745 1830 1945 2115	45 0945	1045	1145 ′	245 1	345 1	445	555 1	. 645	1745	1830	1945	2115	
Y Ffôr	0748 0848 0948 1048 1148 1248 1348 1448 1558 1648 1748 1833 1948 2118	48 0948	1048	1148	248 1	348 1	448	558 1	. 849	1748	1833	1948	2118	
Llanaelhaearn	0754 08	0754 0854 0954 1054 1154 1254 1354 1454 1604 1654 1754 1839 1954 2124	. 1054	1154′	254	354 1	454	604	654	1754	1839	1954	2124	
TREFOR	0700 0800 0900 1000 1100 1200 1300 1400 1500 1610 1700 1800 1845 2000 2130	00 1000	1100	1200 1	300 1	1400 1	200	1610 1	200	1800	1845	2000	2130	
Clynnog Fawr	0706 0806 0906 1006 1106 1206 1306 1406 1506 1616 1706 1806	06 1006	1106	1206′	306 1	406 1	206	616 1	. 902	1806	:	2006	:	
Pontllyfni	0710 0810 0910 1010 1110 1210 1310 1410 1510 1620 1710 1810	10 1010	1110	1210 1	310 1	1410 1	210	620 1	710			2010	:	
Parc Glynllifon	0713 0813 0913 1013 1113 1213 1313 1413 1513 1623 1713 1813	13 1013	1113	1213 ′	313 1	1413 1	513 '	623 1	713	1813	į	2013	i	
Llanwnda	0717 0817 0917 1017 1117 1217 1317 1417 1517 1627 1717 1817	17 1017	1117	1217	1317 1	1417 1	517	627 1	717	1817	į	2017	į	
BONTNEWYDD	0720 0820 0920 1020 1120 1220 1320 1420 1520 1630 1720 1820	102C	1120	1220	320 1	420 1	220	630 1	. 024	1820	i	2020	:	
CAERNARFON, Safle/Stop (C)	0725 0825 0925 1025 1125 1225 1325 1425 1525 1635 1725 1825	25 1025	1125	1225 ′	325	425 1	525 ′	635 1	725	1825		2025	:	
CAERNARFON, Safle/Stop (C)	0730 0835 0940 1040 1140 1240 1340 1440 1540 1640 1740 1900 2030	35 0940	1040	1140 ′	240 1	340 1	440	540 1	. 049	1740	1900	2030		
BONTNEWYDD	0735 0840 0945 1045 1145 1245 1345 1445 1545 1645 1745 1905 2035	40 0945	1045	1145′	245	345 1	445 ,	545	. 645	1745	1905	2035		
Llanwnda	0738 0843 0948 1048 1148 1248 1348 1448 1548 1648 1748 1908 2038	43 0948	1048	1148	248 1	348 1	448	548 1	. 849	1748	1908	2038		
Parc Glynllifon	0742 08	0742 0847 0952 1052 1152 1252 1352 1452 1552 1652 1752 1912 2042	1052	1152′	252	352 1	452 ′	552	. 799	1752	1912	2042		
Pontllyfni	0745 0850 0955 1055 1155 1255 1355 1455 1555 1655 1755 1915 2045	50 0955	1055	1155 /	1255 1	1355 1	455 '	555 1	. 659	1755	1915	2045		
Clynnog Fawr	0748 08	0748 0853 0958 1058 1158 1258 1358 1458 1558 1658 1758 1918 2048	1058	1158′	258 1	358 1	458 ′	558 1	. 859	1758	1918	2048		
TREFOR	0705 0755 0900 1005 1105 1205 1305 1405 1505 1605 1705 1805 1925 2055	00 1005	1105	1205 1	305 1	405 1	202	605 1	. 302	1805	1925	2055		
Llanaelhaearn	0711 0801 0906 1011 1111 1211 1311 1411 1511 1611 1711 1811 1929 2059	06 1011	1111	1211	311 1	1411 1	511,	611 1	711	1811	1929	2059		
Y Ffôr	0717 0807 0912 1017 1117 1217 1317 1417 1517 1617 1717 1817 1933 2103	12 1017	1117	1217	317 1	1417 1	517	617 1	717	1817	1933	2103		
Pwllheli, Ysbyty Bryn Beryl	0720 0810 0915 1020 1120 1220 1320 1420 1520 1620 1720 1820 1936 2106	15 1020	1120	1220	320 1	1420 1	250	620 1	. 02/	1820	1936	2106		
PWLLHELI, Gorsaf Bws/Bus Station (C)	0725 0815 0920 1025 1125 1225 1325 1425 1525 1625 1725 1825 1940 2110	20 1025	1125	1225 ′	1325 1	1425 1	525	625 1	725	1825	1940	2110		

PWIInell - I retor - Caernarton						
Suliau a Gwyliau Cyhoeddus					o/from 02/05/21	Sundays
PWLLHELI , Gorsaf Bws/Bus Station (C) 1200 1400 1625 1810	1200	1400	1625	1810		CAERNARFON, Safle/Stop (C)
Abererch	-	-	_	_		BONTNEWYDD
Hafan y Môr / Haven	_	_	-	_		Llanwnda
Chwilog	-	_	_	_		Parc Glynllifon
PwIlheli, Ysbyty Bryn Beryl	1205	1405	205 1405 1630 1815	1815		Pontllyfni
Y Ffôr	1208	1408	1208 1408 1633 1818	1818		Clynnog Fawr
Llanaelhaearn	1214	1414	1214 1414 1639 1824	1824		TREFOR 11
TREFOR	1220	1420	1220 1420 1645 1830	1830		Llanaelhaearn 11
Clynnog Fawr	1226	1426	1226 1426 1651	_		Y Ffôr 11
Pontllyfni	1230	1230 1430 1655	1655	_		Pwllheli, Ysbyty Bryn Beryl 11
Parc Glynllifon	1233	1433	1233 1433 1658	_		Chwilog
Llanwnda	1238	1238 1438 1703	1703	_		Hafan y Môr / Haven
BONTNEWYDD	1240	1240 1440 1705	1705	_		Abererch
CAERNARFON	1245	1445	1245 1445 1710	_		PWLLHELI 11

130

1340 1610

44 .

1315 1545 1

1308 1538

& Public Holidays

Dogs are not permitted on this service (except Guide dogs and assistance dogs)

1348 1615 1805

Gwynedd Council accepts no liability due to any inconvenience caused or costs or losses incurred as a result of any inaccuracies in this publication Nid yw Cyngor Gwynedd yn derbyn unrhyw atebolrwydd oherwydd anghyfleustra, cost neu golled a achoswyd o ganlyniad i unrhyw anghywirdeb yn y cyhoeddiad hwn

Ni chaniateir cŵn ar y gwasanaeth hwn (ac eithrio cŵn tywys a chŵn cymorth)

7 - Local Information

There is a large amount of local information on the cottage's website, with recommendations for local beaches, activities and restaurants for example. You can visit the cottages site on

www.ynata-cottages.co.uk

Village Shop

There is a village shop around 50 yards from the cottage. Turn left out of the front door and follow the road down the hill. The shop is on the right. It takes card/contactless payments.

The shop is open 7.00am - 9.00pm Mon-Sat, and 8.00am - 8.00pm on Sundays.

Pub - Tafarn Y Twr

Tafarn-Y -Twr (known locally as "The Tower"), is located at the bottom of Eifl Rd (see map in parking section). The pub often runs promotions and events during summer. There is outdoor seating and the pub welcomes dogs.

Opening times vary, it is best to check their page on Facebook to get the current opening times.

It runs normal hours during summer and reduced hours in winter. The current winter reduced hours are;

Monday - CLOSED

Tuesday - CLOSED

Wednesday - 17:00 - 23:00

Thursday - CLOSED

Friday - 17:00 - 00:00

Saturday - 15:00 - 00:00

Sunday - 15:00 - 21:30

Beaches

There are 2 beaches in Trefor, the main beach and West End beach.

The main beach has a toilet block, sandy beach and a large pier. The main beach can be accessed by car by heading through the village in the direction of Caernarfon, and taking Beach Road. You can also walk to the beach on a footpath at the bottom of Eifl Rd nr the pub. The beach is around 300m on foot from the cottage.

The second beach is known locally as West End beach. This is accessed also from the bottom of Eifl Rd, by carrying on straight through a large gate to the right of the garage. It is possible with care to drive and park near to this beach. West End beach is a pebble beach in a stunning location under the slopes of Yr Eifl.

You can walk between the two beaches using the well signposted coastal path, where you will pass the sea stacks.

8 - Emergency Information

Fire Information

There is a dry powder fire extinguisher, and a fire blanket located in the tall larder cupboards in the dining room. Information on the extinguisher is fitted to the inside of the larder cupboard door

For a large fire please do not try to fight the fire but evacuate the property and call the fire brigade on 999

Water

The stopcock for the house is in the rear of right hand larder cupboard in the dining room.

Minor Injury - First Aid

There is a fully equipped commerical first aid kit located in the tall larder cupboards in the dining room.

Minor Injury Unit

Bryn Beryl Hospital Minor Injury Unit, Caernarfon Road, Pwllheli, LL53 6TT.

Tel: 03000 850014

Accident & Emergency Unit

Ysbyty Gwynedd - Emergency Department, Penrhos Road, Penrhosgarnedd, Bangor,

LL57 2PW

Tel: 01248 384384

Police Station

North Wales Police Station, High St, Porthmadog LL49 9NU

Phone: 0300 330 0101

Chemist

Rowlands Pharmacy, Open 9-5.30 Monday to Saturday.

Y Maes, Pwllheli LL53 5HA

Phone: 01758 612656

Vet

Milfeddygon Deufor, Y Ffôr, Pwllheli LL53 6UB

Mon-Fri: 8.30 - 5.30, Sat: 8.30 - 12.00

01766 810277

Cottage Emergency Contact

If there is an emergency problem that requires you to contact the cottage owner then please dial 07545 549042. If there is no answer then please leave a text message and we will get back to you ASAP. Your main booking agent will also have emergency numbers which will have been supplied with your booking.

9 - Health & Safety

Fire

The cottage is fitted with mains smoke, carbon dioxide and heat alarms. The alarms are linked so that any alarm triggering will sound all the alarms in the house.

Please do not bring and use candles in the cottage as these are likely to set off the alarms.

Lost Keys

You will receive a code for the large keybox to the rear of the property as part of the booking procedure.

If you lose the keys to the cottage, there is a second lock box containing a second spare set of keys. The code to this box is different so you will need to use either the contact number in the booking information to call to receive this code or call 07545 549042.