


Ramadan Activity Pack from the Child Foundation Center

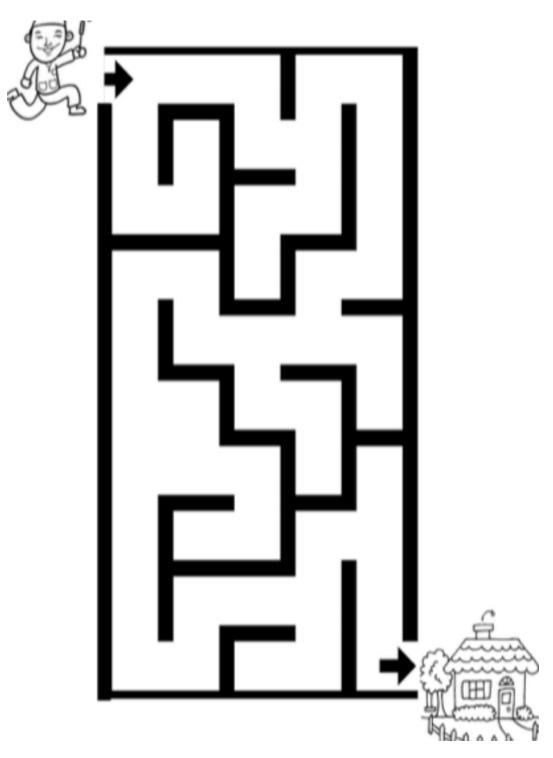
Free downloadable activities

Childfoundationcenter.com

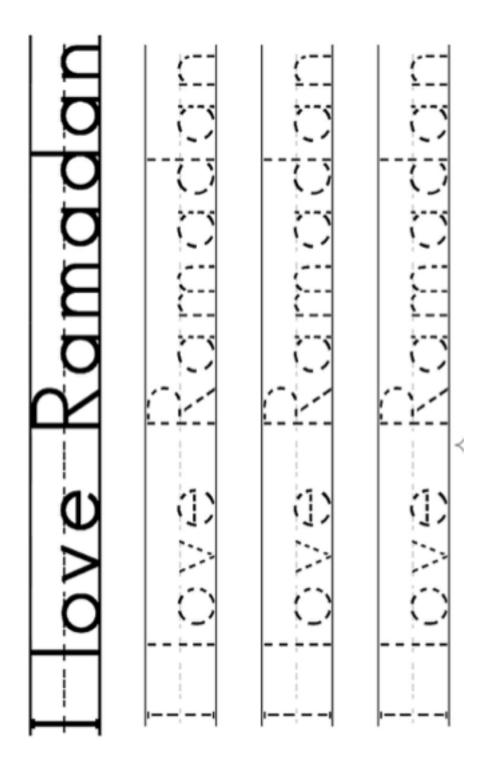


Activity 1-


Help Yousif find his way home for Iftaar. Chose this opportunity to talk to children about Iftaar and why we fast during Ramadan



Teach children why Ramadan is so important and why they should embrace it. Emphasise the importance of family and the spirit of giving during this holy month.

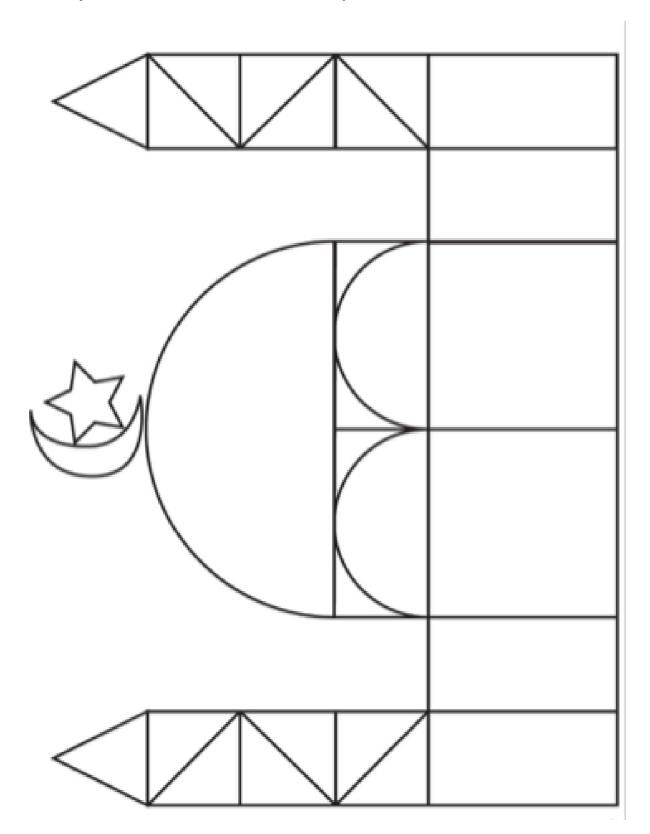


Help everyone in the family – young and old find their way to Tarawih Prayers in the Mosque.

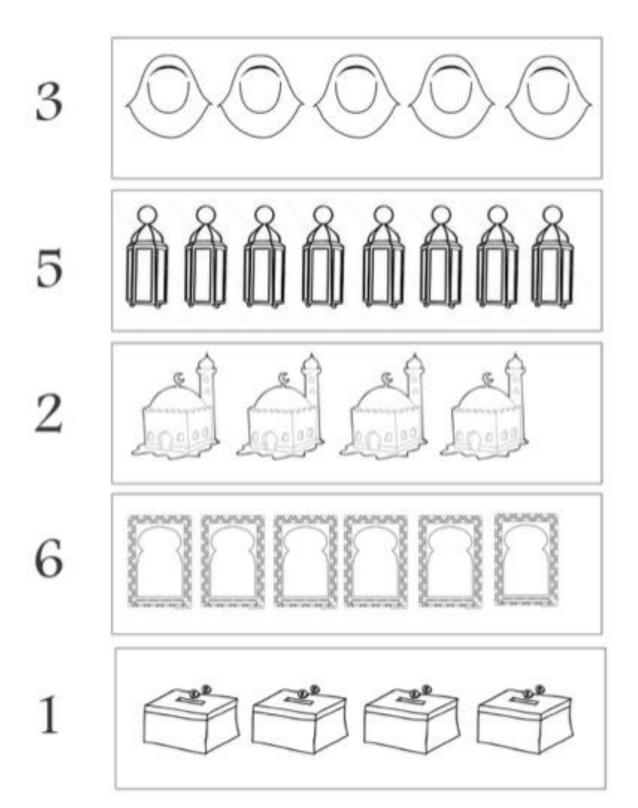


٨

Make your own beautiful colourful mosque

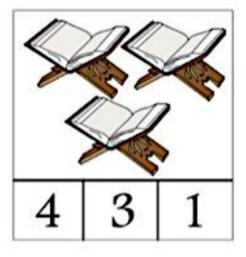


Colour the correct amount of images

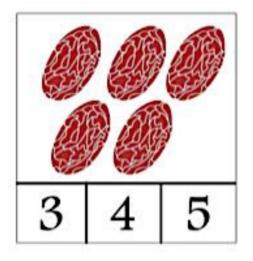


Circle the correct answer below


a) How many times did Faatimah read the Quran in the month of Ramadan?



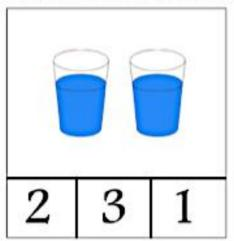
b) How many dates did Yusuf eat at iftar?



c) How many times did Ibrahim make sujood for Fajr prayers?



d) How many glasses of water did Aminah drink for sahur?



Charity can mean more than just giving money or food during Ramadan. Try and decipher the code to find other ways

	1	2	3	4	5
Α	Α	В	С	D	E
В	F	G	Н	1	J
С	к	L	М	Ν	0
D	Ρ	Q	R	S	Т
Ε	U	V	w	X	Y

R4	D4	43	83	A1	D3	84	DS	FS.
D.4	04	10	03	11	03	04	05	63








Connect the dots to reveal the picture




Ramadan is about doing good deeds for others. Circle the good deeds in the picture and cross out the bad deeds.



A) Cut the plate out and use the following template to paste the food you would like to eat at Iftaar.



B) Cut the food you would like to eat for Iftaar and paste onto the plate (from the previous activity).



Ramadan Word Search

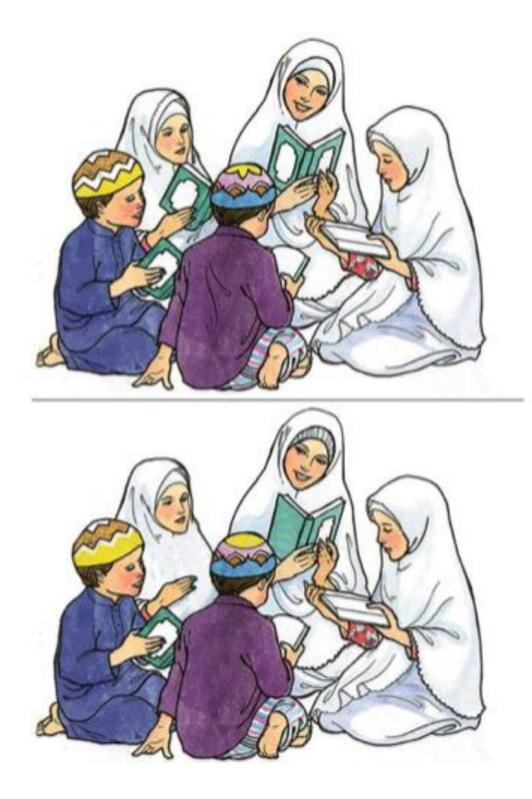
I	J	A	K	R	٧	В	w	w	J	0	s	A	В	J
F	M	С	A	R	Y	A	D	Z	к	0	P	н	×	Q
Q	U	S	v	Q	т	N	Ε	Т	D	У	S	Z	I	S
J	P	н	R	Y	C	S	Y	W	I	L	×	0	D	R
B	т	B	Т	R	R	L	Z	A	к	A	A	Т	J	W
J	M	Ρ	R	A	Y	Е	R	B	С	J	S	Ρ	J	A
A	Е	0	F	M	P	F	R	×	z	Е	Е	W	L	Т
M	R	W	т	A	G	0	т	M	т	Q	S	V	0	Y
A	С	R	V	D	s	S	D	A	٧	V	Y	S	т	Y
S	Y	V	U	A	Y	т	D	Ρ	R	т	D	N	в	G
J	κ	к	т	N	Q	V	I	F	Ι	A	Y	V	V	M
I	Ε	0	I	D	в	υ	C	N	N	S	W	н	F	0
D	v	Ι	F	т	A	R	R	0	G	V	N	Ι	н	U
U	×	H	0	D	С	I	D	A	E	т	W	A	н	J
D	R	M	Z	C	Ρ	Т	В	M	N	S	к	A	Ρ	J
RAN	RAMADAN			M	AS	JI	5	FASTING			ZAKAAT			
DA'	14				UR			PF	AY	ER		TA	RA	WIH

Ramadan Word Search 2


R F P Q N M M Z A A A N A J S M D M A S J S M D M A S N T J A R O J N T J A R O J K I Q T D S I D N S E D A D X G U S X A N

DATES FASTING MASJID RAMADAN

Spot the seven differences in the picture below



Help Maryam find her prayer mat and design a beautiful one for her by colouring it in



Poster:



Ramadan is the perfect time for activities that teach children about gratitude. Explain why it is important to be thankful for the many blessings given to us every single day and how each one is a precious gift from Allah.

Instructions:

Give a child a blank sheet of A4 paper. Help them create a poster with the heading "Alhamdullilah for..." and each day get the child to write (or draw) 1 thing they are grateful for on the poster. Keep in mind that if the poster becomes full just create another one and staple them together.

At the end of Ramadan, sit down with the child and go through all the blessings they've received. This is a wonderful way to teach children gratitude.

						Name:	
MY	' IB	A) A	- -	Cŀ	IA	RT
DAY	FASTED SOME	MADE	SALAH		DU'A	GOOD DEED	SADAQAH
RAMADAN 1							
RAMADAN 2							
RAMADAN 3							
RAMADAN 4							
RAMADAN 5							
RAMADAN 6							
RAMADAN 7							
RAMADAN 8							
RAMADAN 9							
RAMADAN 10							
RAMADAN II							
RAMADAN 12 RAMADAN 13							
RAMADAN 14							
RAMADAN 15							
RAMADAN 16							
RAMADAN 17							
RAMADAN 18							
RAMADAN 19							
RAMADAN 20							
RAMADAN 21							
RAMADAN 22							
RAMADAN 23							
RAMADAN 24							
RAMADAN 25							
RAMADAN 26							
RAMADAN 27							
RAMADAN 28							
RAMADAN 29							
RAMADAN 30							