

The best and most cost-efficient solution for applications where small, flexible and easy-to-use arms are required.



Nederman FX2 arms are made of lightweight anodized aluminium sections, with three adjustable, composite friction joints. Offering strength and durability combined with easy handling, they can be used in many types of environment. They are especially suitable for applications where small, flexible and easy-to-use arms are required.

A robust and reliable all-round arm for general applications where there is little risk of electrical discharges or attack by aggressive chemicals.

- Optimal efficiency and low noise provides safe and quiet working environment
- Ceilings, walls and floors or fixed to worktops mountings and cut2fit extension profile gives maximum installation flexibility
- The two outermost arm joints can rotate and swivel through 360°, which gives the unique maneuverability
- The lean, smooth and aesthetic design allows arms to fit in well in any environment without compromising its durability and reliability
- Highly integrated products that save customers' time and costs, as well as providing the reliability and functionality to deliver a better performance

Product name	BenchTop Extraction Arm FX2 100 Original		
Noise level (dB(A))	62 dB(A) at 265 cfm		
Installation	Indoor		
Material	Tubes in anodizied aluminium. Joints in PP plastic. Duct connectors in EPDM rubber. Minihood in PP plastic.		
Fume temperature	max 70°C		
Extraction arm diameter (in)	4 in.		
Airflow (cfm)	110 cfm - 265 cfm		
Arm length (ft)			

**( E** 

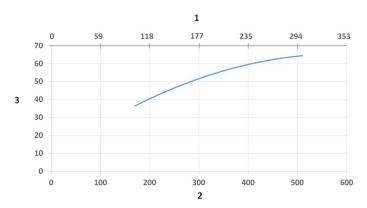


Image	Description	Weight (lbs)	Model
	FX2-ORIG-D100-L1200-Up/Down-Low	10.5 lbs	70604744
	FX2-ORIG-D100-L1200-Up-PLUS	13 lbs	70604844
A.	FX2-ORIG-D100-L1200-Up/Down-Thr	9 lbs	70604944
	FX2-ORIG-D100-L1800-Up-Low	13 lbs	70605044
	FX2-ORIG-D100-L1800-Up-PLUS	17 lbs	70605144
	FX2-ORIG-D100-L1800-Down-Low	13 lbs	70605244
A.	FX2-ORIG-D100-L1800-Down-Through	11.5 lbs	70605344
	FX2-ORIG-D100-L2400-Up-Low	15.2 lbs	70605444
	FX2-ORIG-D100-L2400-Up-PLUS	19.2 lbs	70605544



	Accessory	Part No
	FX-Bracket kit-D50/75/100-L190. Complete mounting kit, with the classic bracket,190 mm (7.48 inch) extension profile and associated parts, for mounting FX2 50/75/100 arms with 250mm from the vertical centre line of the arm to the wall	70501144
	FX2-Bracket kit-D50/75/100-L500. Complete mounting kit, with the classic bracket, 500mm (19.68 inch) extension profile and associated parts, for mounting FFX2 50/75/100 arms on the ceiling .	70377042
	FX2-Wall BRKT kit-Flat-L190-White. Complete mounting kit, with flat wall bracket, 190 mm (7.48 inch) extension profile and associated parts, for mounting FX2 50/75/100 arms with 250mm from the vertical centre line of the arm to the wall.	70377043
	FX2-Wall-P BRKT kit-D50/75/100-L190. Complete mounting kit for mounting FX2 50/75/100 plus arms with 250 mm (9.84 inch) from the vertical centre line of the arm to the wall.	70377046
	FX2-Bench bracket kit-D50/75/100, Complete mounting kit for mounting FX2 50/75/100 arms on the bench edge.	70501444
0	FX-Classic bracket-D50/75/100. The classic bracket should be used together with Cut2fit extension profile for mounting FX2 50/75/100 arms on the ceilling, wall, floor or on top of other horizontal surface.	70501244
	FX-Cut2fit extension-L1100. Cut2fit extension could be cut at any length and should be assembled together with the classic bracket for mounting FX2 50/75/100 arms on the ceiling or wall.	70501344
	FX-Cut2fit extension-L2200. Cut2fit extension could be cut at any length and should be assembled together with the classic bracket for mounting FX2 50/75/100 arms on the ceiling or wall.	70374600
	FX-Ceiling cover plate. Cover false/dropped ceiling openings caused by both extension profile and ducting.	70502644
	FX2-Ceiling cover plate-PLUS, Cover false/dropped ceiling opening caused by tube.	70377045
	FX-Combi hood-ORIGINAL-D50/75/100	70500144
China China	FX-Dome hood-ORIGINAL-D50/75/100. Transparent dome hood, made of PET-G plastic, is designed to capture high dispersion contaminants. It can be attached directly on minihood, irrespective of arm size. The ergonomics of handle design on both sides of the hood make it easier to maneuver.	70376982
	FX-Metal hood-ORIG/CHEM-D50/75/100. Powder coated white metal hood, made of aluminum, is designed to capture contaminants in high temperature, aggressive fume where corrosion resistance must be assured or dust splatter. It can be attached directly on minihood, irrespective of arm size.	70500444
S. C.	FX-Flange hood-ORIGINAL-D50/75/100. Transparent flange hood, made of PET-G plastic, is designed to maximize the capture zone without hinder objects on the bench or the user. It can be attached directly on minihood, irrespective of arm size.	70502844
	FX2-Duct connector-ORIG/CHEM-D100. Grey duct connector to ease the coupling of 100mm (4 inch) Alu duct to external 125mm (5 inch) ductwork. Please note all arms are already supplied with a duct connector as standard.	70377040
	FX2-Al duct-L1000-D75/100toD100. Aluminum duct with 100 mm (4 inch) diameter and 1000 mm (39.37 inch) length is designed to replace vertical ventilation duct above the swivel of FX2 75/100 arm. This is a good looking alternative to standard, ventilation duct.	70377058
	FX2-AI duct-L2000-D75/100toD100. Aluminum duct with 100 mm (4 inch) diameter and 2000 mm (78.74 inch) length is designed to replace vertical ventilation duct above the swivel of FX2 75/100 arm. This is a good looking alternative to standard, ventilation duct.	70377059
5	FX2-Hose support ring-D100. Place into the 100 mm (4 inch) hose to support the connection between the hose and the duct connector of the arm. A must to connect the hose to arm.	70377068
6	FX2-Hose support ring-D125. Place into the 125 mm (5 inch) hose to support the connection betwen the hose and the duct connector of the arm. A must to connect the hose to arm.	70377069



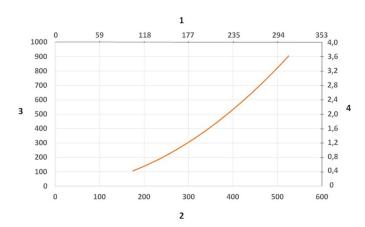


Sound Level diagram:

- 1) X- Axis: Air Flow Rate (cfm)
- 2) X- Axis: Air Flow Rate (m/h)

3) Y-Axis: Sound Pressure Level (dB) (A))



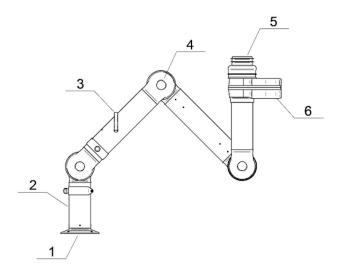


Pressure Drop diagram: 1) X- Axis: Air Flow Rate (cfm) 2) X- Axis: Air Flow Rate (m/h)

3) Y-Axis: Static Pressure Drop (Pa)

4) Y-Axis: Static Pressure Drop (in. wg.)

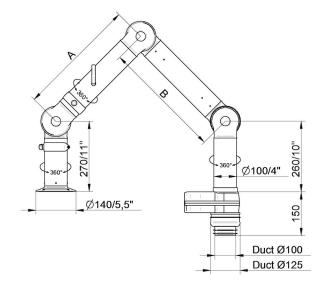




Material: 1) Flange: PP

- 2) Tubes: Aluminum, anodized 10 µm
- 3) Damper adjustment handle: Aluminum, anodized 10 µm Internal spring: Staineless steel Damper blade: Conductive TP & PP plastic
- Joints: PP with glass fibre reinforcement
   Plastic rings: PP with glass fibre reinforcement
   Axial locking rings: PP with glass fibre reinforcement
   Adjustment knobs: PA & EDS plastic
   Threaded shaft inside joints: Stainless Steel
- 5) Duct connector: EPDM Rubber
- Swivel: Aluminum, powder coating
   Rivets: Aluminum
   Bearings swivel: PP plastic with glass fibre reinforcement

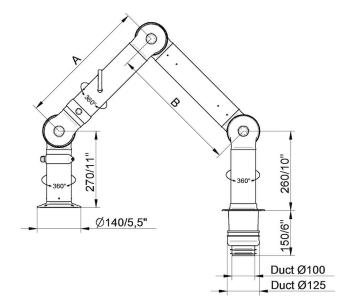




• FX2-ORIG-D100-L1200-Up/Down-Low Part number: 70604744 Max. working radius: 1170 mm (46,1 in) A: 450 mm (17,7 in) B: 450 mm (17,7 in)

• FX2-ORIG-D100-L1800-Down-Low Part number: 70605244 Max. working radius: 1770 mm (69,7 in) A: 750 mm (29,5 in) B: 750 mm (29,5 in)

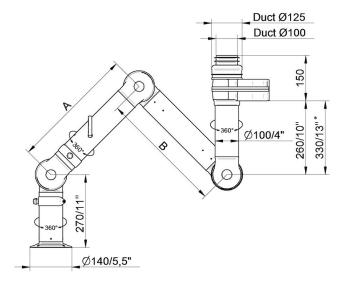




• FX2-ORIG-D100-L1200-Up/Down-Through Part number: 70604944 Max. working radius: 1170 mm (46,1 in) A: 450 mm (17,7 in) B: 450 mm (17,7 in)

• FX2-ORIG-D100-L1800-Down-Through Part number: 70605344 Max. working radius: 1770 mm (69,7 in) A: 750 mm (29,5 in) B: 750 mm (29,5 in)



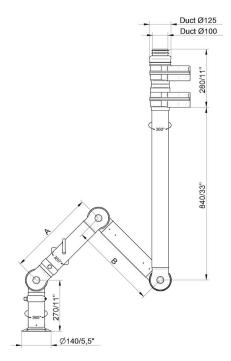


• FX2-ORIG-D100-L1200-Up/Down-Low Part number: 70604744 Max. working radius: 1170 mm (46,1 in) A: 450 mm (17,7 in) B: 450 mm (17,7 in)

• FX2-ORIG-D100-L1800-Up-Low Part number: 70605044 Max. working radius: 1770 mm (69,7 in) A: 750 mm (29,5 in) B: 750 mm (29,5 in)

\* FX2-ORIG-D100-L2400-Up-Low
Part number: 70605444
Max. working radius: 2290 mm (90,2 in)
A: 1010 mm (39,7 in)
B: 1010 mm (39,7 in)



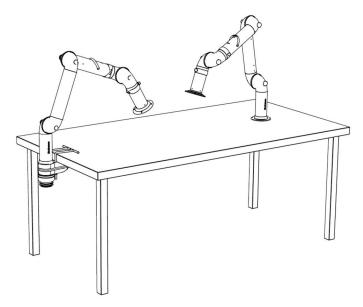


FX2-ORIG-D100-L1200-Up-PLUS Part number: 70604844 Max. working radius: 1170 mm (46,1 in) A: 450 mm (17,7 in) B: 450 mm (17,7 in)

• FX2-ORIG-D100-L1800-Up-PLUS Part number: 70605144 Max. working radius: 1770 mm (69,7 in) A: 750 mm (29,5 in) B: 750 mm (29,5 in)

• FX2-ORIG-D100-L2400-Up-PLUS
Part number: 70605544
Max. working radius: 2290 mm (90,2 in)
A: 1010 mm (39,7 in)
B: 1010 mm (39,7 in)

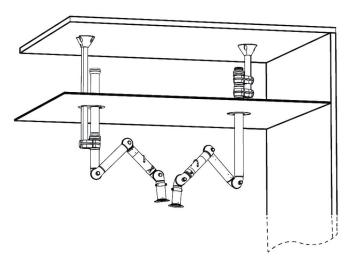




Bench mounting examples: Left: FX2-Down-Low arm with following accessories: -FX2-Bench bracket kit-D-50/75/100

Right: FX2-Down-Through arm





Ceiling mounting example: Left: FX2-Up-Low arm with following accessories:

-FX-Classic bracket

-FX-Cut2fit extension-L1100

-FX2-Alu duct

-FX2-Duct connector-ORIG/CHEM-D100

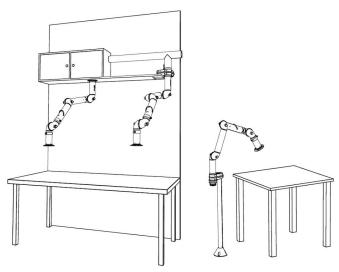
-FX-Ceiling cover plate

Right: FX2-Up-PLUS arm with following accessories:

-FX2-Bracket kit-D-50/75/100-L500

-FX2-Ceiling cover plate-PLUS





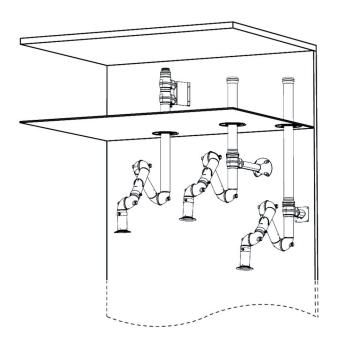
Other mounting examples: Left: Overbench cabinet mounting with FX2-Up/Down-Through arm

Middle: Shelf mounting with FX2-Up-Low arm and following accessories: -FX2-Bench bracket kit

Right: Floor mounting with FX2-Up-Low arm and following accessories: -FX-Classic bracket

-FX-Cut2fit extension-L1100





Wall mounting examples:
Left: FX2-Up-PLUS arm with following accessories:
-FX2-Wall-P BRKT kit-D-50/75/100-L190
-FX2-Ceiling cover plate-PLUS

Middle: FX2-Up-Low arm with following accessories: -FX2-Bracket kit-D-50/75/100-L500 -FX2-Ceiling cover plate-PLUS

-FX2-Alu duct

-FX2-Duct connector-ORIG/CHEM-D100

Right: FX2-Up-Low arm with following accessories:
-FX2-Wall BRKT kit-Flat-L190-White
-FX2-Ceiling cover plate-PLUS
-FX2-Alu duct
-FX2-Duct connector-ORIG/CHEM-D100