Stage 1 Marshal's Office

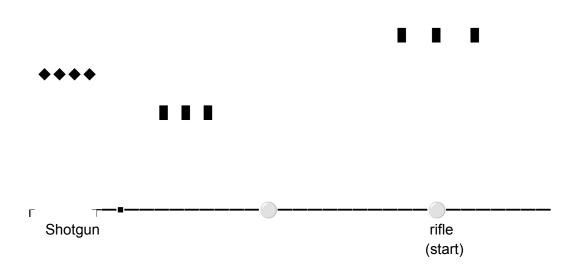
Pistol	10	Holstered
Rifle	10	On Right Barrel
SG	4	On left shelf

Shooter starts at the right barrel, hands on barrel. When ready, "Give my bullets strength." ATB

With Rifle: shoot targets in a 1-3-1 sweep from the same direction, twice.

Move to Shotgun and shoot 4 knockdowns

Move past the post and shoot the pistol targets in a 1-3-1 sweep from the same direction, twice.



Stage 2 The Corral

Pistol10HolsteredRifle10On left tableSG4On Right table

Stage Rifle on left ledge Stage SG on right ledge

Start At center of left section of fence, Hands at low surrender. When ready, "Ain't scared, got magic bullets!"

WIth pistols, put 10 rounds on target.

With Rifle put 10 rounds on target

Move to SG engage 4 KD's

 Pistol	 	shotgun

Stage 3 Wagon

Pistol	10	Holstered

- Rifle 10 On Wagon
- SG 4 On Wagon

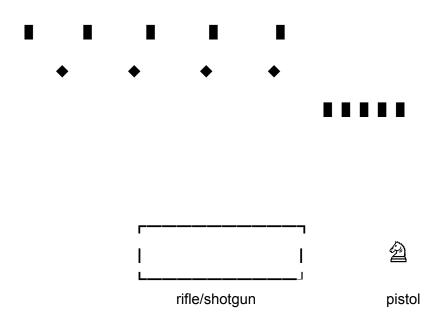
SG and rifle on wagon (anywhere)

Shooter starts at the horse in front of wagon, holding the rope. When ready: "Got me a load of bullets."

With Pistols, Put at least one round on each target

With Rifle, put at least one round on each target

Shotgun: shoot 4 KD's



Stage 4 Need for Speed

Pistol10on TableRifle10on TableSG2on Table

All guns staged on Wagon as desired, must end with SG or Pistol

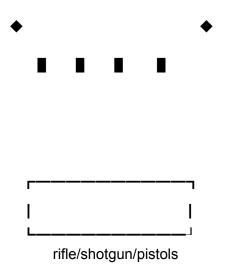
Shooter starts standing anywhere behind table, hand/s on any gun. When ready, "At least my bullets are not on the table."

Pistol: 3-2-2-3

Rifle: 3-2-2-3

SG: 2 KD's

Any combination allowed on targets, rifle and pistol hits count the same.



Stage 5 Hotel saloon

Pistol	10	Holstered
Rifle	10	In window 3
SG	6	In window 1

Shooter starts at window 1, hands on shotgun shells. When ready, "At least I got my bullets in hand."

Window 1 Engage 2 KD's, make ups can be from any position

Move to window 2 engage 2 KD's

Move to barrel, engage 2 KD's

From window 3, engage targets in alternating double taps with rifle

From window 4, engage targets in alternating double taps with pistols

