JOINT QUARTERLY PROGRESS-TO-DATE REPORT FOR CONFLUENCE METROPOLITAN DISTRICT AND AVON STATION METROPOLITAN DISTRICT DATED: JULY 1, 2024

Pursuant to HB24-1454, § 24-85-103(2.5), C.R.S., and 8 CCR 1501-11 Governor's Office of Information Technology Rules Establishing Technology Accessibility Standards (the "**Rules**"), Confluence Metropolitan District and Avon Station Metropolitan District (collectively the "**Districts**") are required to provide a progress-to-date report that demonstrates concrete and specific efforts toward compliance.

For the quarter beginning July 1,2024 the District(s) make the following report:

1. Accessibility Scan of Digital Services and Content.

The District has conducted periodic reviews of the front facing pages for accessibility and is keeping quarterly scans on file. (Exhibit A)

2. Progress on Remediation of Digital Content.

The District has initiated an inventory of all digital content to identify documents that need to be remediated and will engaged a third-party vendor to remediate documents.

3. Goal to Reach Full Compliance Under the Rules.

The District has a plan in place with a goal to have all digital content remediated by July 1, 2025.

EXHIBIT A Accessibility Scan of Digital Services and Content


https://colo-communities.org

Web Accessibility and Risk Report Prepared on 05/08/2024 - 09:12 PM

What you'll find in this report:

- 1. Your current accessibility report / risk snapshot
- 2. <u>Top accessibility issues on your site</u>
- 3. Pages that need to be fixed
- 4. Your timeline to reach accessibility
- 5. Your monthly progress tracker

NSDC















SD

(https://www.nationalspecialdistricts.org)(https://www.csda.net)(https://www.fasd.com)(https://www.naefo.org)(https://www.sdaco.org)(https://www.fasd.com)(https://www.naefo.org)(https://www.sdaco.org)(https://www.fasd.com)(https://www.naefo.org)(https://www.sdaco.org)(https://www.fasd.com)(https://www.naefo.org)(https://www.sdaco.org)(https://www.sdaco.org)(https://www.fasd.com)(https://www.naefo.org)(https://www.sdaco.org)(https://www.fasd.com)(https://www.sdaco.org)(https://w

1. Your current accessibility / risk snapshot



Your current accessibility & risk rating score: 92/100 (FAIL)

It appears your website needs a bit of work to reach accessibility, but don't worry you're not alone. Countless other districts are in the same boat. The most important thing to do is set up a plan to reach compliance.

Why is 100% compliance critical?

- More than 2,403 districts have been affected by an accessibility action. About 6% of all districts in the US, including county-dependent districts have been fined, received demand letters, or gotten Department of Justice Office of Civil Rights (OCR) letters for website ADA violations in the US. That number is expected to exceed 4,000 (10%) by the end of 2024.
- The number of lawsuits rose 56% in 2021, and the penalties for noncompliance are rising fast

 averaging \$4,000 for an ADA claim in 2019 to \$39,000 in 2022. It's a situation that The Wall
 Street Journal calls "very perilous" in a recent article (https://www.wsj.com/articles/lawsuits over-digital-accessibility-for-people-with-disabilities-are-rising-11626369056).
- Very few if any, special district insurance policies even partially cover the costs of web accessibility issues.

2. Top accessibility issues found on your site

Accessibility issues come in all shapes and sizes. Some are more obvious to the naked eye like "color contrast issues". However, others are more structural in nature and related to the code that's on your site. These types of issues affect how screen readers interpret your content. Here's what we found on your site:

Your accessibility issues			
	Elements with visible text labels do not have matching accessible names.	175	
	Heading elements are not in a sequentially-descending order	62	
	Image elements do not have [alt] attributes	21	
	Identical links do not have the same purpose.	20	
	Heading elements do not contain content.	20	
Но	w to fix these issues		

3. Pages that need to be fixed

The following pages on your site require remediation to become ADA compliant. We recommend using Google Analytics to discover which of these pages currently receive the most web traffic and starting there.

Page(s)		
<u>Colo-Communities</u>	98	
Airport Commerce Ctr Metr	92	
AltaColorado Metro Dist	92	
Anglers Preserve OA	92	
Belle Terre HOA	92	
Club Residences OA	92	
Colorow HOA	92	
Eagle River Station Metro	92	
How to fix these pages <u>View all 21 pages with errors</u>		

4. Your timeline to reach accessibility

Obviously, timeline is the big question. While we don't know all the ins and outs of your organization or tech stack, we do know the major factors that can affect the timeline of your accessibility plan. We've laid out the known factors and a couple of scenarios below that would get you back to compliance and away from risk.

Factors for your timeline

Factor 1: Your CMS	GoDaddy Website Builder			
Factor 2: The type of errors on your site	Structural + Presentational			
Factor 3: The volume of errors on your site	298			
Factor 4: The amount of time your staff has available to work on remediation	Unknown			
imated Remediation Scenarios 🔽	Details			
Option 1: Do it yourself	💼 Between 45 - 90 days of hands-on remediation.			
	Plan for dedicated developer and staff time each week. Share this report with your web developer			
Option 2: Hire a remediation service	Custom quote required for timeline.			
	Plan for an in-depth audit, a full website remediation project, and ongoing fees (in addition to current website and hosting).			
Option 3: Use an accessible-first website platform	Our special district website partner <u>Streamline</u> (<u>https://www.getstreamline.com</u>) will convert your site to a fully compliant platform for you.			
	Plan for 1 hour of staff training. Includes ongoing accessibility, state compliance tools, indemnification against ADA claims, an unlimited support.			
	Get a Quote (https://cta-			
	redirect.hubspot.com/cta/redirect/4515944/c5bc4ef1-55e1-461			

5. Your monthly progress tracker

Charting your progress is a key component of remediation. To make this step easy for you, we'll record up to 6 months of accessibility metrics for your site below. Feel free to share this report with your team or board members.

00%			
75%			
50%			
25%			

Month	Overall	Pages that require remediation	Images missing alt text
<u>May 2024</u>	92	21	21

© 2024 CheckMyDistrict.org (https://www.checkmydistrict.org)

https://colo-communities.org

Web Accessibility and Risk Report Prepared on 05/08/2024 - 09:12 PM

Colo-Communities

Home

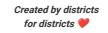
Airport Commerce Ctr Metr Alpine/Breck Metro AltaColorado Metro Dist Anglers Preserve OA Aspen Historic Park & Rec Belle Terre HOA Cascade Village Metro Club Residences OA Colorow HOA Confluence/Avon Station

Colo-Communities

Providing information on Communities throughout Colorado. Click Organization listed on the left for more details

What you'll find in this report:

- 1. Your current accessibility report / risk snapshot
- 2. Top accessibility issues on your site
- 3. Pages that need to be fixed
- 4. Your timeline to reach accessibility
- 5. Your monthly progress tracker

















1. Your current accessibility / risk snapshot



Your current accessibility & risk rating score: 92/100 (FAIL)

It appears your website needs a bit of work to reach accessibility, but don't worry you're not alone. Countless other districts are in the same boat. The most important thing to do is set up a plan to reach compliance.

Why is 100% compliance critical?

- More than 2,403 districts have been affected by an accessibility action. About 6% of all districts in the US, including county-dependent districts have been fined, received demand letters, or gotten Department of Justice Office of Civil Rights (OCR) letters for website ADA violations in the US. That number is expected to exceed 4,000 (10%) by the end of 2024.
- The number of lawsuits rose 56% in 2021, and the penalties for noncompliance are rising fast —averaging \$4,000 for an ADA claim in 2019 to \$39,000 in 2022. It's a situation that The Wall Street Journal calls "very perilous" in a recent article.
- · Very few if any, special district insurance policies even partially cover the costs of web accessibility issues.

2. Top accessibility issues found on your site

Accessibility issues come in all shapes and sizes. Some are more obvious to the naked eye like "color contrast issues". However, others are more structural in nature and related to the code that's on your site. These types of issues affect how screen readers interpret your content. Here's what we found on your site:


Your	Your accessibility issues			
	Elements with visible text labels do not have matching accessible names.	175		
H	Heading elements are not in a sequentially-descending order	62		
	Image elements do not have [alt] attributes	21		
!	Identical links do not have the same purpose.	20		
!	Heading elements do not contain content.	20		
_				

3. Pages that need to be fixed

How to fix these issues

The following pages on your site require remediation to become ADA compliant. We recommend using Google Analytics to discover which of these pages currently receive the most web traffic and starting there.

Page(s)	Score
Colo-Communities	98
Airport Commerce Ctr Metr	92
AltaColorado Metro Dist	92
Anglers Preserve OA	92



View all 21 pages with errors

4. Your timeline to reach accessibility

Obviously, timeline is the big question. While we don't know all the ins and outs of your organization or tech stack, we do know the major factors that can affect the timeline of your accessibility plan. We've laid out the known factors and a couple of scenarios below that would get you back to compliance and away from risk.

Factors for your timeline

Factor 1: Your CMS	GoDaddy Website Builder
Factor 2: The type of errors on your site	Structural + Presentational
Factor 3: The volume of errors on your site	298
Factor 4: The amount of time your staff has available to work on remediation	Unknown

Estimated Remediation Scenarios V

Option 1: Do it yourself

Between 45 - 90 days of hands-on remediation.

Plan for dedicated developer and staff time each week. Share this report with your web developer

Option 2: Hire a remediation service

🤓 Custom quote required for timeline.

Plan for an in-depth audit, a full website remediation project, and ongoing fees (in addition to current website and hosting).

Option 3: Use an accessible-first website platform

V Our special district website partner <u>Streamline</u> will convert your site to a fully-compliant platform for you.

Plan for 1 hour of staff training. Includes ongoing accessibility, state compliance tools, indemnification against ADA claims, and unlimited support.

Get a Quote

5. Your monthly progress tracker

Charting your progress is a key component of remediation. To make this step easy for you, we'll record up to 6 months of accessibility metrics for your site below. Feel free to share this report with your team or board members.

6 Month Site Scan Snapshot - Overall Website Score

100%						
10078						
75%						
50%						
25%						
	_					
	Dec	Jan	Feb	Mar	Apr	May
						Quantil
onth						Overall
<u>ay 2024</u>						92

© 2024 CheckMyDistrict.org