

Everwell was born out of the idea that providing quality benefits shouldn't be overshadowed by the complexity of having to manage them. It's that simple. It's Everwell.

HEATHER PFLAUM (952) 457-4542 HEATHER_PFLAUM@us.aflac.com

MINNESOTA CLERICAL INC 17230 UPLANDER ST NW Industry Code: 7363000





Now you're in control of your benefits.

- Attract and retain talent
- Navigate health care reform
- Administer benefits all in one place





Enrollment Simplified

Clear product descriptions and effortless navigation make it easy for employees to point, click and enroll.

- Your employees select plans
- View and compare plan costs

Communication Simplified

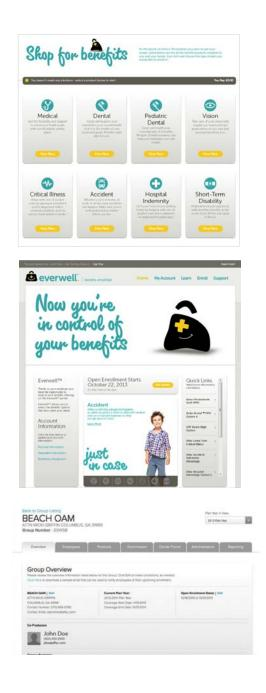
Informative, educational updates keep employees in the know with the latest offerings and healthcare news:

- Downloadable brochures and product education videos
- Simplify benefits decisions with easy-to-use tools

Administration Simplified

Customizable, permission-based dashboard allows you to manage all your business' benefits needs:

- Administer and manage accounts in real-time
- Manage qualifying events
- Enhanced billing and payment





Just in case



Plans to help with those unexpected medical costs and everyday expenses.



Why Accident?

Protects against unexpected out-of-pocket costs that major medical may not cover

- 1 out of 8 people seek medical attention for an injury in the U.S. each year.¹
- 29.3 million people make a trip to the ER for unintentional injuries in the U.S. each year.¹







Aflac Accident Advantage Option 4

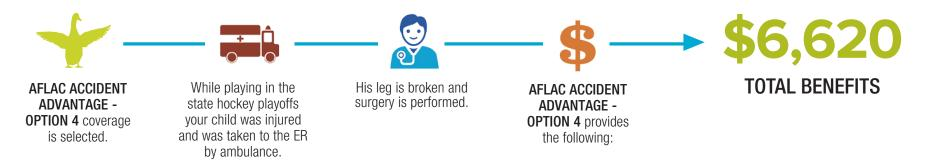
Advantages for Employees:

- No network restrictions you choose your own health care provider
- Benefits paid directly to employee
- Fast claims processing
- No coordination of benefits we pay regardless of any other insurance
- Portability take the plan with you if you change jobs or retire
- 24-hour accident insurance

HOW IT WORKS

Policy Benefits include coverage for:

- Ambulance, ground and air transportation
- Accident treatment, X-rays, major diagnostic exams, and follow-up treatments
- Fractures, dislocations, lacerations, concussions, burns, emergency dental work, eye injuries and surgical procedures
- Daily hospital stays; additional daily benefits for stays in a hospital intensive care unit
- Physical, speech and occupational therapy
- Wellness benefit for routine medical exams



¹ In Arkansas, Policy A36000AR, In Oklahoma, Policy A36000OK. In Texas, Policy A36000TX.

The above example is based on a scenario for the Aflac Accident Advantage – Option 4 that includes the following benefit conditions: Ambulance Benefit of \$250 (ground ambulance transportation); Accident Treatment Benefit of \$200 (hospital emergency room treatment with X-rays); Accident Specific-Sum Injuries Benefit of \$2,000 (fractured leg {femur}–open reduction under anesthesia); Initial Accident Hospitalization Benefit of \$1,500; Accident Hospital Confinement Benefit of \$300 (hospitalized for 1 day); Major Diagnostic and Imaging Exams Benefit of \$250 (CT scan); Appliances Benefit of \$350 (wheelchair); Therapy Benefit of \$360 (9 physical therapy treatments); Accident Follow-Up Treatment Benefit of \$240 (6 follow-up treatments); Family Support Benefit of \$20 (hospitalized for 1 day); Family Lodging Benefit of \$1,500.

This is a brief overview only. The policy and riders have limitations and exclusions that may affect benefits payable. For costs and complete details of the coverage, contact your Aflac insurance agent/producer. This slide is for illustrative purposes only. Refer to the policy and riders for complete definitions, benefit details, limitations, and exclusions. The policy prevails if interpretation of this material varies. Coverage is underwritten by American Family Life Assurance Company of Columbus. In New York, coverage is underwritten by American Family Life Assurance Company of New York. Worldwide Headquarters | 1932 Wynnton Road | Columbus, Georgia 31999.





Aflac Accident Advantage I 24-Hour Accident-Only Insurance I Option 4

null rates

Age Range	Individual	Named Insured / Spouse Only	One Parent Family	Two Parent Family
18 to 75	\$12.36	\$16.50	\$19.02	\$24.54

RATE TOOL DISCLAIMER

The estimated premium rates created by this online tool should not be construed as an agreement to extend health insurance coverage, or to otherwise guarantee prices for such coverage. The estimated premium rates are for illustrative purposes only and reflect projected costs of coverage that are based upon employee census data provided to the above referenced insurance carrier(s), or their agents, by the employees' employer. Everwell and the insurance carriers listed herein disclaim any warranty or liability related to the census data provided by an employer and upon which the estimated premium rates are based. Exact premium rates can only be determined after an underwriting review and may be different than what is reflected in this proposal.

Insurance policies have terms, and limitations and exclusions which may affect your coverage. Insurance policies may not be available in all states, and benefits may vary by state, coverage, and plan level selected.

The insurance agents assisting with this proposal cannot provide legal or tax advice. You should discuss any specific questions about benefits decisions with your independent legal counsel or tax advisors. This piece is intended to be an information presentation to the employer only. It must be accompanied by the brochure.





Plans designed to help protect employees' savings while they concentrate on getting well.



Why Critical Illness?

- With heart attacks affecting more than 900,000 people each year and strokes affecting about 795,000 people each year¹
- Rising premiums, deductibles and a higher patient share of medical costs is a reality and a growing concern
- Employees' total out-of-pocket costs for medical care can be as high as 40% under certain plans²



¹ Heart Disease and Stroke Statistics, 2013 Update, American Heart Association.

² Wall Street Journal MarketWatch (2013). Accessed on December 1, 2013 from http://www.marketwatch.com/story/is-critical-illness-insurance-worth-the-money-2013-08-08





CI insurance pays a lump sum cash benefit so people can concentrate on recovering.

Benefits are paid when diagnosed or treated for the following critical illness events:

• Heart Attack

• Coma

- Stroke
- End-Stage Renal Failure

- Major Human Organ Transplant
- Paralysis

A lump sum cash benefit so people can concentrate on recovering.

If diagnosed or treated for a covered critical illness event here's an example of what policyholders can expect:

EXAMPLE OF BENEFITS PAYMENT



¹ In Arkansas, Policies A73100AR and A7310HAR. In Idaho, Policies A73100ID and A7310HID. In New York, Policy NY72100. In Oklahoma, Policies A73100OK and A7310HOK. In Texas, Policies A73100TX and A7310HTX.

This is a brief product overview only. The policy has limitations and exclusions that may affect benefits payable. Policy may not be available in all states. Benefits are determined by state and plan level selected. At the time of application, the employee answers underwriting questions and selects a Major Critical Illness Event Benefit amount of \$20,000 (base of \$10,000 plus two additional units of \$5,000 each). Coverage is underwritten by American Family Life Assurance Company of Columbus. In New York, coverage is underwritten by American Family Life Assurance Company of New York. Worldwide Headquarters | 1932 Wynnton Road | Columbus, Georgia 31999





Specified Health Event Insurance - Option 2

Aflac Critical Care Protection offers more types of benefits compared to other critical illness coverage on the market:

- Pays \$8,500 upon diagnosis of having had a specified health event, which increases to \$10,000 for dependent children
- Pays \$300 per day for covered hospital stays
- Pays daily benefits for covered hospital intensive care and step-down intensive care unit confinements
- Pays benefits for physical therapy, speech therapy, rehabilitation therapy, home health care and many more
- Transportation and lodging benefits payable for travel to receive treatment
- Guaranteed renewable for your lifetime with some benefits reduced at age 70- as long as premiums are paid, the policy cannot be canceled

Specified health events covered by the Critical Care Protection policy include:

 Heart Attack • Third Degree Burns Coronary Artery Bypass • End-Stage Renal Failure Graft Surgery (CABG) Major Human Organ Transplant Stroke Coma • Paralysis Sudden Cardiac Arrest • Persistent Vegetative State HOW IT WORKS S18,300 AFLAC CRITICAL CARE Policyholder suffers A coronary After leaving the AFLAC CRITICAL CARE TOTAL BENEFITS **PROTECTION** a heart attack and is angioplasty is hospital, he receives **PROTECTION -OPTION 2** transported to the performed and physical therapy. **OPTION 2** hospital by ambulance. he is hospitalized. coverage is selected. coverage provides the following: ¹ In Minnesota, Policy A74275NMN.

The above expample is based on a senario for Aflac Critical Care Protection - Option 2 that includes the following benefit conditions: First-Occurence Benefit (heart attack) of \$8,500, Ambulance Benefit (ground ambulance transportation) of \$250, Coronary Angioplasty Benefit of \$1,000, Hospital Intensive Care Unit Benefit (3 days) of \$3,600, Hospital Confinement Benefit (4 days) of \$1,200, and Continuing Care Benefit (30 days) of \$3,750.

This is a brief overview only. The policy has limitations and exclusions that may affect benefits payable. Refer to the policy for complete details, definitions, limitations, and exclusions. The policy has limitations and exclusions that may affect benefits payable. For costs and complete details of the coverage, contact your Aflac insurance agent/producer. Coverage is underwritten by American Family Life Assurance Company of Columbus. Worldwide Headquarters | 1932 Wynnton Road | Columbus, Georgia 31999.





Aflac Critical Care Protection I Option 2

null rates

Age Range	Individual	Named Insured / Spouse Only	One Parent Family	Two Parent Family
18 to 35	\$7.50	\$14.40	\$12.78	\$16.32
36 to 45	\$10.62	\$18.72	\$15.00	\$20.70
46 to 55	\$14.52	\$25.14	\$19.32	\$27.66
56 to 70	\$18.72	\$35.04	\$25.44	\$38.04

RATE TOOL DISCLAIMER

The estimated premium rates created by this online tool should not be construed as an agreement to extend health insurance coverage, or to otherwise guarantee prices for such coverage. The estimated premium rates are for illustrative purposes only and reflect projected costs of coverage that are based upon employee census data provided to the above referenced insurance carrier(s), or their agents, by the employees' employer. Everwell and the insurance carriers listed herein disclaim any warranty or liability related to the census data provided by an employer and upon which the estimated premium rates are based. Exact premium rates can only be determined after an underwriting review and may be different than what is reflected in this proposal.

Insurance policies have terms, and limitations and exclusions which may affect your coverage. Insurance policies may not be available in all states, and benefits may vary by state, coverage, and plan level selected.

The insurance agents assisting with this proposal cannot provide legal or tax advice. You should discuss any specific questions about benefits decisions with your independent legal counsel or tax advisors. This piece is intended to be an information presentation to the employer only. It must be accompanied by the brochure.

Get well soon



Picks up where major medical insurance leaves off to help with unexpected costs.

Why Hospitalization?

Hospital costs have doubled in the last decade, but what major medical covers has not.

 \$30,000 is the average cost of a 3-day hospital stay in the U.S.¹



• Over 35 million people are admitted to hospitals and nearly 118 million people in their emergency departments each year.¹

¹ Healthcare.gov (2013). Accessed on December 1, 2013 from https://www.healthcare.gov/why-should-i-have-health-coverage/





Afrac.

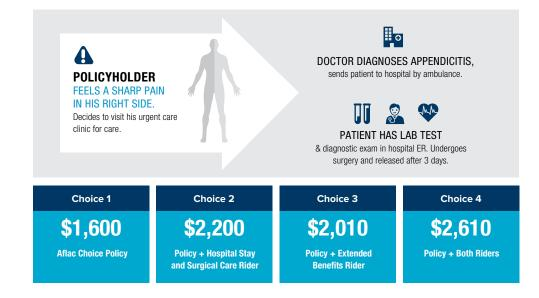
Aflac Choice - Hospital Confinement Indemnity Insurance - Option 1

Aflac Choice offers our best selection of hospital-related benefits to help with the expenses that may not be covered by major medical.

Advantages for Employees:

- It's customizable choose the plan that's right based on your specific needs
- No network restrictions you choose your own health care provider
- Benefits paid directly to you
- Fast claims processing

HOW IT WORKS:



The above example is based on four scenarios. Choice 1 Scenario: Policyholder has the Aflac Choice policy only; includes a Hospital Confinement Benefit of \$1,500 and a Hospital Emergency Room Benefit of \$100. Choice 2 Scenario: Policyholder has the Aflac Choice policy plus the Hospital Stay and Surgical Care Rider; includes the benefit amounts from Choice 1 Scenario (shown above), plus an Initial Assistance Benefit of \$100, a Surgery Benefit (appendectomy) of \$200, and a Daily Hospital Confinement Benefit of \$300 (hospitalized for 3 days). Choice 3 Scenario: Policyholder has the Aflac Choice policy plus the Extended Benefits Rider; includes the benefit amounts from Choice 1 Scenario (shown above), plus a Physician Visit Benefit of \$25, a Laboratory Test and X-Ray Benefit of \$35, a Medical Diagnostic and Imaging Exams Benefit of \$150, and an Ambulance Benefit of \$200 (ground). Choice 4 Scenario: Policyholder has the Aflac Choice policy plus a Physician Visit Benefit of \$25, a Laboratory Test and X-Ray Benefit of \$35, a Medical Diagnostic and Imaging Exams Benefit of \$100, a Surgery Benefit of \$25, a Laboratory Test and X-Ray Benefit of \$35, a Medical Diagnostic and Imaging Exams Benefit of \$100, a Surgery Benefit of \$200 (ground). Choice 4 Scenario: Policyholder has the Aflac Choice policy plus both the Extended Benefits Rider and the Hospital Stay and Surgical Care Rider; includes the benefit amounts from Choice 1 Scenario (shown above), plus a Physician Visit Benefit of \$25, a Laboratory Test and X-Ray Benefit of \$35, a Medical Diagnostic and Imaging Exams Benefit of \$100, a Surgery Benefit (appendectomy) of \$200, and a Daily Hospital Confinement Benefit of \$300 (hospitalized for 3 days). In Texas, Policies B40100TX & B4010HTX. Policy may not be available in all states. Benefits may vary by state and benefit option selected. The policy has limitations and exclusions that may affect benefits payable. This brochure is for illustrative purposes only. Refer to the policy for benefit details, definitions, limitatio

11/16



Afrac.

Aflac Hospital Choice I Option 1

null rates

Age Range	Benefit Amount	Individual	Named Insured / Spouse Only	One Parent Family	Two Parent Family
18 to 49	\$500	\$8.88	\$11.64	\$11.64	\$13.32
50 to 59	\$500	\$9.18	\$12.36	\$11.94	\$13.62
60 to 75	\$500	\$9.48	\$12.72	\$12.24	\$13.86
18 to 49	\$1,000	\$14.10	\$19.92	\$17.88	\$21.18
50 to 59	\$1,000	\$14.34	\$21.12	\$18.12	\$21.42
60 to 75	\$1,000	\$14.76	\$22.56	\$18.42	\$22.86
18 to 49	\$1,500	\$19.92	\$29.04	\$24.78	\$29.34
50 to 59	\$1,500	\$20.16	\$30.72	\$25.02	\$30.96
60 to 75	\$1,500	\$21.12	\$33.42	\$25.32	\$33.66
18 to 49	\$2,000	\$26.58	\$39.60	\$32.70	\$39.84
50 to 59	\$2,000	\$26.82	\$41.82	\$32.94	\$42.06
60 to 75	\$2,000	\$28.44	\$45.90	\$33.18	\$46.14
18 to 49	\$3,000	\$40.50	\$61.50	\$49.20	\$61.68

Rates are valid for 09/25/2019 and are subject to change.



Age Range	Benefit Amount	Individual	Named Insured / Spouse Only	One Parent Family	Two Parent Family
50 to 59	\$3,000	\$40.80	\$64.56	\$49.50	\$64.86
60 to 75	\$3,000	\$43.56	\$71.70	\$49.74	\$71.94
18 to 49	\$4,000	\$56.04	\$85.86	\$67.62	\$86.10
50 to 59	\$4,000	\$56.28	\$90.18	\$67.92	\$90.48
60 to 75	\$4,000	\$60.42	\$100.68	\$68.16	\$100.92
18 to 49	\$5,000	\$73.50	\$113.34	\$88.44	\$113.64
50 to 59	\$5,000	\$73.74	\$119.10	\$88.74	\$119.34
60 to 75	\$5,000	\$79.56	\$133.38	\$89.04	\$133.56

RATE TOOL DISCLAIMER

The estimated premium rates created by this online tool should not be construed as an agreement to extend health insurance coverage, or to otherwise guarantee prices for such coverage. The estimated premium rates are for illustrative purposes only and reflect projected costs of coverage that are based upon employee census data provided to the above referenced insurance carrier(s), or their agents, by the employees' employer. Everwell and the insurance carriers listed herein disclaim any warranty or liability related to the census data provided by an employer and upon which the estimated premium rates are based. Exact premium rates can only be determined after an underwriting review and may be different than what is reflected in this proposal.

Insurance policies have terms, and limitations and exclusions which may affect your coverage. Insurance policies may not be available in all states, and benefits may vary by state, coverage, and plan level selected.

The insurance agents assisting with this proposal cannot provide legal or tax advice. You should discuss any specific questions about benefits decisions with your independent legal counsel or tax advisors. This piece is intended to be an information presentation to the employer only. It must be accompanied by the brochure.

KORA



Plans designed to provide income for employees even when they can't.

Why Disability? It helps protect employees' paychecks.

- 30% of all employed people (35-65 years old) experience some form of disability in their careers¹
- Over 37 million Americans are classified as disabled — more than 50% of them are in their working years²



¹ HealthGuidance (2013). Accessed on December 1, 2013 from http://www.healthguidance.org/entry/11799/1/Why-Disability-Insurance-Is-Important.html ² Council for Disability Awareness (2013). Accessed on December 1, 2013 from http://www.disabilitycanhappen.org/chances_disability/disability_stats.asp







Aflac Short-Term Disability I 3 month benefit period

null rates

Age Range	0/7 Days	0/14 Days	7/7 Days	7/14 Days	14/14 Days
18 to 49	\$1.20 per \$100	\$0.90 per \$100	\$1.14 per \$100	\$0.78 per \$100	\$0.72 per \$100
50 to 64	\$1.44 per \$100	\$1.14 per \$100	\$1.38 per \$100	\$0.96 per \$100	\$0.90 per \$100
65 to 74	\$1.68 per \$100	\$1.32 per \$100	\$1.62 per \$100	\$1.14 per \$100	\$1.08 per \$100

RATE TOOL DISCLAIMER

The estimated premium rates created by this online tool should not be construed as an agreement to extend health insurance coverage, or to otherwise guarantee prices for such coverage. The estimated premium rates are for illustrative purposes only and reflect projected costs of coverage that are based upon employee census data provided to the above referenced insurance carrier(s), or their agents, by the employees' employer. Everwell and the insurance carriers listed herein disclaim any warranty or liability related to the census data provided by an employer and upon which the estimated premium rates are based. Exact premium rates can only be determined after an underwriting review and may be different than what is reflected in this proposal.

Insurance policies have terms, and limitations and exclusions which may affect your coverage. Insurance policies may not be available in all states, and benefits may vary by state, coverage, and plan level selected.

The insurance agents assisting with this proposal cannot provide legal or tax advice. You should discuss any specific questions about benefits decisions with your independent legal counsel or tax advisors. This piece is intended to be an information presentation to the employer only. It must be accompanied by the brochure.

Hope & Support

Cancer/ Specified Disease

Plans to help with those unexpected medical costs and everyday expenses.





Helps protect against unexpected out-of-pocket costs that major medical may not cover

- In the United States, **men** have slightly less than a 1 in 2 lifetime risk of developing cancer.¹
- In the United States, **women** have slightly more than a 1 in 3 lifetime risk of developing cancer.¹









Aflac Cancer Protection Assurance | B70200

null rates

Age Range	Individual	Named Insured / Spouse Only	One Parent Family	Two Parent Family
18 to 75	\$15.46	\$26.60	\$15.46	\$26.60

RATE TOOL DISCLAIMER

The estimated premium rates created by this online tool should not be construed as an agreement to extend health insurance coverage, or to otherwise guarantee prices for such coverage. The estimated premium rates are for illustrative purposes only and reflect projected costs of coverage that are based upon employee census data provided to the above referenced insurance carrier(s), or their agents, by the employees' employer. Everwell and the insurance carriers listed herein disclaim any warranty or liability related to the census data provided by an employer and upon which the estimated premium rates are based. Exact premium rates can only be determined after an underwriting review and may be different than what is reflected in this proposal.

Insurance policies have terms, and limitations and exclusions which may affect your coverage. Insurance policies may not be available in all states, and benefits may vary by state, coverage, and plan level selected.

The insurance agents assisting with this proposal cannot provide legal or tax advice. You should discuss any specific questions about benefits decisions with your independent legal counsel or tax advisors. This piece is intended to be an information presentation to the employer only. It must be accompanied by the brochure.



Afrac.

No one likes to think he or she needs life insurance. But when people depend on you, assuring their financial futures with life insurance benefits is simply the right thing to do.

Premiums are guaranteed – You will know how much your coverage will cost from month to month and year to year.

- **Portable** You can take the plan with you if you change jobs or retire.
- **Payroll deduction** Your premiums can be deducted from your paycheck.

Why choose Term Life insurance?

- **Higher face amount** Term life insurance offers the most face amount coverage for the lowest cost.
- **Lower premiums** Depending on your age and smoking status, term life premiums may be lower than those for whole life insurance policies.
- **Flexible coverage** Provides protection for a specified time period or term 10, 20, or 30 years–and is designed for temporary circumstances. Term coverage often is purchased by those who need coverage for a specific time period, such as while they have young children, children in college, or are carrying a large debt load.
- **Policy renewal** If, at the end of your 20-year or 30-year term, your policy has not lapsed and is still in force, you will have the option to renew your policy on an annual basis





Face Amounts

If you're **age 50 or under**, you may apply for up to **\$500,000** in coverage.¹ If you're **between the ages of 51 and 70**, you may be eligible for up to \$200,000 in life insurance protection.²

Aflac also offers the option of guaranteed-issue³ 10-year, 20-year, or 30-year term life coverage with a face amount of **\$20,000 or \$25,000**. That means you do not have to complete a medical questionnaire.



¹ Certain face amounts may not be available. Underwriting requirements apply. ² Subject to certain conditions. ³ Facts from LIMRA, 2012 Life Insurance Awareness Month, LIMRA, September 2012.

This is a brief overview only. The policy and riders have limitations and exclusions that may affect benefits payable. For costs and complete details of the coverage, contact your Aflac insurance agent/producer. This slide is for illustrative purposes only. Refer to the policy and riders for complete definitions, benefit details, limitations, and exclusions. The policy prevails if interpretation of this material varies. Coverage is underwritten by American Family Life Assurance Company of Columbus. In New York, coverage is underwritten by American Family Life Assurance Company of New York. Worldwide Headquarters | 1932 Wynnton Road | Columbus, Georgia 31999.





No one likes to think he or she needs life insurance. But when people depend on you, assuring their financial futures with life insurance benefits is simply the right thing to do.

Premiums are guaranteed – You will know how much your coverage will cost from month to month and year to year.

- **Portable** You can take the plan with you if you change jobs or retire.
- **Payroll deduction** Your premiums can be deducted from your paycheck.

Why choose Whole Life insurance?

- **Available cash** You can borrow from the policy's cash value to help pay medical expenses, college tuition, or any other bills you may have.
- Increase in the cash values Any increase in the cash value of a life policy is not subject to income tax while the cash remains in the policy.
- Guaranteed coverage Coverage continues for as long as you pay your premiums.





Face Amounts

If you're **age 50 or under**, you may apply for up to **\$500,000** in coverage.¹ If you're **between the ages of 51 and 70**, you may be eligible for up to \$200,000 in life insurance protection.²

Aflac also offers the option of guaranteed-issue² 10-year, 20-year, or 30-year term life coverage with a face amount of **\$20,000 or \$25,000**. That means you do not have to complete a medical questionnaire.



¹ Certain face amounts may not be available. Underwriting requirements apply. ² Subject to certain conditions.

This is a brief overview only. The policy and riders have limitations and exclusions that may affect benefits payable. For costs and complete details of the coverage, contact your Aflac insurance agent/producer. This slide is for illustrative purposes only. Refer to the policy and riders for complete definitions, benefit details, limitations, and exclusions. The policy prevails if interpretation of this material varies. Coverage is underwritten by American Family Life Assurance Company of Columbus. In New York, coverage is underwritten by American Family Life Assurance Company of New York. Worldwide Headquarters | 1932 Wynnton Road | Columbus, Georgia 31999.





Aflac Life

Annual rates

Band 1 - Face Amounts Up To \$45,000

olicy Fee*:	48.00	48.00	48.00	48.00	48.00	48.00	48.00	48.00	48.00	48.00	48.00	48.00	36.00	36.00	36.00	36.00
						e Policy Fee is ad		m Rate Factors p	er \$5,000 Unit		iiits					
	10-Year Tern	n Policy			20-Year Term Policy				30-Year Tern	n Policy			Whole Life P	olicy		
	Nonsmoker		Smoker		Nonsmoker		Smoker		Nonsmoker		Smoker		Nonsmoker		Smoker	
ssue Age	Male	Female	Male	Female	Male	Female	Male	Female	Male	Female	Male	Female	Male	Female	Male	Female
18	8.88	8.64	13.20	12.60	9.48	9.12	14.28	13.68	11.76	11.40	22.32	21.48	33.60	32.16	44.40	42.60
19	8.88	8.64	13.20	12.60	9.48	9.12	14.28	13.68	11.76	11.40	22.32	21.48	33.60	32.16	44.40	42.6
20	8.88	8.64	13.20	12.60	9.48	9.12	14.28	13.68	11.76	11.40	22.32	21.48	33.60	32.16	44.40	42.6
21	8.88	8.64	13.20	12.60	9.48	9.12	14.28	13.68	11.76	11.40	22.32	21.48	33.60	32.16	45.00	43.2
22	8.88	8.64	13.20	12.60	9.48	9.12	14.28	13.68	11.76	11.40	22.32	21.48	34.20	32.76	45.60	43.6
23	8.88	8.64	13.20	12.60	9.48	9.12	14.28	13.68	11.76	11.40	22.32	21.48	34.80	33.36	46.20	44.2
24	8.88	8.64	13.20	12.60	9.48	9.12	14.28	13.68	11.76	11.40	22.32	21.48	35.40	33.96	47.40	45.4
25	8.88	8.64	13.20	12.60	9.48	9.12	14.28	13.68	11.76	11.40	22.32	21.48	36.00	34.56	48.00	46.0
26	8.88	8.64	13.20	12.60	9.60	9.12	14.64	14.16	12.12	11.64	22.32	21.48	37.20	35.64	50.40	48.3
27	8.88	8.64	13.20	12.60	9.72	9.48	15.24	14.64	12.36	11.88	22.44	21.60	39.00	37.44	52.80	50.6
28	8.88	8.64	13.20	12.60	9.84	9.48	15.96	15.36	12.60	12.24	22.44	21.60	40.20	38.52	55.80	53.5
29	8.88	8.64	13.20	12.60	9.96	9.72	16.68	15.96	13.08	12.48	22.56	21.72	42.00	40.32	58.20	55.8
30	8.88	8.64	13.20	12.60	10.08	9.84	17.28	16.68	13.44	13.08	22.68	21.84	43.56	41.40	61.20	58.6
31	8.88	8.64	13.56	13.20	10.44	9.96	18.12	17.40	14.04	13.56	24.60	23.64	45.48	43.20	64.20	61.5
32	8.88	8.64	14.16	13.56	10.68	10.32	19.08	18.24	14.64	14.16	26.64	25.68	47.40	44.88	67.20	64.4
33	8.88	8.64	14.64	14.16	10.92	10.56	20.04	19.20	15.36	14.88	29.16	28.08	49.32	46.56	70.80	67.9
34	8.88	8.64	15.36	14.88	11.28	10.80	21.12	20.40	16.08	15.48	31.92	30.72	51.48	48.36	74.40	71.4
35	8.88	8.64	16.08	15.48	11.64	11.28	22.32	21.48	16.92	16.32	34.92	33.72	53.76	50.04	78.00	74.8
36	9.48	9.12	17.40	16.80	12.48	12.12	24.24	23.40	18.36	17.76	37.68	36.24	56.04	52.92	81.60	78.2
37	10.08	9.72	18.96	18.24	13.56	13.08	26.52	25.56	19.92	19.20	40.44	39.00	58.44	55.80	85.80	82.3
38	10.80	10.44	20.76	19.92	14.64	14.16	29.16	28.08	21.84	21.00	43.80	42.00	61.20	58.68	90.00	86.4
39	11.64	11.28	22.80	21.84	15.96	15.36	32.16	30.96	23.88	22.92	47.28	45.48	64.80	62.16	94.20	90.3
40	12.48	12.12	25.08	24.12	17.40	16.92	35.52	34.20	26.28	25.32	51.12	49.20	68.40	65.64	99.00	95.0
41	13.44	13.08	27.48	26.52	18.84	18.12	39.12	37.56	28.68	27.48	54.96	52.92	72.60	69.60	103.80	99.6
42	14.40	13.92	30.48	29.28	20.52	19.68	42.96	41.28	31.20	30.12	59.40	57.00	76.20	73.08	109.20	104
43	15.48	15.00	33.60	32.40	22.20	21.36	47.52	45.72	34.32	32.88	64.08	61.56	81.00	77.76	114.60	109
44	16.80	16.20	37.32	36.00	24.24	23.28	52.68	50.52	37.68	36.24	69.24	66.60	85.20	81.72	120.00	115
45	18.24	17.64	41.64	40.08	26.28	25.32	58.56	56.28	41.52	39.84	75.00	72.00	90.00	86.40	126.00	120
46	19.68	18.96	45.96	44.28	28.80	27.72	63.96	61.44	54.96	42.48	87.24	81.84	94.80	90.96	133.20	127
47	21.36	20.52	51.12	49.08	31.44	30.12	70.20	67.44	60.36	44.28	92.64	87.24	100.20	96.12	141.00	135
48	23.16	22.32	56.76	54.60	34.44	33.24	76.92	73.92	65.76	45.96	98.04	92.64	106.20	101.88	149.40	143
49	25.20	24.24	63.24	60.84	37.92	36.48	84.48	81.24	71.16	47.76	105.24	98.04	112.20	107.64	157.80	151
50	27.48	26.40	70.68	67.92	41.76	40.08	93.12	89.40	76.56	53.16	114.24	103.44	118.20	113.40	167.40	160
51	29.76	28.44	77.40	74.28	45.48	43.68	100.56	96.48					125.40	120.36	177.00	169
52	32.16	30.96	84.60	81.36	49.44	47.52	108.48	104.28					132.00	126.72	187.20	179
53	34.92	33.60	92.88	89.16	54.00	51.96	117.48	112.80					139.80	134.16	198.00	190
54	38.04	36.48	102.00	98.04	59.16	56.88	127.20	122.16					147.60	141.60	210.00	201
55	41.28	39.84	112.20	107.88	64.92	62.28	137.88	132.36					156.00	149.76	222.00	213
56	45.48	43.68	121.56	116.64	71.52	68.76	149.16	143.16					167.40	160.68	239.40	229
57	50.04	48.12	131.52	126.36	79.08	76.08	161.28	154.92					179.40	172.20	258.60	248
58	55.32	53.04	142.44	136.80	87.84	84.36	174.60	167.64		30YT Iss	ue Ages Are		192.00	184.32	279.00	267
59	61.08	58.68	154.68	148.44	97.68	93.72	189.12	181.68					205.80	197.52	300.60	288
60	67.68	65.04	167.76	161.16	108.72	104.40	205.08	197.04					220.80	211.92	324.60	311
61	74.16	71.28	177.12	170.04									236.40	226.92	349.80	335
62	81.36	78.12	186.96	179.52									253.20	243.00	377.40	362
63	89.52	85.92	197.28	189.36						18	3 - 50		271.80	260.88	407.40	391
64	98.40	94.56	208.20	199.92		20YT Iss	ue Ages Are						291.00 312.00	279.36	439.20	421
65	108.72	104.40	219.60	210.96										299.52	474.00	455
66	121.56	116.76	237.12	227.64									336.00	319.20	504.60	479
67	136.44	131.04	256.08	246.00		18	8 - 60						361.20	343.08	537.00	510
68	153.24	147.12	276.84	265.80									388.80	369.36	571.80	543
69			sue Ages Are										418.20	397.20	609.00	578
70		1	8 - 68										450.00	427.44	648.00	61



Aflac Life

Annual rates

Band 2 - Face Amounts Of \$50,000 To \$195,000

Policy Fee*:	48.00	48.00	48.00	48.00	48.00	48.00	48.00	48.00	48.00	48.00	48.00	48.00	36.00	36.00	36.00	36.00
					* th	e Policy Fee is ac		ict of the unitized m Rate Factors p		the number of u	nits					
	10-Year Term	Policy			20-Year Terr	n Policy	Annuar renna	in Nate Factors p	30-Year Tern	n Policy			Whole Life P	olicy		
	Nonsmoker		Smoker		Nonsmoker		Smoker		Nonsmoker		Smoker		Nonsmoker		Smoker	
sue Age	Male	Female	Male	Female	Male	Female	Male	Female	Male	Female	Male	Female	Male	Female	Male	Female
18	6.72	6.48	10.44	9.96	7.20	6.96	11.40	10.92	9.24	8.88	18.36	17.64	33.60	32.16	44.40	42.6
19	6.72	6.48	10.44	9.96	7.20	6.96	11.40	10.92	9.24	8.88	18.36	17.64	33.60	32.16	44.40	42.6
20	6.72	6.48	10.44	9.96	7.20	6.96	11.40	10.92	9.24	8.88	18.36	17.64	33.60	32.16	44.40	42.6
21	6.72	6.48	10.44	9.96	7.20	6.96	11.40	10.92	9.24	8.88	18.36	17.64	33.60	32.16	45.00	43.2
22	6.72	6.48	10.44	9.96	7.20	6.96	11.40	10.92	9.24	8.88	18.36	17.64	34.20	32.76	45.60	43.6
23	6.72	6.48	10.44	9.96	7.20	6.96	11.40	10.92	9.24	8.88	18.36	17.64	34.80	33.36	46.20	44.2
24	6.72	6.48	10.44	9.96	7.20	6.96	11.40	10.92	9.24	8.88	18.36	17.64	35.40	33.96	47.40	45.4
25	6.72	6.48	10.44	9.96	7.20	6.96	11.40	10.92	9.24	8.88	18.36	17.64	36.72	34.56	48.00	46.0
26	6.72	6.48	10.44	9.96	7.32	6.96	11.76	11.28	9.48	9.12	18.36	17.64	38.28	35.64	50.40	48.3
27	6.72	6.48	10.44	9.96	7.44	7.20	12.24	11.76	9.72	9.36	18.48	17.76	39.84	37.44	52.80	50.6
28	6.72	6.48	10.44	9.96	7.56	7.20	12.84	12.36	9.96	9.60	18.48	17.76	41.52	38.52	55.80	53.5
29	6.72	6.48	10.44	9.96	7.68	7.44	13.44	12.84	10.32	9.84	18.60	17.88	43.20	40.32	58.20	55.8
30	6.72	6.48	10.44	9.96	7.80	7.56	14.04	13.44	10.68	10.32	19.56	18.00	45.00	41.40	61.20	58.
31	6.72	6.48	10.80	10.44	8.04	7.68	14.76	14.16	11.16	10.80	21.36	19.56	46.92	43.20	64.20	61.
32	6.72	6.48	11.28	10.80	8.28	7.92	15.60	14.88	11.76	11.28	23.28	21.36	48.84	44.88	67.20	64.
33	6.72	6.48	11.76	11.28	8.52	8.16	16.44	15.72	12.72	11.88	25.44	23.40	50.76	46.56	70.80	67.
34	6.72	6.48	12.36	11.88	8.76	8.40	17.40	16.68	14.04	12.48	27.96	25.68	52.92	48.36	74.40	71.
35	6.72	6.48	12.96	12.48	9.12	8.76	18.36	17.64	15.60	13.20	30.60	28.32	55.20	50.04	78.00	74.
36	7.20	6.96	14.16	13.56	9.84	9.48	20.04	19.32	17.28	14.40	33.36	30.48	57.48	52.92	81.60	78.
37	7.80	7.44	15.48	14.88	10.80	10.32	22.08	21.24	19.08	15.72	36.48	32.88	59.88	55.80	85.80	82.
38	8.40	8.04	17.04	16.32	11.76	11.28	24.36	23.40	21.12	17.28	39.84	35.52	62.52	58.68	90.00	86.
39	9.12	8.76	18.84	18.00	12.84	12.36	27.00	25.92	23.28	18.96	43.32	38.52	65.16	62.16	94.20	90.
40	9.84	9.48	20.76	19.92	14.16	13.68	29.88	28.68	25.68	21.00	47.16	41.76	68.40	65.64	99.00	95.
41	10.68	10.32	22.92	22.08	15.36	14.76	33.00	31.68	28.32	22.92	51.24	45.00	72.60	69.60	103.80	99.
42	11.52	11.04	25.44	24.48	16.80	16.08	36.36	34.92	31.20	25.20	55.56	48.60	76.20	73.08	109.20	104
43	12.48	12.00	28.20	27.12	18.24	17.52	40.32	38.76	34.20	27.60	60.00	52.56	81.00	77.76	114.60	109
44	13.56	13.08	31.44	30.24	20.04	19.20	44.76	42.96	37.56	30.48	64.80	56.88	85.20	81.72	120.00	115
45	14.88	14.28	35.16	33.84	21.96	21.00	49.92	47.88	41.16	33.60	69.96	61.56	90.00	86.40	126.00	120
46	16.08	15.48	39.00	37.44	24.36	23.04	54.60	52.44	46.80	35.88	75.48	70.20	94.80	90.96	133.20	127
47	17.52	16.80	43.44	41.64	26.88	25.20	60.00	57.60	51.48	37.68	81.36	74.88	100.20	96.12	141.00	135
48	19.08	18.36	48.36	46.44	29.52	27.84	65.88	63.24	56.16	41.04	87.72	79.56	106.20	101.88	149.40	143
49	20.88	20.04	54.00	51.84	32.52	30.72	72.48	69.60	60.84	44.64	94.44	84.24	112.20	107.64	157.80	151
50	22.92	21.96	60.48	58.08	35.76	33.84	79.92	76.68	65.52	48.48	101.52	88.92	118.20	113.40	167.40	160
51	24.84	23.76	66.24	63.60	39.36	36.96	86.40	82.92					125.40	120.36	177.00	169
52	27.00	25.92	72.60	69.72	43.44	40.32	93.36	89.64					132.00	126.72	187.20	179
53	29.40	28.20	79.80	76.56	48.00	44.16	101.16	97.08					139.80	134.16	198.00	190
54	32.04	30.72	87.72	84.24	53.04	48.48	109.56	105.24					147.60	141.60	210.00	201
55	34.92	33.60	96.60	92.76	58.44	53.16	118.92	114.12					156.00	149.76	222.00	213
56	38.52	36.96	104.64	100.44	64.44	58.80	128.64	123.48					167.40	160.68	239.40	229
57	42.48	40.80	113.40	108.84	71.16	65.16	139.20	133.68					179.40	172.20	258.60	248
58	47.04	45.12	122.88	117.96	78.12	72.36	150.84	144.72		30YT Iss	ue Ages Are		192.00	184.32	279.00	267
59	52.08	50.04	133.44	128.04	85.56	80.52	163.44	156.96					205.80	197.52	300.60	288
60	57.84	55.56	144.84	139.08	93.48	89.76	177.36	170.28					220.80	211.92	324.60	311
61	63.48	60.96	153.00	146.88									236.40	226.92	349.80	335
62	69.72	66.96	161.52	155.04									253.20	243.00	377.40	362
63	76.80	73.68	170.52	163.68						18	8 - 50		271.80	260.88	407.40	391
64	84.60	81.24	180.00	172.80		20YT Iss	ue Ages Are						291.00	279.36	439.20	421
65	93.48	89.76	189.96	182.40			-							299.52	474.00	455
66	104.64	100.56	205.20	196.92										319.20	504.60	479
67	117.60	112.92	221.64	212.88		18	8 - 60						336.00 361.20	343.08	537.00	510
68	132.24	126.96	239.76	230.16									388.80	369.36	571.80	543
69			ue Ages Are										418.20	397.20	609.00	578
70			3 - 68										450.00	427.44	648.00	615



Aflac Life

Annual rates

Band 3 - Face Amounts Of \$200,000 To \$500,000

licy Fee*:	0.00	0.00	0.00	0.00	0.00 * th	0.00 e Policy Fee is au	0.00 dded to the produ	0.00	0.00 d rate below and	0.00 the number of u	0.00	0.00	0.00	0.00	0.00	0.00
								m Rate Factors p	er \$5,000 Unit							
	10-Year Term	1 Policy							30-Year Tern	n Policy			Whole Life P	olicy		
	Nonsmoker		Smoker		Nonsmoker		Smoker		Nonsmoker		Smoker		Nonsmoker		Smoker	
ue Age	Male	Female	Male	Female	Male	Female	Male	Female	Male	Female	Male	Female	Male	Female	Male	Female
18	6.96	6.72	10.56	10.08	7.44	7.20	11.40	11.04	9.36	9.00	18.00	17.40	34.08	32.64	44.88	43.0
19	6.96	6.72	10.56	10.08	7.44	7.20	11.40	11.04	9.36	9.00	18.00	17.40	34.08	32.64	44.88	43.0
20	6.96	6.72	10.56	10.08	7.44	7.20	11.40	11.04	9.36	9.00	18.00	17.40	34.08	32.64	44.88	43.0
21	6.96	6.72	10.56	10.08	7.44	7.20	11.40	11.04	9.36	9.00	18.00	17.40	34.08	32.64	45.48	43.
22	6.96	6.72	10.56	10.08	7.44	7.20	11.40	11.04	9.36	9.00	18.00	17.40	34.68	33.24	46.08	44.
23	6.96	6.72	10.56	10.08	7.44	7.20	11.40	11.04	9.36	9.00	18.00	17.40	35.88	33.84	46.68	44.
24	6.96	6.72	10.56	10.08	7.44	7.20	11.40	11.04	9.36	9.00	18.00	17.40	37.20	34.44	47.88	45.
25	6.96	6.72	10.56	10.08	7.44	7.20	11.40	11.04	9.36	9.00	18.00	17.40	38.64	35.04	48.48	46.
26	6.96	6.72	10.56	10.08	7.56	7.20	11.76	11.28	9.60	9.24	18.00	17.40	40.08	36.12	50.88	48.
27	6.96	6.72	10.56	10.08	7.68	7.44	12.24	11.76	9.84	9.48	18.12	17.52	41.76	37.92	53.28	51.
28	6.96	6.72	10.56	10.08	7.80	7.44	12.84	12.36	10.08	9.72	18.84	17.52	43.32	39.00	56.28	54.
29	6.96	6.72	10.56	10.08	7.92	7.68	13.44	12.84	10.92	9.96	20.40	17.64	45.12	40.80	58.68	56.2
30	6.96	6.72	10.56	10.08	8.04	7.80	13.92	13.44	11.88	10.44	22.08	17.76	46.92	41.88	61.68	59.
31	6.96	6.72	10.92	10.56	8.28	7.92	14.64	14.04	12.84	10.92	23.88	19.20	48.72	43.68	64.68	62.
32	6.96	6.72	11.28	10.92	8.52	8.16	15.60	14.76	13.92	11.28	25.80	20.88	50.64	45.36	67.68	64.
33	6.96	6.72	11.76	11.28	8.76	8.40	16.80	15.60	15.12	12.36	27.96	22.80	52.68	47.04	71.28	68.
34	6.96	6.72	12.36	11.88	9.48	8.64	18.24	16.44	16.56	13.44	30.36	24.96	54.72	48.84	74.88	71.
35	6.96	6.72	12.96	12.48	10.32	8.88	19.80	17.40	18.00	14.64	33.00	27.48	57.00	50.52	78.48	75.
36	7.44	7.20	14.04	13.44	11.16	9.60	21.48	18.96	19.68	15.96	35.88	29.52	59.28	53.40	82.08	78.
37	8.04	7.68	15.36	14.76	12.00	10.44	23.52	20.76	21.60	17.28	39.00	31.92	61.80	56.28	86.28	82.
38	8.64	8.28	16.80	16.08	13.08	11.28	25.68	22.80	23.64	18.84	42.24	34.56	64.32	59.16	90.48	86.
39	9.24	8.88	18.48	17.76	14.28	12.36	27.96	25.20	25.80	20.52	45.84	37.32	66.96	62.64	94.68	90.
40	9.96	9.60	20.28	19.56	15.60	13.56	30.60	27.84	28.20	22.32	49.68	40.44	69.84	66.12	99.48	95.
41	10.80	10.44	22.44	21.60	17.16	14.64	33.48	30.72	30.84	24.24	53.76	43.68	73.08	70.08	104.28	100
42	11.52	11.16	24.84	23.88	18.72	15.84	36.48	33.84	33.60	26.40	57.96	47.28	76.68	73.56	109.68	105
43	12.48	12.00	27.36	26.40	20.52	17.28	39.72	37.44	36.60	28.80	62.40	51.24	81.48	78.24	115.08	110
44	13.44	13.08	30.48	29.40	22.32	18.84	43.32	41.40	39.96	31.32	67.20	55.32	85.68	82.20	120.48	115
45	14.76	14.16	33.96	32.76	24.48	20.52	48.00	46.08	43.68	34.08	72.36	59.76	90.48	86.88	126.48	121
46	15.84	15.36	37.68	36.24	26.88	22.56	52.44	50.40	47.76	36.96	77.88	67.32	95.28	91.44	133.68	128
47	17.28	16.56	41.88	40.20	29.28	24.60	57.60	55.32	52.20	40.20	83.88	71.76	100.68	96.60	141.48	135
48	18.72	18.00	46.56	44.76	32.04	27.12	63.24	60.72	57.00	43.44	90.12	76.20	106.68	102.36	149.88	143
49	20.40	19.68	51.96	49.92	34.92	29.76	69.48	66.72	62.16	47.04	96.84	80.64	112.68	108.12	158.28	151
50	22.44	21.48	58.08	55.80	38.16	32.76	76.56	73.44	67.92	50.88	104.04	85.08	118.68	113.88	167.88	16
51	24.24	23.16	63.60	61.08	41.88	35.76	82.68	79.44					125.88	120.84	177.48	170
52	26.28	25.20	69.60	66.84	45.84	38.88	89.28	85.80					132.48	127.20	187.68	180
53	28.56	27.36	76.44	73.32	50.40	42.60	96.72	92.88					140.28	134.64	198.48	190
54	31.08	29.76	84.00	80.64	55.44	46.68	104.64	100.56					148.08	142.08	210.48	202
55	33.84	32.52	92.40	88.68	60.84	51.12	113.64	109.08					156.48	150.24	222.48	213
56	37.20	35.76	100.08	96.00	66.96	56.52	122.88	117.96					167.88	161.16	239.88	230
57	40.92	39.36	108.36	104.04	73.56	62.52	132.84	127.56		2017			179.88	172.68	259.08	248
58	45.36	43.44	117.36	112.68	80.52	69.36	143.88	138.12		3011 159	sue Ages Are		192.48	184.80	279.48	268
59	50.04	48.12	127.44	122.28	88.08	77.16	155.88	149.76					206.28	198.00	301.08	28
60	55.56	53.40	138.24	132.72	95.88	85.92	169.08	162.36					221.28	212.40	325.08	31:
61	60.96	58.56	145.92	140.16									236.88	227.40	350.28	330
62	66.84	64.20	154.08	147.96							8 - 50		253.68	243.48	377.88	36
63	73.56	70.56	162.60	156.12		2077	ue Ages Are			1	0-50		272.28	261.36	407.88	39
64	81.00	77.76	171.60	164.76		2011 155	ue Ages Are						291.48	279.84	439.68	42:
65	89.40	85.92	181.08	173.88									312.48	300.00	474.48	45
66	100.08	96.12	195.60	187.68			8 - 60						336.48	319.68	505.08	479
67	112.32	107.88	211.20	202.80		10	5-00						361.68	343.56	537.48	510
68	126.24	121.20	228.36	219.24									389.28 418.68	369.84	572.28	543
69			sue Ages Are 8 - 68											397.68	609.48	579

CLICK.

Use Aflac SmartClaim[®] to take advantage of One Day PaysM.

SUBMIT.

SMILE.





1 REGISTER OR LOGIN:

 Go to aflac.com/myaflac or download the Aflac SmartClaim Mobile app from the App Store or Google Play Store.

-

ENROLL IN CLAIMS DIRECT DEPOSIT:

- Direct Deposit allows you to take full advantage of the speed of One Day Pay.*
- Click **Direct Deposit** and follow the instructions for registration.
- Please allow one business day for Direct Deposit enrollment to take effect.

3 FILE YOUR CLAIM WITH AFLAC SMARTCLAIM:

- Access Aflac SmartClaim from MyAflac or the Aflac SmartClaim Mobile app.
- Aflac SmartClaim guides you every step of the way.
- Upload required documents.**
- Submit your claim before 3 p.m. ET, Monday-Friday.

INFORMATION YOU MAY NEED TO FILE YOUR CLAIM

- Policy number
- Patient's name and date of birth
- Diagnosis

- Description of service
- Date(s) of service
- Name and address of service provider

TRACK THE STATUS OF YOUR CLAIM:

View your message center on the **Aflac SmartClaim Mobile** app or in **MyAflac** for updates on your **Aflac SmartClaim** submission.



*One Day PaySM is available for certain individual claims submitted online through the Aflac SmartClaim[®] process. Claims may be eligible for One Day Pay processing if submitted online through Aflac SmartClaim, including all required documentation, by 3 p.m. ET. Documentation requirements vary by type of claim; please review requirements for your claim(s) carefully. Aflac SmartClaim is available for claims on most individual Accident, Cancer, Hospital, Specified Health, and Intensive Care polices. Processing time is based on business days affer all required documentation needed becision is received and no further validation and/or research is required. Individual Company Statistic, 2018. **If all documentation is not available upon initial claim Mobile app or "MyClaims" on desktop.

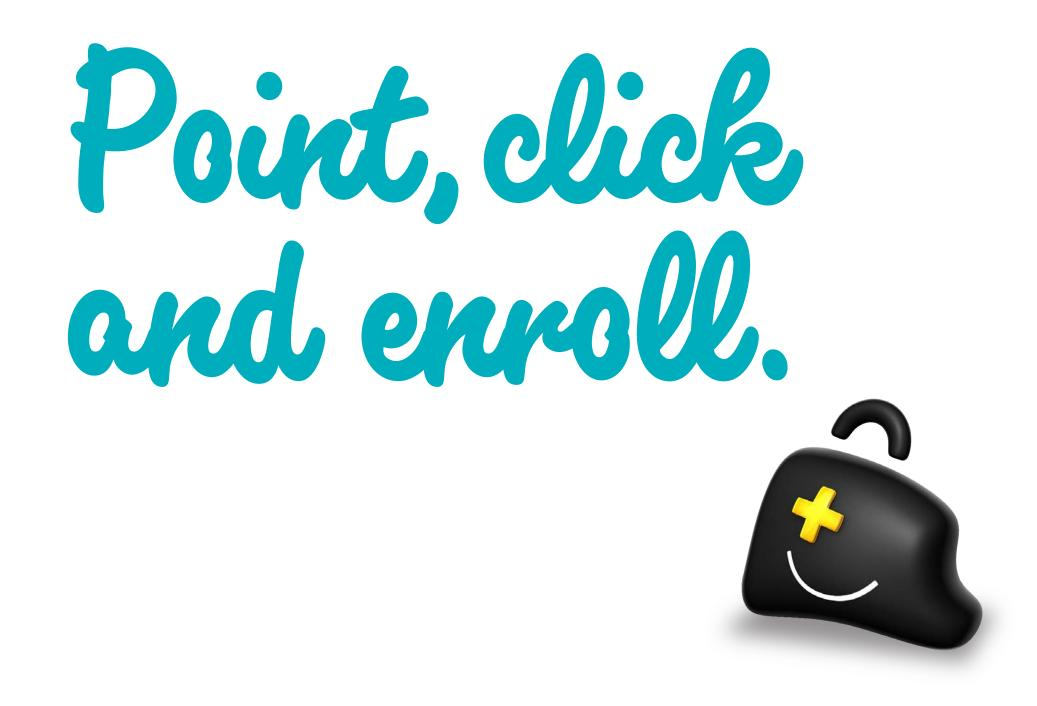
Coverage is underwritten by American Family Life Assurance Company of Columbus. In New York, coverage is underwritten by American Family Life Assurance Company of New York. 1932 Wynnton Road | Columbus, GA 31999.a

Take control of your benefits today.

- Attract and retain talent
- Navigate health reform
- Administer benefits all in one place
- Simplify Enrollment
- Schedule enrollment date
- Educate employees through email, group presentation or one-on-one meetings









powered by Affac.