





60

MONARCH SUPREME/20-28/BIG BOB/RED 55 (MONARCH I'S DAM)



PROUDLY DESIGNED BY RANCH HOUSE DESIGNS

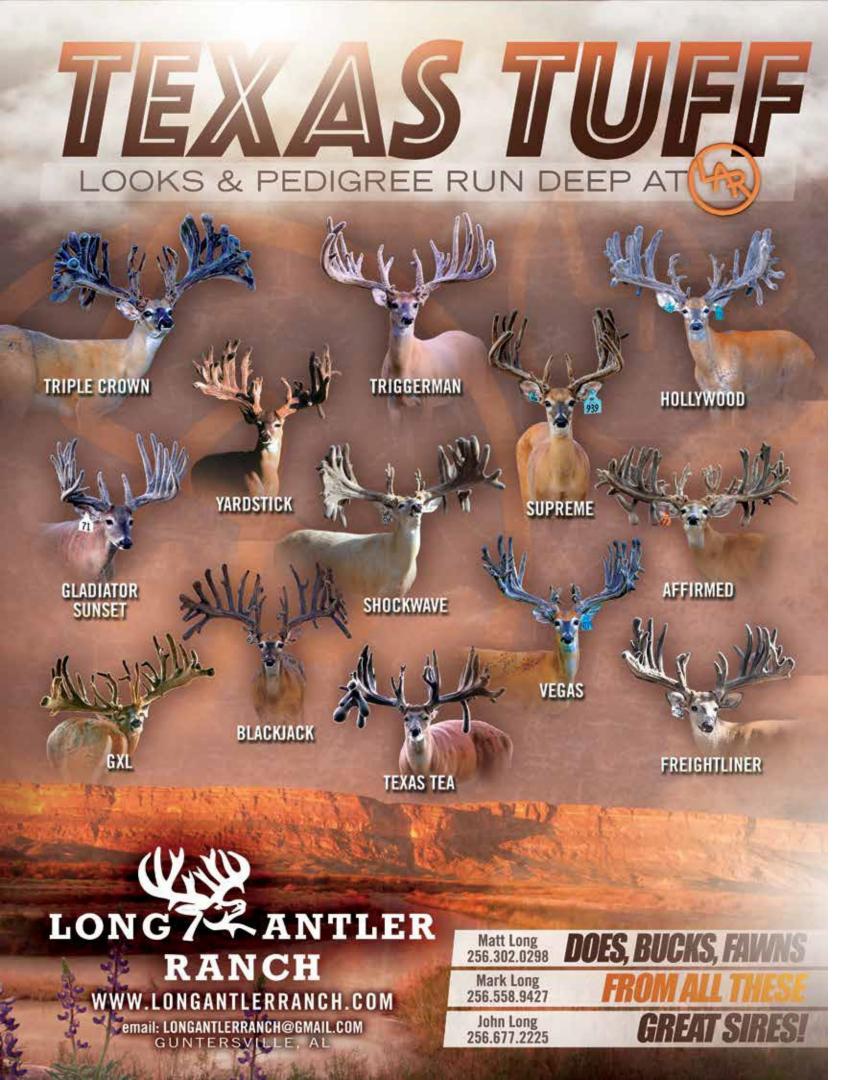


TABLE OF CONTENTS

CATALOG	ONLINE	@	AL	ABAI	MA	DE	EF

ADA PRESENTS

6 ADA Advertisin
34 ADA Bed
3ADA Facebook
10-11 ADA Lif
4ADA Membership Application Form
5ADA Board of Directors
17 Letter from

ARTICLES

Fawn Care 101 by Laurie Seale

CONSIDER JOINING THE

ALABAMA DEER ASSOCIATION & see what great benefits ADA has to offer with your membership commitment! There are two memberships available, Platinum Membership & Diamond Membership.

Everyone Benefits from Healthier Deer & Better Harvests.

Give us a call for more info! Contact Amy Murphy at 205-928-2906 or email at Amy@TheSwampWhitetails.com





DEER ASSOCIATION

ADVERTISERS

Advanced Deer Genetics	8
Alabama Game Fence 12	2
Alabama Whitetail Veterinary Service 25	
Backwoods Whitetails I.S. Back Cove	r
Black Belt Whitetails13	3
Blackjack Whitetails 23	3
Blessed Bayou Wildlife & Fisheries Cover,	1
Blue Creek Whitetails 18	8
Clear Dart	6
Cross Canyon Whitetails 16	6
Dugger Mountain Whitetails	7
Five O's Ranch	1
High Roller Whitetails 39	9
Long Antler Ranch	2
MVP WhitetailsBack Cove	
Parris Hollow Farms	0
Pnue-Dart	4
Prime Acres	1
Purina Animal Nutrition	5
Rockin R Whitetails 22	2
S&S Whitetail Galore 14-1	5
Sand Rock Ranch	9
Soggy Bottom Lodge	2
Southeastern Land Management 38	8
Straight Shooter Game Fence 19	9
The Swamp WhitetailsI.S. Front Cover, 40	0
Tucker Milling	7
Whitetail Marketing Inc	7



@ALABAMA DEER ASSOCIATION

Alabam a Dee r Associatio n SUMMER 2021

ng Media Packet come a Member

ifetime Members

om the President

41.14		EER ASSOCIATION 8, Huntsville, AL 35807					
Alitim		HIP APPLICATION					
DEER ASSOCIATION		ADA Officers				N E X T A D	l
Troy Zacchini	President	Jason Spinks	Secretary			DEADLINE	D
Terry Kennedy	Vice President	Lee Harkins Board of Directors	Treasurer			ALABAMA DEER	В
ason Edmonson, Joe I	Headley, Mark Long, Camron Odor	n, Jeff Beaver, Timothy Spiller, I	Eddie Murphree, Ka	telyn Dorsett, Stan Parker		PUBLICATION Fall Issue	
Member Name:					DEER ASSOCIATION	Sept. 1	_
Partner/Spouse:							L,
Farm or Firm Name:					A D A M A G A Z	I N E A D R A T E S	
Address:					ANNUAL	AD PRICING	
City:		State: Zip:				r Issues) \$2,000.00 r Issues) \$1,150.00	1
CHECK ALL THAT APPLY:	Preserve Breeder	Associate	Broker	Hunter		, . ,	biso
Website:		Home#:				E PRICING e Issue) \$550.00	
Business#:		Cell#:			Half Page (One	e Issue) \$350.00	
		E-Mail:			Quarter Page (O	ne Issue) \$200.00	
	COL	DE OF ETHICS			The Alabama D	eer Association	
Signature:	CLASSIFICA	Date: TIONS (Please check one)			Director Rodney Ragon Cell: 256-558-8997	Committee Members Amy Murphy Cell: 205-928-2906	
Bronze Membe	er:	Annual Dues Amount:		\$35.00			
Each Bronze Member shall NO VOTING RIGHTS.	be entitled to receive quarterly ADA magaz	zine. Bronze Memberships renew every	year at the Annual Mem	nbership Meeting.	do not guarantee nor accep	ee, its Director, and the ADA t liability for the accuracy or	
Silver Member		Annual Dues Amount:		\$50.00		tion. <u>We will however do our</u> good usable information.	
	erstood to provide goods and/or services to every year at the Annual Membership Mee		ntitled to receive quarter	ly ADA magazine.			lor
Gold Member:		Annual Dues Amount:		\$100.00		ations Committee	
	e entitled to attend all ADA meetings and re ng. VOTING RIGHTS IN STATE MEMBERS OI		1emberships renew every	year at the		our Input!	
	ber: 5YEAR MEMBERSHIP	Dues FOR 5 YEARS:		\$500.00	· · · · · · · · · · · · · · · · · · ·	eas, Classifieds, ng, etc.to:	
Each Diamond Member sho	all be entitled to attend all ADA meetings a BE RECOGNIZED ON THE ADA WEBSITE AN	, , ,	OTING RIGHTS IN STATE I	MEMBERS ONLY.		Amy at	
			- + .	¢1 000 00	1	pWhitetails.com	
	ber: LIFETIME MEMBERSHIP all be entitled to attend all ADA meetings a	ONE-TIME Dues Amour nd receive quarterly ADA magazine. VC		\$1,000.00 MEMBERS ONLY.			five
PLATINUM MEMBERS WILL	BE RECOGNIZED ON THE ADA WEBSITE AN		WS FOR THE LIFE OF THE	MEMBER.	MEMBE	KSHIP K	EN
Payment method:	Paid with enclosed check	ange dues from time to time.			Stay Current	& Up to Date	in th
ayment method.	Visa MasterCa	ard 🔲 Discover	🗖 Ameri	can Express		et to Renew you	
Card #					, J	A Membershi	
Exp. Date	CVV Sign	ature:			QUEST	IONS? CONTAC	TADA

Return by Mail to ADA: 782 Mt. Moriah Rd. | Forest Home, AL 36030

OARD OF DIRECTORS

MEET THE ADA 2021 TEAM



ason Edmonson 205-296-0062 nalabama@yahoo.com



Joe Headley 256-287-1691 eadley25@aol.com



256-558-9427 gmar67@gmail.com



Camoron Odom 251-689-7321







Jeff Beaver 256-571-5054 jeff@olympiaconstruction.net



TimothySpiller 239-872-1068 tspiller88@gmail.com



PRESIDENT

SECRETARY

Troy Zacchini 334-346-2255 info@troyshuntclub.com



Terry Kennedy 256-990-3838 terry@southernyankees.net

Jason Spinks 205-665-1810

jspinks1@bellsouth.net



Eddie Myrphree 205-369-9790 eddie9607@att.net



Katelyn Dorsett 205-337-3640 osranch@gmail.com katelyndorsettada@gmail.com



Stan Parker 205-647-1651 stanleyrparker@gmail.com




Lee Harkins 205-358-8717 leeharkins@m5ms.com



EXECUTIVE DIRECTOR Vacant Will Be Electing at the Spring Auction & Tradeshow

2020-2021 MEDIA KIT

AD SPECS & RATES



To Advertise in the ADA Quarterly Magazine please call for additional information.

> WINTER ISSUE Ad Deadline: November 1

SPRING AUCTION CATALOG Ad & Consignment Deadline: December 31 This is a FIRM DEADLINE No Extensions, No Except

SUMMER ISSUE Ad Deadline: April 15

FALL ISSUE Ad Deadline: September 1



Everyone Benefits with ADA... *Healthier Deer, Better Harvests*

Advertise Today **Quarterly Magazine!**

Informative articles on current topics & news can be found in each issue and will benefit you.

Don't Miss Out!

These pages are **ONLY** offered to the highest bidder at the **Annual ADA Spring Auction!**

- Front Cover Inside Back
- Inside Front Back Cover
- Centerfold Spotlight Articles

ADA Magazine Ad Rates

Ad Size	4X	1X
2 Pg. Spread	\$3,500	\$1,000
Full Page	\$2,000	\$550
Half Page	\$1,150	\$350
1/4 Page		\$200

RESERVE YOUR SPOT TODAY! 205-928-2906

Amy@TheSwampWhitetails.com www.AlabamaDeerAssociation.org











WWW.ALABAMADEERASSOCIATION.ORG | 205-928-2906 | SEND ADS TO AMY@THESWAMPWHITETA



cell: 262.949.5041 fax: 1.262.364.2123



whitetailmarketing@gmail.com www.WhitetailMarketing.com

THE DEER REPRO PIONEERS AND SPECIALISTS

Dr. Jason Coe, Veterinarian







Dr. Mike Bringans, Consultant

ADG pioneered many of the deer AI and ET systems used today. ADG is an International company with clients in USA, NZ, China, Korea, Europe, Africa, Canada, Mexico. ADG has a state of the art mobile semen processing unit, based in Texas, offering service throughout the USA. ADG performed all the initial sexed semen research with Sexing Technologies.

ADG has vast experience in reproductive work with whitetail, mule deer, red deer, elk, fallow deer, sika, marlu, sheep, goats and exotic species.

ADG is successfully running Elk and Fallow deer ET programs. CALL US FOR YOUR BOOKING.

ADVANCED DEER GENETICS

CALL US FOR YOUR ALL YOUR REPRO NEEDS:

Semen collection and processing Embryo flushing & transfer Laparoscopic & Cervical A.I. Principle: Dr. Jason Coe, Veterinarian 205.446.9386 -jjcoe2001@gmail.com Office 705.526.7414 camehaffey@earthlink.net





Ranger	Suddon Evorace	Express	
Express DUI	Di Suuuen Express	Express Sudden Express Dam	
LAPICSS DUI	R-7103	Rangers Dream	
NADR# 314953	Mauba Danmar	Maxbo	
P_7113	Maxbo Danger	0#2 CR02K	
N-/115	B.102	Maxbo Dream	
	D-102		



LIFETIME MEMBERS

RECOGNIZED ADA LIFETIME MEMBERS







Bo Pierce Phone: 256-221-1076



Jeff Beaver Phone: 256-878-6054 Email: bo@alabamagamefence.com Email: jeff@olympiaconstruction.net



MOD CREEK WHITETAILS CHRIS WIGLEY

Chris Wigley Phone: 256-738-5059 Email: cwigley@blocentbo.net

MOUNTAIN HIGH WHITETAILS

Curt Eddy







Rusty Weaver Phone: 205-529-9377 Email: rweaverhome@gmail.com www.weavertwowhitetails.com





DEER ASSOCIATION

CEDAR

WHITETAILS

Edward O. Murphree, Jr.

EOM Enterprises, Inc. Phone: 205-369-9790

Email: eddie9607@att.net

Scottie's Whitetail

Deer Farm

Scottie Kelley Phone: (256) 505-2396

Email:

robinkenney1972@gmail.com

Kenneth Walker

ALKER

VALLEY

George Cagle Phone: 334-285-2877 Email: emj1560@aol.com www.whitecitywhitetails.com



Phone: 334-714-2541 Email: lidchris@aol.com



Southern Dream Whitetails Ariton, AL **Timothy Spiller** (0) 334-762-3490



Scott Parker Phone: 205-915-0015 Email: whiteoakwhitetails@gmail.com www.whiteoakwhitetails.com





Scotty Hooper Phone: 256-338-8605 Email: hhfarms@hiwaay.net www.hhfarmscullman.com



Jason Pilger Phone: 228-990-4062 Email: jpilger@legacywhitetailpreserve.com www.legacywhitetailpreserve.com



Scott Boutwel & Curtis Lloyd Phone: 334-468-0519 Email: scott@hammettsteelllc.com



Chip & Mistie Burkes Phone: 256-558-8997 Email: rodney@theswampwhitetails.com



Ricky Spratlin Phone: 334-300-0129 Email: Relentlesswhitetails@gmail.com

SUMME R 202 1 Alabam a Dee r Association



Triple B Lodge

Lewis Bear Phone: 850-516-2055 Email: lbeariii@aol.com



Lee Harkins Phone: 205.747.8305 Email: leeharkins@m5ms.com

Troy Zachinni 782 Mt. Moriah Dr. Forest Home, AL 36030 Phone: 334-346-2255 Email: info@troyshuntclub.com www.troyshuntclub.com Find us on Facebook!



Cameron & Jaclyn Odom Phone: 251-689-7321



Wantto BePart of the

Lifetime Club...

-CONTACT-Amy Murphy 205-928-2906 Amy@TheSwampWhitetails.com





LIFETIME MEMBERS

RECOGNIZED ADA LIFETIME MEMBERS



Brett Davis Phone: 205-926-4439 Email: daviswhitetails@att.net



David A. Divine, Jr. Phone: (256)504-1233 Email: snakeman42@comcast.net



Chad Tanner Phone: 678-322-6210 Email: tannenwood@gmail.com



Tonlo Swords - 2016 Phone: 256-572-4577

Xtreme Whitetails of Alabama

Ricky Cleveland Phone: 205-533-5049 Email: ricky@xcelmasonry.com

WES HOLLINGSWORTH

TIM LIGHTSEY

JASON COE



Terry Kennedy Phone: 256-990-3838 Email: terry@southernyankees.net www.southernvankees.net




Whitetail Forest Farms "Southern Whitetail Genetics" Ricky & Karol Beck 334-726-2908

Ricky & Karol Beck Phone: 334-726-2908 Email: grbeck1954@yahoo.com

LEE HUSLEY **JOEY GILLILAND** JOE HEADLEY

Quality Fencing Nationwide











· Big Dallas 29" inches inside @3 years Big Dave 31^{*} inches inside @3 years · Black Belt Express 27" inside @3 years Black Belt Hammer 28" inside @3 years Big Hickory 29" inside @2 years BIG Broadhead 34" inside @3 years · Big Double Drop 23" inside @2 years · Black Belt Tea 24" inside @2 years


CONTACT STAN PARKER (205) 335-1640 · stanleyrparker@gmail.com

WE OFFER BUCKS, DOES, BREEDERS & STOCKERS

BIG DAVE

BLACK BELT TEA





OUR 2020 LINEUP



BREEDING BIG, WIDE, TYPICALS IS OUR SPECIALTY





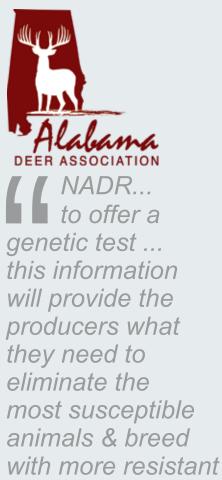
/TEXT: 512-635 432 EMIAIL

IPMED

LETTER FROM THE PRESIDEN

TROY ZACCHINI, ADA PRESIDENT

Over this past year I have no doubt we all have had more than our fair share of uncertainty and disappointment. In spite of all of the craziness we have made it through. I would rather take this time to concentrate on the good points of 2020 and look forward to the uplifting events of 2021. After speaking to many within our state, I can say that the buck market and the hunting industry is as strong as ever. Yes COVID-19 was to blame for a number of cancelled hunts, but most had no trouble filling those empty dates. Stocker bucks sold out very early this year. If you weren't able to sell yours there are a number of hunting operations that would be more than willing to help with that problem this next season. Now that deer hunting is winding down I'm looking forward into this year and we all have much to be excited about. Before we know it antlers will start growing and fawns will be dropping. I share with you the anticipation of what I consider the best time of year to be a deer farmer. There is one thing I'm even more excited about. I received an email from NADR just the other day as I'm sure some of you have also. For those who didn't here is part of the email.



animals.

"NADR has finalized a licensing agreement with Texas A&M (Dr. Chris Seabury) to offer a genetic test that will do more than just look at one specific gene (PRNP codons). This test will use genome-wide SNP data to estimate the genetic merit (estimated breeding values) of white-tailed deer with respect to differences in CWD susceptibility and includes the PRNP codons that you have historically requested.

Each animal tested will receive a score consisting of an estimated breeding value, along with a cutoff value that reflects the range where higher risk animals score, to allow for easy interpretation of the results. This is important to breeders, as it will allow selective breeding based on a genome-wide approach, and not based on single gene information, for the purpose of decreasing CWD susceptibility.

It is important to know that unlike pedigrees, your CWD Test information will not be available online, and will remain confidential to you. It will not be shared with anyone unless you decide to share it yourself.

Since NADR is working with Dr. Seabury and Geneseek to develop our own DNA chip with more than 50,000 markers to accommodate this test, pricing will be very competitive."

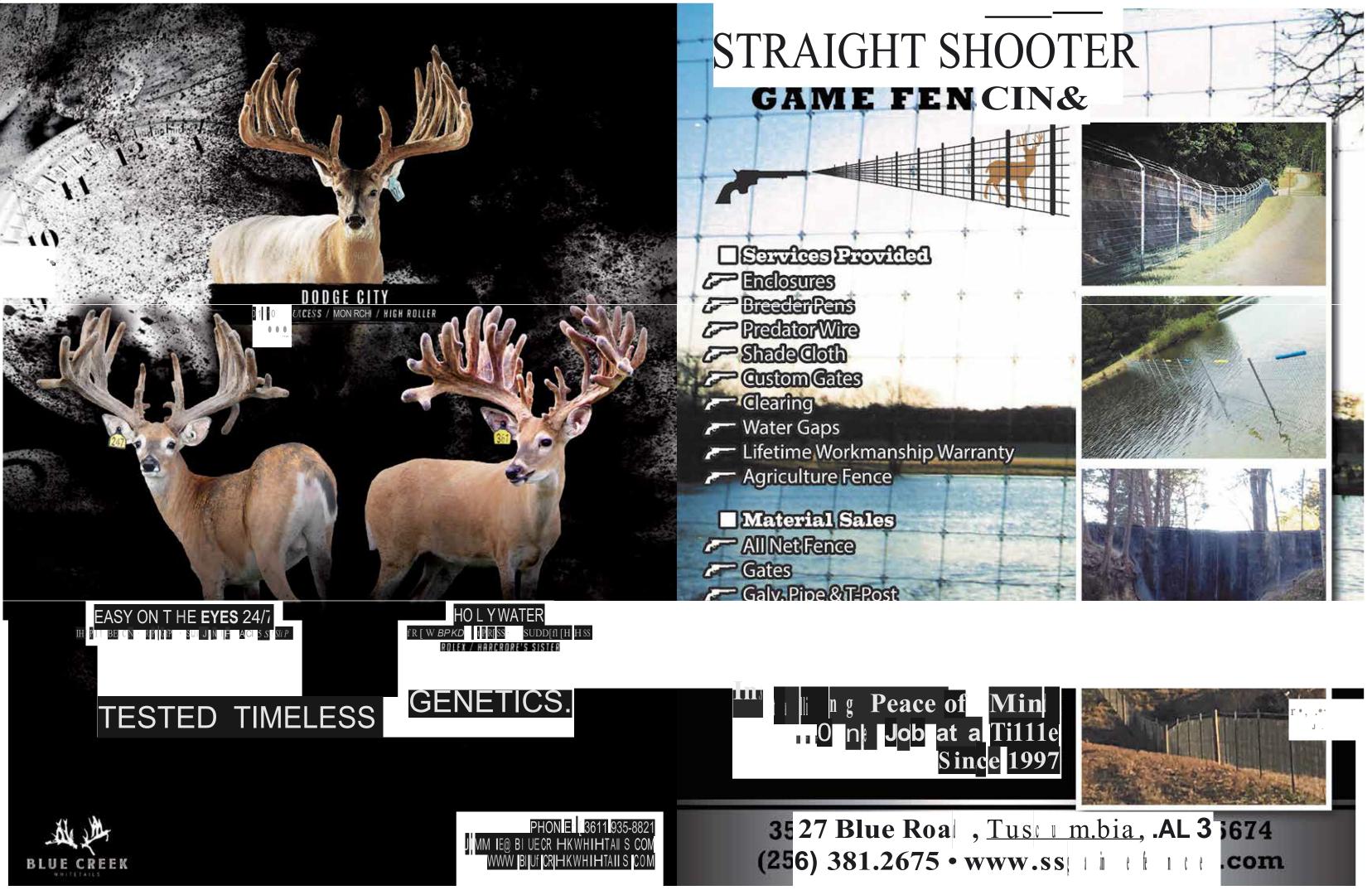
This information will provide the producers what they need to eliminate the most susceptible animals and breed with more resistant animals. The test should be available in the early summer. I know that CWD has not been found in Alabama yet, but we need to use whatever tools become available to protect our animals and our industry from the affects of CWD. I plan on testing every animal on my farm when the test comes out. I believe there is a light at the end of the CWD tunnel. How long it takes for us to get out of the tunnel no one knows. This is the best science we have right now and many people much smarter than myself feel like going down this route will eventually make CWD a thing of the past. I pray they are right. May God bless you all!

P.S. I want to thank all of you who have renewed your membership. For those who have not, please renew as soon as possible. There is a application available inside this magazine.

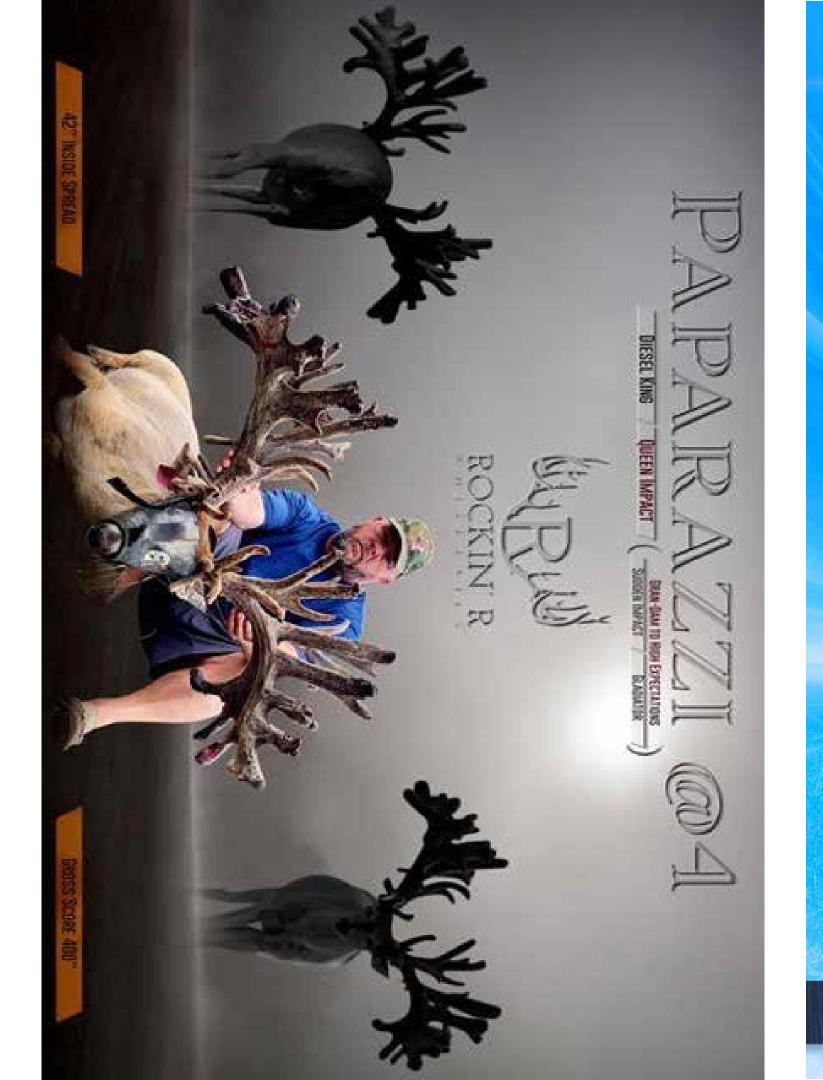
AD A PRESENTS



Thank you, Troy Zacchini, ADA President









David.kolaja@blackjackwhitetails.com

FAWN **CARE 101**

...by Laurie Seale

ANIMAL CARE

WHEN FAWNS **ARE BORN:**

Give them time to bond with mother before tagging and vaccinating – at least 3-4 hours. Attempting to tag and vaccinate too soon can result in does abandoning their fawns. When there are multiple fawns in a pen, does can get confused as to which fawns are theirs without proper bonding time. Wait until fawns are completely dried and mother is no longer laying and nursing fawns, Make sure small or weak fawns are able to reach the dam to suck: if not. then those fawns will need a bottle to be fed.

PROPER TAGGING OF FAWNS:

Between the two main blood veins and close to the fawn's head is the best place to tag. Areas of the ear to avoid: blood veins, towards the end of the ear, top of the ear and very bottom of the ear

VACCINATIONS:

- » No one really knows if vaccinating newborn fawns actually does any good. Research on sheep and goats indicates animals must be two months of age in order to be successful. (Dr. Donley advises only 2 vaccines for newborns)
- » If you have new pens and sterile ground, vaccinating fawns and adult deer may not be necessary for the first few years.
- » If you have pens where cattle or other livestock have been raised, vaccinations will probably be necessary.
- » If you have health problems in the past, vaccinations will be necessary.
- » Yearly liming of pens and leaving a pen empty for 6-12 months helps to rid the pen of diseases and parasites

VACCINES TO CONSIDER USING:

- » Ecoli vaccines:Bar Guard 2cc orally within the first 12 hours of birth
- » Clostridium vaccines available:
- » Clostridium A
- » Clostridium C & D Antitoxin 3 cc under the skin as a preventative (works to prevent for max of the weeks)
- » Alpha 7-2 cc under the skin does not need a booster in 3 weeks so works well for fawns left on their mothers CD & T 2 cc at birth and another 2 cc at one month so only practical for bottle fed fawns
- » Rota Virus and Corona Virus vaccines: Scour Guard- given orally within the first 12 hours of birth

VACCINATING DOES PRIOR TO FAWNING TO PREVENT SCOURS IN FAWNS MAY BE THE BEST SOLUTION:

- » Fall vaccinating of does doesn't offer the best coverage to newborn fawns- vaccine wears off over time
- » Spring vaccinating of does will increase anti bodies being passed on to the fawns through the colostrum
- » Can safely vaccinate pregnant does as late as the first of April











ALABAMA WHITETAIL VETERINARY SERVICES with GUNTERSVILLE ANIMAL **HOSPITAL & SURGERY CENTER**

AWVS offers a complete line of services dedicated to keep your **DEER FARMING OPERATIONS** ON THE CUTTING EDGE of the industry.

WhitetailVet.com 256-582-3184 1609 Henry Street | Guntersville, AL 35976



Take it from Farmers Like You! THE CLEAR CHOICE

...When Every Shot Matters

The Most **Reliable & Efficient** DART in the Industry

Clea<mark>r Da</mark>r t• dream l.as bc od11re the finest <u>remote drug deliver<mark>v (RDD</mark></u>

Over the past decade, we have concentrated our research and development team towards designing user friendly products that focuses on cost effective implements for the consumer.

With Clear Dart^{*} you no longer have to wonder if a full dose of medicine was administered, **THE PROOF IS CLEAR!** We have elimated the waste, the stress, & the guess work!

We are confident, and our goal is to make sure you are 100% satisfied with our product.

The Clear Dart" Team consists of ranchers and farmers and our product was designed to improve our operations, and we are confident it will improve yours! The Clear Dart" Team truly understands your needs and our customer service representatives are unparalleled.

WWW.CLEARDART.COM

Alabama 's Source for Clear Dart M Products..

DANEDORSETT (205) 577-0524 email: danedorse @gmail.com | Odenv,lle, AL

Order from Your Dealer TODAY





PROBIOTICS:

» Given at birth puts helpful bacteria into their digestive system – variety of products on the market

» Give at birth and anytime fawns have scour problems BOSE:

- » Giving $\frac{1}{2}$ cc under the skin at birth stimulates their immune system in addition to preventing white muscle disease
- Iodine the navel- prevents navel infections (too much iodine will burn the surrounding skin) Chlorhexidine also works for navels
- Pull hair for DNA and place in a small mailing envelope. Be sure to write the fawn's tag number on the envelope along with who you think the sire and dam are. Once you have this, the sample is good for ever as long as you keep the envelope and hair sample dry. The best place to take a hair sample is the white hair from under the tail.

WANT TO BOTTLE FEED:

- » Pulling fawns at 12- 24 hours seems to work the best
- » Pulling fawns earlier than 12 hours prevents them from getting enough anti-bodies through the colostrum from the doe
- » If left on mother for longer than 24 hours fawns bond too much with mother and tend to be wild and harder to feed

WANT TO LEAVE FAWNS WITH THEIR MOTHERS?

- » Fawns left on mother can be tamed by spending time in the pens with them and feeding treats to does and fawns
- » Saves valuable time and money bottle feeding is extremely time consuming and costly

BOTTLE FEEDING:

- » How to get stubborn fawns to suck the bottle (demonstrate techniques)
- » Newborns should be fed at least 4 times a day Start with 4-6 ounces per feeding and gradually increase with each feeding
- » Feeding too much milk at a feeding can increase the chances of fawns getting the scours. Clean bottles between feedings to prevent scour problems from spreading.
- » Drop of bleach in your dish water once a day will help sterilize bottles
- » Keep fawning areas clean to eliminate problems
- » At two or three weeks of age, feeding times can be cut back to 3 times a day.
- » At 1 $\frac{1}{2}$ 2 months of age, feeding times can be cut back twice a day.
- » Fawns need to be wiped daily during or after feeding to stimulate them to urinate and defecate until they learn to ao on their own
- » It also gives you the opportunity to check each fawn for scours on a daily basis.
- » Give fawns fresh dirt to help with their digestive system don't use potting soil



- » The sooner they start eating solid food, the sooner you can cut back on the number of feeding per day & the healthier they will be. WHAT MILK TO FEED FAWNS?
- » Pasteurized goat's milk is the best, but not the easiest to find someone near you to purchase from; also is more costly
- to the fawn
- - replacer
 - » Cow's milk many use this for their fawns, but I personally do not recommend it. In my opinion, fawns need to drink much more of the cow's milk to fill them up because it is not concentrated like the does or goat milk.

SICK FAWNS:


- I normally take them away for 2-3 feedings depending on how well they will re-cooperate
- again
- temperature

CARE 101

FAWN

- » Give fawns access to fresh water, pellets or sweet feed, and good
- > Pasteurized goat's milk prevents diseases from passing from the goats
- Unpasteurized goat's milk can be risky unless you are purchasing from a goat herd that is tested for diseases
- Doe milk replacer works very well- there are a number of companies out there that produce this product
- » I personally do not recommend using any milk replacer other than doe milk

- » Get fecal sample (if scoured) to vet for culture or a dead fawn to vet for necropsy as soon as possible
- » Need results in order to know what drugs to use for treatment of the sick fawn or any future sick fawns
- » Fawn scours will kill in a short amount of time so noticing a problem and acting fast is crucial
- » Noticing problems are much easier with bottle fed fawns.
- » Not eating well at one feeding may be nothing to worry about, but two feedings are a sign of problems.
- » Check consistency of fecal matter if scouring act accordingly
- » Sick fawns left on their mothers are so much harder to identify » Checking pens on a regular basis and knowing each fawn and their behavior are important factors
- » What do sick fawns look like? (See pictures of sick fawns)
- Watch for a wet tail, butt and/or legs... a good mother will keep all these areas clean, but an observant eye will notice the wet look.
- Fawns too sick to suck must be rehydrated and sometimes taken away from mothers temporarily and treated.
- Whether conditions sometimes play a factor in my decision of pulling fawn or leaving it in the pen
- » I don't necessarily wait until all the diarrhea is gone, but usually until they regain some strength
- Most mothers will take fawns back after they are strong enough to suck
- Check temperature of fawn normal temperature is 101
- Digital thermometer is a necessary item Too cold get warm fluids in them first and them warm them up (the reverse will hasten their death)
- Fawns get weak and do not have enough energy to control their body



PTURE @2 Kickstart/Dream Express/Primetime **KK**Genotype

> KSTARTa3 **ICS** Genotype

fiveosranch@gmail.com Five O's Ranch @ Facebook

Resistance ~ *Typicals* ~ *Consistency* ~ *Pedigree*



Markered Semen and **Breeding Stock** Available








Genotype

Cameron & Jaclyn Odom Citronelle, Al. (251) 689-7321

 \mathcal{S}



- » Too warm- give Banamine to reduce the fever (Caution: overuse of Banamine can cause kidney damage)
- » Ice packs between the arm pits and groin area work well to bring the fever down
- » Sick fawns do not feel good so they stop eating and quickly become dehydrated
- » Re-hydration is crucial to their survival here are ways to re-hydrate them
- » Lactated ringers under the skin may be necessary
- » Quick energy source Dextrose or Karo syrup (never give Dextrose under the skin)
- » Pedialyte is a good electrolyte to use electrolytes designed for calves are high in sodium and not desirable for fawns
- » If fawn won't suck, it may be necessary to tube a fawn tube is another necessary item
- » Measure the tube before inserting from the mouth to the last rib cage so you know how far to insert
- » Be careful not to insert liquids in the lungs when tubing
- » Inserting tube to the last rib cage will prevent drowning
- » If in doubt of being in the wrong spot with the tube, suck back on the tube with the syringe
- » If you are in the stomach you will not be able to draw any air out

TREATMENTS:

I am not a veterinarian so these are only recommendations that have worked for me. BOTTLE FED FAWNS THAT ARE SCOURING

– OPTIONS FOR TREATMENT:

Color of scours makes a difference in treatment (see article I wrote on a diarrhea for more information)

- » Early Treatment: try Pepto Bismol, gelatin, or canned pumpkin in their bottles for at least 3 feedings
- » Manually feed them some dirt put small amounts in their mouth and they will eat it
- » Probiotics will put helpful bacteria in their digestive system
- Bacterial scours (only try one of these recommendations at a time if one treatment isn't working then switch to another):
- > Try a pinch of LS 50 in the bottle for at least 3 feedings to clear up dark brown/black scours

 Albon in the bottle or down the throat with a syringe – twice a day (also treats coccidiosis)
 SCOLURS CAUSED BY ECOLI:

- » $\frac{1}{2}$ CC Baytril under the skin once daily for 3 days
- » Baytril in the muscle can cause severe lameness especially if given in the hind quarter so avoid this area
- » Exceed also works for treating Ecoli. Safe to use in combination with Baytril so if in doubt you can use both
- » Specto Gard use orally for the treatment Ecoli susceptible to spectinomycin



ADA REPOR TS

- » Some farmers have very good luck using Albon in combination with Baytril; this would treat bacterial scours and E.coli at the same time. Many times you do not know what the ailment is so it helps when you can treat for more than one thing when medicines are compatible.
- » Other things to do to help them recuperate: ½ cc of Benamine in the muscle – helps make them feel better
- » For scours that get worse instead of better with any of the above treatments, it may be necessary to pull them of the milk
- » Pedialyte every 4 hours for two treatments 4- 6 ounces depending on size of fawn
- » After two treatments of Pedialyte, try one or two treatments of colostrum to help heal the intestines
- » Colostrum theoretically increases the local immunity in the intestine in addition to providing fluids
- » Colostrum I use and have good luck with is Rite-Start – Calf Colostrum Supplement purchased at Farm & Fleet
- » Goat colostrum would be the best source available
- » Clostridium issues- many times fawns will show no sign of scours and other times there will be blood in their fecal matter:
- » Fawns can die quickly from Clostridium so if you have diagnosed and suspect another fawn with it, act quickly.
- » Very hard to treat Clostridium and very little success in saving fawns
- » Treatment is ineffective against the peracute and acute cases
- » Easier to prevent than to treat so vaccinating the does prior to fawning is highly recommended
- » Clostridium can be cause by too much milk at one feeding or change in diet
- » Clostridium organisms are always present in the fawn's gut and usually cause no problems because they pass out through the feces. The gut activity needs to be stopped by something else long enough to get these bugs a chance to build up sufficient numbers to cause Enterotoxemia, better known as Clostridium.
- » A fawn that is sick from Ecoli can quickly turn into issues with Clostridium as well
- CLOSTRIDIUM PROBLEMS; WHAT TO DO:
- » 5CC OF c & d Antitioxin under the skin once daily until fawn recovers
- » Always keep this antitioxin on hand- anytime a fawn looks bloated give 5 cc immediately
- » The faster you act the faster you can rid the fawn of these aggressive bugs.
- » The antitoxin only has one function: to destroy on contact any toxins detected in the gut
- » The antitoxin has no other role to play and will just dissipate from the fawn's system
- » There is no risk to giving the antitoxin; better off to




TECHNOLOGY THAT'S ON THE MARK BUT DOESN'T LEAVE ONE

MADE IN AMERICA, OUR REMOTE DELIVERY SYSTEMS PUT YOU FIRMLY IN CONTROL.

Whether you're medicating or sedating a single animal or an entire herd, choose the product – and the company – that's led the industry for more than 50 years while supporting nearly every cervid-related association in the country. **Pneu-Dart. The best in sight.**







treat with antitoxin if in doubt ADDITIONAL TREATMENT OPTIONS:

- » 3 cc of Penicillin in the mouth (give only the first dose orally)
- 3 cc of Penicillin in the muscle once daily until fawn recovers
- 1/2 cc Banamine in the muscle kills the pain and cuts inflammation created by the toxins
- » Never substitute Dexamethasone for Banamine as it will shut down the immune system

VITAMIN B

- » Baking soda mixed with water reverses the acidosis created by the toxins
- » Pepto Bismol coats the intestinal walls to help protect them from further damage by the toxins
- » One article I read recommended using the antitoxins along with Tetracycline orally at the rate of 5-10 mg/lb
- » I have never tried the Tetracycline so I have no comment on this particular treatment-consult with herd vet.
- Scours caused by viruses, Cryptosporidium (crypto) and Campylobacter
- Keep fawn hydrated by using Pedialyte and colostrum as listed above
- Any use of antibiotics will only prevent secondary infections
- » There are no antibiotics that treat viruses or Crypto.

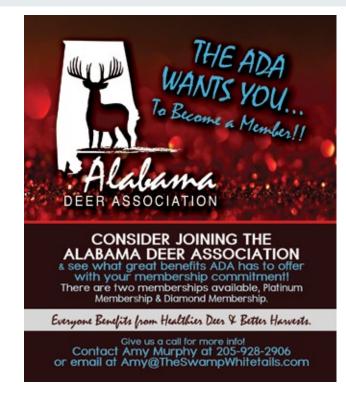
Always consult with your herd veterinarian when treating sick fawns. One thing I will tell you is that you will get a variety of answers from veterinarians in regards to health issues and sometimes you will need to try different things. One time a particular treatment will work and the next time it doesn't. There are so many causes of scours and no one treatment works for all, that is why scours are so

hard to treat. Please read the article I wrote Diarrhea and look at the chart. This will give you a good idea of all the problems that can occur.

I have found that deer are similar to goats when it comes to diseases and treatments. Use the internet to find articles on goat car.

Laurie Seale is the Executive Director of the Cervid Livestock Foundation (CLF), the research and educational foundation for the North American Deer Farmers Association (NADeFA). She is the President of Whitetails of Wisconsin and has been a board member of this association for the past 12 years. She also is active in the regulatory and political arena having served as a member of the United States Animal Health Association for 9 years and has attended the annual Washington, D.C. trip for the past 10 years. She is also very active on the state level in the regulatory and political arena. Laurie has been an active whitetail deer farmer in the north central part of Wisconsin for 23 years. She has a passion for the deer

industry and plans to continue to be a major player. Her farm website is www.maplehillfarms.us and she can be reached at 830-928-3143.



When bragging rights are at stake, demand nothing less... **Tucker Milling Deer Master**

Whether you're a breeder looking to produce a bigger class of bucks, an avid sportsman looking to bring home a trophy buck, or just a wildlife watcher wanting to see more deer on your land, Tucker Milling has the right product for your needs.

Deer Master Deer Feed - Pelleted or textured nutrient dense deer feed for significant body and antler growth starting before birth and through the entire life cycle of the deer.

Deer Master Deer Draw - Corn and pellet deer attractant.





www.tuckermilling.com

CHICK OUT THISI LISTINGS A D 700+ MORIA WWWSHA DFikOUP.CO



1500 ac(BII Culli'rn!n County I Mwn o -Prival Eslal B;1.1st 35 mlri fl'00) 8-mfmghaln. Lakes,, t:{igt, Fin;ed Hoo!Jrig 4 Home\$, Gated Entmno& *jmh* i Smilelong -aspliilft drive. \$5,800.000



IJ7iJ.,/ acres In Etowah County• I.et'& stadw!th lhe $we11 \cdot a 7;000$ foot lodg&, which boastsa large stoile mtnan,80lnctiTV.a fantas'lictik:heniaoo--a anta, and plenty of bedrooms! Alneding, ragJity with 500H deer tS also available. iUS OOO



SOLDI Rawsoo farm 1101+1- Aeres I..ow.ndes Co Alabama High fence, I.«Ige, i.ates.



SOLD!1111Nte.OalcValey ?Janl)ation !s lhe ·matein koo:iry reaealicn and ligl)erlindoolf.ef use !JI)(enlliil !indolers1he very bestin dassfur hul'lli . fishing, amenities, and localiolt



Cub11halci1ee Oreek In Lta..con County• 1364acm, wtlh nea,ty 1 actes of that being Illder NgMence, Cubahalcbee Oteek olfel's incmditil'e h1:mli'lg opportunilieS !hat are seCCDd IO IIO!!e. \$4,950,000



488 acres rn Tus¢tll00\$8 Courty · TM acreage waspul ul'Kfef hig'Lenoo; and beginng I01113-gemelicaly en®SUre oenhanoe!he Rali¥e deer he«L \$1,008,000 • '3017



665 scres Tallapoosa County - This high-fenced property is an outstanding turn-key hunting operation, spanning 533 acres. Approximately 7.520 feet of the Talapoosa River flows across the property. Deer and burkey enjoy a varying habitat, including mature timber, agricultural fields and ample bedding areas. This property comes complete with a cabin, several storage buildings, equipment sheds and a grain storage bin for feed. \$2,600,000 + #2773



AUSTIN AINSWOKTH/ PHON[: 256-295-0380

SOU>!329acres +J.. Ill outsf.ffling oolir,g<and IllICrealiol'larland forsafe n Pell)'Oounly,Al'.abama.Ilwspropetty ,intensively managed ioprodwoe Sofile o(Ihil filiesh'itliJel'ail cteer hu Ii1Q ii we'SIPIII tiarnli,





Zeague of their own

NADR# 226692

BLACKJACK AT 4

MAJOR LEAGUE AT 2 NADR # 284800

- OWNER JADE WEBSTER × 214-683-9906 mvpwhitetails@yahoo.com



- RANCH MANAGERS -TAYLOR HAMM = 469-969-8663 MICHAEL BENDER = 361-449-5606