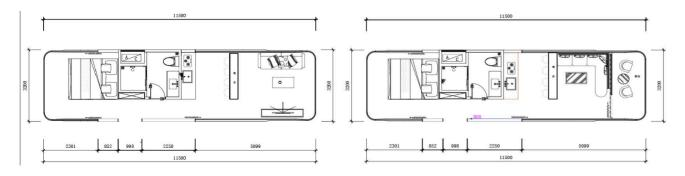


2024 Prefab Cabins & Optional Accessories

VL-E7



Size: 11500*3200*3200mm Area of structure: 36.8 m² The number of people: 4-6

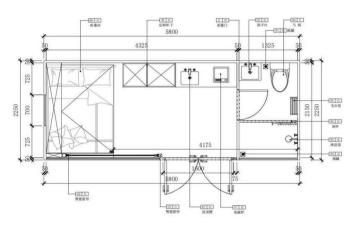






PB01 Glass steel apple cabin

Available in three different sizes.





Size: 5800*2250*2450mm

Area of structure: 13m² The number of people: 1-2

Size: 8500*2250*2450mm

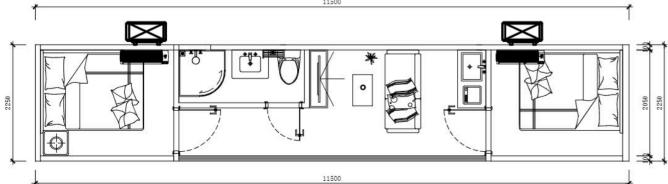
Area of structure: 19m² The number of people: 2-4



VL-PB01

Size: 11500*2250*2450mm

Area of structure: 25.8m² The number of people: 4-6





PB02 Glass steel apple cabin

Size: 5800*3000*3200mm

Area of structure: 13m² The number of people: 1-2

Size: 8500*3000*3200mm

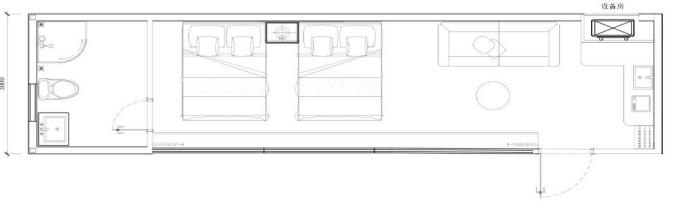
Area of structure: 19m² The number of people: 2-4

OPTIONAL

SIZE

Size: 11500*3000*3200mm Area of structure: 26.5m² The number of people: 4-6





PB03 Glass steel apple cabin

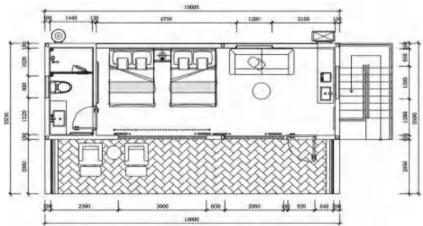




VIL
PB06

Glass steel apple cabin

Cabin Size: 5800*4500*2450mm Fence Size: 5800*2250*2450mm Building area: 26m² The number of people: 4-6




OPTIONAL SIZE

Size: 10000*3500*3200mm

Area of structure: 35m²

The number of people: 4-8

OPTIONAL SIZE



VL-PB05

Glass steel apple cabin

Size: 11500*3000*3000mm

Area of structure: 34.5m²

The number of people: 4-6



♦ Size: 12000*4000*3000mm Area of structure: 48m²

The number of people: 6-8



Glass steel apple cabin

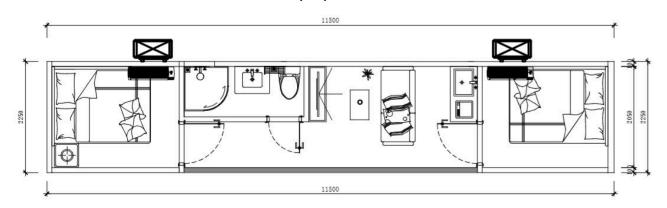




OPTIONAL SIZE

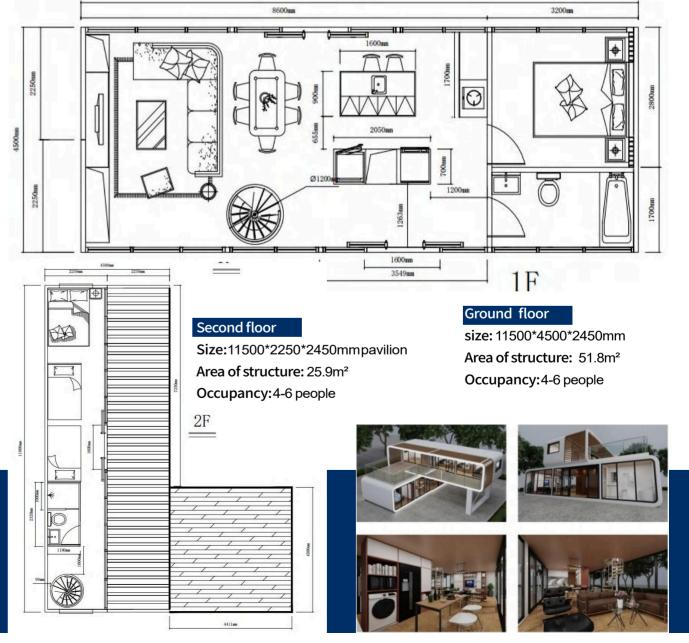
Size: 5800*2250*2450mm Area of structure: 13m² 8500*2250*2450mm 19m² 11500*2250*2450mm 25.8m²

The number of people: 4-6





OPTIONAL SIZE















OPTIONAL SIZE

Ground floor

size: 5800*2250*2450mm Area of structure: 13m² Occupancy: 2-4 people

Second floor

size: 5800*2250*2450mm Area of structure: 13m² Occupancy: 2-4 people

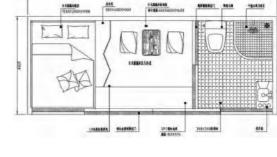
Ground floor

size: 11500*2250*2450mm Area of structure: 134.5m² Occupancy: 8-16people

The four hulls are spliced into two layers

OPTIONAL SIZE





Size: 5800*2250*2450mm Area of structure: 13m²
The number of people: 1-2





OPTIONALSIZE

Second floor

size: 5800*2500*2450mm Area of structure: 13m² Occupancy: 2-4 people





The number of people: 1-2

Size: 2250*2250*2250mm Area of structure: 5m²

L-MB01





Ground floor

size: 5800*2500*2450mm Area of structure: 13m² Occupancy: 2-4 people Size: 3500*2250*2450mm Area of structure: 7.9m²
The number of people: 2-4



PROJECT CASE

PROJECT CASE



