Show: FCHC Gator Classic

Date: 4/26/2024

Classes: 1. All Breed Yearling In-Hand

2. APHA Yearling In-Hand 3. ApHC Yearling In-Hand 4. APHA Am Yearling In-Hand 5. APHA 2yr old In-Hand Trail 6. APHA Am Yearling In-Hand 7. All Breed AM 19&O WT

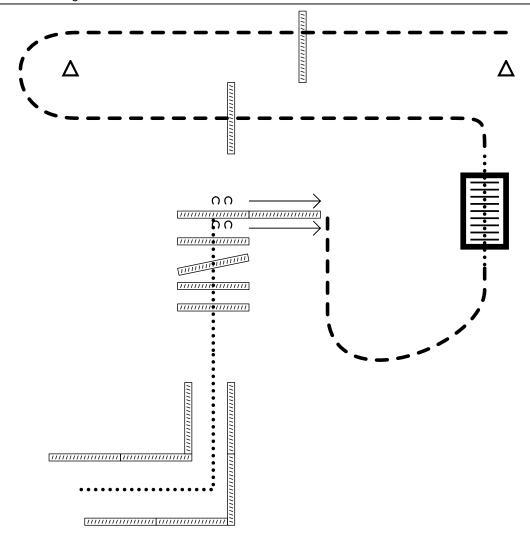
8. All Breed 18&U WT 9. APHA Am WT

10. ApHC NonPro WT 11. APHA Youth 10&U WT 12. ApHC Youth WT 10&U

13. APHA Youth WT 11-18

14. ApHC Yth WT 11-18

400. All Breed All Age WT Trail



- 1. Walk thru L
- 2. and walk
- 3. Sidepass final log to the right
- 4. Jog over pole and to bridge
- 5. Walk over bridge
- 6. Jog over pole, around cone, and over pole to finish

Show: FCHC Gator Classic

Date: 4/26/2024

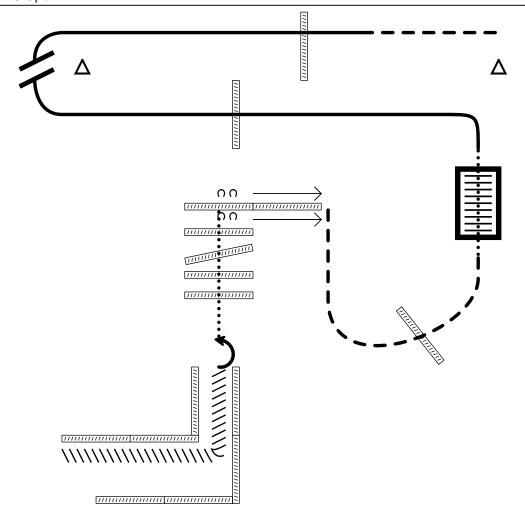
Classes: 15. All Breed AM 19&O

16. All Breed 18&U 17. All Breed All Age 18. APHA Green Trail

18. APHA Green Trail 19. ApHC Green Trail 20. APHA AM 21. ApHC Non-Pro

21. ApHC Non-Pro 22. APHA Yth 23. ApHC Youth 24. APHA Nov Am 25. ApHC Nov NonPro

26. APHA Nov Yth 27. APHA Open 28. ApHC Open



- 1. Back thru L
- 2. Do a 180° turn to the left and walk poles
- 3. Sidepass final log to the right
- 4. Jog over pole and to bridge
- 5. Walk over bridge
- 6. Lope on left lead over poles
- 7. At cone, perform a simple lead change
- 8. Lope on right lead over two poles and jog to finish

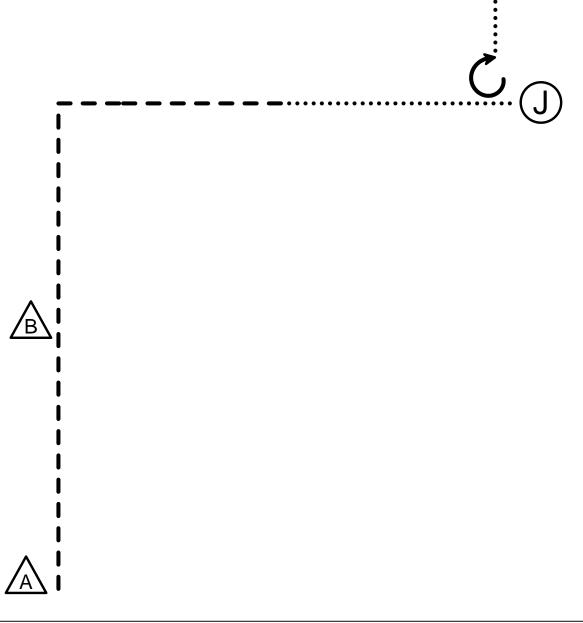
SHOWMANSHIP

Show: FCHC Gator Classic

Date: 4/26/2024

Classes: 129. All Breed 19&O AM

130. All Breed 18&U 132. APHA Yth WT 5-10 133. ApHC Yth WT 5-10 134. APHA Yth WT 11-18 135. APHA Nov AM 136. ApHC Nov Non Pro 137. APHA Nov Youth 138. ApHC Nov Yth



Be ready at A

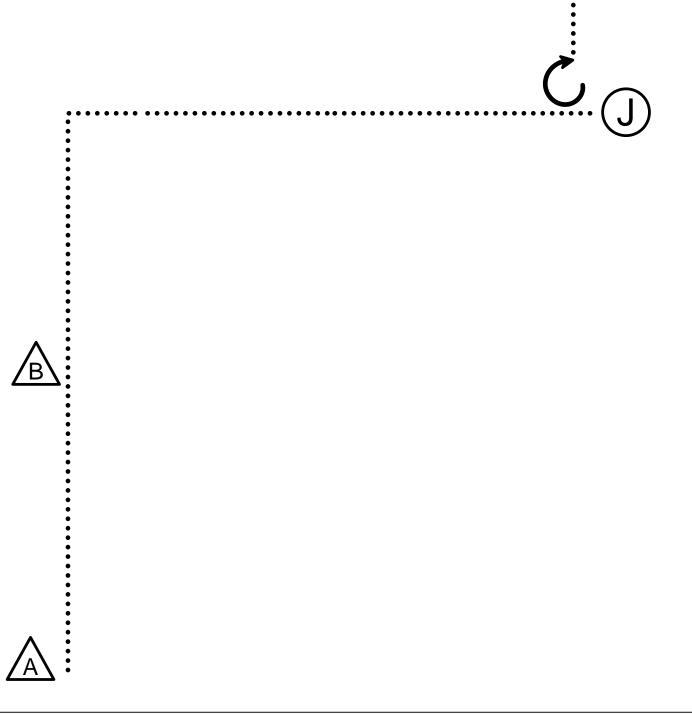
- 1. Trot from A to B and trot a square corner toward judge
- 2. Trot halfway to judge as shown
- 3. Walk halfway to judge and set up for inspection4. When dismissed, perform a 270° turn and exit at a walk

SHOWMANSHIP

Show: FCHC Gator Classic

Date: 4/26/2024

Classes: 131. APHA AM WT



Be ready at A

- Walk from A to B and walk a square corner toward judge
 Walk halfway to judge as shown
 Walk halfway to judge and set up for inspection
 When dismissed, perform a 270° turn and exit at a walk

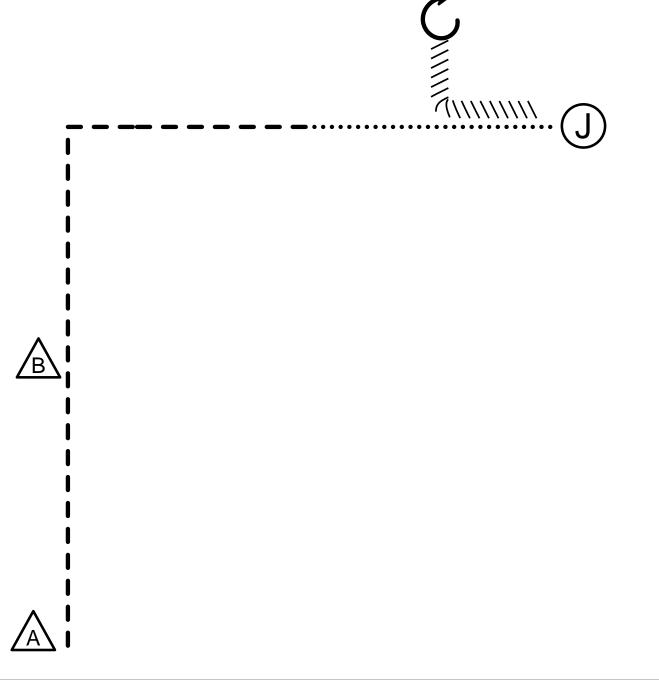
SHOWMANSHIP

Show: FCHC Gator Classic

Date: 4/26/2024

Classes: 139. APHA AM

140. ApHC Non Pro 141. APHA Youth 142. ApHC Youth



Be ready at A

- 1. Trot from A to B and trot a square corner toward judge
- Trot halfway to judge as shown
 Walk halfway to judge and set up for inspection
 When dismissed, back an 'L' as shown
 Perform a 270° turn and exit at a walk

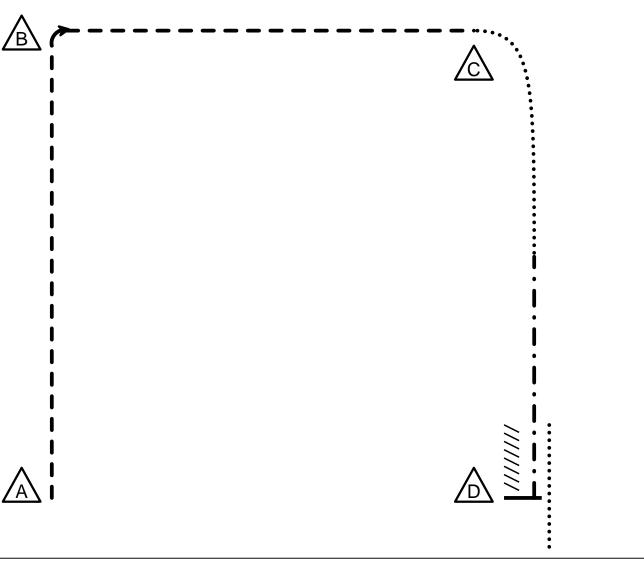
EQUITATION

Show: FCHC Gator Classic

Date: 4/26/2024

Classes: 173. All Breed AM 19&O WT

174. All Breed 18&U WT 175. APHA AM WT 176. ApHC Non Pro WT 177. APHA Youth WT 10&U 178. ApHC Yth WT 10&U 179. APHA Yth WT 11-18 180. ApHC Yth WT 11-18



Be ready at A

- Posting trot on the left diagonal to B
 Stop at B and execute a 90° turn on the haunches to the right
- 3. Posting trot on the right daigonal to C 4. At C, drop to a walk and walk halfway to D
- 5. Sitting trot to D
- 6. Stop at D and back approximately one horse length
- 7. Walk forward to and past D

Follow the instructions of your ring steward

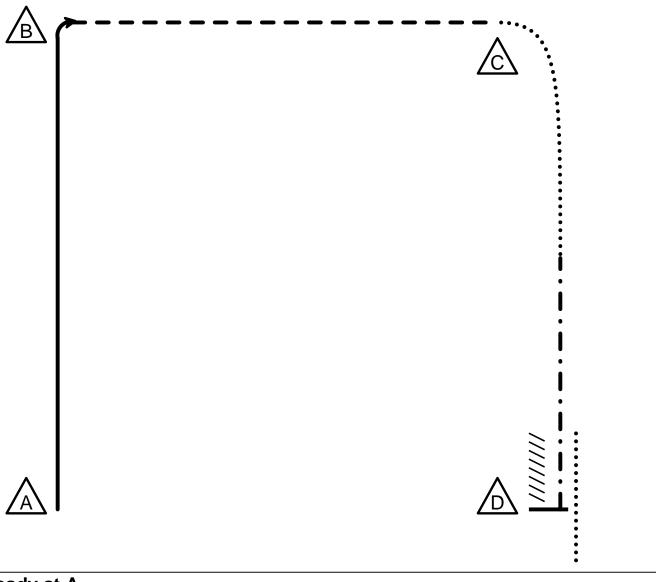
EQUITATION

Show: FCHC Gator Classic

Date: 4/26/2024

Classes: 181. All Breed AM 19&O

182. All Breed 18&U 183. APHA Nov AM 184. ApHC Nov Non Pro 185. APHA Nov Yth 186. ApHC Nov Yth



Be ready at A

- 1. Canter on the left lead to B
- 2. Stop at B and execute a 90° turn on the haunches to the right
- 3. Posting trot on the right daigonal to C 4. At C, drop to a walk and walk halfway to D
- 5. Sitting trot to D
- 6. Stop at D and back approximately one horse length
- 7. Walk forward to and past D

Follow the instructions of your ring steward

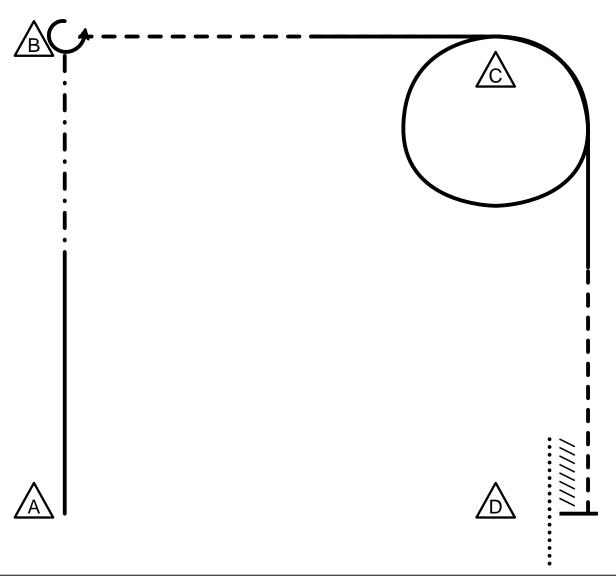
EQUITATION

Show: FCHC Gator Classic

Date: 4/26/2024

Classes: 187. APHA AM

188. ApHC Non Pro 189. APHA Youth 190. ApHC Youth



Be ready at A

- 1. Canter on the left lead halfway to B
- 2. Sitting trot to B
- 3. Stop at B and execute a 270° turn on the haunches to the left
- 4. Posting trot on the right daigonal to C
- 5. Canter on the right lead to and in a circle around C
- 6. Continue on the right lead halfway to D
- 7. Posting trot on the left diagonal to D
- 8. Stop at D and back approximately one horse length
- 9. Walk forward to and past D

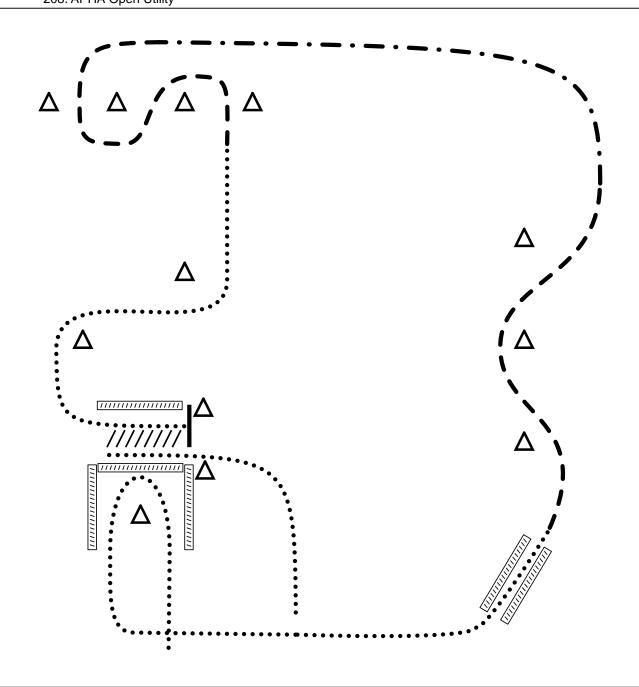
Follow the instruction's of your ring steward

OBSTACLE DRIVING

Show: FCHC Gator Classic

Date: 4/26/2024

Classes: 207. APHA AM Utility Driving 208. APHA Open Utility



Be ready at start cone

- 1. Walk through U
- 2. Walk through straight and narrows, either wheel3. Trot through deviation serpentine
- 4. Strong trot
- 5. Trot a half-circle serpentine
- 6. Walk into chute, stop, back horse length, walk to exit

Walk to exit

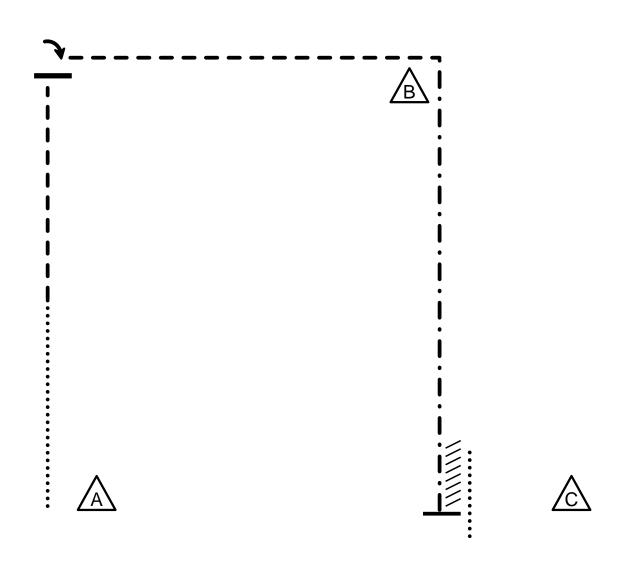
HORSEMANSHIP

Show: FCHC Gator Classic

Date: 4/26/2024

Classes: 238. All Breed AM 19&O WT

239. All Breed 18&U WT 240. APHA AM WT 241. ApHC Non Pro WT 242. APHA Youth 10&U WT 243. ApHC Yth WT 10&U 244. APHA Yth WT 11-18 245. ApHC Yth Wt 11-18



Be ready at A

- 1. Walk from A to center of pattern
- 2. Jog until just past B and stop
- 3. Turn 1/4 turn to the right
- 4. Jog to and around B
- 5. Extended jog until even with A and C
- 6. Stop and back approximately one horse length
- 7. Walk off straight past C

Pattern is over once you pass C at the walk

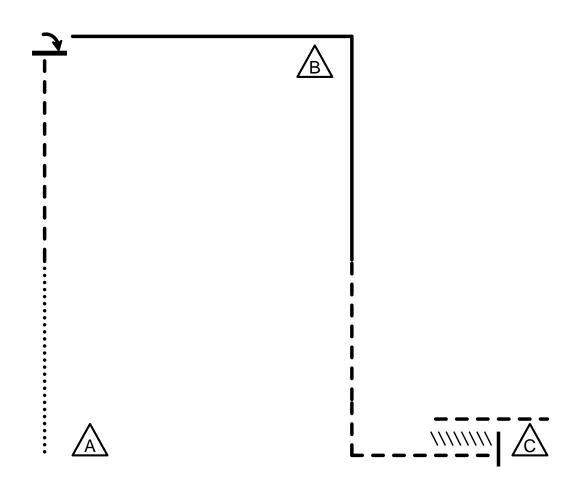
HORSEMANSHIP

Show: FCHC Gator Classic

Date: 4/26/2024

Classes: 247. All Breed Am 19&O

248. All Breed 18&U 249. APHA Nov AM 250. ApHC Nov Non Pro 251. APHA Nov Yth 252. ApHC Nov Yth 253. APHA AM 254. ApHC Non Pro 255. APHA Yth 256. ApHC Yth



Be ready at A

- 1. Walk from A to center of pattern
- 2. Jog until just past B and stop
- 3. Turn 1/4 turn to the right
- 4. Lope on the right lead to and around B
- 5. Break to the jog in the center of the pattern
- 6. Jog until even with A and C; Jog a square corner to C
- 7. Stop at C and back approximately one horse length
- Jog off past C

Pattern is over once you pass C at the jog

Show: FCHC Gator Classic

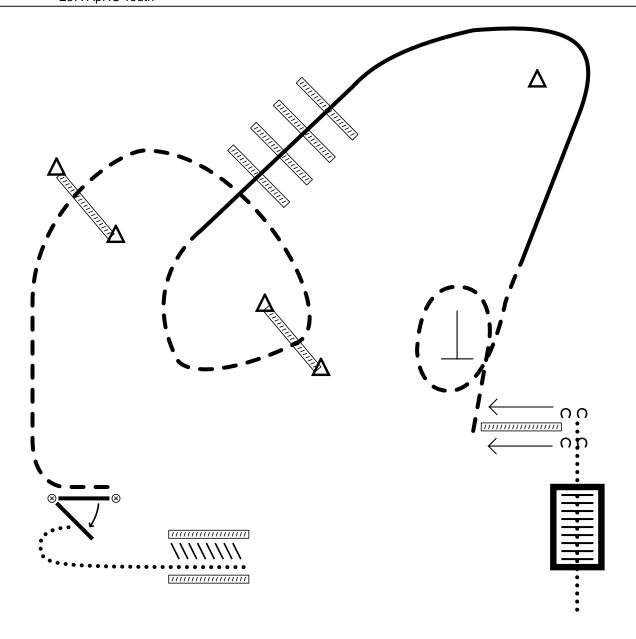
Date: 4/26/2024

Classes: 257. All Breed 19&O Ranch Trail

258. All Breed 18&U Ranch Trail

259. All Breed All Age WT (Trot where Lope is drawn)

260. APHA Open 261. ApHC Open 263. APHA AM 264. ApHC Non Pro 267. ApHC Youth

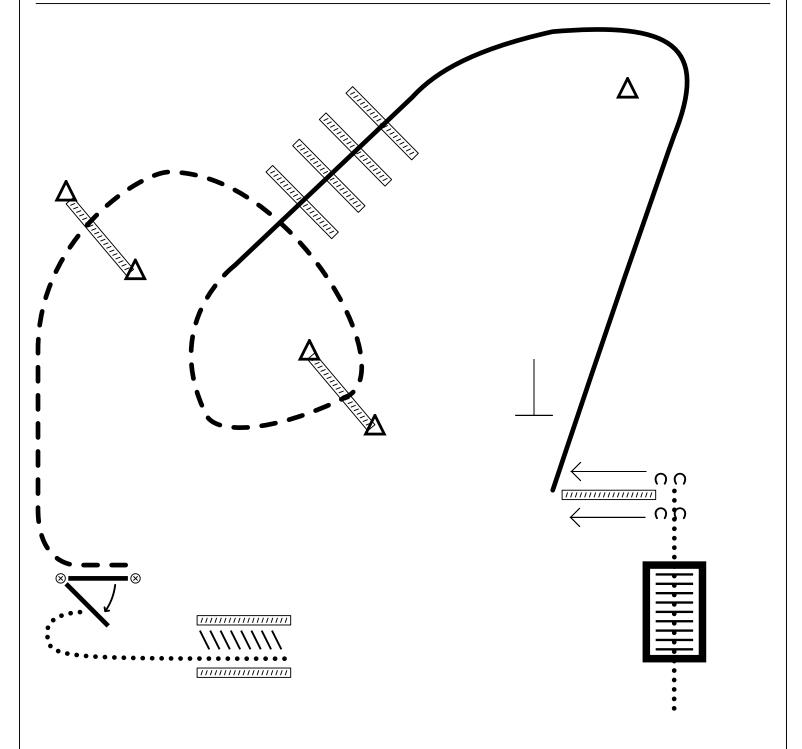


- 1. Walk over bridge to log
- 2. Sidepass left
- 3. Trot to rope drag. Drag object 1 circle
- 4. Left lead around cone and over logs
- 5. Trot over logs (as shown) and to gate
- 6. Work gate, right hand
- 7. Wlk into chute and back out

Show: FCHC Gator Classic

Date: 4/26/2024

Classes: 266. APHA Youth



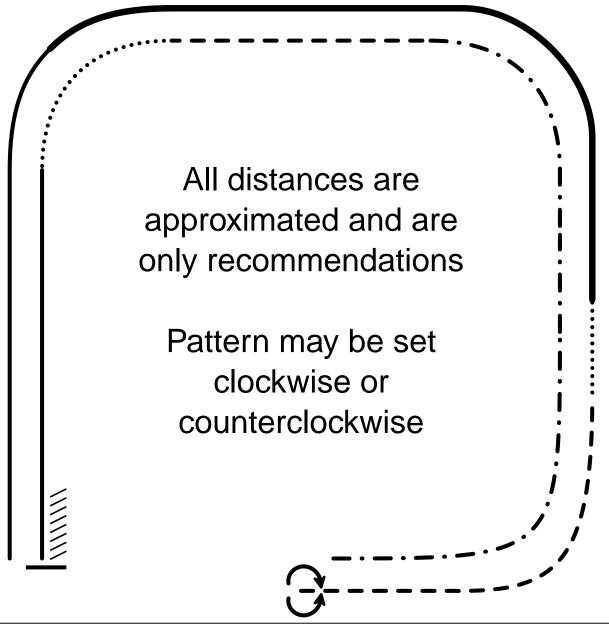
- Walk over bridge to log
 Sidepass left
 Left lead around cone and over logs
 Trot over logs (as shown) and to gate
 Work gate, right hand
 Wlk into chute and back out

RANCH PLEASURE

Show: FCHC Gator Classic

Date: 4/26/2024

Classes: 262. APHA Open 265. APHA AM 268. APHA Youth



- 1. Lope
- 2. Extended lope
- 3. Walk
- 4. Trot
- 5. Stop; Reverse
- 6. Extended trot
- 7. Trot
- 8. Extended Walk
- 9. Lope
- 10. Stop and back

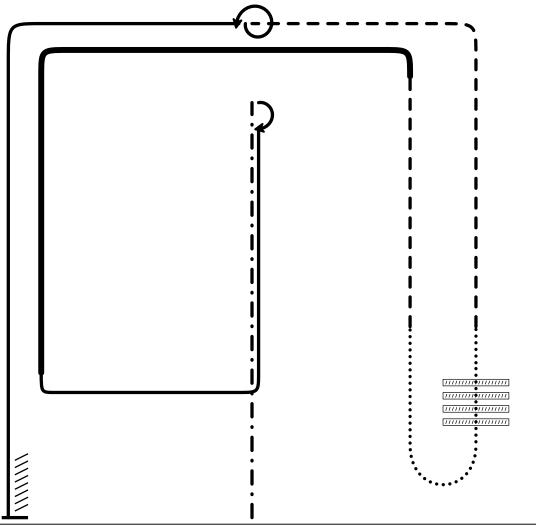
RANCH RIDING

Show: FCHC Gator Classic

Date: 4/26/2024

Classes: 269. All Breed 19&O

270. All Breed 18&U 272. APHA Open 273. ApHC Open 274. APHA AM 275. ApHC Non Pro 276. APHA Youth 277. ApHC Youth



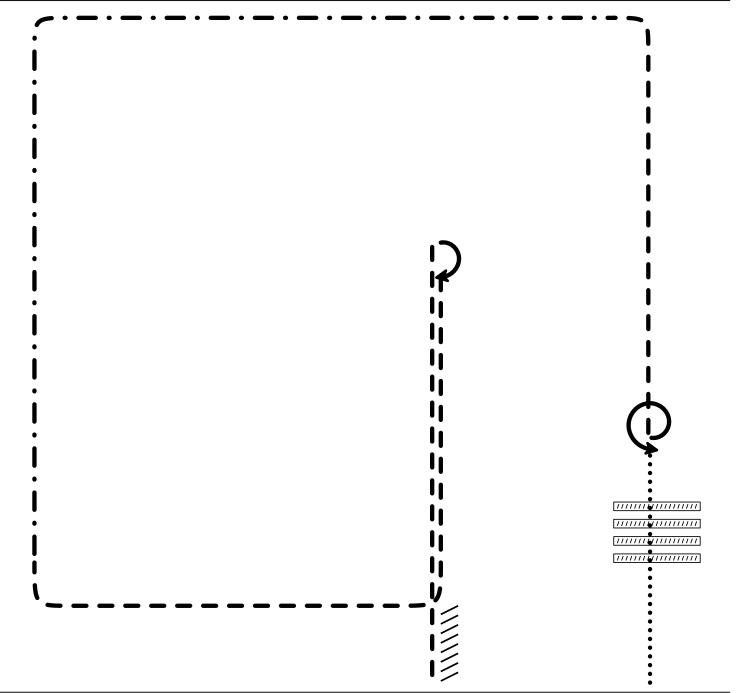
- 1. Extended trot
- 2. Stop, rollback right
- 3. Lope right lead
- 4. Extended lope right lead
- 5. Trot
- 6. Walk
- 7. Walk over logs
- 8. Walk
- 9. Trot
- 10. Stop, 360° left
- 11. Lope left lead
- 12. Stop and back
- 13. Natural ranch horse appearance

RANCH RIDING

Show: FCHC Gator Classic

Date: 4/26/2024

Classes: 271. All Breed All Age WT



- 1. Back one horse length
- 2. Trot
- 3. Stop, rollback 180° to the right
- 4. Trot as shown
- 5. Extended trot after corner
- 6. Trot before corner
- 7. Stop, 360° left
- 8. Walk, walk over poles
- 9. Natural ranch horse appearance

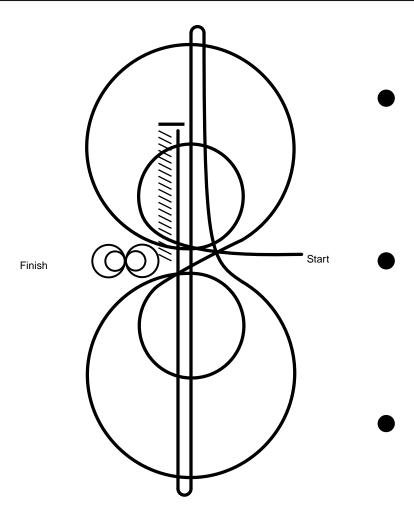
REINING

Show: FCHC Gator Classic

Date: 4/26/2024

Classes: 287. All Breed 19&O Ranch

288. All Breed 18&U Ranch 289. APHA Open Ranch 290. ApHC Open Ranch



- 1. Beginning on the right lead, complete two circles to the right: the first small and slow; the second large and fast
- 2. Change leads at the center of the arena
- 3. Complete two circles to the left: the first small and slow; the second large and fast
- 4. Change leads at the center of the arena
- 5. Run to the far end of the arena, past end marker, and do left rollback -- no hesitation
- 6. Run to the opposite end of the arena, past end marker and do a right rollback -- no hesitation
- 7. Run past the center marker and do a sliding stop. Back up to the center of the arena (or at least 10ft). Hesitate
- 8. Complète two spins to the right
- 9. Complete two spins to the left
- 10. Hesitate to demonstrate completion of pattern
- 11. Walk to the judge and stop for inspection until dismissed

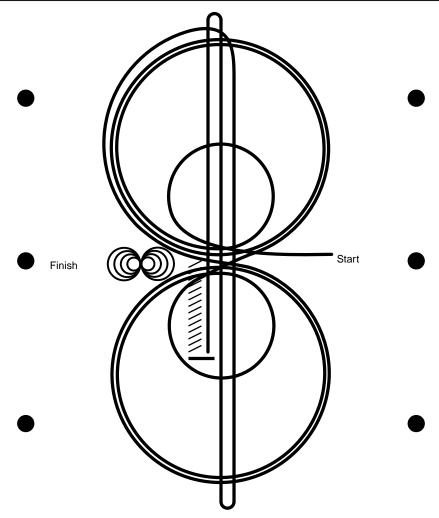
REINING

Show: FCHC Gator Classic

Date: 4/26/2024

Classes: 291. APHA AM Ranch

292. ApHC NonPro Ranch 293. APHA Youth Ranch 294. ApHC Youth Ranch



- 1. Beginning on the right lead, complete three circles to the right: the first circle small and slow; the next two circles large and fast. Change leads at the center of the arena.
- 2. Complete three circles to the left: the first circle small and slow; the next two circles large and fast. Change leads at the center of the arena.
- 3. Continue around previous circle to the right. At the top of the circle, run down the middle to the far end of the arena past the end marker and do a sliding stop & right rollback no hesitation.
- 4. Run up the middle to the opposite end of the arena past the end marker and do a sliding stop & right rollback no hesitation.
- 5. Run past the center marker and do a sliding stop. Back up to the center of the arena or at least 10 feet (3 meters). Hesitate.
- 6. Complete three spins to the left.
- 7. Complete three spins to the right. Hesitate to demonstrate the completion of the pattern.

Rider may drop bridle to the designated judge.