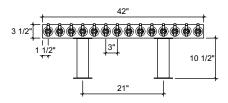
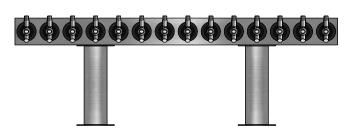
FRONT VIEW





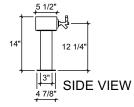
(just a representation of this, may not look exactly like the rendering)

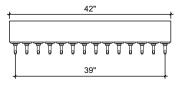


TTC-14

42" x 3-1/2" x 5-1/2" 304 ss tapper head with (2) 3" ss tubes with 4-7/8 flanges brushed ss 14 products on 3" centers cold blocked and glycol ready 304 ss faucets and screw in shanks

double pedestal T-Head Tower





TOP VIEW