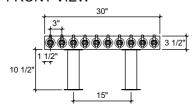
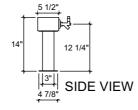
FRONT VIEW







SQ-TTC-10

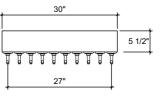
Square Double Pedestal T-head tower 30" x 3-1/2" x 5-1/2" 304 ss tapper head with

(2) 3" ss square tube leg with square 4-7/8" flange

brushed ss 10 products on 3" centers cold blocked and glycol ready 304 ss faucets and screw in shanks



(just a representation of this, may not look exactly like the rendering)



TOP VIEW