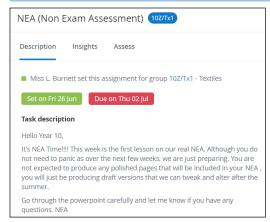
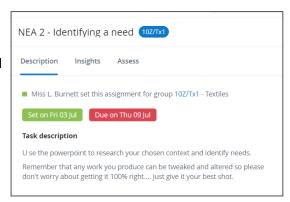
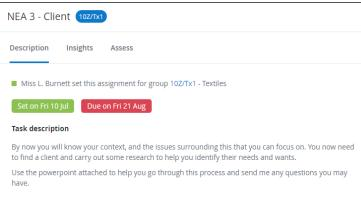
GCSE DT—Textiles Summer work



Make sure you have caught up with all SMH tasks and in particular come the 3 NEA tasks before the Autumn term begins.



Make sure you have an A3 folder ready to keep all your NEA work in (you can use the folder you used for your practice NEA, but will need to take this out and keep that work safe).



Remember this is work that can be tweaked in school, but is very important that you have given it a go.

If you have completed all of this work these are extra tasks you can do....

- Create an image board around the issues you've found from your research into the context (lesson 2)
- Create an image board based on your client and their needs and wants (lesson 3)
- Sketch some very quick ideas you may have thought about (please don't spend too long on these however as this is an early stage to be doing this in any detail)