# **Project**: RadPodSquad Logo Cleanup Round 2

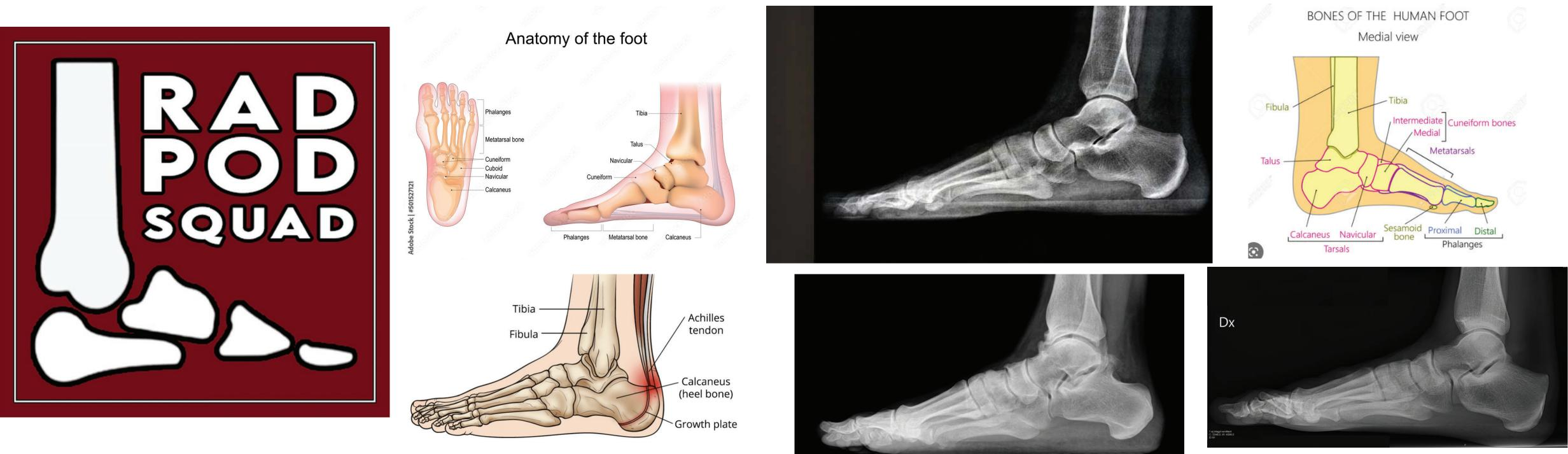
by Alex Voutsinas Round 2: 2/12/2023



## **Creative Brief and References**

Radpodsquad.com is an educational resource Dr. Marlena Jbara developed as a radiologist teaching podiatrist. She originally approached me with a creative endeavor to create social media videos to build a community online for podiatrists to learn from.

The first project in this working partnership was to clean up the RadPodSquad Logo and provide some ideas that still kept the essence of the original logo.



## **Notes from Round 1**

Likes v2C from Round 1 pdf (cleaned up logo, adjusted space between shapes, used Arial Black font) and wants to make sure it is all lined up exactly. Also wants to look into exploring: • different background shapes (currently it is a square so we can explore how the foot and text

- fit in circles)
- adding borders like your original design
- further explore more shading options
- inverting the white and black, providing other colors to the design
- changing the style of the foot (varied line weight, adding texture)
- providing other fonts similar to Arial Black
- Providing options to use just RPS in Arial Black as a secondary or quick use of the logo

• if you like the options I did with shading (usually noted with B in the version name) I can





## Lined up version



The square is lined up to the foot part of the logo with equal space shown in blue. The heel of the foot is slightly closer to the edge than the rest of the foot. The text is lined up with the edge of the foot on the top and right edge shown in orange and yellow.

This is the standard that is followed through out the rest of the square options. If any logo is not lined up perfectly in this version, the final delivered version will be checked multiple times for alignment. Please let me know if you'd like to explore other alignment options!



v2C from Round 1 was chosen to be further explored. This treatment of the logo gave more space between the elements of the foot and changed the font to Arial Black. In Round 2 this will now be known as v1.

## v1 Round up

#### Square options



## v1 Round up









## v1 Round up

#### Curved Square options



## v2 Round up






















P



### v4 Round up









P




## v5 Round up















## v6 Round up




**v6** 












#### **v6B**





















## v7 Round up




**v7** 












#### **v7B**

























v8 uses the black lines as the fill for the foot. This is also the round up page for v8.















v9 was an exploration of varied width outlines. I do not think this would be succesful to continue exploring, especially when viewing a smaller version of the logo. Color options provided. This is also the round up page for v9.







### **v10**



v10 was an exploration with texture, using a bone texture file. Not only will this version lose detail when sized down, but the texture used will become blurry when sized up. If further exploration is requested, I can provide options that will help with sizing up and maintain most of the texture. This is also the round up page for v10













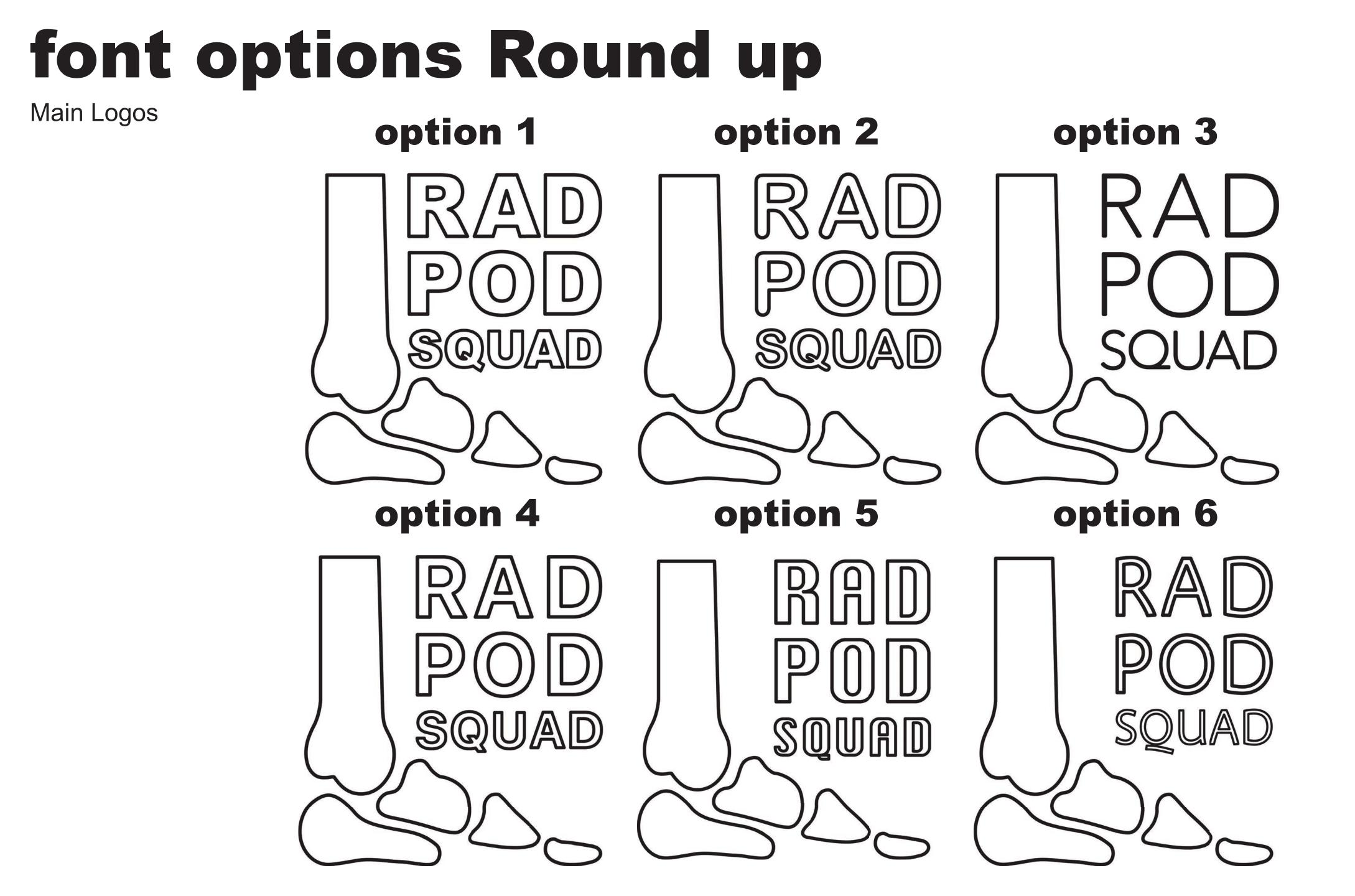




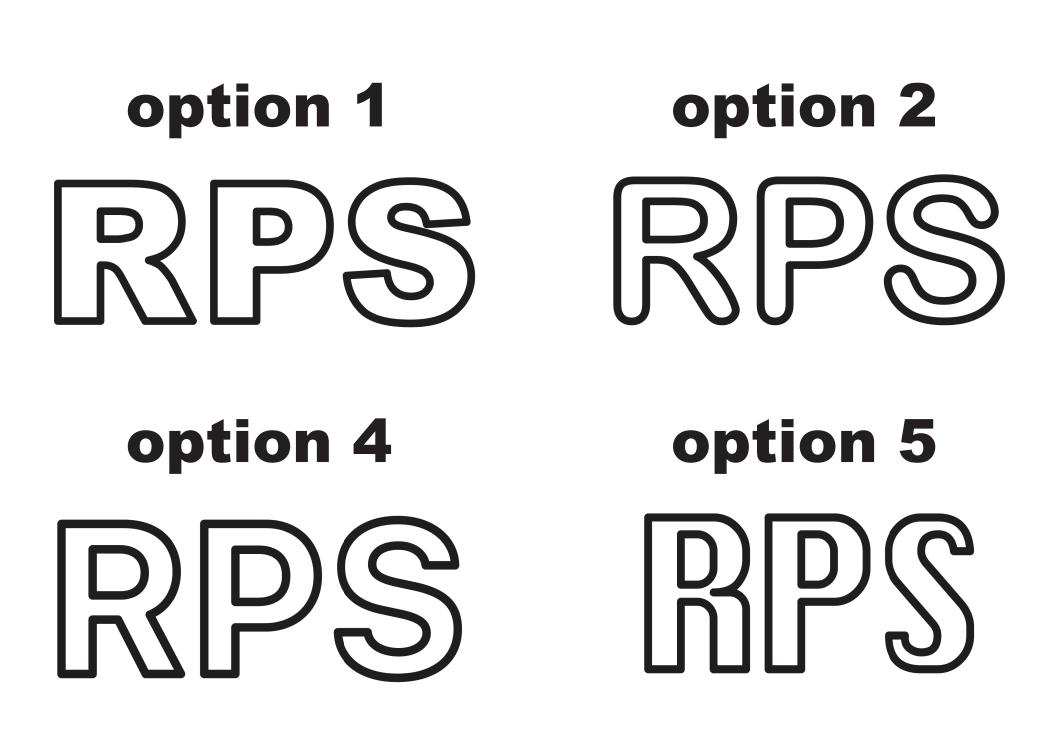
# FONT EXPLORATIONS

The following pages have more font options for the logo that are similar to Arial Black. Different treatments of the logo are also explored here such as using the initials "RPS" in a horizontal and vertical layout and using just the text in a box with some color options. The previous designs only used Arial Black but if one of the other font explorations is preffered with a color option seen previously, this can be provided and explored in the future.





#### font options Round up RPS Horizontal and Vertical



	option 1	option
option 3	R P S	RPS
	option 3	option
KHS option 6	- P S	RPS
RPS	option 5	option
		R P C
	ど	し







### font options Round up Text of logo

#### option 1
































#### option 5









#### option 6









# Let me know what you think!



#### by Alex Voutsinas Round 2: 2/12/2023

