





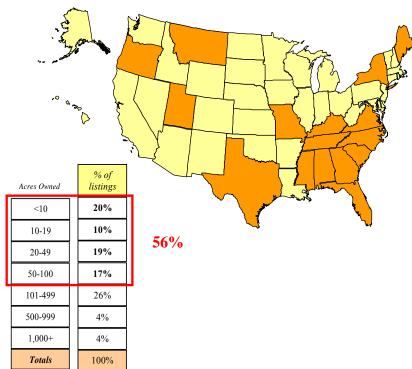
Linking landowners, carbon markets, and health care to conserve and sustainably manage family forests.

Presented by:
Catherine M. Mater
Senior Fellow
The Pinchot Institute for Conservation
541/753-7335; cmater@pinchot.org

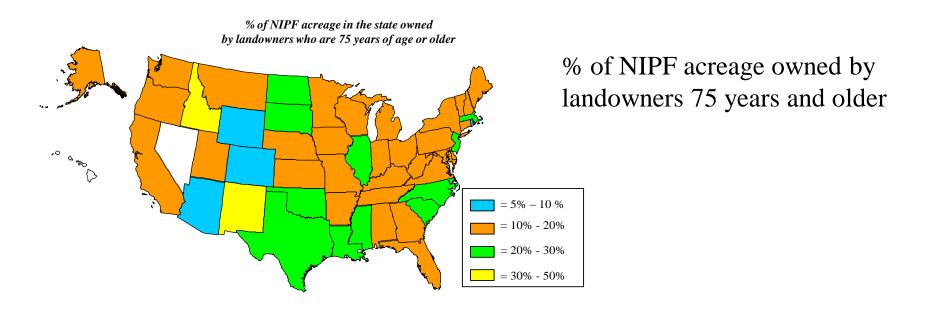


According to *landandfarm.com*: Non-industrial private forestland for sale in the US in *April 2011*:

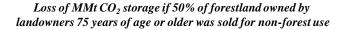
State	Acres for Sale (rounded)			
Alabama	26,000 ac			
Florida	19,000 ac			
Georgia	95,000 ac			
Kentucky	17,000 ac			
Maine	13,000 ac			
Missouri	11,000 ac			
Mississippi	14,000 ac			
Montana	48,000 ac			
N. Carolina	30,000 ac			
New York	395,000 ac			
Oregon	30,000 ac			
S. Carolina	29,000 ac			
Tennessee	45,000 ac			
Texas	32,000 ac			
Utah	53,000 ac			
Virginia	11,000 ac			

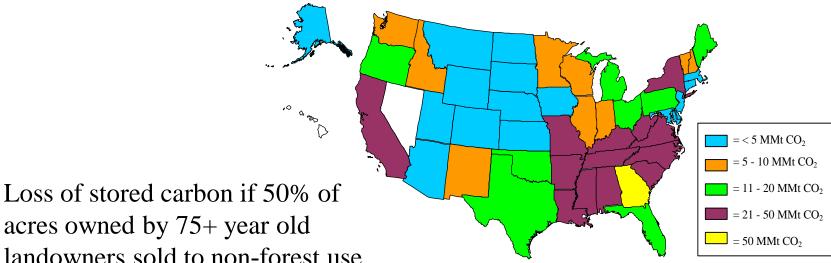








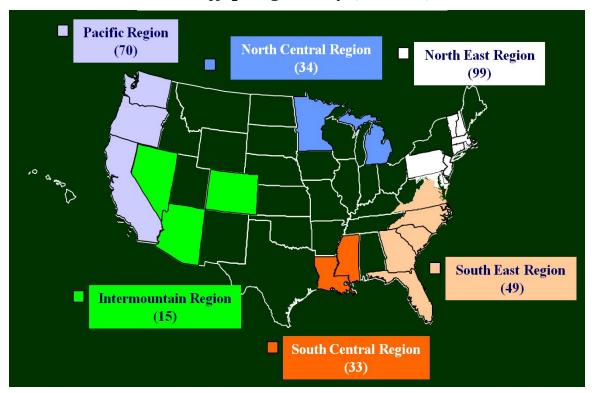




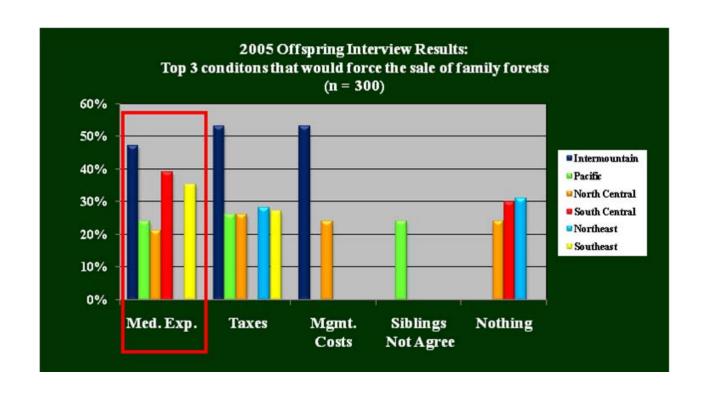
acres owned by 75+ year old landowners sold to non-forest use



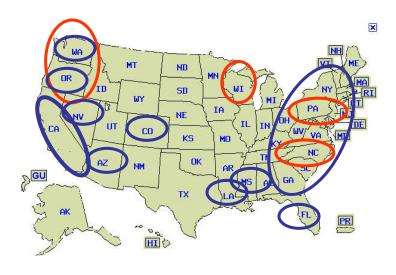
2005 Offspring Survey (n = 300)











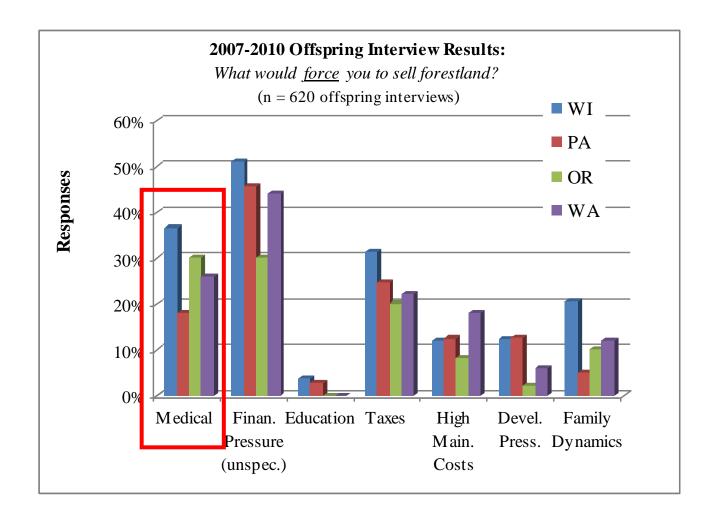
Landowners interviews

Landowners and offspring interviews

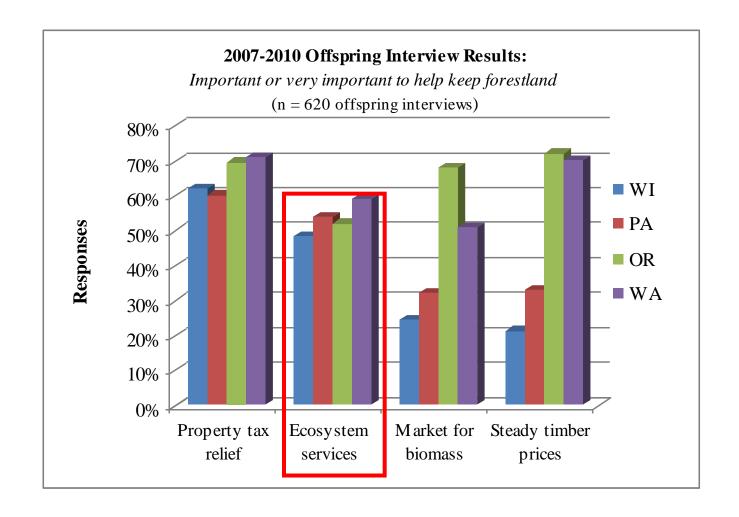
Starting in 2007, the Pinchot Institute:

- Began research work looking at family forestland owners and their offspring.
- By 2010 we had conducted over 1,000 in-depth interviews with landowners and their offspring across the US.
- What we discovered surprised us ...











Is it possible to link *carbon banking* to *health care payments*?



American Carbon Registry (ACR): Woodlands Carbon listed on registry.

- For first time, protocols established specifically for family forest landowners
- **20** year contract
- Carbon credits generated from certified forest management not preservation
- Carbon baseline established on net present value of 5% for NIPF landowners. *Carbon credits earned by managing land above 5%*NPV (usually through longer rotations)





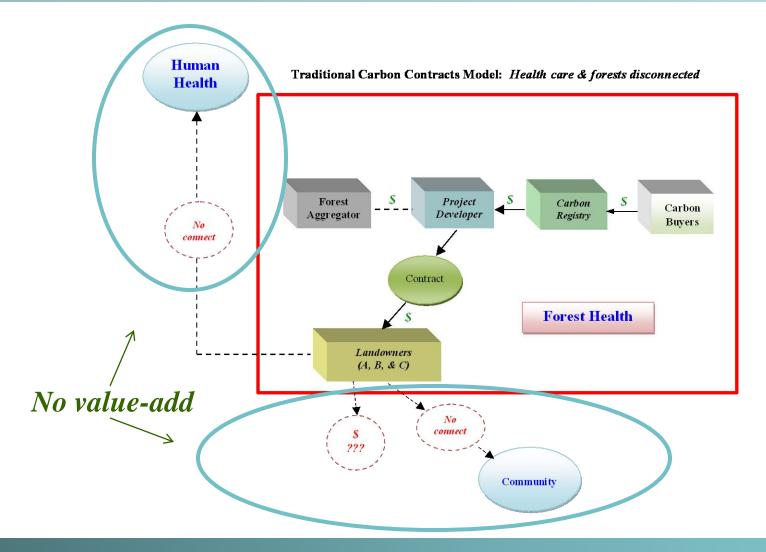
In 2010 . . . The Pinchot Institute introduced the <u>Forest Health-</u> Human Health Initiative . . .

Based on <u>'value-added'</u> health care business proposition at three levels:

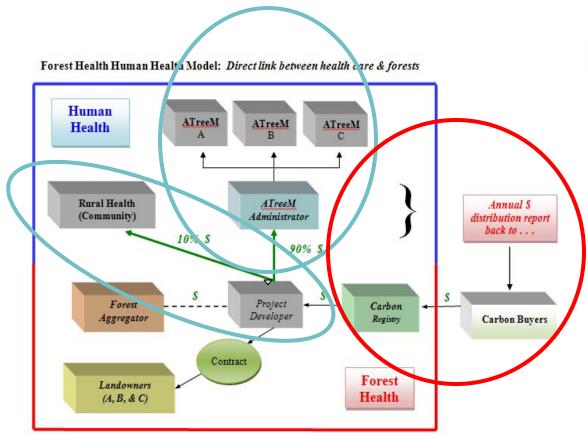
- Carbon buyer
- Forestland owner
- Rural forest community

Selling carbon alone may not be enough











All 20 years of payments from carbon buyers go <u>direct to health</u> care accounts.

90% of payments go to landowner **ATreeM Card** (*value-add to landowner*).

10% of payments goes direct to health care in rural community. (value-add to community).

Quantification of payments to social value (health care) for carbon buyer (value-add to carbon buyer).



Value-Added Carbon Proposition

Carbon buyer:

- No payments to landowner.
- All payments to health care accounts.
- Annual quantification of payments to health care accounts for global investor recognition.

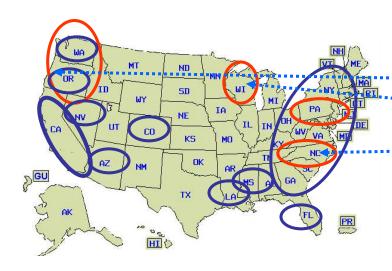
Forestland Owner:

- Long-term income stream for family health care.
- No insurance policy required.
- Non-taxable income status.

Rural Forest Community:

Long-term income stream for community health care (physician training; virtual technology; home medical services)





- Rural forestry community in crisis; rebuilding itself on sustainability platform; national attention.
- Over 700 family forest owners collectively owning over 50,000 acres
- Very limited access to health care in community; 40 miles away from medical centers. Just losing their health care clinic.

Back to landowners and offspring, but <u>laser in on</u> health care costs and carbon contract interest:

Columbia County, Oregon

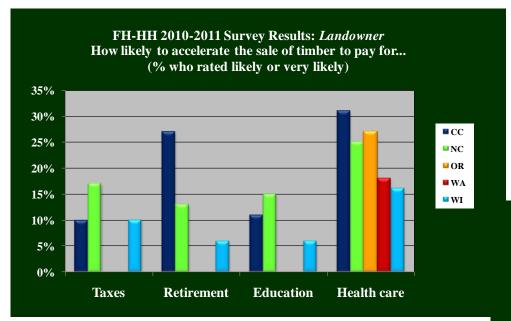
*Wisconsin

North Carolina



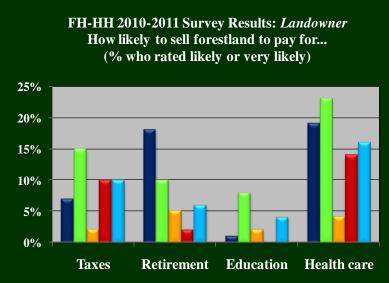
n = 450 landowners and offspring





Likely to sell forestland to pay for . . .

Likely to increase harvest to pay for . . .





We also learned a few other important things:

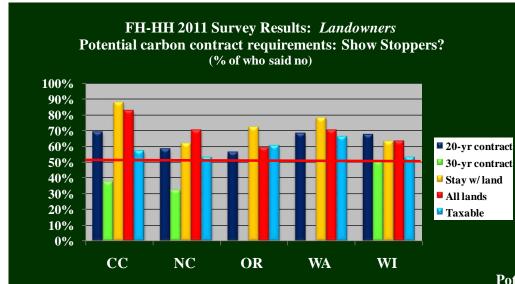
- For a high percentage, only <u>high-deductible insurance</u> policies available to them (\$5,000 or more per year). As a result . . .
- <u>Underinsured:</u> 40% landowners; 60% offspring
- \$5,000 in out-of-pocket expenses for health care: 47% landowners; 54% offspring
- <u>No long term care insurance</u>: 70% landowners; 80% offspring



Devil-in-the-detail issues. Show-stoppers for landowners and/or offspring?

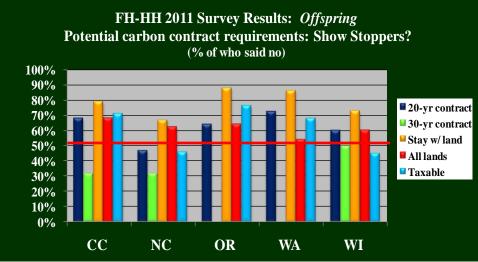
- Contract length (20 years)
- All lands
- If taxable, what then?
- Contract stays with land
- 10% redirect to community health care





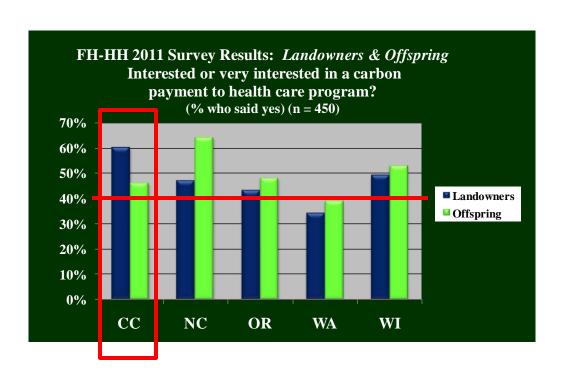
Show-stoppers for landowners?

Show-stoppers for offspring?





Interested in participating in a carbon payment to health care contract?



... but minimum of \$1,000/yr. to ATreeM card required



With a minimum of \$1,000 per year to the ATreeM card . . .

Location	\$/MtCO ₂ e	Acreage served	# of landowners	# of acres	Avg annual \$ deposit to ATreeM TM	Added MtCO ₂ e For 20-yr & avg yearly	Avg annual carbon payment	Avg annual \$ deposit to rural health
Columbia County Oregon	\$15	51-100 101-500 501+	101 44 4	6875 8033 3181	51-100: \$2,438 101-500: \$6,507 501+: \$36,992	1,672,866 63,643	\$950,000	\$36,500
Columbia County Oregon	\$8.50	101-500 501+	44 4	8033 3181	101-500: \$2,749 501+: \$18,287	789,089 39,454	\$340,000	\$10,500

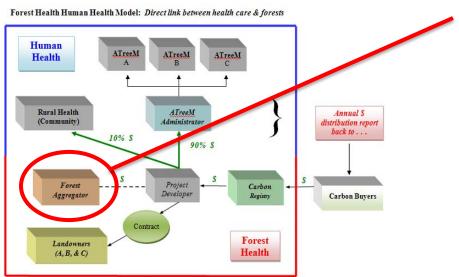


Partnerships currently formed to take next steps . . .

www.pinchot.org Catherine M. Mater



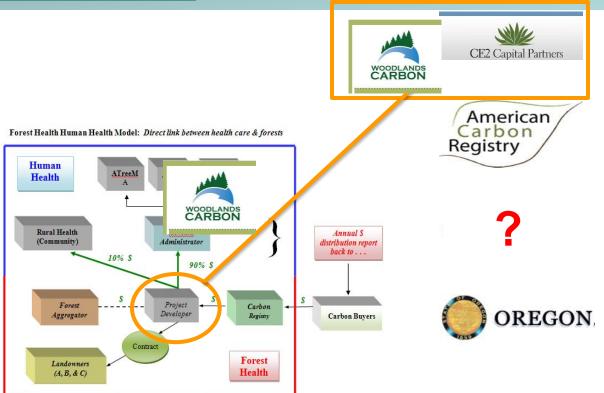
American Forest Foundation We grow stewardship every day.





- Foundation houses the American Tree Farm (ATF) forest landowner certification program.
- ATF serves over 90,000 family forestland owners; 32 states; over 24 million acres of forestland.

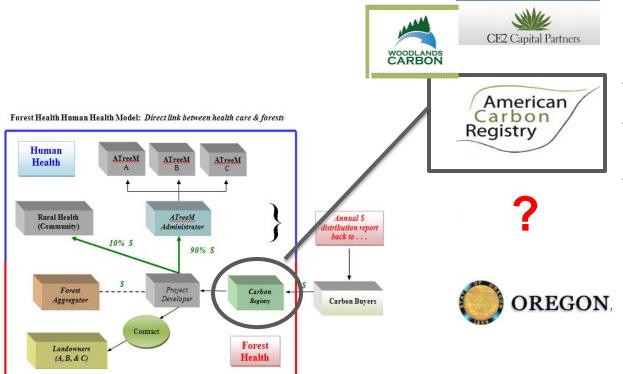




- Woodlands Carbon in Oregon
- National carbon project developers with NW subsidiary L&C Carbon.



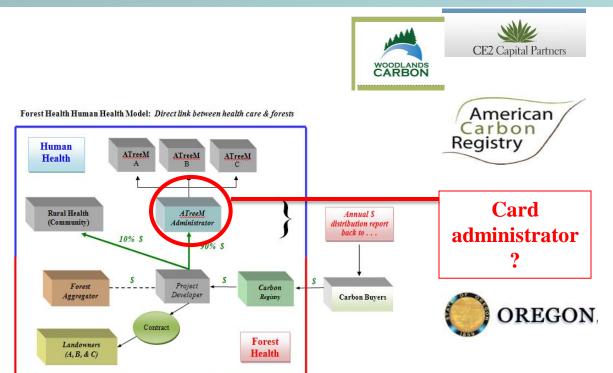




- Internationally recognized carbon registry
- Nation's first carbon protocols specifically adapted to family forestlands.
- MOU with Pinchot Institute as FHHH carbon verifier



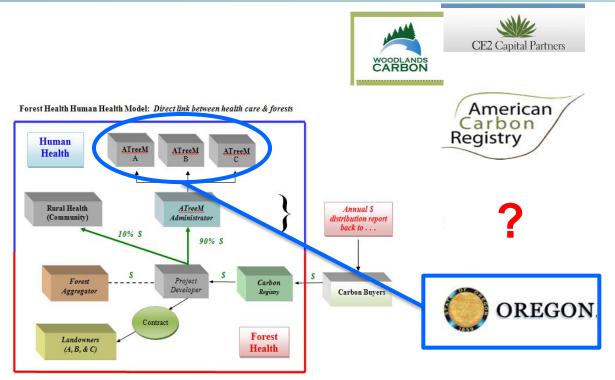




Trademark for ATreeM card secured by Pinchot Institute.





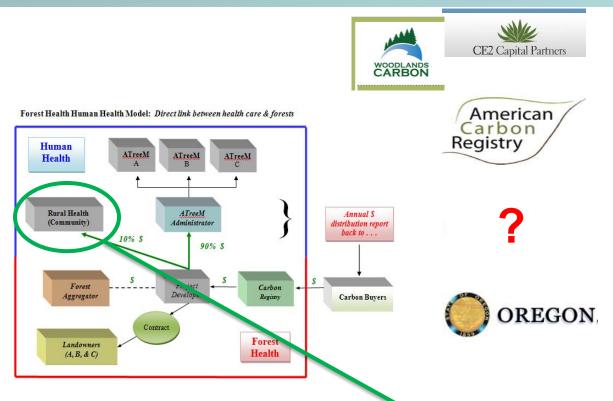


Oregon Department of Forestry first in the nation to look at carbon contract on state forestlands.

Legislative action in process to secure non-tax status for ATreeM card

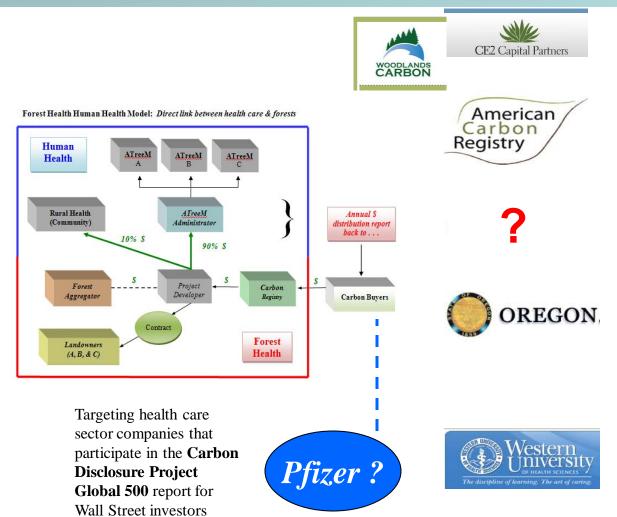






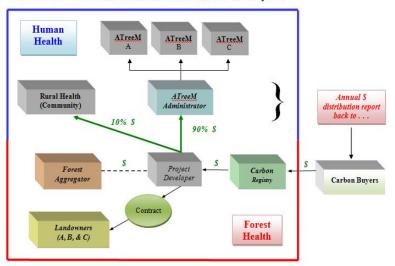
- COMP-NW
- Committed to training NW students to service NW communities.
- Established FHHH priority admittance placement position.

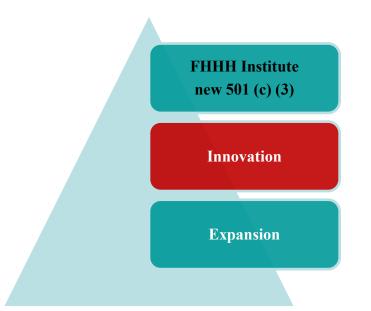






Forest Health Human Health Model: Direct link between health care & forests







Next Steps:

- Finalize business plan for launch in Columbia County by end of 2013
- <u>Complete ground work</u> with Columbia County landowners for carbon contract development
- Secure lead health care sector carbon buyer
- Secure Oregon Legislative <u>non-tax status for ATreeM card</u> (in process).
- **Expand forestland owner participation** opportunity in other regions.





fhhhi@pinchot.org

Catherine M. Mater Senior Fellow The Pinchot Institute for Conservation 541/753-7335; cmater@pinchot.org

Brian Kittler
The Pinchot Institute for Conservation
503/836-7880; bkittler@pinchot.org