

Complete Instructions Puide



Wooden Gube Puzzle




How do I Solve This?







Place the puzzle straight as this row





Turn the marked 3 cubes facing the other 3

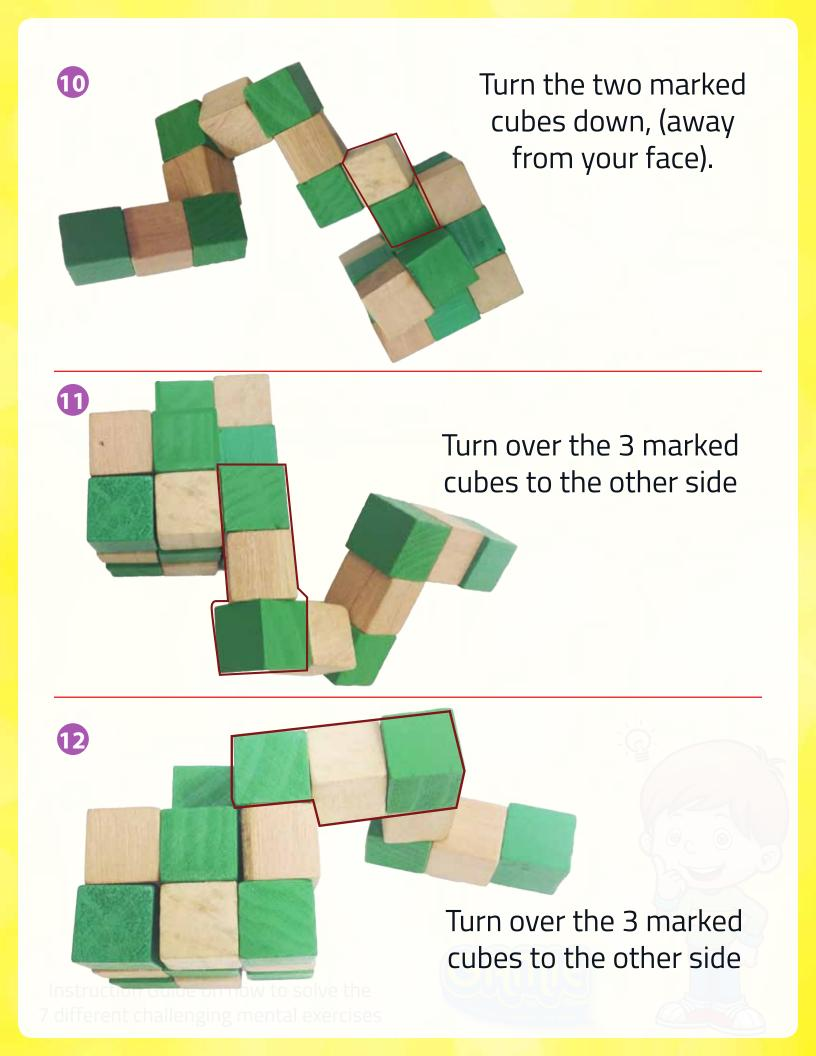



Turn the marked 5 cubes to left for standing position
















IQ Puzzle Ball



How do I Solve This?





The IQ Puzzle Ball has 6 Pieces

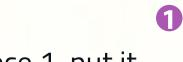
Please take notice to the diffrent shapes



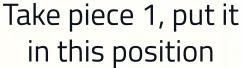



Make sure you see and understand all 6 pieces


And Lets Start..











Put piece 2 like this picture

3



Turn Around the 2 4 pieces like this picture






Bring piece 3 to this possition



Place in Piece 3 like this picture



Leave it at this position to bring in piece 4



Push in piece 4 like this



Turn Around the ball to make it ready for piece 5



Place Piece 5





Turn Around the ball to make it ready for piece 6

Push in Piece 6





Congratulations!

ong atalation

IQ Star Puzzle




How do I Solve This?





The IQ Star Puzzle has 6 pieces

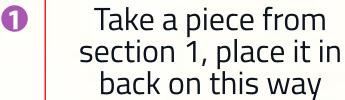
Please take notice to the 3 diffrent shapes





Make sure you see and understand all 6 pieces in the 3 different sections - do not focus on colors, the colors in your set might be different.

And Lets Start..

Take a piece from section 2, hold it in this position








Here you will put the **3** next piece

Take the second piece 4 from section 2 and put it in place



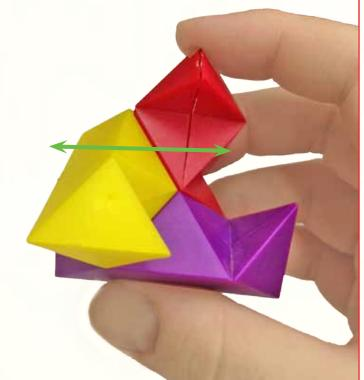



different challenging mental exercises

On top you will place 5 piece 4




Take the lest piece from section 2 and place it in top





Here you will bring the next piece

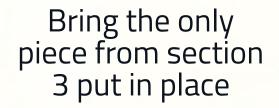
Bring the second piece from section 1 put it in place







7 different challenging mental exercises

Here you will bring
the next piece









Congratulations!

IQ Half Ball Puzzle



How do I Solve This?






The IQ Puzzle Ball has 6 Pieces

But only one is different then the other 5






Make sure you see and understand all 6 pieces in the 3 different sections - do not focus on colors, the colors in your set might be different.

Take 1 piece from section 1 place it in this position


Take another from section 1 and place it on top.






Bring in the third from section 1, and add it like this.

Bring in the fourth from section 1, and add it like this.






3



Bring in the fifth from section 1, and add it like this.



Take the only 1 piece from section 2. You will need to follow a few steps to get it into place.



First step: push it in, and slide it to left.



Push down one of the two side pieces







Slide in the top piece through the empty hole



Pull the piece till the second opening



Push back the side pieces into place

1



Push back the top piece into place

12





Congratulations!

7 different challenging mental exercises

IQ Puzzle Ball










The Ball Puzzle has 9 pieces

Please take notice to the diffrent shapes




Make sure you see and understand all 9 pieces in the 3 different sections - do not focus on colors, the colors in your set might be different.


And Lets Start..




Position the piece like this for next step








Here in the middle you will place the next two pieces






Bring in this piece into this position

Instruction Guide on how to solve the different challenging mental exercises


Next piece will be placed in this area





Turn the ball to the other side to make it ready for the next step






Push up this two pieces to make room for the next piece






Push down these pieces together into place



Here you will put the last piece







Congratulations!

IQ Gear Puzzle



How do I Solve This?





The IQ Gear Puzzle has 6 Pieces

Divided into 3 Different Sections



Section 1
4 the same pieces

Section 2

1 Piece - like this



Section 3

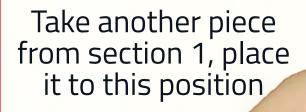
1 Piece - like this



Make sure you see and understand all 6 pieces in the 3 different sections - do not focus on colors, the colors in your set might be different.







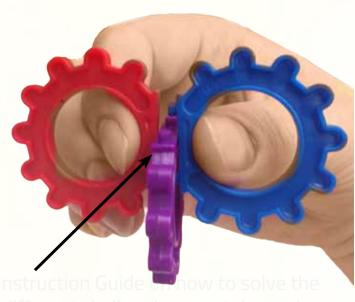




Take the only piece from section 2. Place it to this position



Place another piece 4 from the section 1. Place it to this position





Take the last oiece from section 1. Place it to this position

Hold the Puzzle on like this

6

6





Take the only piece from section 3, slide it down through the empty hole

Pull the top piece to the center

8



different challenging mental exercises





Congratulations!

Please Note: we did not include instructions for the Metal Wire Puzzle. You can easily look up instructions on YouTube how to solve the Metal Wire Puzzle in your IQ Challenge Set.