

Higher Education Policy Conference

Elusive Alignment


How to Get Universities to Align with Higher Level Strategies

Wednesday August 7th - 3:15 - 4:00 pm

Presented by:

Dr. Paul N. Friga, UNC-CH and ABC Insights®

Haven Ladd, EY-Parthenon



Your Hosts for This Session



Dr. Paul N. Friga - pnf@unc.edu

- Clinical Associate Professor of Strategy, UNC Kenan-Flagler School of Business;
- Chief Strategy Officer and Co-Founder, ABC Insights ® (Benchmarking Consortium) www.abc-insights.com
- Paul earned a B.S. degree in Management and Accounting from St. Francis University (served on Board of Trustees) and an MBA and Ph.D. from the UNC-Chapel Hill, Kenan-Flagler Business School

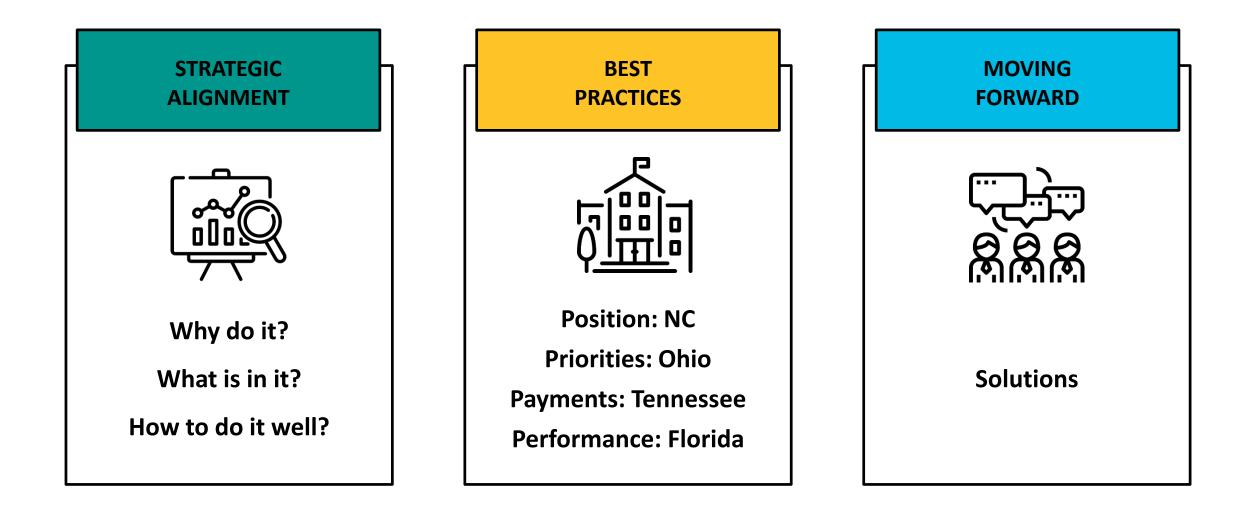


Haven Ladd - Haven.Ladd@parthenon.ey.com

- Managing Director at EY-Parthenon in the Boston office
- Primarily focuses on strategic issues facing companies and schools in the higher US education market
- Brings a perspective on strategy built on 17 years of consulting experience
- Haven received his undergraduate degree from Harvard University and MBA from Dartmouth







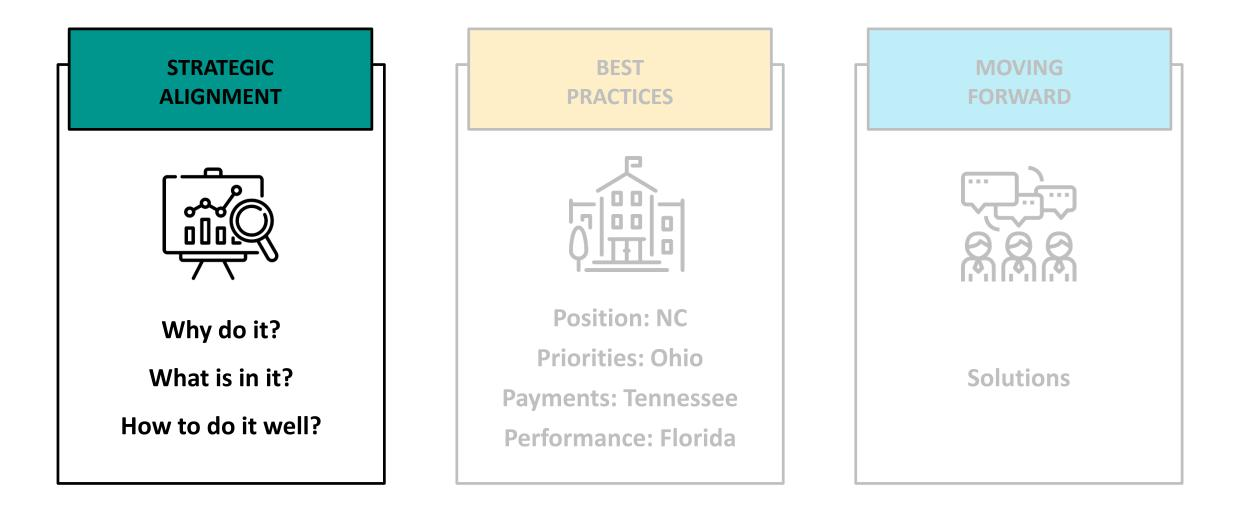




BEST PRACTICES

MOVING FORWARD









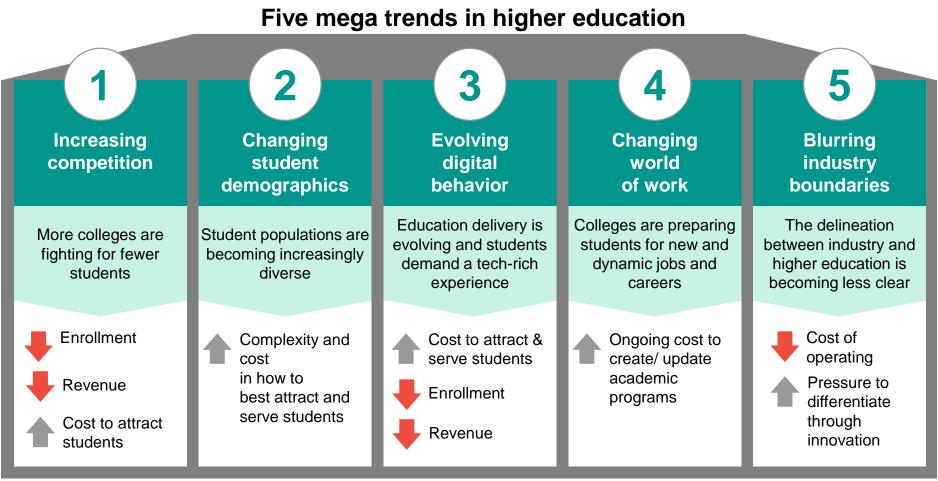
What are the Challenges with Strategy and Alignment?

Discussion – Aligning Strategy between Systems and Universities





Institutions Must Rethink Their Service Model



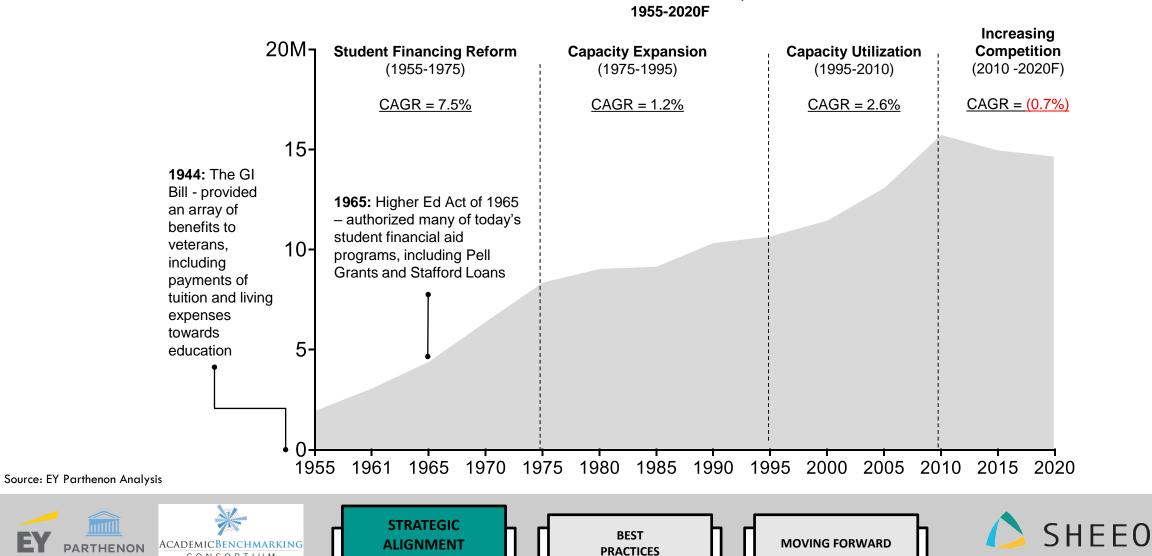
Source: EY-Parthenon analysis

Collectively, higher education mega-trends are placing increased pressure on institutions, forcing them to rethink their service model




We are in a Unique Period of Enrollment Decline

CONSORTIUM



Total U.S. tertiary enrollment by institution type, **Total Fall Enrollment,**

Strategy: n. "An Elaborate and Systematic Plan of Action"



PRACTICES

ALIGNMENT

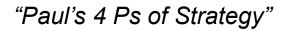
ACADEMICBENCHMARKING

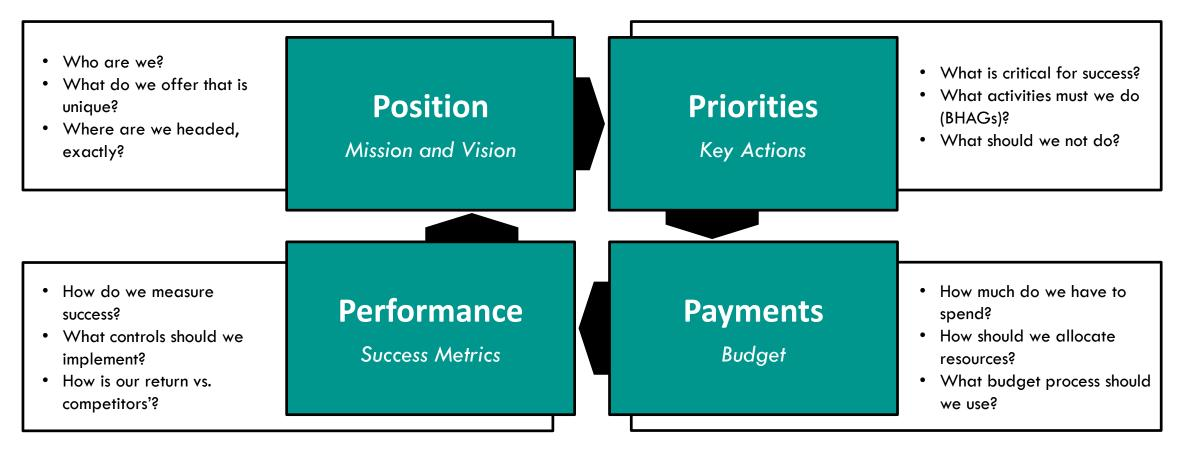
CONSORTIUM

PARTHENON

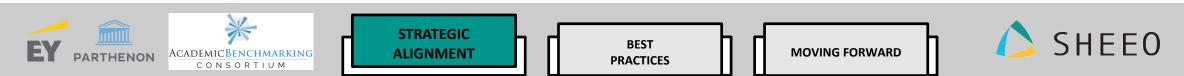


A Framework for Understanding Strategy





Source: Friga, Paul N., From Theory to Action: The Story of One Strategy, 2010.



Exercise – What is the Strategy for Your State/System?

Mission

What do we offer and to whom? "Makes you proud"

Vision

Where are we going? "Makes you excited"

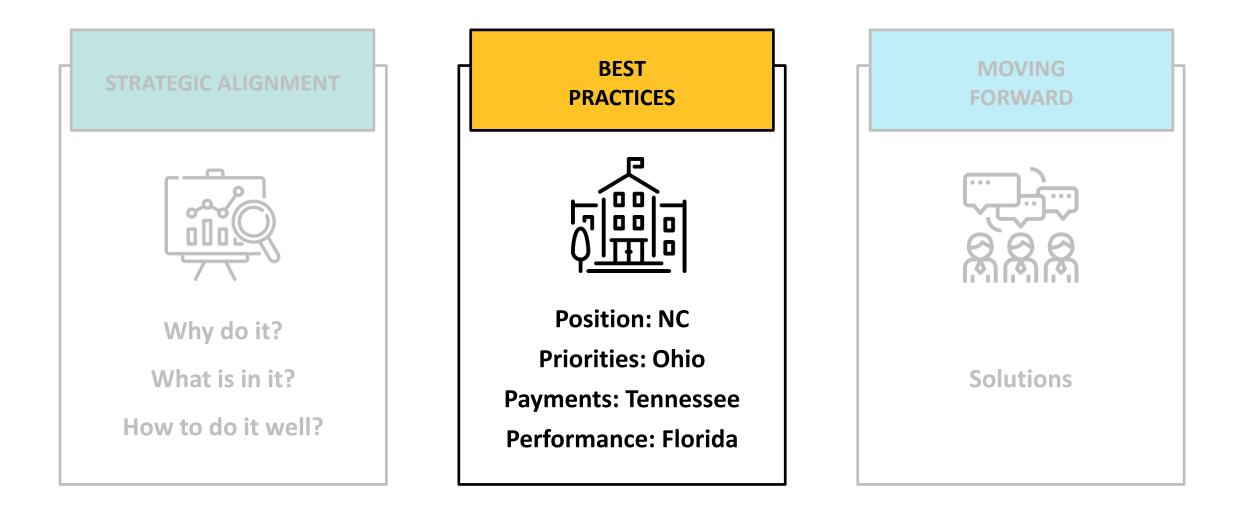
Priorities

What is most important? "Makes you focused"













Position (NC) – UNC System Strategic Priorities



The UNC system must continue its proud heritage of access and student diversity.



AFFORDABILITY AND EFFICIENCY

Ensure a UNC education is within the financial means of all in the state.



STUDENT SUCCESS

Increase degree attainment and ensure value and relevance for students.



Deepening partnerships that strengthen local communities and the state's economy.



Help institutions achieve excellence within individual missions.





12

Source: University of North Carolina

Position (NC) – Examining 'Low-Income Enrollment'

ACCESS

Increase Low-Income Enrollment

Increase Completions by Low-Income Students

Increase Rural Enrollment

Increase Completions by Rural Students

Improve Transition from K-12 to College

AFFORDABILITY & EFFICIENCY

Increase 5-Year Graduation Rate

Increase Undergraduate Degree Efficiency

Close Achievement Gaps

Implement a Survey of Current Students and Alumni

STUDENT SUCCESS

Commit to Affordable Tuition

Increase Operational and Financial Flexibility

ECONOMIC IMPACT & COMMUNITY ENGAGEMENT

Increase Critical Workforce Credentials

Increase Research Productivity

Increase Investment in Strengthening North Carolina Communities

EXCELLENT & DIVERSE INSTITUTIONS

Identify Academic 'Areas of Distinction'

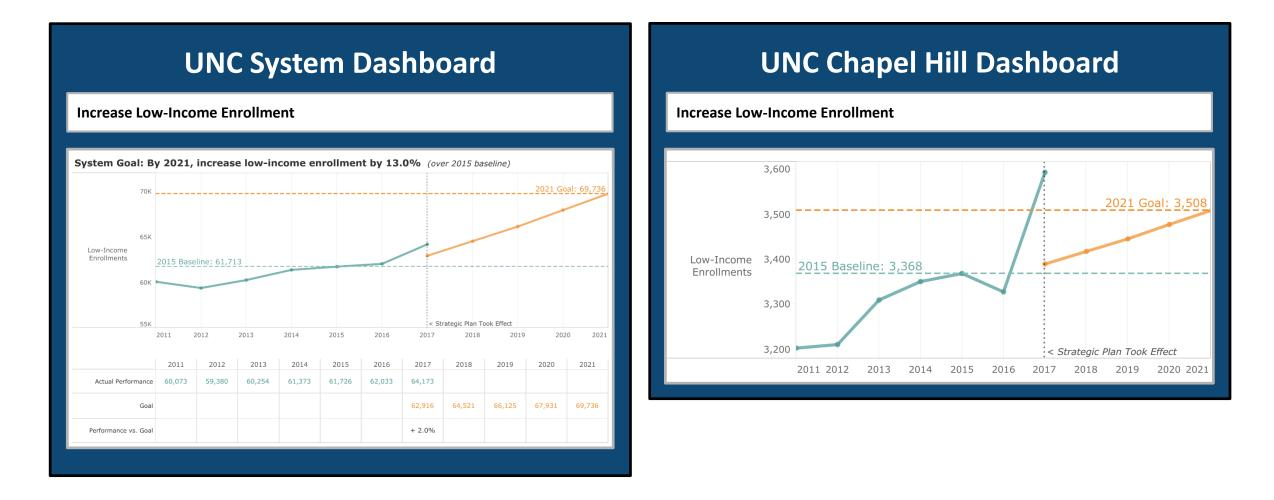
Focus on Human Capital





BEST PRACTICES

Position (NC) – Aligning System to University Strategy





Position (NC) – Each University has Distinct Areas of Focus

University	Distinct Area 1	Distinct Area 2
Appalachian State University	Envisioning a Just and Sustainable Future	Global Engagement: Education Abroad
East Carolina University	Cultural Champion	Social Mobility
Elizabeth City State University	Aviation Science Program	Student Success
Fayetteville State University	Facilitating Higher Education Attainment by Military-Affiliated Students	High Quality and Affordable Online Education
North Carolina A&T University	Minority Engineer Production	COBE Accountants Production
North Carolina Central University	Jazz Studies	Intellectual Property Legal Education
North Carolina School of Science and Math	Equity of Access for High School Students Statewide	Increasing Participation in Research
North Carolina State University	Lab to Market Innovation – Partnerships with the Private Sector	Engineering and Agriculture, Our Land-Grant Foundation
University of North Carolina at Asheville	High Impact Practices in Liberal Arts Education	Co-curricular Learning Experiences
University of North Carolina at Chapel Hill	Creating Scientists: Learning by Connecting, Doing, and Making	Undergraduate Business Education
University of North Carolina at Charlotte	Data Science Initiative	Community Engagement
University of North Carolina at Greensboro	Health and Wellness	Visual and Performing Arts
University of North Carolina at Pembroke	Regional Health	Regional Economic Development
University of North Carolina at Wilmington	UNCW and the Marine Sciences	New Academic Programs Serving Regional Needs
University of North Carolina School of the Arts	Expand and Enhance Filmmaking Programs	Increase AP Participation
Western Carolina University	Cultural and Environmental Immersion	Service and Outreach
Winston-Salem State University	Signature Liberal Education Experience	Signature Graduate and Professional Programs

Source: University of North Carolina



STRATEGIC ALIGNMENT

BEST PRACTICES

MOVING FORWARD



Priorities (Ohio) – The System Has Four Key Priorities

Task Force on Affordability and Efficiency

1. Assets and Operations

2. Administrative Cost Reforms

3. Textbook Affordability

4. Time to Degree

IMPACT

Because of their efforts, Ohio's public colleges and universities collectively reported institutional cost savings of \$320 million in 2018.

Through the implementation of the various Task Force recommendations, Ohio's colleges and universities estimate collectively saving students \$179 million in 2018.

Source: Ohio Dept. of Higher Education



STRATEGIC ALIGNMENT

BEST PRACTICES

MOVING FORWARD



Priorities (Ohio) – Priorities Measured at the University Level

	Ass	sets and Operation	ons	Administrative Cost Reforms				
University	4A: Asset Review	4B: Operations Review	4C: Affinity Partnerships	5A: Cost Diagnostic	5C: Organizational Structure	5E: Data Centers	5F: Space Utilization	
Bowling Green State University	I.	I	I	I	I	I	I	
Clark State Community College	NI	I	NI	w	I	w	w	
Eastern Gateway Community College	I.	I	I.	I	I	NI	I	
Hocking College	I	I	w	NI	I	NI	I	
Kent State University	I	I	I	I	I	NI	I	
Marion Technical College	NI	I	I	w	I	NI	I	
Rhodes State College	I	I	I	NI	I	NI	I	
The Ohio State University	I	I	I	I	I	I	I	
The University of Akron	I	I	I	I	I	w	I	
Youngstown State University	I	I	I	I	I	w	I	

NI = Not Implemented / W = Working toward Implementation / I = Implemented/Progress Made

Source: Ohio Dept. of Higher Education





Priorities (Ohio) – Priorities Measured at the University Level

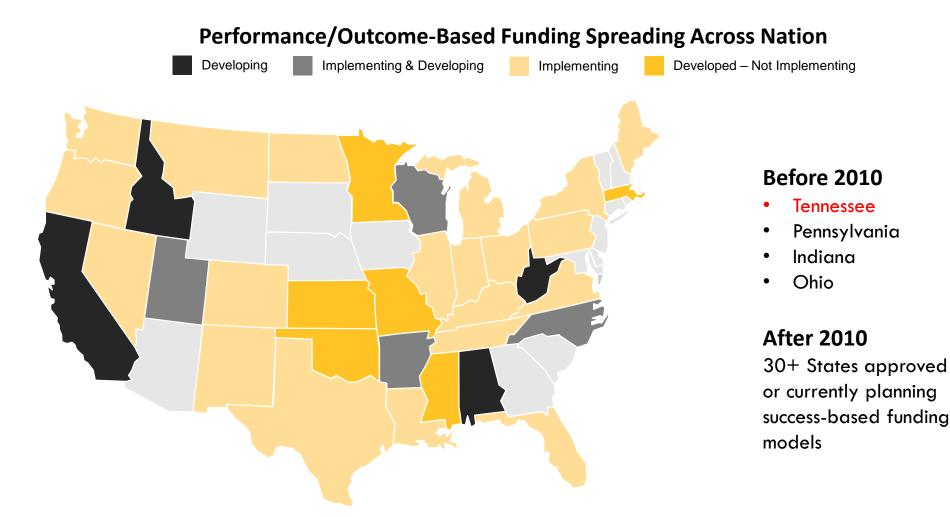
	Tex	tbook Affordab	ility	Time to Degree				
University	6A: Negotiate Cost	6B: Standardize Materials	6C: Digital Capabilities	7A: Education Campaign	7B: Graduation Incentive	7C: Standardize Credits	7D: Data Driven Advising	7G: Competency Education
Bowling Green State University	NI	I	I	I.	I.	I.	I	I
Clark State Community College	I	w	I	I	I	I	I	NI
Eastern Gateway Community College	I	I	I	I	I	I	I	w
Hocking College	I	w	I	NI	NI	I	I	NI
Kent State University	I	I	I	I	I	I.	I.	NI
Marion Technical College	NI	I	I	I	I	I.	I.	NI
Rhodes State College	w	I	I	I	w	I.	I.	NI
The Ohio State University	I	I	I	I	I.	I	I.	NI
The University of Akron	I	I	I	I	I	I	L	NI
Youngstown State University	I	I	I	I	I	I	I	NI

NI = Not Implemented / W = Working toward Implementation / I = Implemented/Progress Made

Source: Ohio Dept. of Higher Education



Payments (Tennessee) – Performance Funding is Growing



Source: EAB Report, HCM Strategists



STRATEGIC ALIGNMENT

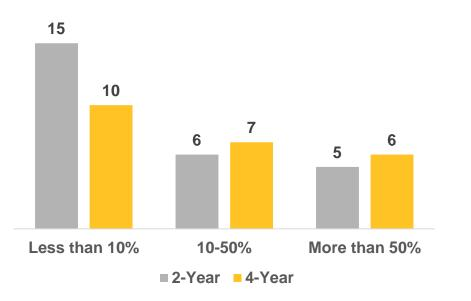
BEST PRACTICES

MOVING FORWARD



Payments (Tennessee) – Chosen Metrics Align Strategies

Percentage of State Support Allocated by Outcomes-based Funding



How 4 States Measure Success

4-Year 2-Year

	Colorado	Louisiana	Oregon	Tennessee
Course Completions				
Progression				
Completion of degrees				
Efficiency				
Research/public service				
Job placement or wages				
Credentials awarded				
Disadvantaged students				

The following state university systems allocate a portion of funding based on equity metrics: Arkansas, Colorado, Florida, Illinois, Indiana, Kansas, Massachusetts, Mississippi, Missouri, Montana, New Mexico, New York, North Dakota, Ohio, Oklahoma, Tennessee, Texas, Utah, Washington, Wyoming

Source: HCM Strategists, SHEEO 'State Higher Education Finance' report, fiscal 2017

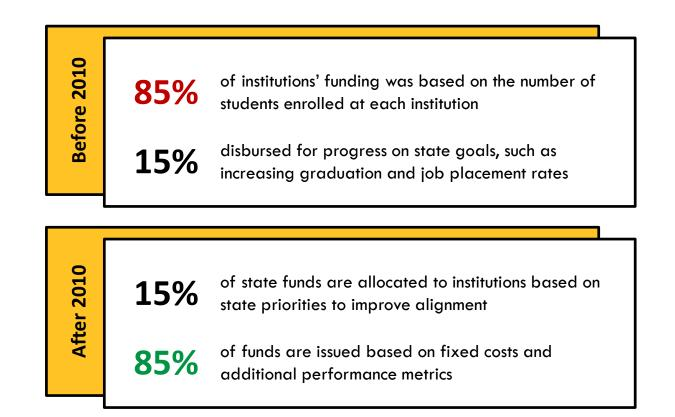




Payments (Tennessee) – Performance Based Funding Model

"Each year every institution's funding is on the table. Once the funding formula determines each institution's allocation, final adjustments are made for selected fixed costs, such as infrastructure size, maintenance, operations, utilities, etc.

Then Quality Assurance Funding is added, allowing institutions to receive up to an additional 5.45% of their allocation by meeting targets related to state level goals such as learning engagement, access, and success." In 2010 Tennessee pioneered a performance based funding plan to improve alignment with higher level goals



Source: Tennessee Higher Education Commission, Aligning State Goals; Obergfell



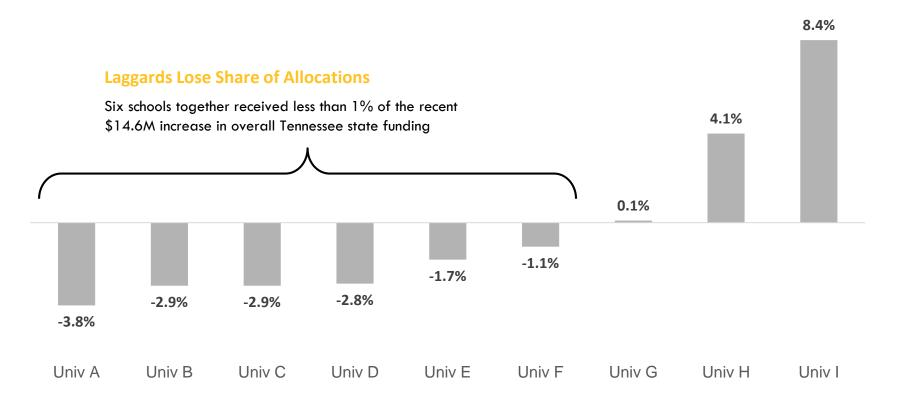
STRATEGIC ALIGNMENT BEST PRACTICES

MOVING FORWARD



Payments (Tennessee) – Strategic Allocation of Resources

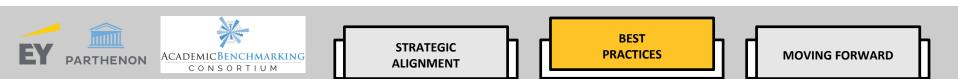
Percent Change in Share of State Allocations Since Onset of Tennessee's Outcomes Funding Model (2010-2011 vs. 2013-2014)



"This is definitely a philosophical shift. We decided to push money to where it was earned rather than distribute it evenly to all. Our model is rewarding those who outperform the rest."

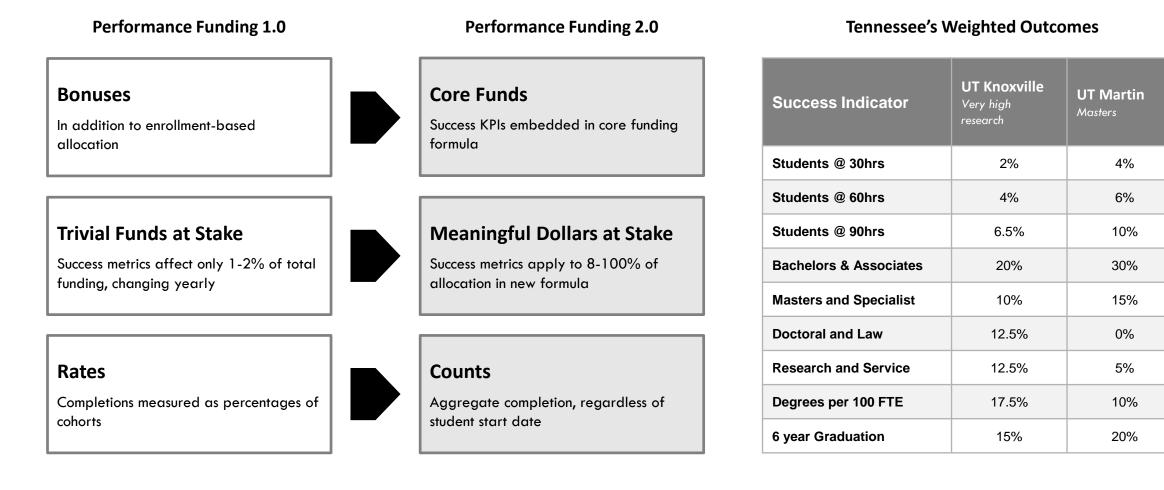
Tennessee Higher Education Commission representative

Source: EAB Report 2016





Payments (Tennessee) – Evolving Performance Based Funding



Source: EAB Report 2016



STRATEGIC ALIGNMENT

BEST PRACTICES

MOVING FORWARD



Performance (Florida) - System and University Goals

State University System of Florida Strategic Goals

Florida State University Strategic Goals

24

	EXCELLENCE	PRODUCTIVITY	STRATEGIC PRIORITIES		Deepening our Distinctive Commitment to
TEACHING & LEARNING	Strengthen Quality & Reputation of Academic Programs and Universities	Increase Degree Productivity and Program Efficiency	Increase the Number of Degrees Awarded within Programs of Strategic Emphasis		Continuous Innovation Amplifying Excellence Across Our Academic and Research Programs
SCHOLARSHIP, RESEARCH, & INNOVATION	Strengthen Quality & Reputation of Scholarship, Research, and Innovation	Increase Research Activity and Attract More External Funding	Increase Commercialization Activity		Realizing the Full Potential of Diversity and Inclusion
COMMUNITY &	Strengthen Quality &	Increase Community and	have use Community, and		Ensuring Student Success on Campus and Beyond
BUSINESS ENGAGEMENT	Commitment to Community Business Engagement Business Worktorce		Investing Strategically in Our Institution and Reputation		

Source: State Univ. System of Florida



Performance (Florida) – Aligning System and Universities

Performance Metric	Florida System	Florida State
National Rankings for Universities		
Freshman in Top 10% of Graduating High School Class		
Professional Licensure & Certification Exam Pass Rates Above Benchmarks		
Percent of SUS courses bearing a "high-quality" rating in the Florida Virtual Campus online catalog		
Average Time To Degree		
Four-Year Graduation Rates		
Six-Year Graduation Rates		
Percent of Bachelor's Degrees Without Excess Hours		
Bachelor's Degrees Awarded Annually		
Graduate Degrees Awarded Annually		
Bachelor's Degrees Awarded to African-American & Hispanic Students		
Number of Adult (Aged 25+) Undergraduates Enrolled		
Percent of Undergraduate FTE in Online Courses		
Number of Institutions with at least 30% of Fall Undergraduates Receiving a Pell Grant		
Academic Progress Rate		

Source: State Univ. System of Florida





PRACTICES

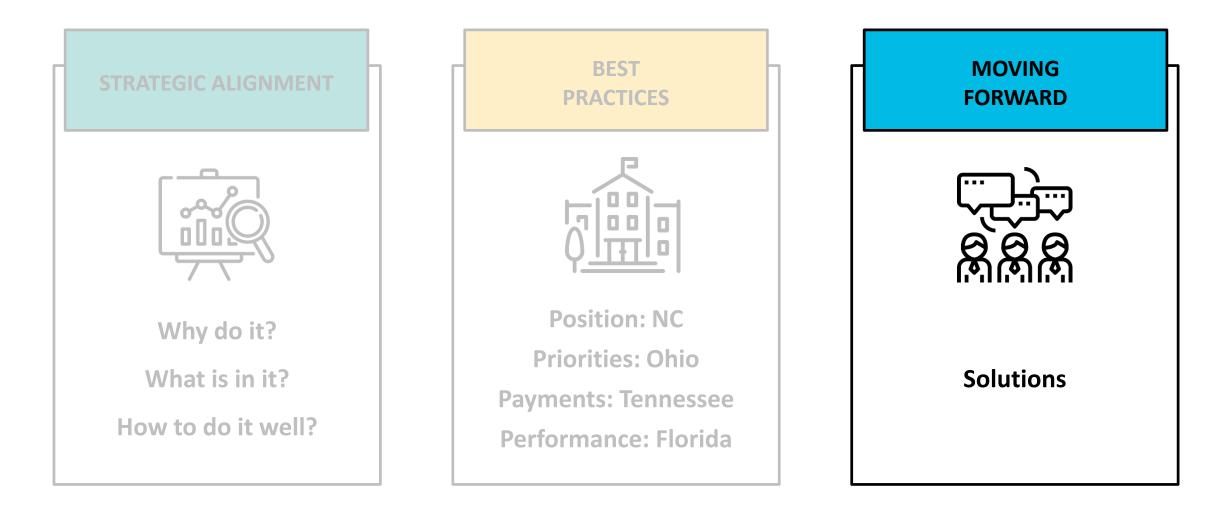
MOVING FORWARD



Performance (Florida) – Aligning System and Universities

Performance Metric	Florida System	Florida State
Bachelor's Degrees in Programs of Strategic Emphasis		
Bachelor's Degrees in STEM & Health		
Graduate Degrees in Programs of Strategic Emphasis		
Graduate Degrees in STEM & Health		
Faculty Membership in National Academies		
Faculty Awards		
Percent of Undergraduates Engaged in Research		
Total R&D Expenditures		
Percent of R&D Expenditures funded from External Sources		
Number of Patents Awarded Annually		
Number of Licenses and Options Executed Annually		
Number of Start-Up Companies Created		
Number of Universities with the Carnegie Foundation's Community Engagement Classification		
Percentage of Baccalaureate Graduates Continuing Education or Employed		









What are Practical Ideas For Moving Forward?





