


REVENUE COLLECTIONS

RELEASE NOTES – DECEMBER 2017

This document explains new product enhancements added to the ADMINS Unified Community for Windows **REVENUE COLLECTIONS** system.

Table of Contents

1.	PAYMEN	ITS ▶ LOCKBOX & BANKRUPTCY [ENHANCEMENT]	2
		T ON POSTING & APPROVALS SCREENS [NEW]	
		F [TRANSACTIONS]– [DISPLAY] ALPHABETIZED [FIX]	
		FERENCE LIBRARY	
		w or Undated Documentation	/



1. PAYMENTS ▶ Lockbox & Bankruptcy [Enhancement]

ADMINS has error checking in the lockbox processing. The post lockbox command checks for any inprogress payments for any bill in the lockbox file. If there are bills found with *in-progress* payments, the process will stop so that the site may either cancel the payment or post it before processing the lockbox. (*Cranston RI is the exception – the process will continue for that site, as it is unique*).

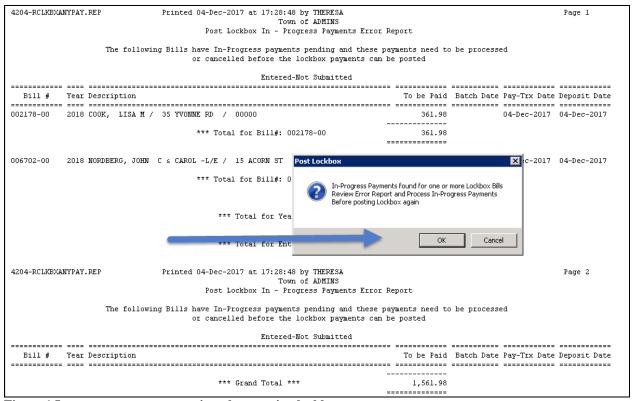




Figure 1 In progress payments notice when posting lockbox

Similarly, in the event that a payment for a parcel in bankruptcy exists in the lockbox file, the system will display a message to allow the user to stop and take action.



(Bellingham MA is the exception – as the site accepts payments for parcels in bankruptcy protection).





See the legend on the report that is issued with the pop up message to discern what action to take.

If the payment should be accepted, update the parcel to remove the bankruptcy date or set the dissolution date.

If the payment should NOT be accepted, contact the originator of the lockbox file and ask for a file without the payment for the parcel in bankruptcy.

[ADM-AUC-RC-8383]

2. TIMEOUT ON POSTING & APPROVALS SCREENS [New]

The timeout on posting and approvals screens throughout AUC has been reduced to five minutes, to relieve the locking issues users are having when people are on a posting or approval screen and step away from the desk for long enough that the remote desktop session times out.

[ADM-AUC-SY-8034]

3. QUERIES ▶ [Transactions] – [Display] Alphabetized [Fix]

On the transaction tab of the queries screen, the list of display options was put into alphabetical order to make it easier for the user to find what they need.

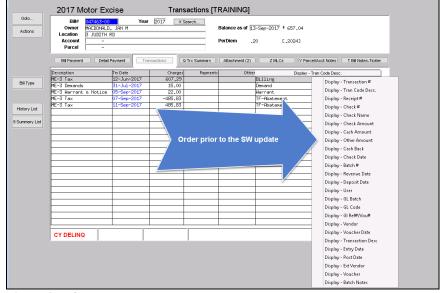


Figure 2 Before

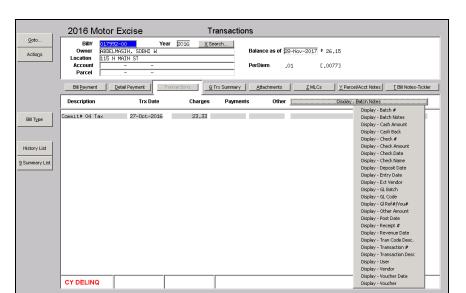


Figure 3 After

[ADM-AUC-RC-8381]

4. HELP REFERENCE LIBRARY

4.1. New or Updated Documentation

The following new or updated documentation was added to the Help Reference Library.

• OTHER RC-1860 Menu and Toolbar Tips [Updated]