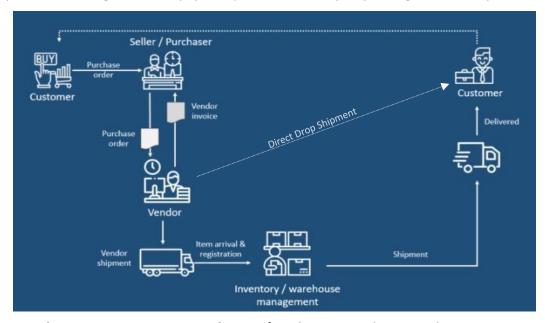




## Procurement and Sourcing with Microsoft Dynamics 365

In the Procurement and sourcing module in Dynamics 365 Supply Chain Management, you create purchasing policies to control the purchasing process. Additionally, you identify suppliers, onboard suppliers as new vendors, maintain vendor information, create agreements with your vendors, order items and services, maintain purchase orders, and confirm receipt of products. After vendor transactions are processed through Accounts payable, you can also analyze spending and vendor performance.



**Create and Manage Procurement Catalogs**: Define the items and services that company employees can order for internal use. Purchasing professionals can create and maintain catalogs of the items and services that can be purchased for internal use in an organization. The catalogs can be used to enforce purchasing policies so that employees can order only the items and services that are allowed for their buying legal entity. You can also create vendor catalogs that contain the products you purchase from vendors and setup external catalogs.







RFx to PO to Invoice: Process Requests for Quotations in Microsoft Dynamics 365 to enable visibility to the quoting process, increase traceability, and establish better collaboration between buyers and vendors.



Specify the goods/services you are procuring for and set Delivery Time and Date. Allow for alternate

**Release to Prospective Vendors** 

Manually or Auto add vendors. Use the Vendor Portal for better collaboration with your suppliers.

**Prepare Requirements** 

Set scoring criteria to compare bids that are sent in reply to a RFQ. Award the contract to a single or multiple vendors in Microsoft **Dynamics 365** 



Utilize an Advance Shipment Notice, Perform quality inspection process and modify quantities received per line item within the system before converting a PO to a Vendor Invoice.





**Centralized Task List** 

workflows they participate in.

View a centralized work list to view the workflow tasks and approvals assigned to users across all

Configure Procurement Workflows: Gain deeper views into spend, contracts, and sourcing. Establishing workflows result to enhanced information sharing, faster collaboration and quicker, more informed decisions for the entire organization.

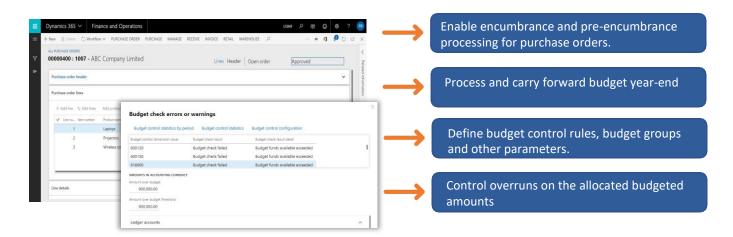


Page | 2 https://unifydots.com

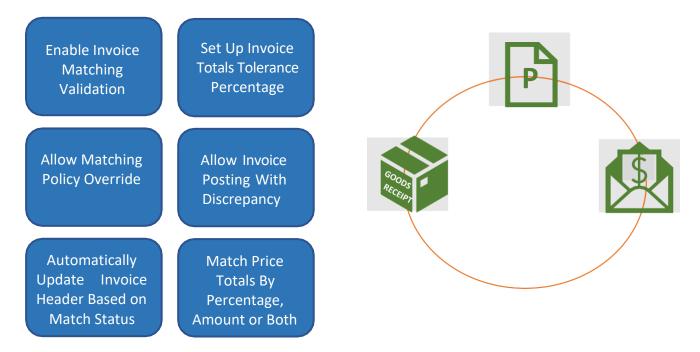




**Budget Controls for Purchase Orders**: Take control of your spend by controlling cost against approved budgets in Microsoft Dynamics 365.



**Three Way Invoice Matching:** Ensure that authorized purchases are made, and suppliers are delivering as promised. Match vendor's invoices with purchase orders and received quantities of goods or services before the invoices are processed and paid.







## **About Unify Dots**

Unify Dots helps you connect the Dots by providing solutions that enable digital transformation. Unify Dots specializes in Unify Dots specializes in ERP, CRM, Customer Engagement, Project Operations, Field Service, Human Resources, Talent Management, Ecommerce and Point of Sale solutions.



Unify Dots has local presence in Asia Pacific, Australia, New Zealand, Europe, North America and operate in a global scale with a local touch. Unify Dots is also committed to improving the world and has pledged donating at least 25% of its profit towards the case of helping educate children from low-income families in developing countries.

## **Contact Unify Dots**

Email us at **info@unifydots.com** to get more information on implementing Microsoft Dynamics 365 Supply Chain Management or contact us by calling one of our office locations or visit us at <a href="https://unifydots.com">https://unifydots.com</a>

Australia: +61 2 4504-8307 Malaysia: +60 3 9212 6121 New Zealand: +64 9801-1069 Philippines: +63 2 8271 2458 Singapore: +65 3165-0911

United Kingdom: +44 20 3885 0765

United States of America: +1 206 452-7498