()mperiaf

### **CAP PROFILES**

### LOW-SWEEP PROFILE

- lower profile from visor to front panels
- silhouette molds well to head shape
- available unstructured or structured



### MID-CROWN PROFILE

- medium profile from visor to front panels
- silhouette holds shape with structured front panels

### MID-CROWN PRO PROFILE

- 'PRO' fit profile
- silhouette holds shape with structured front panels

#### MILE HIGH FIT PROFILE

- high crown profile from visor to front panels
- steeper silhouette sits higher on the head

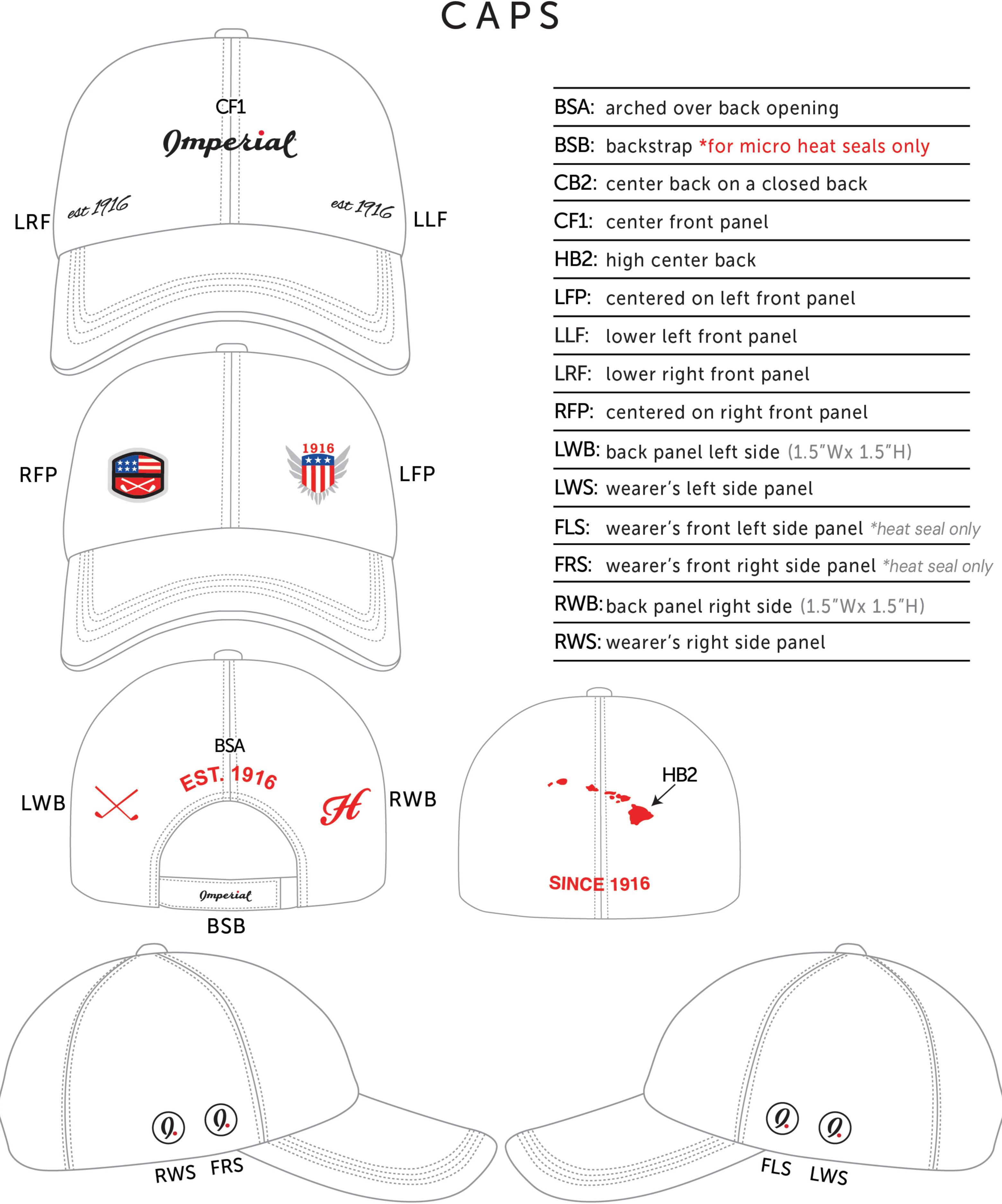
### **5-PANEL RETRO FIT**

- medium profile from visor to front panel
- silhouette holds shape with dart in front panel

#### **ORIGINAL FIT**

- medium profile from visor to front panel, but slightly less deep
- slightly relaxed silhouette but holds shape with dark in front panel

# **DOMESTIC DECORATION LOCATION CODES**




	nigh Center back
LFP:	centered on left front panel
LLF:	lower left front panel
LRF:	lower right front panel
RFP:	centered on right front panel
LWB:	back panel left side (1.5"Wx 1.5"H)
LWS:	wearer's left side panel
FLS:	wearer's front left side panel *heat seal on
FRS:	wearer's front right side panel *heat seal of
RWB	back panel right side (1.5"Wx 1.5"H)

### \*\*ALL LOCATIONS ARE BASED UPON A FINISHED CAP ON THE WEARER'S HEAD SO LEFT SIDE REFERS TO LEFT SIDE WHEN ON THE WEARER'S HEAD\*\*

# **DOMESTIC DECORATION LOCATION CODES**

## BUCKETS



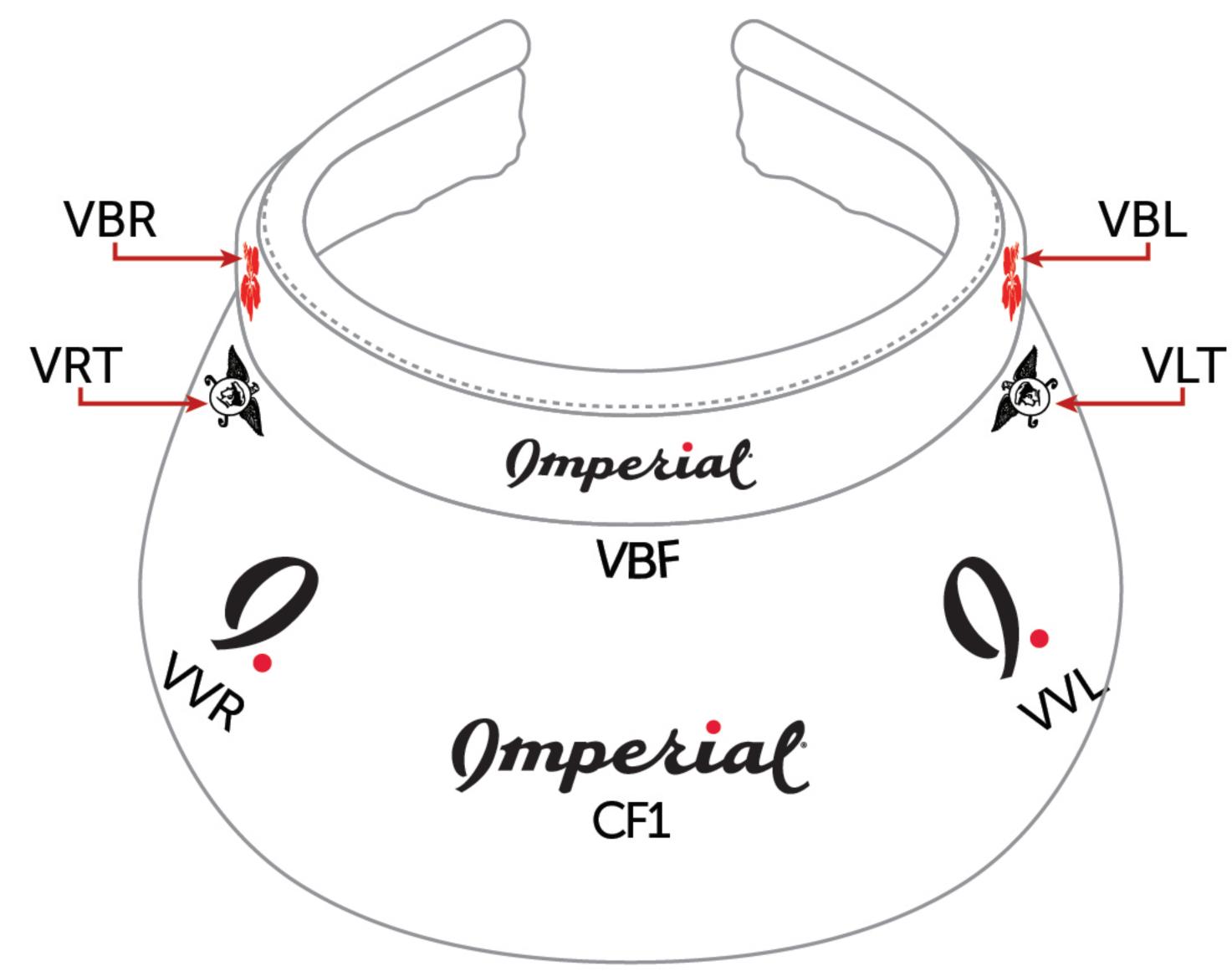
CF1: center front panel

CB2: center back panel

CF1

CB2

# LADIES VISORS



CF1: logo needs to be centered down the middle of the visor front

VBF: logo needs to be centered on the band

VBL: center of the logo should be placed where the band meets the visor end on the left side

VBR: center of the logo should be placed where the band meets the visor end on the right side

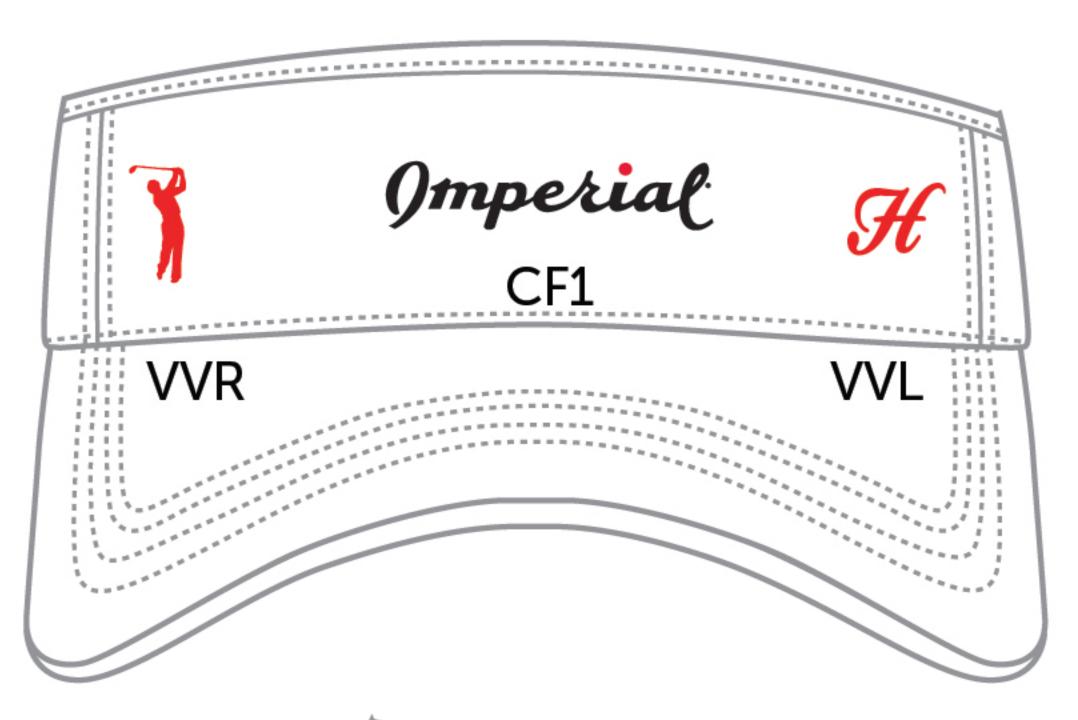
VLT: visor left top **\*for micro heat seals only** 

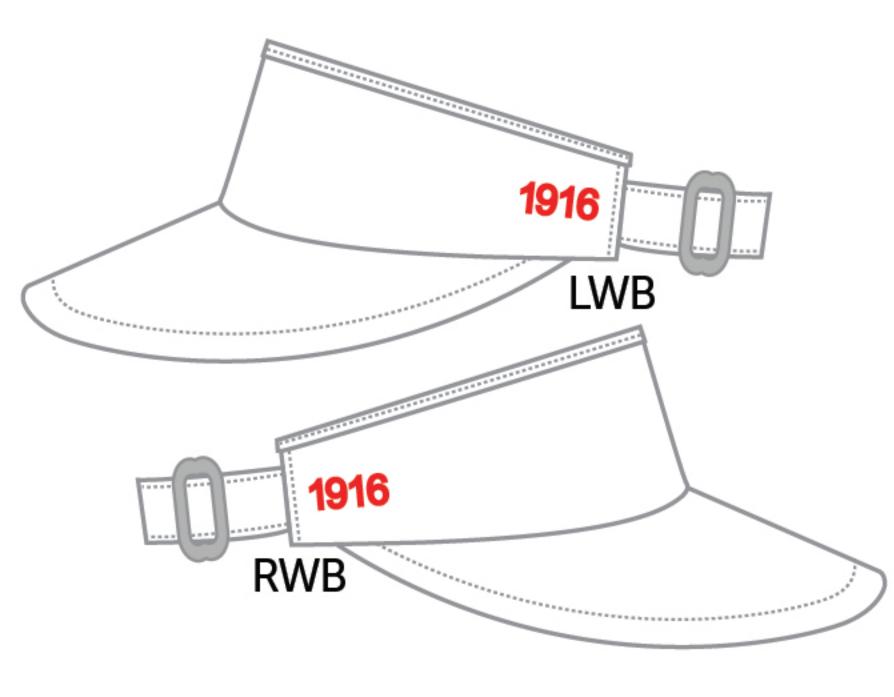
VRT: visor right top \*for micro heat seals only

VVL: logo placed on left side of visor

VVR: logo placed on right side of visor


## MEN'S VISORS





CF1: center front panel
LWB: back panel left side*
LWS: left wearer's side panel
RWB: back panel right side*
RWS: right wearer's side panel
WL: off center left front panel
VVR: off center right front panel

\*this location only available on the 3161



### \*\*ALL LOCATIONS ARE BASED UPON A FINISHED CAP ON THE WEARER'S HEAD SO LEFT SIDE REFERS TO LEFT SIDE WHEN ON THE WEARER'S HEAD\*\*