

Short Term Residential Therapeutic Program (STRTP) BENCHMARKING REPORT

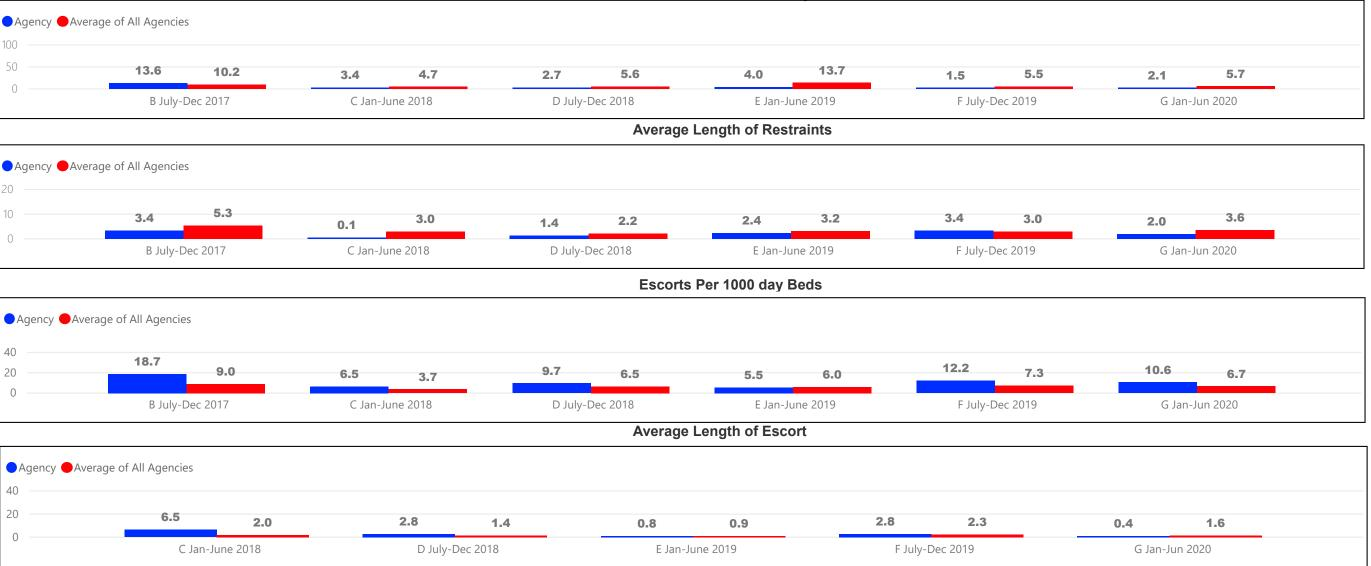
BACKGROUND INFORMATION

Data were collected from 7 participating STRTPs, representing several counties in California - both Northern and Southern. The charts below represents a summary of data collected during the period of January-June 2020 and compares it with data from past reporting periods. Each chart shows your STRTP's performance in blue, and the average performance of all participating STRTPs in red.

20115

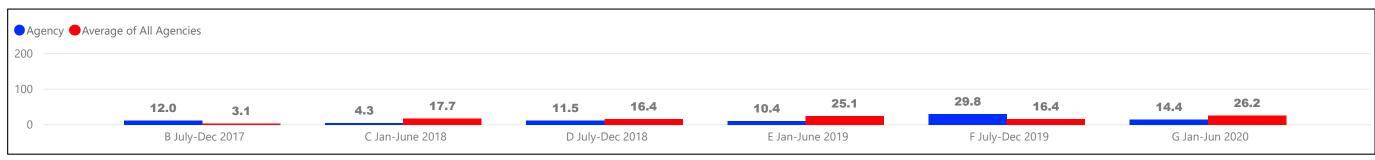
Agency ID

Restraints Per 1000 day Beds

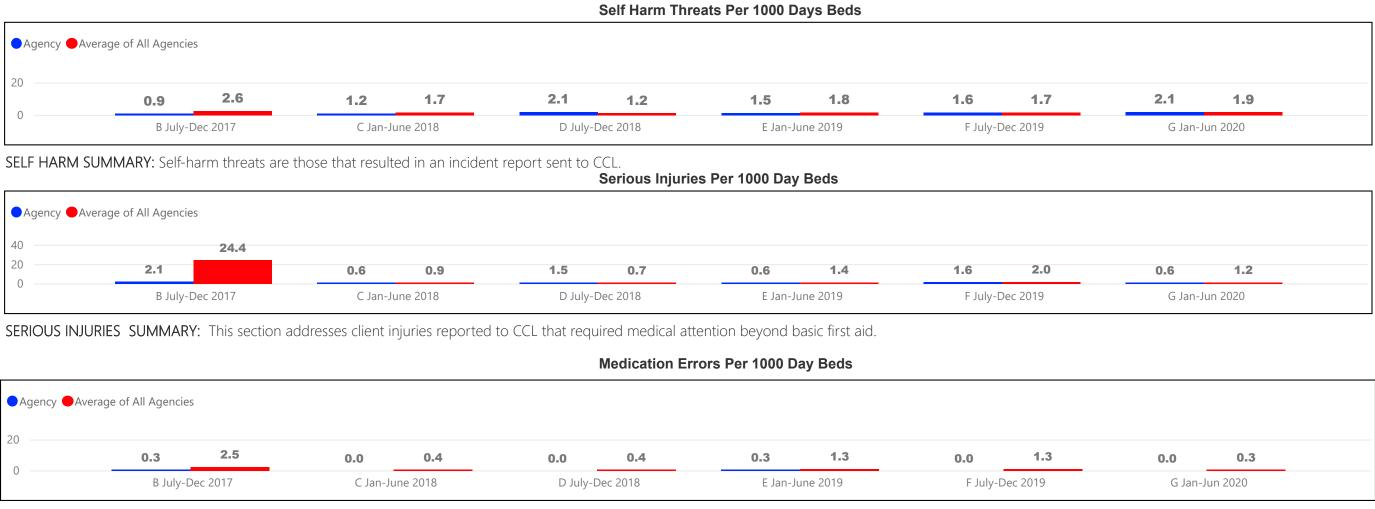


RESTRAINT SUMMARY: This benchmark indicates the number of restraints your STRTP had per 1000 day beds. A higher rate of restraints may indicate that your organization needs to re-evaluate the crisis intervention policies and staff training. **AVERAGE LENGTH OF RESTRAINTS:** This benchmark indicates the average length of restraint of your STRTP. Higher restraint times may be indicative of possible safety issues present for the clients and the staff, as well as highlight the need for some revisions in policies related to screening, case planning and crisis intervention.

Run Away Per 1000 Day Beds

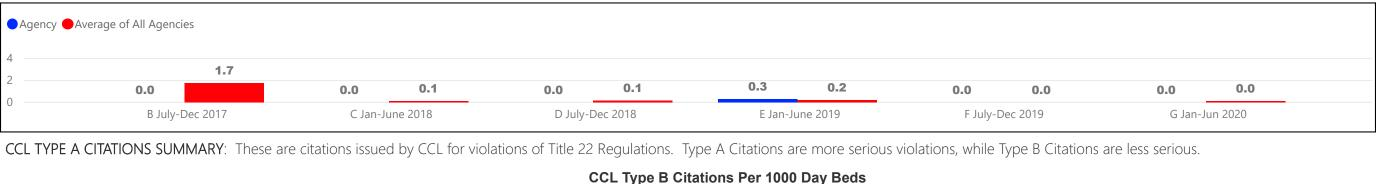



RUN AWAY SUMMARY: This section addresses the total number of incidents of exiting the facility or running away that resulted in the submission of an incident report to Community Care Licensing (CCL).



MEDICATION ERRORS SUMMARY: These are medication errors which resulted in an incident report submitted to CCL with the exception of client refusal of medication (i.e., staff errors only)

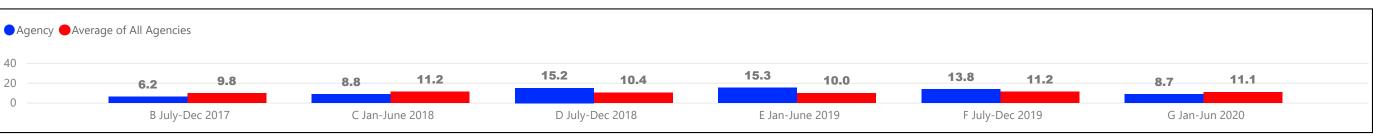
CCL Type A Citations Per 1000 Day Beds





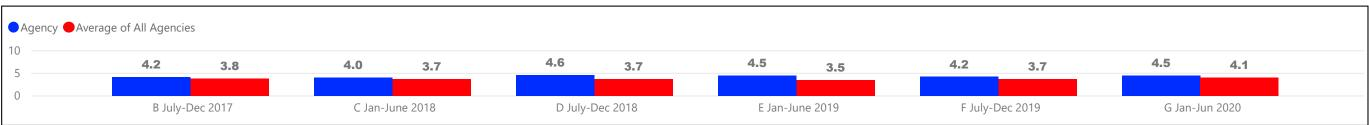
CCL TYPE B CITATIONS SUMMARY: These are citations issued by CCL for violations of Title 22 Regulations. Type B Citations are less serious.

Average Length of Stay (Months)



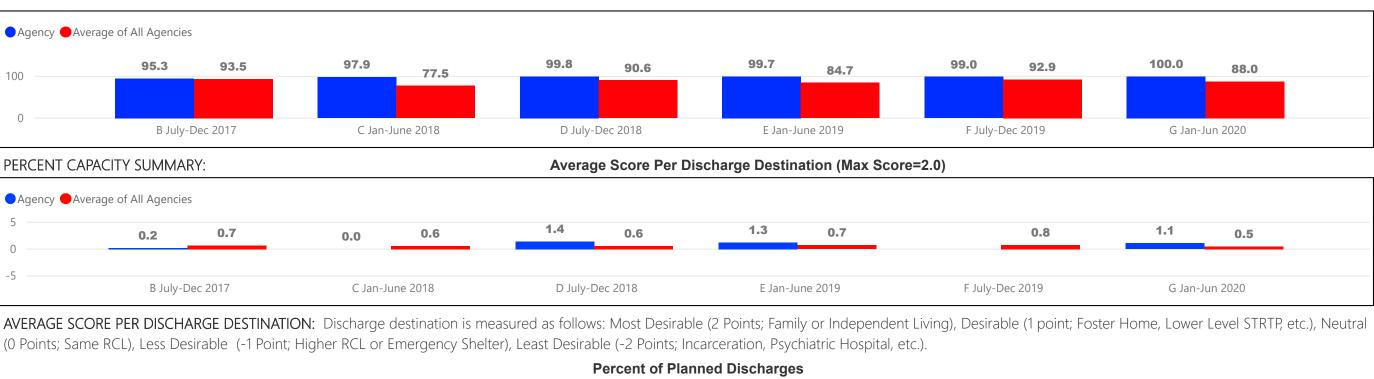
AVERAGE LENGTH OF STAY SUMMARY:

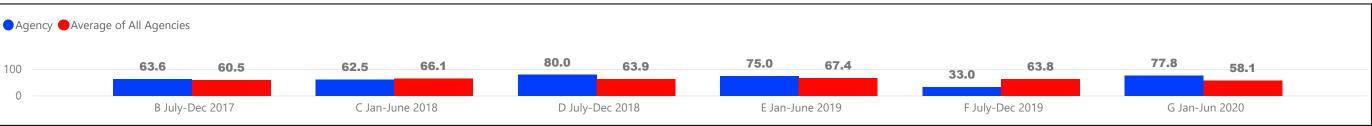




AVERAGE LENGTH OF STAY SUMMARY: Client satisfaction with the services that were received are measured with a 15-question survey with each question rated with a score of 0-4 with 4 being that the client strongly agrees with the statement.

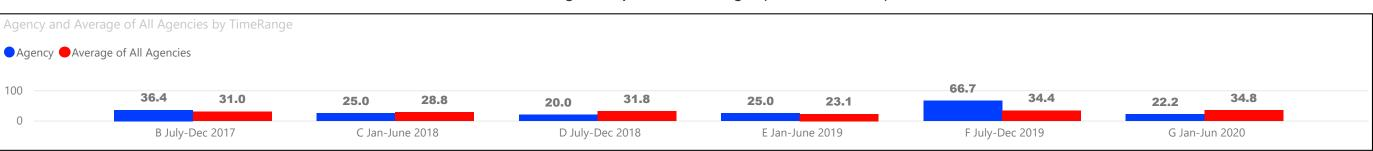
Actual Census/Licensed Capacity (%)





PERCENT OF PLANNED DISCHARGES SUMMARY: Planned Discharges are those in which the client exited the program through mutual agreement after treatment goals were met or partially met.

Percentage of Unplanned Discharges (Behavior Related)



UNPLANNED DISCHARGES BEHAVIOR RELATED SUMMARY: Unplanned discharges, Behavior Related occur when the client has not completed treatment due to running away, needing more intensive services, or incarceration.



UNPLANNED DISCHARGES NOT BEHAVIOR RELATED SUMMARY: Unplanned discharges, Not Behavior Related occur when the client has not completed treatment due to reasons unrelated to his or her behavior, such as the placement was terminated by the parent, guardian, or client, funding source terminated, etc.