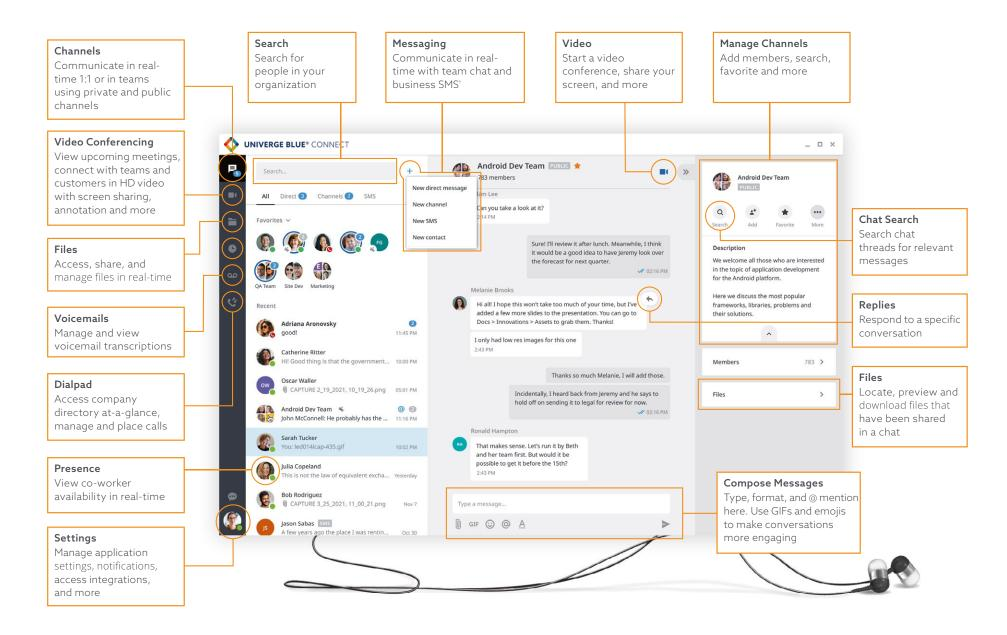




# UNIVERGE BLUE CONNECT QUICK START GUIDE

# NEW TO CONNECT? READ THIS GUIDE TO LEARN THE BASICS



# **INSTALLATION**

UNIVERGE BLUE CONNECT makes it easier than ever for you to work from wherever. For the best experience, download the desktop and mobile applications.









Scan the QR code or download from the iOS or Android Store

# **SIGN IN**

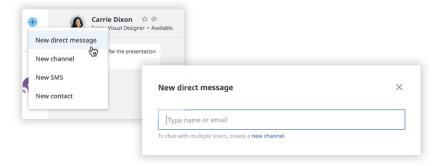
Log in to the desktop and mobile applications using your work email address and CONNECT password.



#### **TEAM CHAT**

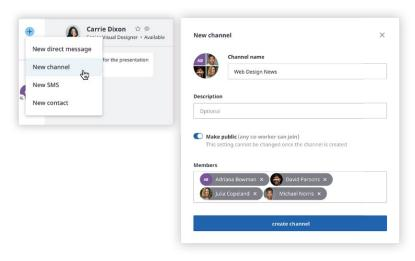
#### Start a chat

Connect with co-workers in real-time. Select to \(\daggeredge \)...create a new direct message. A direct message is a chat with a single person. Type the name or email of the individual, write your message, select \(\bigset\)



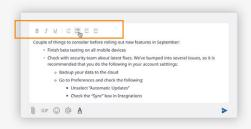
#### Create a new channel

A channel is a group discussion — this can be dedicated to a department, specifific project, etc. Type in Channel name, add a description, choose if you want the channel to be public or private, and add members.



#### Format your messages

Use the rich text editor to organize and format messages.





#### Use @ mentions

To get someone's attention in a channel, select @, then type their name or select them from a list that appears. You can @ mention multiple people at once.

# Add emojis and GIFs to chat

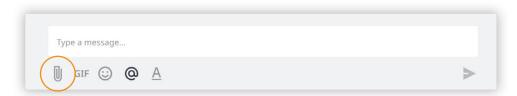
Have fun with co-workers by adding emojis and GIFs to chats. Select the for emojis or GIF to add a GIF.



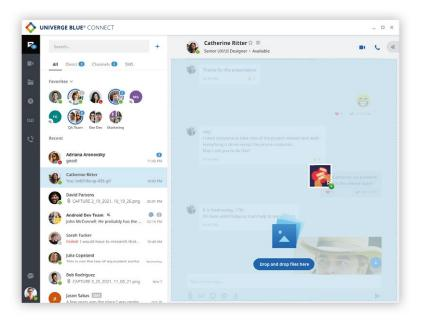
## **TEAM CHAT**

#### Easily share files to collaborate with colleagues in real-time

From a direct chat or channel, select [] to upload an attachment into your message.

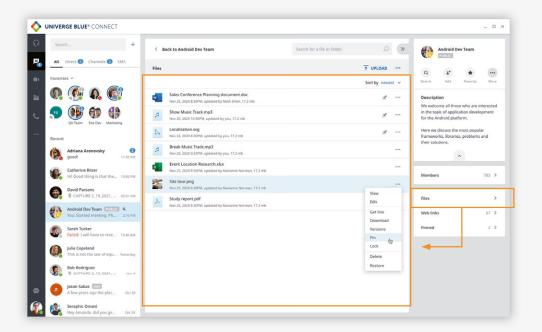


Drag and drop documents from your desktop directly into any message.



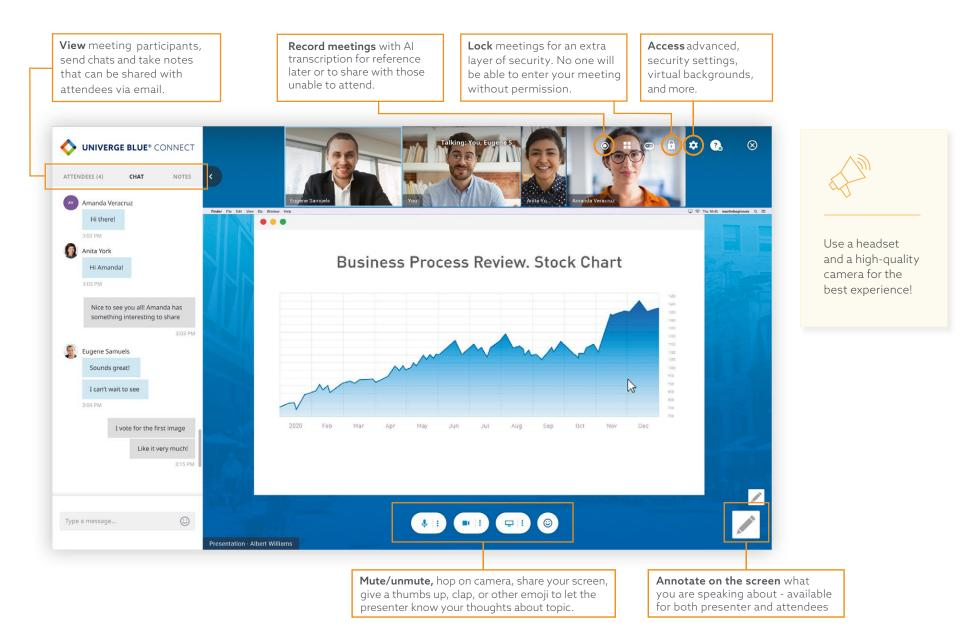
#### Filter files

Use the Files fifilter to locate, preview and download files that have been shared in a chat.



# **VIDEO CONFERENCING**

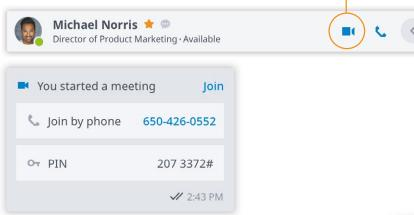
# MEET FACE-TO-FACE IN HD VIDEO WITH ANYONE, FROM ANYWHERE



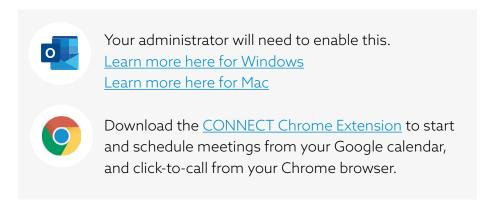
#### VIDEO CONFERENCING

# MEET FACE-TO-FACE IN HD VIDEO WITH ANYONE, FROM ANYWHERE.

# **Start a video conference**From a direct conversation or channel, select



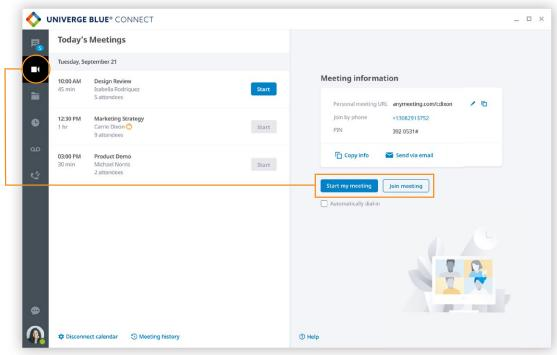
Integrate your Outlook® or Google® calendar so you can easily start and schedule meetings directly from your work calendar.



## From the meeting tab, you can:

Select "Start my meeting" or join a meeting





## **FILE SHARING\***

For a better collaboration experience, use UNIVERGE BLUE SHARE to access, manage, store and share files safely and securely with anyone inside or outside your organization.

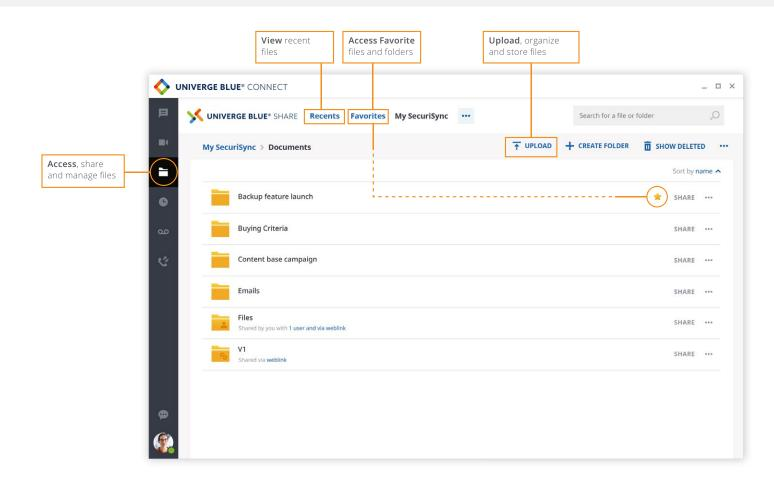






Scan the QR code or download from the iOS or Android Store.

\*Available for UNIVERGE BLUE CONNECT PRO and PRO PLUS licenses only.



#### **CALLING**

#### Place, receive and manage calls in two ways

- Softphone\* mode: Use computer speakers and microphone for calls (can use Bluetooth headset or headphones)
- > Call Controller mode: Use hardware (desk phone) for calls



#### Calling features vary based on calling mode

FEATURE/ APP MODE	PLACE A CALL	RECEIVE A CALL	3-WAY CALLING	MUTE/ UNMUTE	HOLD	DTMF	CALL FLIP	CALL PARK	TRANSFER	END CALL
Call Controller	•	Desk Phone	•	Desk Phone	Desk Phone	Desk Phone	•	•	•	•
Softphone	•	•	•	•	•	•	•	•	•	•

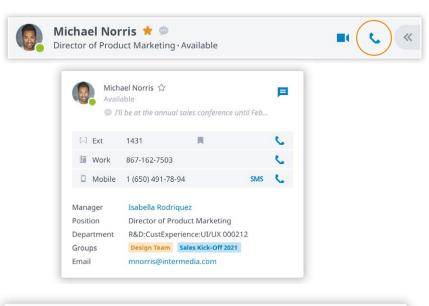
#### Place calls and view contacts

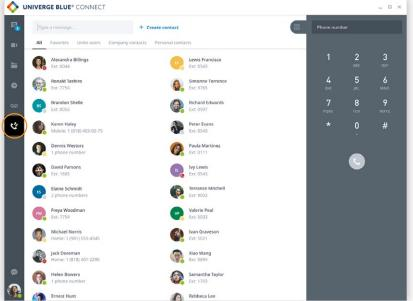
Place calls to internal and external contacts, search and view company contacts at-a-glance, and switch between pre-defined filters to manage calls.



#### Place calls from chat

Select to call someone from a 1:1 chat or from a contact card



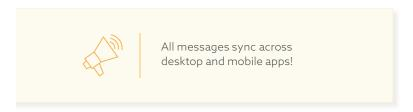


<sup>\*</sup> Softphone is only available in Bridge.

#### **MOBILE APP**

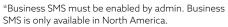
#### Take your work with you, wherever you go

Call, chat, meet and collaborate from your mobile device with the UNIVERGE BLUE CONNECT mobile application.



#### Contact sync

Sync contacts from your personal device to your CONNECT desktop and mobile applications.



<sup>\*\*</sup>Users will need to download UNIVERGE BLUE MEET mobile app.



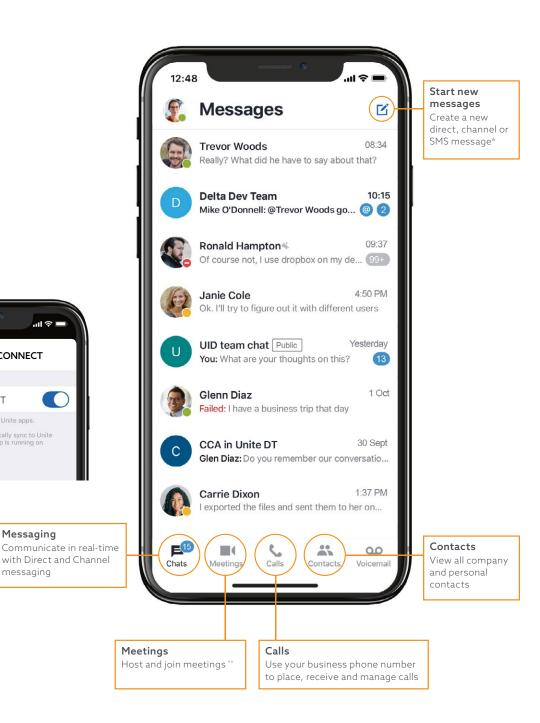
Messaging

messaging

with Direct and Channel



Download Mobile App



## **NEXT STEPS**

#### Want to learn more?

Join our monthly live training session:





**UNIVERGE BLUE CONNECT** 



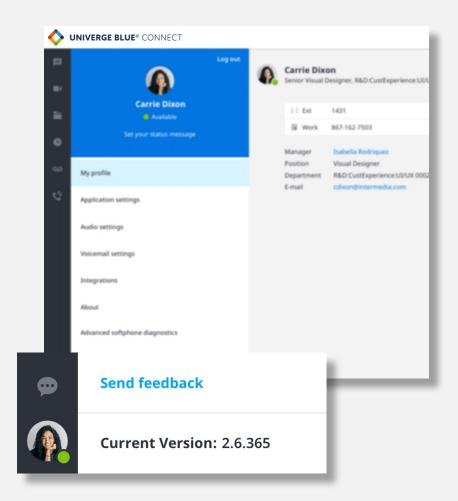
# LIVE TRAINING SESSION

HOSTED THE FIRST TUESDAY OF THE MONTH AT 1 P.M. CT

**REGISTER TODAY!** 

#### Send us your feedback:

Are you enjoying UNIVERGE BLUE CONNECT? Is there room for improvement? Let us know!







**SMB & ENTERPRISE COMMS WORLDWIDE** 



# **TOP 100**

**GLOBAL INNOVATORS** (THOMSON REUTERS)



**75 MILLION GLOBAL USERS** 





**LEADER IN BIOMETRICS** 

# **RECOGNIZED AS A LEADER**

BY FROST & SULLIVAN IN ENTERPRISE COMMUNICATIONS **TRANSFORMATION** 





**COUNTRIES** 



107,000 **TEAM MEMBERS** WORLDWIDE



About NEC Corporation - NEC Corporation is a leader in the integration of IT and network technologies that benefit businesses and people around the world. By providing a combination of products and solutions that cross utilize the company's experience and global resources. NEC's advanced technologies meet the complex and ever-changing needs of its customers. NEC brings more than 120 years of expertise in technological innovation to empower people, businesses and society.

NEC is a registered trademark of NEC Corporation. All Rights Reserved. Other product or service marks mentioned herein are the trademarks of their respective owners. Models may vary for each country, and due to continuous improvements this specification is subject to change without notice.



© Copyright 2022. All Rights Reserved.

For further information please contact NEC Corporation of America or: