

24663 Monroe Ave Suite B101 Murrieta, CA 92562





REALTOR® | DRE# 01339816 chris@inlandempiresold.com

ANDREA MURRAY REALTOR® | DRE# 01474696 drea@inlandempiresold.com

951.487.7007 www.inlandempiresold.com

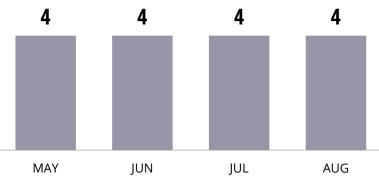
Connect with us on: () ()



Published by REAL Marketing (RM) | www.REALMarketing4You.com | 858.952.4280 | © 2022

GREER RANCH REAL ESTATE REVIEW **FOUR MONTH**

HOMES SOLD IN THE LAST 4 MONTHS



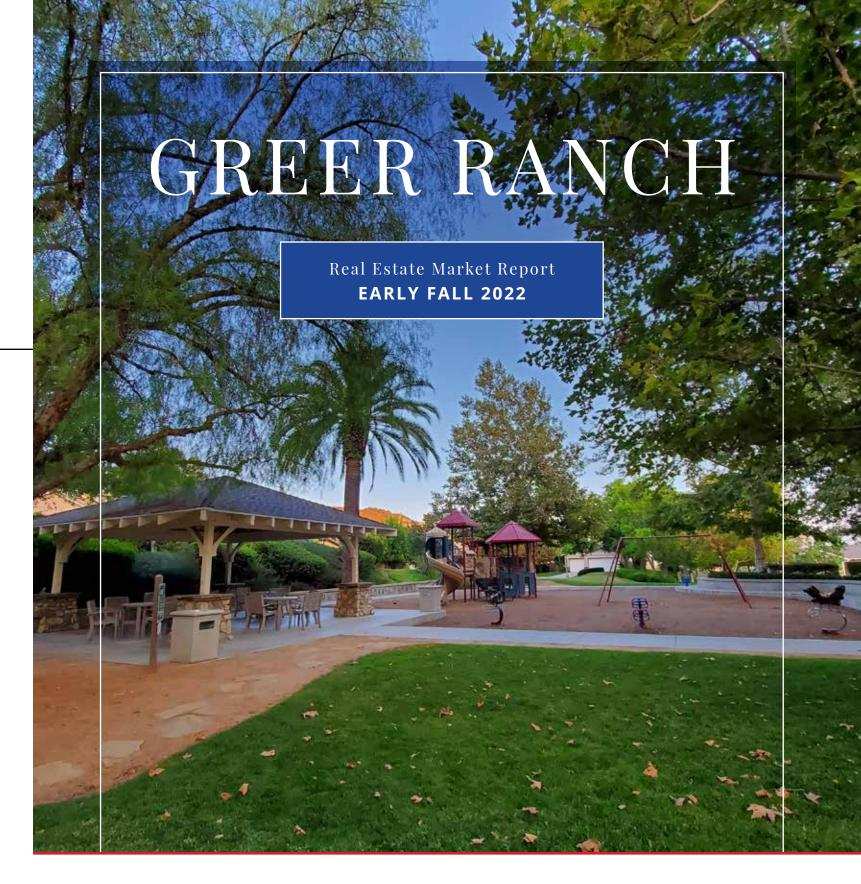
16 **TOTAL HOMES SOLD**

	DAYS ON MARKET	TOTAL SOLD PRICE	SALES PRICE/ LIST PRICE		
LOW	5	\$725,000	94.3%		
AVERAGE	25	\$904,000	100.1%		
HIGH	63	\$1,340,000	108.9%		

Dear Future Friends and Neighbors,

These statistics represent the current market trends in your community. For an in-depth analysis on how these trends affect your home's value, call us today at **951.487.7007** for a free consultation.

Data based on listings from CRISNet MLS from May 1st to August 31st, 2022. Information deemed accurate but not guaranteed.



Prepared Especially for **FUTURE FRIENDS AND NEIGHBORS**

Presented by **CHRIS AND ANDREA MURRAY** Your Greer Ranch Real Estate Specialists





CHRIS MURRAY REALTOR® | DRE# 01339816 chris@inlandempiresold.com

ANDREA MURRAY REALTOR® | DRE# 01474696 drea@inlandempiresold.com

951.487.7007 www.inlandempiresold.com



Connect with us on: **y** (f) (0)



Dear Future Friends and Neighbors,

Receive the most accurate assessment of your home's value, provided to you as a complimentary service by The Murray Team, your Greer Ranch real estate specialists. You will not be contacted with any other solicitation.



www.inlandempiresold.com

If you want to know what your home would sell for in today's market, contact us today at **951.487.7007**.

GREER RANCH

REAL ESTATE MARKET REPORT

HOMES

Beds Range: 4 - 5

Baths Range: 2.0 - 3.0 **CURRENTLY** Est. Sq. Ft. Range*: **2,700 - 3,400**

AVAILABLE Price Range: **\$724,999 - \$989,000**

HOMES

Beds Range: 3 - 5 Baths Range: 2.0 - 3.0

CURRENTLY PENDING

Est. Sq. Ft. Range*: **2,200 - 3,900**

Price Range: **\$522,000 - \$1,039,000**

HOMES RECENTLY SOLD

STATUS	ADDRESS	BEDS	BATHS	EST. SQ. FT.	LIST PRICE	SOLD PRICE	SOLD DATE
Sold	35645 Cherry Bark Way	4	3.0	3,104	\$749,998	\$740,000	08/31/22
Sold	26688 Chamomile Street	5	4 .1	5,225	\$1,395,000	\$1,340,000	08/26/22
Sold	27079 Tube Rose Street	4	3.0	2,952	\$768,800	\$725,000	08/08/22
Sold	26441 Horsetail Street	5	3.0	3,410	\$1,100,000	\$1,090,000	08/04/22
Sold	26804 Desert Locus Street	5	4 .1	3,863	\$879,999	\$870,000	07/25/22
Sold	27365 Bottle Brush Way	5	3.0	3,948	\$965,000	\$960,000	07/15/22
Sold	26910 Lemon Grass Way	5	3.0	3,646	\$974,999	\$1,035,000	07/07/22
Sold	27557 Bottle Brush Way	4	3.0	2,945	\$769,900	\$759,000	07/05/22
Sold	35607 Peppermint Place	3	3.0	2,740	\$785,000	\$800,000	06/24/22
Sold	26743 Chamomile Street	5	4 .1	4,311	\$949,000	\$970,000	06/22/22
Sold	35495 Iceplant Lane	5	4 .1	3,806	\$1,125,000	\$1,225,000	06/10/22
Sold	26273 Horsetail Street	5	3.0	3,590	\$930,000	\$910,000	06/06/22
Sold	26631 Chamomile Street	4	3.0	2,859	\$769,000	\$760,000	05/27/22
Sold	26575 Chamomile Street	4	3.0	2,859	\$750,000	\$745,000	05/20/22
Sold	27696 Elderberry Street	4	2 .1	2,809	\$750,000	\$760,000	05/19/22

The Murray Team and RE/MAX Empire Properties are not in any way affiliated with Greer Ranch Home Owners Association, nor is this in any way an official advertisement or publication of Greer Ranch. © 2022 All rights reserved. This representation is based on sales and data reported by multiple brokers/agents to the CRISNet MLS between May 19th and September 14th, 2022. Listings and sales may not be those of RE/MAX Empire Properties. The CRISNet MLS does not guarantee the accuracy of this data, which may not reflect all the real estate activity in the area. E&OE covered. This market report is not intended to solicit properties already listed for sale nor intended to cause a breach of an existing agency relationship. *Estimated square feet rounded down to nearest hundred.



\$869,543 15

HOMES

RECENTLY SOLD

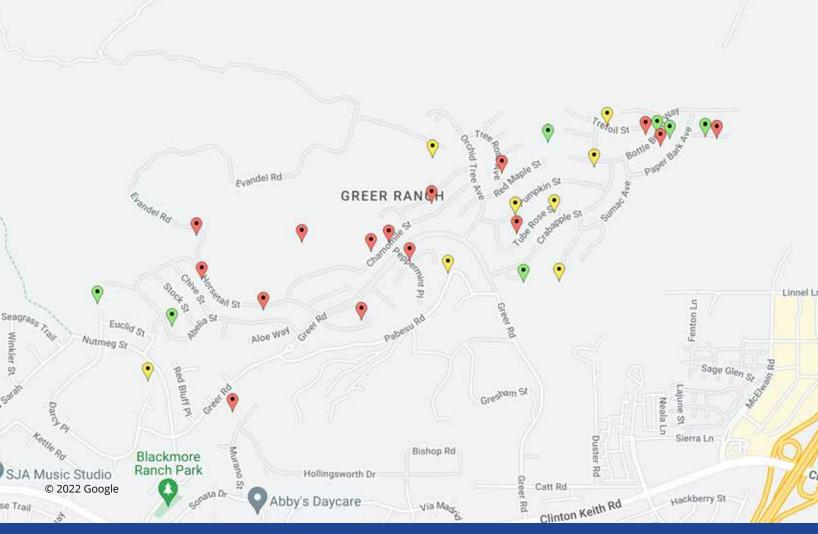
AVERAGE ACTIVE LIST PRICE

AVERAGE DAYS ON MARKET (SOLDS)

\$912,600

• ACTIVE • PENDING • SOLD

AVERAGE SOLD PRICE



This map is a visual representation of the data on the opposing page. The data and corresponding location pins are deemed to be accurate but not guaranteed. Some location pins may not be visible and/or updated with the latest location data.