



CHRIS MURRAY REALTOR[®] | DRE# 01339816 chris@inlandempiresold.com

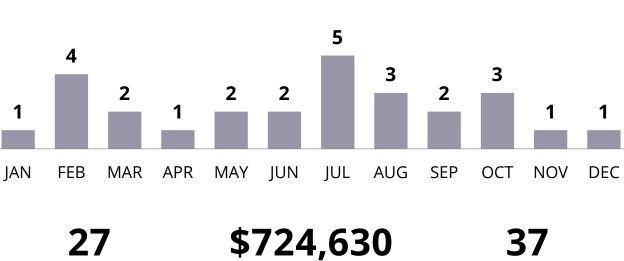
ANDREA MURRAY REALTOR® | DRE# 01474696 drea@inlandempiresold.com

951.487.7007 www.inlandempiresold.com

Connect with us on: 文 🚹 💿

MURRIETA MESA

REAL ESTATE REVIEW 2023 FULL YEAR



HOMES SOLD PER MONTH

TOTAL **HOMES SOLD** +0 FROM 2022

AVERAGE SOLD PRICE +5.7% FROM 2022 37

24663 Monroe Ave Suite

REMAX

B101 Murrieta, CA 92562

RE/MAX EMPIRE PROPERTIES

Published by REAL Marketing (RM) | www.REALMarketing4You.com | 858.952.4280 | © 2024

PRESORTED STANDARD US POSTAGE PAID REAL MARKETING

DAYS ON MARKET +1 FROM 2022

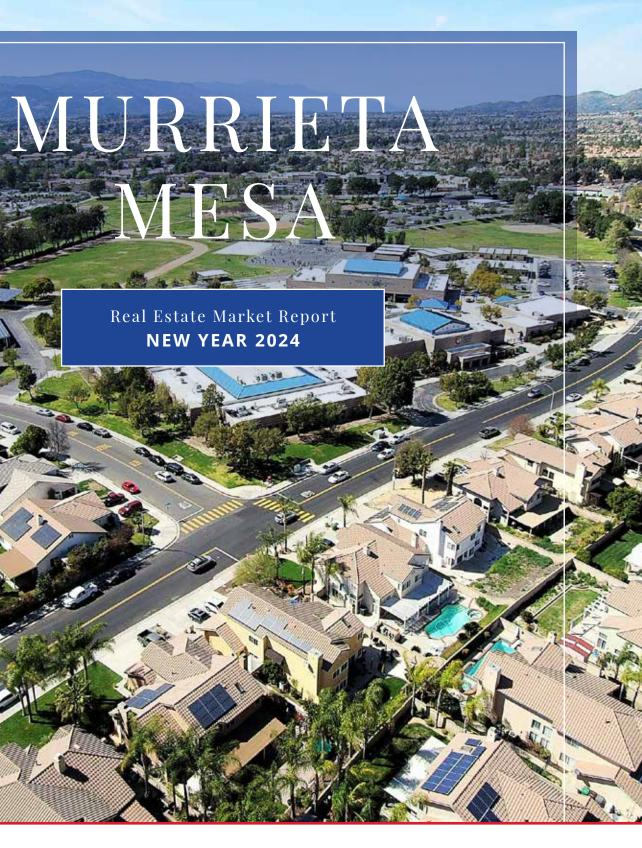
AVERAGE

Presented by **CHRIS AND ANDREA MURRAY** Your Murrieta Mesa Real Estate Specialists

Dear Future Friends and Neighbors,

These statistics represent the current market trends in your community. For an in-depth analysis on how these trends affect your home's value, call us today at **951.487.7007** for a free consultation.

Data based on listings from CRMLS from January 1st, 2022 to December 31st, 2023. Information deemed accurate but not guaranteed.



Prepared Especially for **FUTURE FRIENDS AND NEIGHBORS**









If you want to know what your home would sell for in today's market, contact us today at **951.487.7007**.

CHRIS MURRAY

MURRIETA MESA

REAL ESTATE MARKET REPORT

1	Beds Range: 5	5	Beds Range: 4 - 5
HOME	Baths Range: 3.0	HOMES	Baths Range: 2.0 - 3.0
CURRENTLY	Est. Sq. Ft. Range*: 2,900	CURRENTLY	Est. Sq. Ft. Range*: 1,700 - 3,200
AVAILABLE	Price Range: \$1,060,000	PENDING	Price Range: \$439,900 - \$849,900

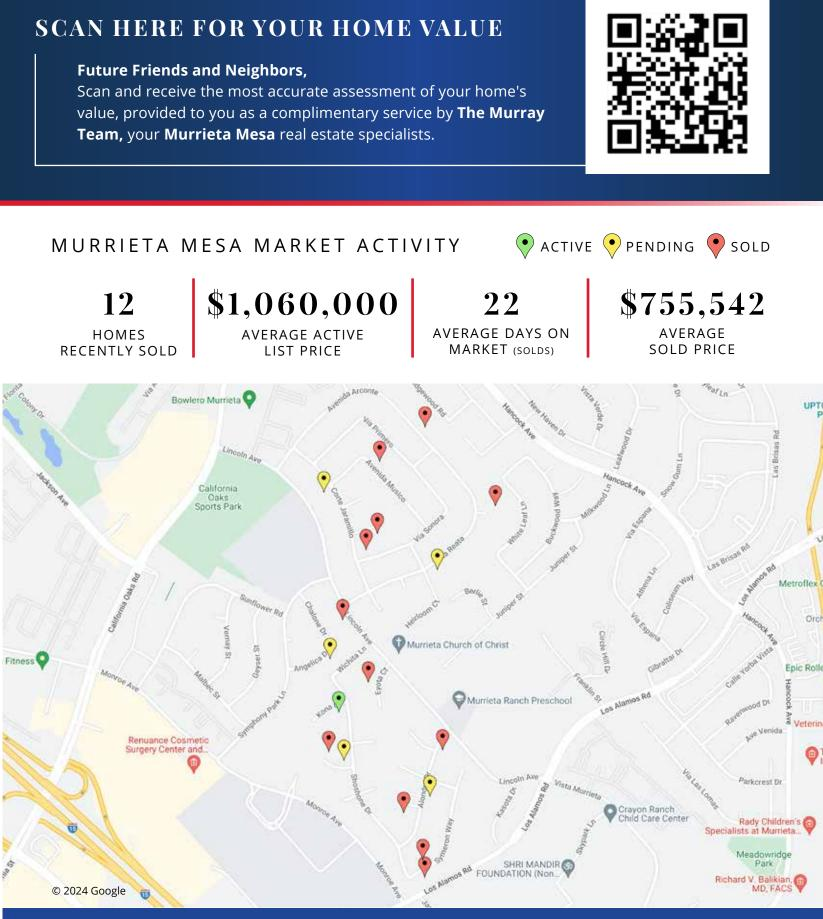
HOMES RECENTLY SOLD

STATUS	ADDRESS	BEDS	BATHS	EST. SQ. FT.	LIST PRICE	SOLD PRICE	SOLD DATE
Sold	40723 Symeron Way	4	2 .1	1,997	\$715,000	\$705,000	12/01/23
Sold	24665 Lincoln Avenue	4	2.0	2,795	\$779,000	\$770,000	11/24/23
Sold	40734 Symeron Way	5	3.0	2,550	\$716,000	\$736,000	10/27/23
Sold	40355 Via Sonoro	4	2 .1	2,754	\$690,000	\$690,000	10/10/23
Sold	40554 Alondra Drive	4	2 .1	1,997	\$625,000	\$632,500	10/06/23
Sold	40717 Locata Court	5	3 .0	2,959	\$765,000	\$785,000	09/28/23
Sold	24694 Corte Gambino	5	3.0	2,745	\$790,000	\$825,000	09/27/23
Sold	24578 Avenida Musico	3	2.0	1,857	\$589,900	\$607,000	08/22/23
Sold	40348 Corte Martinez	5	3.0	2,882	\$699,888	\$725,000	08/07/23
Sold	24919 Regis Court	4	2 .1	1,997	\$725,000	\$716,000	08/03/23
Sold	24538 Avenida Arconte	4	3 .0	2,817	\$650,000	\$675,000	07/28/23
Sold	40571 Eyota Court	5	3.0	3,259	\$1,069,500	\$1,200,000	07/28/23

The Murray Team and RE/MAX Empire Properties are not in any way affiliated with Murrieta Mesa Home Owners Association, nor is this in any way an official advertisement or publication of Murrieta Mesa. © 2024 All rights reserved. This representation is based on sales and data reported by multiple brokers/agents to the CRMLS between July 28th, 2023 and January 18th, 2024. Listings and sales may not be those of RE/MAX Empire Properties. The CRMLS does not guarantee the accuracy of this data, which may not reflect all the real estate activity in the area. E&OE covered. This market report is not intended to solicit properties already listed for sale nor intended to cause a breach of an existing agency relationship. *Estimated square feet rounded down to nearest hundred.

12 HOMES

LIST PRICE



This map is a visual representation of the data on the opposing page. The data and corresponding location pins are deemed to be accurate but not guaranteed. Some location pins may not be visible and/or updated with the latest location data.