Going,



Going,

Personal Music and the Digital Age

Using Digital Devices for Music Playback

You may have CD's already but there is more.





Though often attributed incorrectly to Shakespeare, the quote, "Musick has charms to soothe a savage breast," is the first line spoken by Almeria in Act I, Scene 1 of The Mourning Bride" a play by William Congreve in 1697. The statement itself is quite correct. Music soothes.

First introduced to each of us in the womb as the drumbeat of the mother's heart, it becomes the beginning of our love for it and for the reassuring, soothing or stirring effect on us. Early man beat sticks against larger sticks, then matured into beating drums, blowing into hollow sticks, which the Australian aborigine descendants still do. This eventually migrated into wind, string and other instruments. We take music for granted today, and its effect is still stimulating or relaxing, sometimes even hypnotic. It can soothe after a disturbing event, or with directed drumbeats, it can stimulate us, even lead us into battle. I choose the former use. Personal note: Not so sure about rap.

Music has been used for both. I have always used music to relax and comfort me, used it to destress and even had it used on me by an enemy as an adjunct to radio propaganda during my combat tour in Korea, notably by the then infamous Seoul City Sue of North Korea, a former American Methodist missionary, (Anna Wallis Suh)' Note1. Radio Pyongyang would play popular and classical music then Sue would talk, trying to create dissent among the GIs, Note 2. Many GIs had radios when off the line and

would listen to Radio Pyongyang for the comforting American music whenever their situation allowed.



On one R&R to Japan I purchased and brought back a Grundig Majestic radio to plug in to rudimentary electric line in my tent. I and my tent mates loved the music and laughed at the comic propaganda.

Between music selections on Radio Pyongyang, Seoul City Sue propagandized that combatants wives' cheated on them while they were fighting the war, and often mentioned the names of fighting men specifying their recent activity in combat and then make threats of reprisal. The men that heard these threats just laughed it off. It was a compliment rather than a scare in their role in the war.



Radio: Seoul City Sue

Monday, Aug. 21, 1950

Subscriber content preview. Subscribe now or Log-In

+ Share

In a command post above the Naktong River one night last week, infantrymen of the U.S. 1st Cavalry Division fiddled with a radio. They picked up a North Korean station and got the brassy blare of a Sousa march. It was followed by the honeyed words (in English) of a woman announcer, urging the boys to "go back home to your corner drugstores" and boasting of fantastic North Korean successes ("already there are 6,000 U.S. dead").

"Seoul City Sue," successor to Axis Sally and Tokyo Rose,* was on the air.

Sue pronounces her r's better than most East Asians, but her voice, unlike...

Several GIs and I were listening to Radio Pyongyang once when my full name and my most recent actions and those of a buddy were mentioned by Sue in a threat of reprisal, so I knew we and the others named were having a damaging effect on the enemy. That was music of a different sort to my ears.

Access to music, due to musicians having to be paid or owned, was once limited to the wealthy for their enjoyment, or by the rulers/leaders for drum corps or bands to lead men to war or for parades to entertain and placate the populace. Today, we have personal access to paid public events, or from playback devices or radios. First the 78 RPM vinyl records and phonographs came along, then tape recorders with the Sony Walkman type portable players, an analog approach. Then music CDs and players came along, a more durable medium. Presently we have digital devices like the Apple IPods, IPads, and of course computers as sources of recorded music. With some manipulation, even Android tablets can become music players.





The plan today is to demonstrate some of the methods for moving music from CDs to the computer and using the computer to move it to portable devices. The methods work for all versions of Windows from Windows 95 through Windows 10, although the latest versions work best.

Why use the computer?

For storage, archiving playing the music, and especially for installing on compatible small portable devices and nowadays for archival storage on "The Cloud" (Dropbox, One Drive,

etc.)

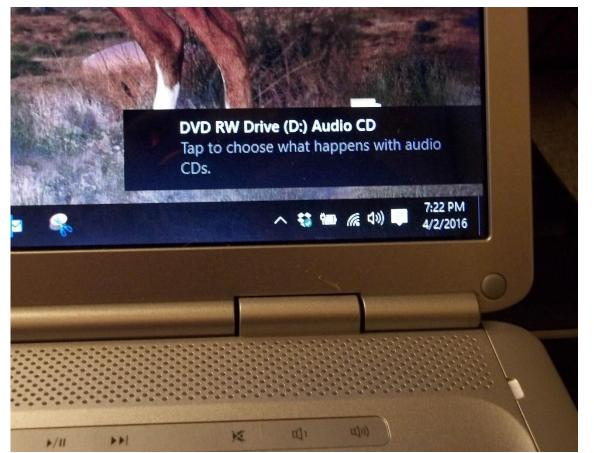
Portable digital devices include: The Apple IPod, IPad, and IPhone. Some non-Apple devices may be used as well.



We can take the music selections we have on non-Apple devices such as CDs and save them to the computer with the default Windows app or ITunes. Music once on the computer can be copied to all your devices, notebook, IPod, IPad, IPhone for free. One caveat. If the computer crashes, and you lose all the music stored on the hard drive, it can not be easily moved back to the computer from Apple devices. However there is software available that will accomplish that. One link can be found at Note 4. Music quality is determined by the user when copying from CDs. Better quality uses more disk space but the default quality when copying using Windows or ITunes is excellent.

There are 2 ways to put music from a CD onto your computer system. The first is the Windows native installation

- if the computer does not
- have ITunes.
- When a CD is inserted
- this is what you see on The desktop:



DVD RWDrive (D:) Audio CD

Choose what to do with audio CDs.



Play audio CD Windows Media Player



Import photos and videos Dropbox

Take no action

Click on it, and it gives you this choice in Windows. **Choose Play** Audio CD.

🔯 Windows Media Player

Welcome to Windows Media Player

Choose the initial settings for Windows Media Player. You can change these settings in the Player later.

Recommended settings

Make Windows Media Player the default program for playing media, automatically download usage rights and media information to update your media files, and send usage data from the Player to Microsoft.

×

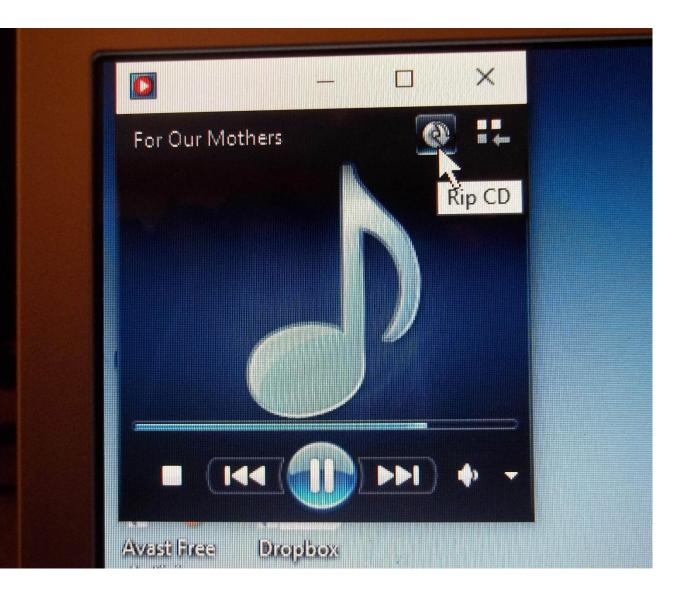
Custom settings

Customize privacy, playback, and online store settings.

Usage data will be sent to Microsoft if you use recommended settings, but the information will not be used to identify or contact you.

To learn more about Recommended settings, read the Privacy Statement online.

If this is the firs time you tried to load a **CD** or other music device, you will likely be welcomed by Media **Player. Choose theecommended Setting,** The next window then shows up, as it starts to play the CD, and gives some choices for play. It also displays the CD title. The upper icon offers you the opportunity to "Rip" the CD.



Ripping converts and stores contents as WMA files.

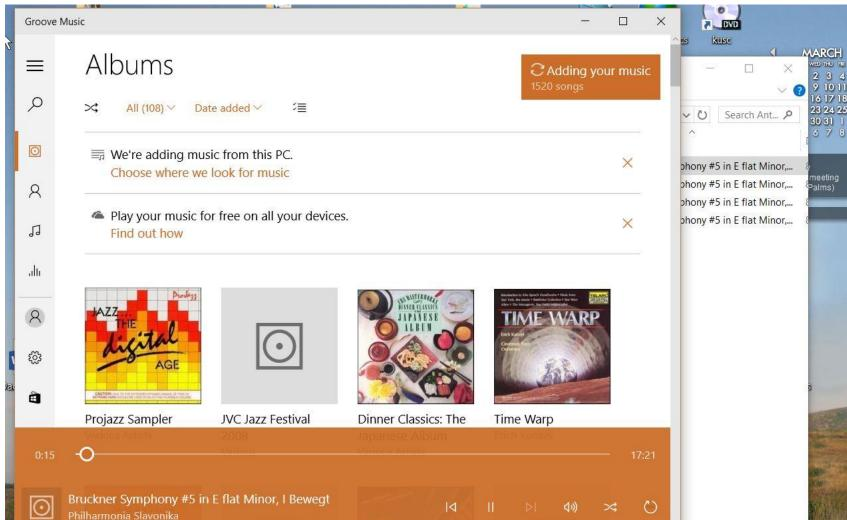
This window appears next, displaying the selections it is recording from the CD. The little boxes to the left of each selection are checked by default.

Uncheck those you don't wish to record.

Vindows Media Player												
Vindows Micala Player												
For Our Moth	ners (D:)											
Organize 🔻 Stream 🔻	Create playlist	 O Stop rip 	Rip s	ettings	.		•= +					
	Album	· · · ·		#	Title	Length	Rip status					
Fred Wassermann	Audio CD (D:) -											
Playlists	Audio CD (D.)	For Our Mothers		1	Oy Mame, Bin Ikh Farlibt	2:18	Ripped to libra					
✓ ↓ Music		Second Ave. Klezm.	🗊	2	Khava	1:50	Ripped to libra					
Artist		Unknown genre		3	Boogich Bulgar	2:33	Ripped to libra					
💿 Album		Unknown Year		4	Los Bilbilicos	5:31	Ripped to libra					
6 Genre		2222222		5	La Comida La Manana	2:40	Ripped to libra					
Videos				6	Freylakh #10	3:02	Ripped to libra					
Pictures				7	Hora	5:10	Ripped to libra					
 For Our Mothers (D:) 				8	Tif Vi Di Nakht	4:19	Ripped to libra					
				9	Broyges Tantz	6:33	Ripped to libra					
Other Libraries			-	10	Nigun #19	3:07	Ripping (80%)					
			1	11	Grine Kuzine	1:49	Pending					

 Playlists Music Artist Album Genre Videos 	um Idio CD (D:) For Our Mothers Second Ave. Kles Unknown genre Unknown Year	zm 📄	1 2 3	Title Oy Mame, Bin Ikh Farlibt Khava	Length 2:18 1:50		Contributing artist Second Ave. Klezmer En	Composer
 Playlists Music Artist Album Genre Videos 	For Our Mothers Second Ave. Kles Unknown genre Unknown Year	zm 📄	2 3	Khava				
 Music Artist Album Genre Videos 	Second Ave. Kles Unknown genre Unknown Year	zm 📄	2 3	Khava				
 Artist Album Genre Videos 	Unknown genre Unknown Year		3	Khava	1:50	Ripped to libra		
 Album Genre Videos 	Unknown Year					in predice meruin	Second Ave. Klezmer En	
© Genre ፼ Videos				Boogich Bulgar	2:33	Ripped to libra	Second Ave. Klezmer En	
Videos			4	Los Bilbilicos	5:31	Ripped to libra	Second Ave. Klezmer En	
			5	La Comida La Manana	2:40	Ripped to libra	Second Ave. Klezmer En	
			6	Freylakh #10	3:02	Ripped to libra	Second Ave. Klezmer En	
Pictures			7	Hora	5:10	Ripped to libra	Second Ave. Klezmer En	
 For Our Mothers (D:) 			8	Tif Vi Di Nakht	4:19	Ripped to libra	Second Ave. Klezmer En	
-			9	Broyges Tantz	6:33	Ripped to libra	Second Ave. Klezmer En	
Other Libraries		1	10	Nigun #19	3:07	Ripping (80%)	Second Ave. Klezmer En	
		V	11	Grine Kuzine	1:49	Pending	Second Ave. Klezmer En	
		~	12	Yos'l, Yos'l	2:52	Pending	Second Ave. Klezmer En	
		1	13	Of Love and Loss II	4:49	Pending	Second Ave. Klezmer En	
		1	14	Romanian Hora and Bul	4:56	Pending	Second Ave. Klezmer En	
		1	15	Hopkele	2:39	Pending	Second Ave. Klezmer En	
		v	16	Ikh Zing	3:35	Pending	Second Ave. Klezmer En	

As you load a CD to save, a window may show while playing. Here Windows 10 is cataloguing your music to help in future searches for a piece of music and may show some saved CD



liners from earlier installed music if those CDs had the image data along with the music. Some listener controls are user available on it.

The conversion to WMA of each selection is shown as it occurs as seen by a moving green bar. While the music selections are being played at a normal rate they are converted and saved at a faster rate by a factor of almost 10. Default quality is quite good, even though the digital files are much smaller than they were on the CD.

You can at this time also use file manager to look in the music storing directory or you may view the files as they are being ripped as in the earlier image 2 frames back.

	6	Freylakh #10	3:02	Ripped to libra	Seco
	7	Hora	5:10	Ripped to libra	Seco
	8	Tif Vi Di Nakht	4:19	Ripped to libra	Seco
	9	Broyges Tantz	6:33	Ripped to libra	Seco
V	10	Nigun #19	3:07	Ripping (80%)	Seco
V	11	Grine Kuzine	1:49	Pending	Seco
1	12	Yos'l, Yos'l	2:52	Pending	Seco
V	13	Of Love and Loss II	4:49	Pending	Sec

Drive Tools Phraed (C:)

Manage

File Home

Share View

→ ✓ ↑ L→ This PC → Phraed (C:)

		Name	Date modified	Туре
🖈 Quick access		Hame	Datemounica	type
E Desktop	A	a508d0032b6e641620075a384d6f	10/4/2015 4:17 PM	File folder
🕹 Downloads	*	📙 boot	7/19/2015 12:37 PM	File folder
Documents	A	📙 dell	7/19/2015 10:19 AM	File folder
	*	📙 inetpub	9/16/2015 10:37 PM	File folder
Pictures	Ħ	📙 Intel	7/19/2015 10:19 AM	File folder
Le Muique		MSOCache	7/17/2015 8:19 PM	File folder
J Music			8/22/2015 11:04 AM	File folder
- Music		📙 PerfLogs	7/10/2015 1:28 AM	File folder
Utilities		PhSp_CS2_UE_Ret	10/10/2015 5:53 PM	File folder
		🧧 Program Files	4/2/2016 7:08 PM	File folder
🔀 Dropbox		📙 Program Files (x86)	7/18/2015 1:00 PM	File folder
🖀 OneDrive		ProgramData	3/26/2016 2:44 PM	File folder
	_	Users	3/26/2016 2:20 PM	File folder
This PC			3/20/2016 8:07 PM	File folder
Libraries		Reflect_Install.log	8/8/2015 5:51 PM	Text Document
		reflectv6.0-753-x86-0.dmp	9/29/2015 4:23 PM	DMP File
鹶 Network				

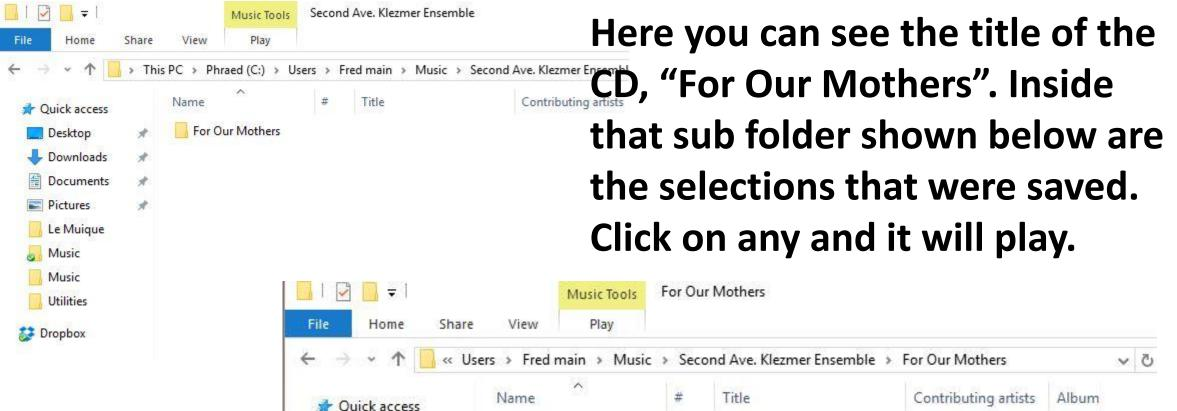
• Homegroup

The next slide shows the folder holding CD label and contents .

USERS>USERNAME>MUSIC is the place where the folders, with the titles and WMA files are stored and become visible as saved and usable with a click .

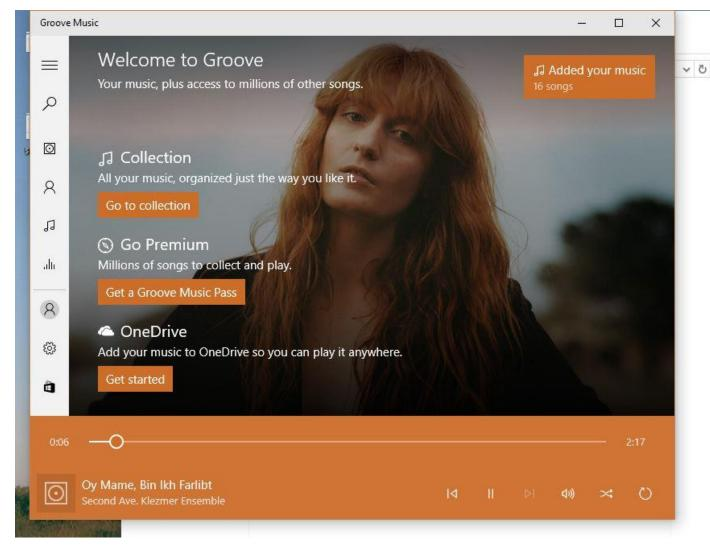
→ • ↑	> This PC > Phraed (C:) > Users > Fred mair	1
🖈 Quick access	Name	Date modified
Desktop	💉 📙 AppData	9/16/2015 9:51 PM
Downloads	* Contacts	10/4/2015 5:04 PN
Documents	Desktop	4/2/2016 7:42 PM
	Documents	3/30/2016 6:34 PN
Pictures	Downloads	3/26/2016 2:23 PM
Le Muique	😻 Dropbox	4/2/2016 7:04 PM
Music	🚖 Favorites	2/20/2016 9:31 AN
Music	🔁 Links	3/26/2016 2:37 PM
Utilities	👌 Music	4/2/2016 7:27 PM
	🤷 OneDrive	3/18/2016 2:30 PM
这 Dropbox	E Pictures	10/4/2015 5:04 PM
🕿 OneDrive	* Saved Games	10/4/2015 5:04 PM
	Searches	10/4/2015 5:04 PM
This PC	Videos	10/4/2015 5:04 PM

Libraries



		~				
Quick access		Name	#	Title	Contributing artists	Album
Desktop	*	🙆 01 Oy Mame, Bin Ik	1	Oy Mame, Bin Ikh Farlibt	Second Ave. Klez	For Ou
Downloads	*	i 02 Khava.wma	2	Khava	Second Ave. Klez	For Ou
Documents	*	🥑 03 Boogich Bulgar	3	Boogich Bulgar	Second Ave. Klez	For Ou
Pictures		04 Los Bilbilicos.wma	4	Los Bilbilicos	Second Ave. Klez	For Ou
	A	🞯 05 La Comida La M	5	La Comida La Manana	Second Ave. Klez	For Ou
Le Muique		🕑 06 Freylakh #10.wma	6	Freylakh #10	Second Ave. Klez	For Ou
Music		🙆 07 Hora.wma	7	Hora	Second Ave. Klez	For Ou
Music		🙆 08 Tif Vi Di Nakht.w	8	Tif Vi Di Nakht	Second Ave. Klez	For Ou
Utilities		🙆 09 Broyges Tantz.w	9	Broyges Tantz	Second Ave. Klez	For Ou
		🙆 10 Nigun #19.wma	10	Nigun #19	Second Ave. Klez	For Ou
Dropbox			30230	24-975777777777104704755	2010-010-010-010-010-010-010-010-010-010	2281357256

Clicking on the selection will cause Windows to open its player and built in application for playing and working with your saved music. Very smooth. Again you see the Windows 10 app displayed for control of



the WMA music file you clicked on. Other versions of Windows will have less intuitive but quite workable ones.

If you have sizable collection of music as I have, you can play any selection by clicking on the album to open it and clicking on any selection in it, but those albums may cover a lot of territory.

I I I I I I I I I I I I I I I I I I I		Music Tools Classical		
File Home Sh	100			
· • 1 📕	This PC	[℃] Win 104√(C:) > Users > Fred 64 > Mus	ic > Classical	
🍃 Dropbox	* ^	📕 Amsterdam Guitar Trio	Anton Bruckner	📕 Bach Brandenburgh
SkyDrive	*	📙 Bartok Mandarin	Bartok piano#3	📜 Beethoven- Missa Solemnis
Documents	*	Beethoven Sym #5	Beethoven Sym #7	Beethoven Symph. #3
🌗 Music	*	📕 Beethoven Symph. #6	Beethoven Violin	Berg Lyric Suite
🔚 Desktop	*	Berlioz	Bernstein Conducts Candide Disc 1	Bernstein Conducts Candide Disc 2
sicloud Photos	*	Boccherini	Bolling Suite] Brahms Piano #1
E Pictures	*	BraHMS Piano Trios	Brahms violin in D	Brahms Violin Sonatas
**		Eruch double Viol Conc	Bruch Romance Kol N	Bruch Viol G 1
Se Dropbox		Bruchs violin #1	📙 Castelnuevo Tedesco fantasia	📒 Chopin Ballads &
OneDrive		📙 Chopin Piano #1	📙 Chopin Piano #2	Copeland Clarinet Conc
This PC		Copeland Connotations	Copeland El Salon	Copeland for Theater
		📙 Copeland Quiet City	Copeland Symph #3	📕 Copeland, Appalachian Spring
Desktop		Crusell	Debussy	Debussy La Mer Arabesques
Documents		📕 Dvorak Cello Conc	Dvorak Slavonic	📜 Dvorak Symph #6
Downloads		Dvorak Symph #7	Dvorak Symph #9	Dvorak Violin 53
Music		📕 Elgar Enigma	📕 Elgar Falstaff	📕 Elgar- Piano & String Quintets
E Pictures		Elgar- The Sketches for Symphony N	Elgar Vio_Piano	🣕 Faure Masque e
📳 Videos		Faure Pelleas	FRANCK- SYMPHONY IN D MINOR	Gershwin Catfish
🐛 Win 10Z (C:)		Gershwin Piano #1	🣜 Gershwin Rhap & American	Glazounov Stenka Rasin
🥪 Win 10Z SSD ba	ackur	📕 Glazounov Symp #1	Glazounov Symp #2	Glazounov Symp #4
🥪 MUSIC (E:)		Glazounov Symph #5	Glazounov Symph #8	Glazounov Violin Conc
🥪 System Reserve	d (F:)	📙 Great organ works 1	Great Organ Works 2	J Grieg Piano in A
DVD RW Drive		📙 Grieg Piano #1	Grofe Canyon	Gustave Holst- The Planets
10505 B	R 48	📕 Haydn- Symphonies Nos. 30, 55 & 63	📕 Haydn-Water Music	Hindemith Mathis
SUBJEC (E:)		Hindemith Metamorphosis	📕 Hindemith Trauermusik	Ives- More short pieces
Vetwork		📜 Ives Symph #3	Ives- Symphony No2_ Unanswered Q	Ives-Makropulos Case
-		📕 Janacek- String Quartets Nos. 1 & 2	Jazz WMA Selections	📙 Kabalevski Cello
• Homegroup		📕 Karl Orff, Carmina Burana	📕 Khachaturian Cello A	📙 Khachaturian Piano in D
	~	Khachaturian Sonatina	Kimlicka 4 waltzes	Kodalv HarvJanos

This folder is a small part of it. It is workable, but less than ideal. This is where ITunes can do better.

This has covered the native Windows approach. Now for ITunes as a player and method of saving your music to the computer. It has a bit more pizazz, or schmaltz but is of a similar sound quality,

customizable to your taste. As in Windows the

default quality is very good. For taking music to Apple's portable devices, ITunes is an essential though free to

use program.



ITunes is the application for music storage and access. A free program, it it was created for devices, which Apple hopes you will purchase from them along with music selections also through Apple. Designed for Macs, PCs, and the Apple portable devices, it stores and plays music selections. See Note 3 for download. The application is designed to move selections from the computer to **IPods, IPads, and IPhones.**



ITunes is free for the Mac and PC, etc. iTunes - Download iTunes Now - Apple www.apple.com/itunes/download/ - Apple -Windows 7 or later; 64-bit editions of Windows 7 and Windows 8 require the iTunes 64bit installer; for more information, visit www.itunes.com/download; 400MB ...

After going to the Itunes download site, Apple requests your email address then downloads the Itunes executable, The install is a standard Windows operation with the usual familiar clicks required.

iTunes 12.3.3 for Windows (64-bit)

Send me iTunes updates, news, and special offers.

Keep me up to date with Apple news, software updates, and the latest information on products and services.

Apple Customer Privacy Policy

Email Address





iTunes

Cance,

Pie

Welcome to iTunes

iTunes is the easiest way to enjoy your favorite music, movies, TV shows, and more on your PC.

iTunes now includes Apple Music – a revolutionary music service, the all-new Beats 1 live radio station, and an exciting new way for fans to connect with their favorite artists. Become a member to play from millions of songs in the Apple Music catalog, or keep them offline for playback later.

Apple Music is joined by the iTunes Store, where you car download everything you need to be entertained. Your purchases are stored in iCloud and are available on your devices at no additional cost.

Next >

To get started installing iTunes, click Next.	
	12.3.3.

< Back

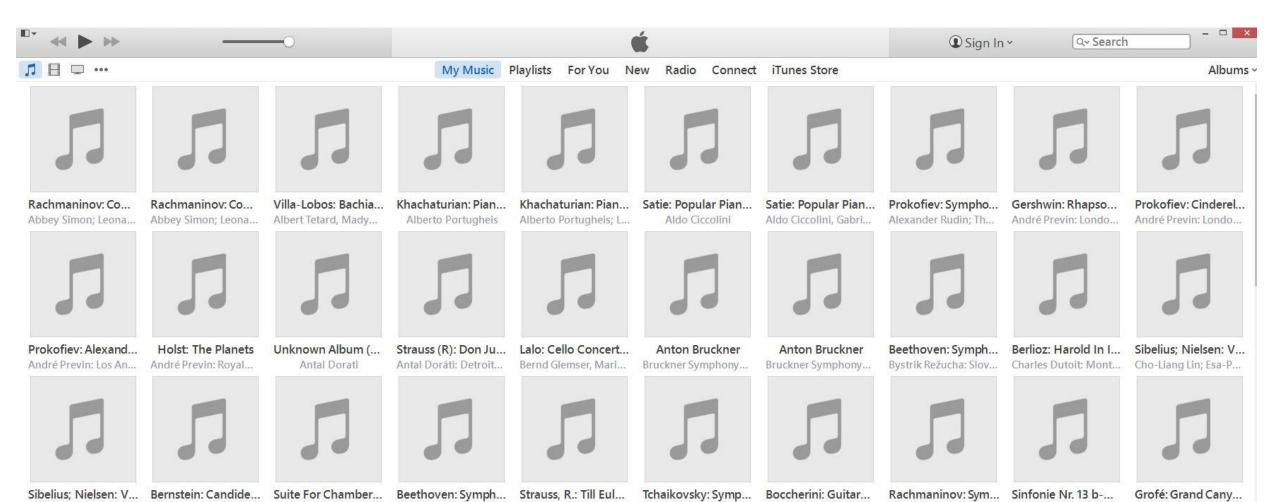
A few choices will be presented.

You will go through a typical familiar install routine.




When first installing ITunes it asks if you want to scan your computer for music already installed. If you have already loaded music onto Windows, and you so choose, it will create an ITunes directory from your existing folder. If you want more pizazz, and have the time, say no and reload each CD separately through **ITunes.** CD icons will show up in the ITunes directory when ITunes is started. Contents display when the icon is clicked, just like the Windows app.

When opening Itunes, If there were Windows installed CDs of music folders, they may appear as below in the opening ITunes window. If not, start loading CD into the computer.



There are ways to get these icons to display as the CD cover insert for the ultimate pizazz but that will not be discussed here. I had done it once but most were lost with a series of computer crashes. Looks neat but doesn't enhance the enjoyability of the music. Frankly, I just forgot how I did it.





Loading your CD into Itunes is almost identical to the way it was shown for the default Windows approach.



Again, uncheck selections you don't want

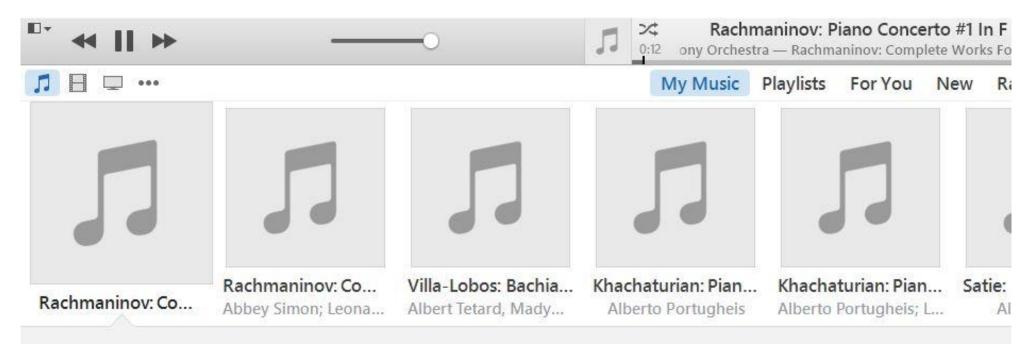
Tap, and a few obvious choices come up followed by the copying of the music along with the selections playing.

•		44 🌶	> >>	-0	8	Importing "Prel Time remaining	
Л	E		••• 0				
	J	٦	Organ Sympl		One And	Two ►≍ ▲	
^	• •	✔ Name		Time	Artist	Album	Genre
			e: SYM #1		Artist Patrice Caire	Album Organ Symphonies	1000 00 0000 0000
1 💦	5 6	Prelude	e: SYM #1 etto Sym#1	4:31		1	Classical
1 🦓		 Prelude Allegree 		4:31 6:46	Patrice Caire	Organ Symphonies	Classical Classical
1 🦹 2 3	-	 Prelude Allegree 	etto Sym#1 ezzo Sym#1	4:31 6:46 3:43	Patrice Caire Patrice Caire	Organ Symphonies Organ Symphonies	Classical Classical Classical
1 🗼 2 3 4		 Prelude Allegree Intermediate Adagic 	etto Sym#1 ezzo Sym#1	4:31 6:46 3:43 5:04	Patrice Caire Patrice Caire Patrice Caire	Organ Symphonies Organ Symphonies Organ Symphonies	Classical Classical Classical Classical
1 2 3 4 5		 Prelude Allegree Interm Adagic Marche 	etto Sym#1 ezzo Sym#1 o Sym#1	4:31 6:46 3:43 5:04 8:04	Patrice Caire Patrice Caire Patrice Caire Patrice Caire	Organ Symphonies Organ Symphonies Organ Symphonies Organ Symphonies	Classical Classical Classical Classical Classical
^ 1 ∛ 2 3 4 5 6 7		 Prelude Allegree Interm Adagic Marche 	etto Sym#1 ezzo Sym#1 o Sym#1 e Pontificale: Sym#1 ation: Sym#1	4:31 6:46 3:43 5:04 8:04 4:11	Patrice Caire Patrice Caire Patrice Caire Patrice Caire Patrice Caire	Organ Symphonies Organ Symphonies Organ Symphonies Organ Symphonies Organ Symphonies	Classical Classical Classical Classical Classical Classical



The ITunes window may now be used to replay the music you have. Your music can now be installed into another Apple portable devices by connecting it to the USB port. Other methods may be used to move your selections to non-Apple devices such as Android tablets, but not through ITunes. Note that the computer has the Itunes stored music located at: C:\USERS\(Your name)\MUSIC\ITUNES\ITUNES MEDIA\MUSIC.

Clicking on an icon you see the contents of the album. The first selection in that album will immediately start to play through your computer speakers. Clicking on another will switch to that selection. The current selection is displayed at the upper right. Other controls are available on ITunes.



Rachmaninov: Complete Works For Piano & Orchestra [Disc 1] ► ズ…

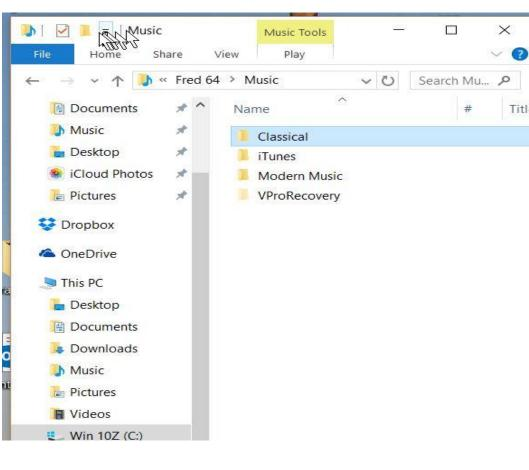
Abbey Simon; Leonard Slatkin: St. Louis Symphony Orchestra • 1990

Rachmaninov: Piano Concerto #1 In	12:40	4 Rachmaninov: Piano Concerto #4 In	. 9:22	7
2 Rachmaninov: Piano Concerto #1 In	5:42	5 Rachmaninov: Piano Concerto #4 In	. 5:33	
Rechmaninov: Piano Concerto #1 In	7.20	6 Rachmaninov: Piano Concerto #4 In	0.22	



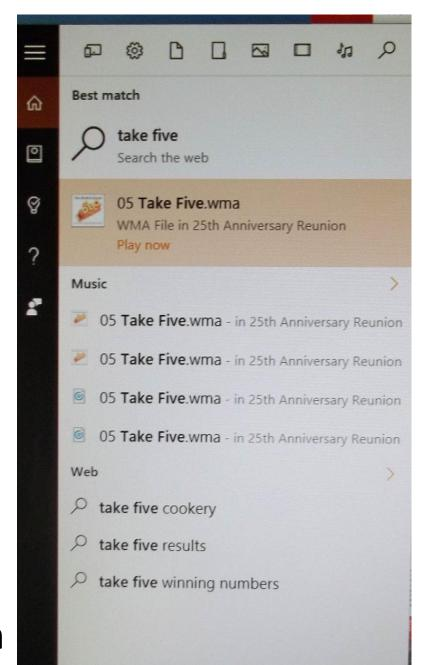
The image above shows a first version Apple IPod getting ready to Sync to the main computer's collection of ITunes music. It is almost automatic. *This old IPod still works though the battery had to be replaced a few years ago.* Assuming your music is now installed, to copy your music to an Apple device, Ipad, IPod, or IPhone, you need to: 1) connect the device to your computer USB port, and, wait for the program to ask for action. 2) Then type in SYNC on the computer. Sit back, be patient. It will take about ½ hour for a collection of music that would have taken more than two consecutive 24 hour sessions for a person to listen to.

Using Windows rather than ITunes one may be able to manually play or manually move these selections to non-**Apple devices such as Android tablets.** Not necessarily an easy task. But first you need to find them on your root directory. The saved items of music installed with the ITunes app are found at the root directory folder , C:\USERS\(Your name)\MUSIC*** as subfolders classed by type. Here you see both the Itunes music and Windows default folders in the **MUSIC directory.**



Lack of time and other reasons preclude showing how one may move or play music on Android tablets. There are too many different types with their own restrictions, but it would basically involve moving music files to the cloud then using the tablet capabilities and Android apps. I have 3 different Android tablets at my disposal and neither will handle it the same way. Some will not sync with Dropbox, etc. etc. It is possible, but beyond the scope of this presentation.

The Windows default sub folder is the location from which you can manually copy, play, or delete your music files for the Windows player. If you choose this method to play a selection from an album in the Windows root directory, rather than from ITunes, click on the album name and it opens the individual music selection. In Windows 10, entering the name of the selection will in the "ask me anything" taskbar area" brings up the menu as at the right and it plays in the Windows application not on ITunes.



Groove	Music			-		<			
≡	Albums								
Q	≫ All (246) ∨	Date added ∽							
	All done! We've Change where v	added the music from this ve look	s PC.		×				
2	Play your music Find out how	Play your music for free on all your devices.							
alu	Find Out now								
<u>م</u> ش	PHILIPS Castelington-Tedesco PEPEROVIERO NEVILLE MARRINER	\bigcirc	\bigcirc	Dachelbert Kanon Tchekosky Acreande in Array Vaya Niew Isawa Chanan (Array Lectured Statis- Stat Leas Staplery Octoolm					
ê	Villa Labas	Lisiter Ville Lobert	Unknown Album	Dachalhalı Canan (
0:10	Villa-Lobos, Catelnuovo-Tedesco ————————————————————————————————————	Heitor Villa-Lobos: Bachianas Brasileiras	(8/4/2003 6:23:03	Pachelbel: Canon / Tchaikovsky:	4:04				
\odot	Debussy Bergamasque Amsterdam Guitar Trio	Suite, Prelude	I۹	⊳∣ ¢») ><	Ö	~			

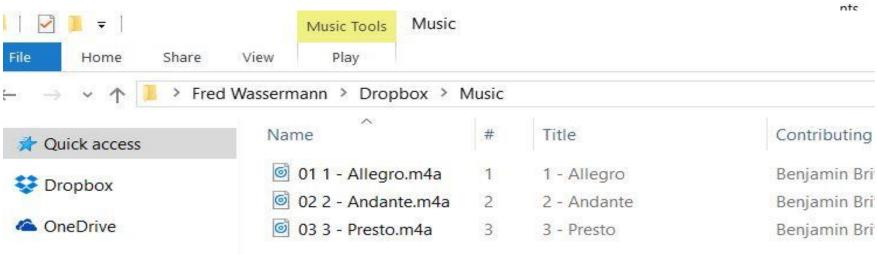
You saw this before but note that some CD album inserts were somehow found by the operating system from previous CD installs on my machine. Two were somehow not.

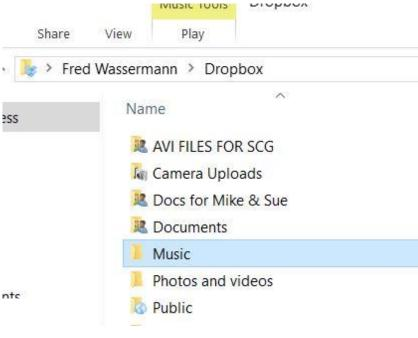
Now that your music files are available on the computer, what can you save music to besides Apple portable devices?

- Another computer, laptop or desktop.
- A Thumb drive, to store or transfer.

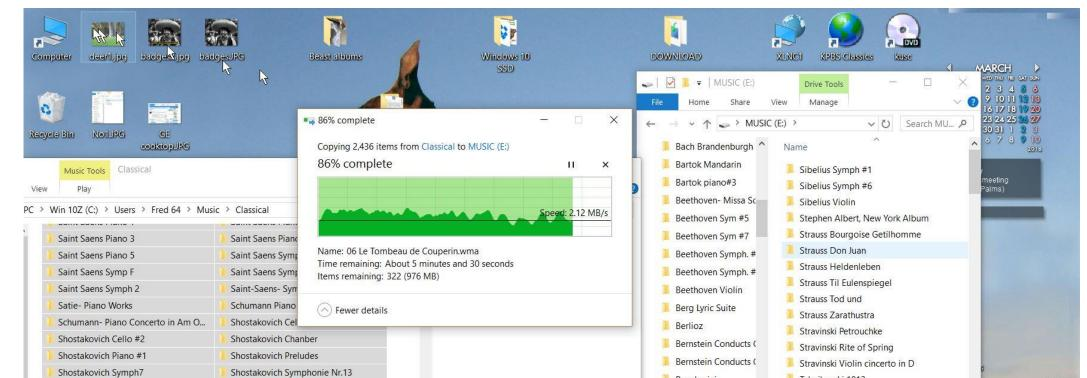
This PC

- To the Cloud for archiving, transfer, or play.
- To newer advanced carautomobile radios.





Some newer cars have USB ports. I copied nearly all my classical music to one 8 GB drive flash drive. As long as it is plugged in to the USB, I have all my music available to listen to in my car. Another flash drive with my jazz etc. was copied to my car radio memory. Music drag and drop copied from folder to thumb drive in about ½ hour or so as shown below.





REPRISE:

It may not be for everyone, but each iteration of software makes it easier to make music a part of ones life with a computer in hand and a small amount of labor.

This is how it may looks on a car radio while the thumb drive has been loaded:



Note 1:

https://www.google.com/search?q=Seoul+City+Sue&rlz=1C1SAVI_enUS523US536&espv=2&biw=1261&bih=8 28&site=webhp&tbm=isch&imgil=Oiw4RIFiXxQNHM%253A%253B6-

BB_fPRg8zbAM%253Bhttps%25253A%25252F%25252Fen.wikipedia.org%25252Fwiki%25252FSeoul_City_Sue &source=iu&pf=m&fir=Oiw4RIFiXxQNHM%253A%252C6-

Note 2:

https://www.youtube.com/watch?v=GRIBW2iDGJU

Note 3 http://www.apple.com/itunes/download/

Note 4:

http://www.wondershare.net/ad/tunesgo/ipod-transfer.html?gclid=CNyXyPvD5ssCFcdhfgodRe0HVQte