

FOR EMPLOYERS

How to Report a Violation: Employers

Violation Reporting Requirements

Employers are required to report driver drug and alcohol program violations in the FMCSA Commercial Driver's License Drug and Alcohol Clearinghouse. An employer may designate a consortium/third-party administrator (C/TPA) in the Clearinghouse to assist with meeting these reporting requirements; however, the employer retains ultimate responsibility for compliance. See the <u>Reporting Violations for</u> <u>C/TPAS Job Aid</u> for instructions.

Owner-operators—that is, employers who employ themselves as CDL drivers, typically a single-driver operation—are required to designate a C/TPA in the Clearinghouse. Owner-operators may choose to report drug and alcohol program violations for any other drivers they employ, however, the C/TPA has the responsibility to report any drug and alcohol program violation incurred by the owner-operator.

Which violations are employers responsible for reporting?

Both employers and medical review officers (MROs) are required to report drug and alcohol program violations in the Clearinghouse per § <u>382.705</u>. The table below identifies who is responsible for reporting each type of violation.

Employers also have reporting requirements regarding any drivers they employ who are undergoing a return-to-duty (RTD) process. Learn more about the RTD process.

Reporting Entity	Violations Reported to the Clearinghouse	Timeframe for Reporting
Prospective/Current Employer of CDL Driver	An alcohol confirmation test with a concentration of 0.04 or higher	Employers must report any drug and alcohol program violation information by the close of the third business day following the date on which
	Refusal to test (alcohol) as specified in 49 CFR § <u>40.261</u>	the employer obtained the information.
	Refusal to test (drug) not requiring a determination by the MRO as specified in 49 CFR § <u>40.191</u>	
	Actual knowledge of a drug or alcohol violation, as defined in 49 CFR § <u>382.107</u>	
MRO	Verified positive, adulterated, or substituted drug test result	MROs must report results within two business days of making a determination or verification of a Department of Transportation (DOT)-
	Refusal to test (drug) requiring a determination by the MRO as specified in 49 CFR § <u>40.191</u>	required drug test. Any changes to the results report of a verified drug test must be reported to the Clearinghouse within one business day of making the changes.



How to Report a Violation

The instructions below will walk through how to report a drug and alcohol program violation as an employer.

If you are a C/TPA, see the <u>Reporting Violations for C/TPAs Job Aid</u> for instructions.

If you are an MRO, see the <u>Reporting Violations for MROs Job Aid</u> for instructions.



Log In and Access the Dashboard

Visit <u>https://clearinghouse.fmcsa.dot.gov</u>. Click **Log In** and access the Clearinghouse using your login.gov username and password.

Under My Dashboard, go to Violations and click Report a Violation.



About DOT ☞ Our Activiti	es 🕫 Areas of Focus 🕫
	C Log Out
(Learn Ab	Dout Contact
Violations » Violation History » Report a Violation	A Manage ^{* Users} ^{* My Profile}



ou will need to provide th	ne following driver information:
Driver first and last name	
Driver date of birth	
Driver commercial driver's	license (CDL) number, and the country and state of issuance
Driver Information	on
Enter the information of the d	ON driver who committed the violation. All fields are required unless otherwise
Enter the information of the d noted.	river who committed the violation. All fields are required unless otherwise
Enter the information of the d	
Enter the information of the d noted. First Name	river who committed the violation. All fields are required unless otherwise
Enter the information of the d noted. First Name Date of Birth	river who committed the violation. All fields are required unless otherwise Last Name
Enter the information of the d noted. First Name	river who committed the violation. All fields are required unless otherwise

If there is an issue verifying the driver CDL information, please check that you have entered all the information correctly. The information should match the information on the driver's CDL.

If the CDL number has special characters (such as spaces or hyphens), try entering the number with or without those characters, as requirements vary by State.

If the driver CDL information cannot be verified, the Clearinghouse will flag the record for FMCSA's review. However, the violation will be recorded in the Clearinghouse and the driver information will be recorded at a later date. You will still be able to continue reporting the violation.

Once a driver's CDL information has been verified, you will not be able to edit it. If you entered the driver's information in error, click **Cancel** and begin again with a new violation. When you are ready to continue, click **Next.**



This driver information has been verified and cannot be changed. If you entered this in error, click "Cancel" and begin a new violation entry.

Driver Information

Enter the information of the driver who committed the violation. All fields are required unless otherwise noted.

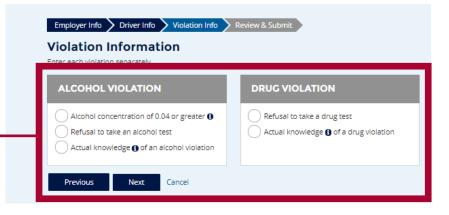


CLEARINGHOUSE FOR EMPLOYERS HOW TO REPORT A VIOLATION



Enter the Violation Information

Select the type of violation you are reporting and click Next. Each violation must be entered separately.



The amount of violation information you will need to enter will depend on the type of violation you select. See below for an overview of the types of information you will need to enter for each violation type. Prompts will also appear on the screen to guide you through each process.

REPORTING POSITIVES TEST RESULTS AND TEST REFUSALS

If you select alcohol concentration of 0.04 or greater, refusal to take an alcohol test, or refusal to take a drug test, you will be required to provide the following information:

Type of Violation	Information to Enter	Additional Information to Enter
Alcohol concentration of 0.04 or greater	Reason for the testDate of test	No additional information required
Refusal to take an alcohol OR drug test	 Reason for the test Type of test refusal Date of test (all refusals except "failed to appear for any test") 	 Failed to cooperate with any of the testing process Remarks/Additional Information (optional) Failed to appear for any test When the driver was notified to appear The address and time at which they were directed to appear
	Note: See "Uploading Documentation" on the next page for instructions on using the file upload feature.	 Documentation that the driver was notified to appear for testing Driver employment status and documentation of date of termination or resignation, if applicable Evidence that the driver was provided with all documents submitted with the violation report

If you need further assistance reporting violations, you can visit <u>https://clearinghouse.fmcsa.dot.gov/learn.</u> For other Clearinghouse questions, visit <u>https://clearinghouse.fmcsa.dot.gov/contact.</u>





Enter the Violation Information (Continued)

REPORTING ACTUAL KNOWLEDGE

If you select **actual knowledge of an alcohol violation** or **actual knowledge of a drug violation**, you will be required to provide the following information (for a definition of actual knowledge, see § <u>382.107</u>):

- Whether the use was on-duty, pre-duty, or post-duty (alcohol only)
- The type of actual knowledge
- Date you obtained actual knowledge of the violation
- Date the violation occurred, if known
- Detailed description of the violation
- Name and at least one form of contact information for each witness, if any
- Evidence supporting each fact alleged in the violation description
- Acceptable evidence includes, but is not limited to, affidavits, photographs, video or audio recordings, employee statements (other than those admissions pursuant to § <u>382.121</u>), correspondence, electronic copies of any enforcement citations, or other documentation.
- Evidence that the driver was provided with all documents submitted with this violation report

UPLOADING DOCUMENTATION

At certain points in the violation reporting process, you may be required to submit files to serve as evidence. To do so, you will use the Upload Documentation tool.

To begin, select **Upload Files** to open a file directory. Choose the file you need to upload and click **Open** (files may not exceed 50MB). This will start a list of files that will be uploaded with your report

appear for testing. Th	• · · · · · · · · · · · · · · · · · · ·	entation providing evidence that the drive the driver received notification of all the i	
Upload Files	Ĭ		
File	Category Type	Description (optional)	
SampleFile.docx	type	V description	=

Select the category type (this is required). You also have the option to enter a description of the file.

Repeat this process to upload any additional files. Once all files have been uploaded, click Next.



FOR EMPLOYERS HOW TO REPORT A VIOLATION



Review and Submit the Violation

Review the information you have entered. The categories of information displayed will vary depending on the type of violation selected.

If the violation information needs corrections, click the **Previous** button until you reach the relevant screen. You can also click the edit icon (*(*) of the appropriate section to return to that screen. Once you have finished making corrections, click the **Next** button to navigate through the following screens until you return to the Review and Submit the Violation screen.

Employer Information	
Driver Information	
Once a driver's CDL/CLP information is verifie entered in error, delete this violation and ent	d, it cannot be edited. If the driver information was
	er u new one.
DOB: CDL/CLP#: Country: State:	
State.	
Violation Information	æ
Type of Violation: Alcohol test refusal	
Reason for Test: Random Fype of Test Refusal: Failed to appear for any te	*st
Notice to Appear	Ø
Driver Notified:	C C
Testing Site Location:	
Date and Time to Appear:	
Documentation	
SampleFile.docx Document Type: Email Message	
bocument type. Email Message	
Driver Employment Status	<u>a</u>
Driver Employment Status Separation due to: Terminated	(a)
Documentation	
SampleFile.docx Document Type: Affidavit	
······	
Driver Provided with Docume	ntation 🧳
	g
Document Type: Other	
I grtify that the violation information that I an	n reporting to the Clearinghouse is accurate and complete
erstand that reporting false, inaccurate, or	misleading information to the Clearinghouse may subject
	ance with applicable law, including 49 USC 521. I further
understand that I am participating in a covere	d transaction and that reporting false information may r debarment under 2 C.F.R. Part 180.

Note: Once a driver's CDL information is verified, you will not be able to edit it. If you entered the driver's information in error, click **Cancel** and begin again with a new violation.

Once all the information is accurate, **check the box** to accept the Clearinghouse certification statement and click **Submit Violation**.





Enter the Violation Information (Continued)

THE VIOLATION HAS BEEN REPORTED.

Once the violation has been reported, you will be given the option to enter another violation.

The violation has been recorded in the Clearinghouse. Do you have another violation to enter? Yes No	Violation	Reported
Yes No		Ŭ
		Yes No

If you select **Yes**, you will be taken back to the Driver Information screen. If you select **No**, you will be directed to your Violations History page.

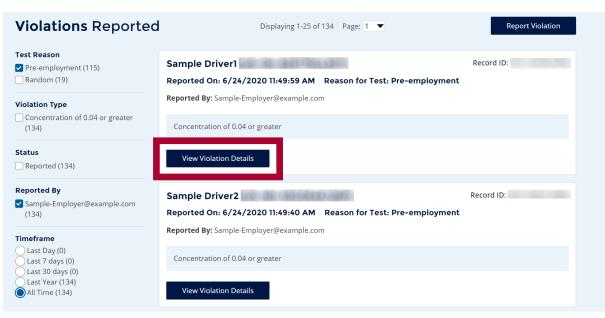
How to Edit a Reported Violation

If you have entered a violation in error, you can submit a request to have the violation removed.

Under My Dashboard, go to Violations and access your Violation History.



Locate the violation and click View Violation Details.

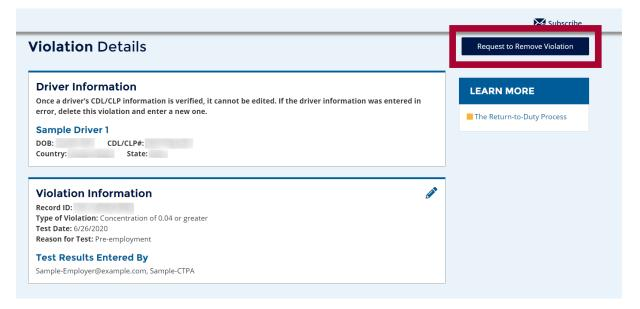


2

FOR EMPLOYERS HOW TO REPORT A VIOLATION



Click Request to Remove Violation



In the pop up window, enter the reason the violation needs to be removed and click Request to Remove Violation.



FMCSA will review the request and, if approved, remove the violation from the Clearinghouse.

