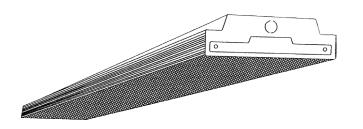
Features

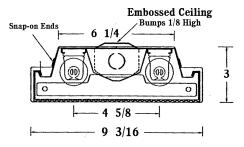
- Shallow depth provides low profile appeal
- Surface or suspended mounting as single or continuous row
- Lens hangs from either side
- Tool free ballast access
- Housing is die formed 22 ga. baked white enamel with embossed ceiling bumps
- Assembled in the USA

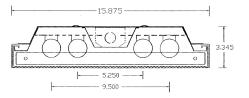


Electrical Components - All ballasts and lamp holders are UL and CSA

- listed
- Ballasts are Class P Thermally Protected, Type 1 Outdoor, Class A Sound Rated
- Quick Disconnect
- Lamps and ballasts warranted through their respective manufacturer
- UL listed to US and Canadian safety standards

Dimensions





Ordering Options Example: AWF42T8-IL-L3035

		<u>Ballast Type</u> (120v-277v or Custom)		Lamps				
<u>Kit</u>	<u>Dimensions/Watts</u>				Wattage		Color	
AWF	1' x 4' 2 Lamp T8	42T8	IS, High-Efficiency, Low BF (.78)	IL	32W	L32	5000K	50
	1' x 2' 2 Lamp T8	22T8	IS, High-Efficiency, Normal BF (.88)	IN	30W	L30	4100K	41
	2' x 4' 4 Lamp T8	44T8	IS, High-Efficiency, High BF (1.2)	IH	28W	L28	3500K	35
	2' x 4' 3 Lamp T8	43T8	Programmed Start, Low BF (.71)	PL	17W	L17		
			Programmed Start, Normal BF (.88)	PN	Custom	CU		
			Programmed Start, High BF (1.2)	PH				
			Custom	CU				



Lamne