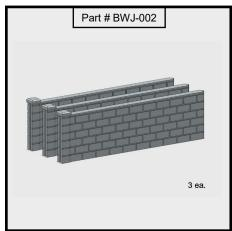







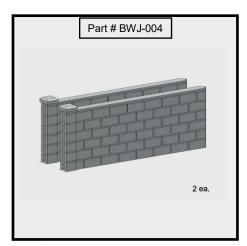
5' Jointed Block Wall Long Section (2 ea.) **HO Scale (1/87)**



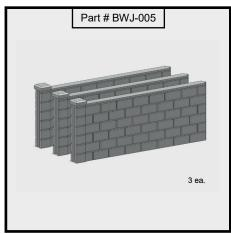
5' Jointed Block Wall Long Section (3 ea.) **HO Scale (1/87)**




5' Jointed Block Wall Long Section (4 ea.) **HO Scale (1/87)**



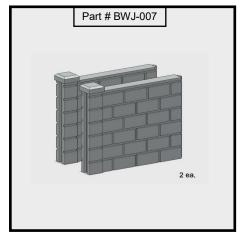
5' Jointed Block Wall Medium Section (2 ea.) **HO Scale (1/87)**




5' Jointed Block Wall Medium Section (3 ea.) **HO Scale (1/87)**




5' Jointed Block Wall Medium Section (4 ea.) **HO Scale (1/87)**



5' Jointed Block Wall Short Section (2 ea.) **HO Scale (1/87)**



5' Jointed Block Wall Short Section (3 ea.) **HO Scale (1/87)**



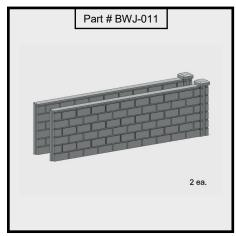
5' Jointed Block Wall Short Section (4 ea.) **HO Scale (1/87)**







5' Jointed Block Wall Long Intersection - L/S (2 ea.) **HO Scale (1/87)**



5' Jointed Block Wall Long Intersection - R/S (2 ea.) **HO Scale (1/87)**

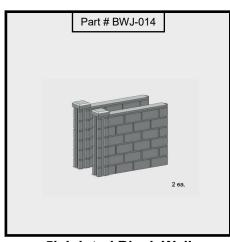


Updated: 03-10-2019

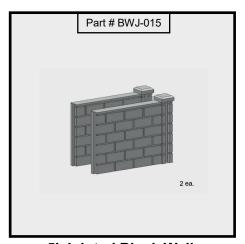
5' Jointed Block Wall Med. Intersection - L/S (2 ea.) **HO Scale (1/87)**



5' Jointed Block Wall Med. Intersection - R/S (2 ea.) **HO Scale (1/87)**



5' Jointed Block Wall Short Intersection - L/S (2 ea.) **HO Scale (1/87)**



5' Jointed Block Wall Short Intersection - R/S (2 ea.) **HO Scale (1/87)**



5' Jointed Block Wall 90 deg Corner (4-R & 4-L) **HO Scale (1/87)**



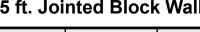
5' Jointed Block Wall End Column (8 ea.) **HO Scale (1/87)**



5' Jointed Block Wall In-line Splice Column (8 ea.) **HO Scale (1/87)**

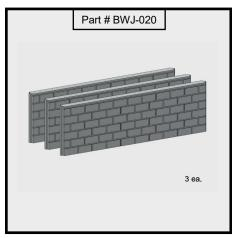


5 ft. Jointed Block Wall





5' Jointed Block Wall Long Male Splice Section (2) **HO Scale (1/87)**



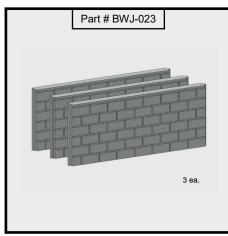
5' Jointed Block Wall Long Male Splice Section (3) **HO Scale (1/87)**



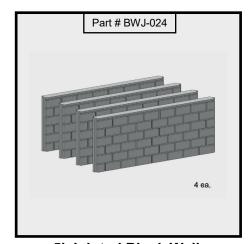
5' Jointed Block Wall **Long Male Splice Section (4) HO Scale (1/87)**



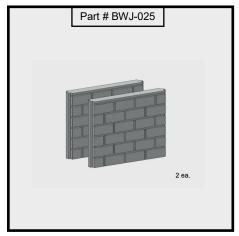
5' Jointed Block Wall Med. Male Splice Section (2) **HO Scale (1/87)**



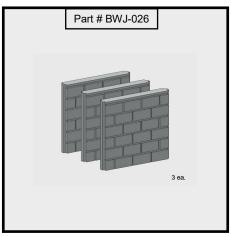
5' Jointed Block Wall Med. Male Splice Section (3) **HO Scale (1/87)**



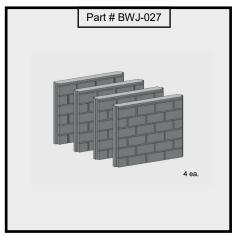
5' Jointed Block Wall Med. Male Splice Section (4) **HO Scale (1/87)**



5' Jointed Block Wall **Short Male Splice Section (2) HO Scale (1/87)**



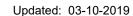
5' Jointed Block Wall **Short Male Splice Section (3) HO Scale (1/87)**



5' Jointed Block Wall **Short Male Splice Section (4) HO Scale (1/87)**



5 ft. Jointed Block Wall






5' Jointed Block Wall Rod Iron Man Gate-1 HO Scale (1/87)




5' Jointed Block Wall Rod Iron Man Gate-2 HO Scale (1/87)




5' Jointed Block Wall Wooden Man Gate HO Scale (1/87)



5' Jointed Block Wall Rod Iron Vehicle Gate HO Scale (1/87)



5' Jointed Block Wall Wooden Vehicle Gate HO Scale (1/87)



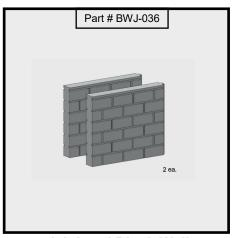
5' Jointed Block Wall Wall Filler (8 ea.) HO Scale (1/87)



5' Jointed Block Wall Long Butt Wall HO Scale (1/87)



5' Jointed Block Wall Medium Butt Wall HO Scale (1/87)



5' Jointed Block Wall Short Butt Wall HO Scale (1/87)