AUGUST 2020

Twelve-Month Loss Prevention Program



Space Management

A DRIVER'S STORY

IN THIS ISSUE

Space Management quiz

The Four Critical Crashes article

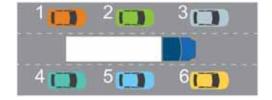
Lane Change Crashes article

A driver was heading westbound on I-80 near Joliet, Illinois, approaching a construction zone. Traffic signs indicated the far left lane was ending up ahead, and traffic was starting to merge into her lane. The truck driver eased off the accelerator and checked her mirrors for any vehicles around her truck. In her driver-side mirror, she spotted a sports car racing up alongside. When she turned her attention back to the front, a pickup truck had moved into her lane from the right – only a few car lengths ahead. She immediately slowed to create more separation as the sports car raced past and cut in front of the pickup just as the left lane ended. The driver of the pickup hit the brakes suddenly, and the truck driver did the same. Thankfully, she had anticipated the hazard and was able to stop the truck in time and stay in her lane.

TEST YOUR KNOWLEDGE

Name:

- 1. Which vehicle is in the most dangerous position around the truck?
 - ۸ ۵
 - B. 3
 - C. 4
 - D. 6



- 2. Which method is best for checking the tractor's right front corner blind spot?
 - A. Use the west coast mirror.
 - B. Use the fender-mounted mirror.
 - C. Both A and B.
 - D. Use the "lean and look" method.
- 3. All lane change crashes can be prevented by using mirrors and blind spot warning systems.
 - A. True
 - B. False

- 4. Which of the following should NOT be performed before making a lane change?
 - A. Activate the turn signal.
 - B. Check the mirrors for vehicles around the truck.
 - C. Force your way into the adjacent lane to avoid missing vour exit.
 - D. Use the "lean and look" method to verify the right front corner of the tractor is clear.
- 5. Before backing into a parking spot, especially across travel lanes, drivers should:
 - A. Get Out And Look (GOAL) to ensure the area behind the trailer is clear.
 - B. Use a spotter.
 - C. Arrange for traffic control assistance.
 - D. All of the above.

Answers: 2. D 2. D 4. C

©2020 Great West Casualty Company. All rights reserved. Used with permission of Great West Casualty Company.

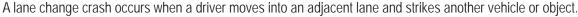
This material is a broad overview only, provided for informational purposes. Great West Casualty Company (GWCC) does not provide legal or employment-related advice to anyone and this is not intended to serve as such advice. Such advice should be sought from your legal counsel. GWCC shall have no responsibility or liability to any person or entity for any issue alleged to directly or indirectly result from the use of this information.

The Difference is Service

The Four Critical Crashes

Rear-end crashes typically result in severe losses and can be catastrophic for everyone involved. Preventing rear-end crashes requires drivers to recognize the hazards that increase the odds of a crash, know the defense, and react properly. Read the information below, and ask yourself how you can improve your vigilance and driving style.

LANE CHANGE CRASHES

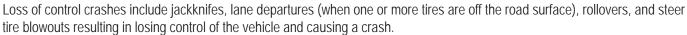




Contributing factors: Making frequent or abrupt lane changes. Blind spots. Mismanaging the space around the truck. Failing to use turn signals. Failing to use mirrors, or to keep mirrors clean, or adjusted properly.

Crash-prevention techniques: Stay in one lane as much as possible. Make quick glances to mirrors. Keep mirrors clean and properly adjusted. Use the "lean and look" method to monitor blind spots. When exiting, move in the exit lane well in advance and use the turn signal.

LOSS OF CONTROL CRASHES





Contributing factors: Losing traction due to wet or dry surfaces (jackknifes). Driving while distracted (lane departures). Traveling too fast on a ramp or curve (rollovers). Striking a pothole (steer tire blowout).

Crash-prevention techniques: Pre-trip inspections. Observe the proper speed for conditions. Avoid distractions.

Be attentive to the road ahead. Know how to straighten the truck if a jackknife occurs.

REAR-END CRASHES

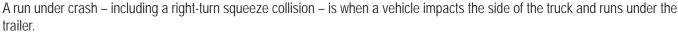




Contributing factors: Following too closely or tailgating. Speeding. Driving too fast for the conditions. Driving while distracted. Brakes improperly adjusted. Insufficient tire tread depth. Slippery surfaces.

Crash-prevention techniques: Maintain proper following distance. Avoid distractions. Drive 2-3 mph below the flow of traffic, not to exceed the speed limit. Adjust speed to the conditions. Maintain equipment properly.

RUN UNDER CRASHES





Contributing factors: Blocking oncoming traffic. Missing reflective tape or malfunctioning trailer lights. Making U-turns or wide right turns. Misjudging the speed of oncoming traffic when turning.

Crash-prevention techniques: Yield to oncoming traffic. Do not make U-turns. Use traffic control assistance and a spotter if required to back up across travel lanes. Keep the rear of the trailer close to the curb when making a right-hand turn. Time left turns so the trailer does not block intersections.

Note: These lists are not intended to be all-inclusive.

©2020 Great West Casualty Company. All rights reserved. Used with permission of Great West Casualty Company.

This material is a broad overview only, provided for informational purposes. Great West Casualty Company (GWCC) does not provide legal or employment-related advice to anyone and this is not intended to serve as such advice. Such advice should be sought from your legal counsel. GWCC shall have no responsibility or liability to any person or entity for any issue alleged to directly or indirectly result from the use of this information.





Lane Change Crashes

Lane change crashes can often be prevented if the truck driver recognizes the hazards that increase the risk of a crash and applies the right defensive driving techniques. Read the information below, then ask yourself how you can improve your driving to prevent lane change crashes.

RECOGNIZE THE HAZARDS



ENVIRONMENT

Traffic, in general, makes it challenging to manage the space around the truck. Traffic congestion and work zones increase the risk. Adverse weather, including mud, ice, and snow reduces visibility.



EQUIPMENT

Blind spots all around the truck are a major factor in lane change crashes. Vibration can cause mirrors to become misaligned, affecting visibility, while damaged or inoperable mirrors and turn signals create hazards.



PERSONAL BEHAVIORS

Frequent or abrupt lane changes increase the risk of a crash. Likewise, forcing the truck into another driver's lane or failing to use the mirrors and turn signals before changing lanes can lead to a crash.

KNOW THE DEFENSE



MAINTAIN ONE LANE

Avoid frequent lane changes by keeping in your lane as much as possible. When a lane change is necessary, make sure it is safe and legal to do so. Use the mirrors and the "lean and look" method to make sure the adjacent lane is clear. Activate the turn signal well in advance, then change lanes gradually.



MAINTAIN PROPER FOLLOWING DISTANCE

Keep at least six seconds following distance behind the vehicle in front, and add more distance if additional hazards are present. This allows you to check the side mirrors and manage the space around the vehicle.



BE ATTENTIVE TO THE ROAD AHEAD

Make periodic, quick glances to the mirrors, and then return your focus to the road ahead.



OBSERVE PROPER SPEED FOR CONDITIONS

Drive 2-3 mph slower than the speed of traffic, not to exceed the speed limit. This creates a natural gap and allows you to perceive hazards faster and react without making abrupt lane changes.



AVOID DISTRACTIONS

Put away mobile devices and avoid other distractions. This allows you to focus on the task of driving and be ready to react to hazards such as a passenger vehicle or truck cutting in front of your truck.



VEHICLE INSPECTIONS

Check side and fender-mounted mirrors before driving to ensure they are in proper working order and alignment. Pull over if the mirrors need adjusting. Repair inoperable equipment before leaving on a trip.

Note: These lists are not intended to be all-inclusive.

©2020 Great West Casualty Company. All rights reserved. Used with permission of Great West Casualty Company.

This material is a broad overview only, provided for informational purposes. Great West Casualty Company (GWCC) does not provide legal or employment-related advice to anyone and this is not intended to serve as such advice. Such advice should be sought from your legal counsel. GWCC shall have no responsibility or liability to any person or entity for any issue alleged to directly or indirectly result from the use of this information.

